# 2015 National Content Test Race and Ethnicity Analysis Report

A New Design for the 21st Century

Issued February 28, 2017

Prepared by Kelly Mathews, Jessica Phelan, Nicholas A. Jones, Sarah Konya, Rachel Marks, Beverly M. Pratt, Julia Coombs, Michael Bentley







This page intentionally left blank

## **Contents**

| Li | st of Tables                                                                           | V     |
|----|----------------------------------------------------------------------------------------|-------|
| Li | st of Figures                                                                          | vii   |
| E  | xecutive Summary                                                                       | ix    |
| 1. | Introduction                                                                           | 1     |
| 2. | Background                                                                             | 3     |
|    | 2.1 Major Census Content Tests Over the Past 40 Years                                  |       |
|    | 2.2 2010 Census Race and Hispanic Origin Alternative Questionnaire Experiment          |       |
|    | 2.3 Current Data on Race and Ethnicity                                                 |       |
| 3. | Methodology                                                                            |       |
|    | 3.1 Research Dimensions for Race and Ethnicity                                         |       |
|    | 3.2 Research Questions                                                                 |       |
|    | 3.3 Overview of 2015 National Content Test                                             |       |
|    | 3.4 Sample Design                                                                      |       |
|    | 3.5 Reinterview Evaluation                                                             |       |
|    | 3.6 Data Processing                                                                    | 34    |
|    | 3.7 Data Analysis                                                                      | 37    |
|    | 3.8 Variance Estimation and Statistical Testing                                        | 38    |
| 4. | Limitations                                                                            | 38    |
|    | 4.1 Test Environment versus a Decennial Census Environment                             | 38    |
|    | 4.2 Exclusion of Responses Where No User ID Was Provided                               | 38    |
|    | 4.3 Sampling Universe                                                                  |       |
|    | 4.4 No Nonresponse Followup                                                            |       |
|    | 4.5 Generalizing Demographic Distributions to the Nation                               |       |
|    | 4.6 Statistical Power for the Analysis of Small Race or Ethnicity Groups               |       |
|    | 4.7 "Truth" for Race and Ethnicity                                                     |       |
|    | 4.8 Response Conditioning in the Reinterview                                           |       |
|    | 4.9 Printing Error in Questionnaire Version I                                          |       |
| 5. | Results                                                                                |       |
|    | 5.1 Analysis of Alternative Question Formats (Separate vs. Combined)                   |       |
|    | 5.2 Analysis of a Middle Eastern or North African Category                             |       |
|    | 5.3 Results by Instruction and Terminology                                             |       |
| _  | 5.4 Modeling Results                                                                   |       |
| 0. | Conclusions                                                                            |       |
|    | 6.1 Final Conclusions                                                                  |       |
|    | 6.2 Next Steps                                                                         |       |
|    | Acknowledgements                                                                       |       |
|    | References                                                                             |       |
| 9. | Appendices                                                                             |       |
|    | Appendix A. 2015 NCT Web-Based Question Designs                                        |       |
|    | Appendix B. 2015 NCT Paper-Based Question Designs                                      |       |
|    | Appendix C. 2015 NCT Reinterview Questions                                             |       |
|    | Appendix D. 2015 NCT Race, Ethnicity, or Origin Help Text                              |       |
|    | Appendix E. Race, Ethnicity, and Origin Code List                                      | . 200 |
|    | Appendix F. Census Tract-Level Allocation of 2015 NCT Sample for Six Race/Ethnic Group | 202   |
|    | Strata                                                                                 |       |
|    | Appendix G. Measuring Race and Ethnicity Across the Decades: 1790-2010                 |       |
|    | Appendix H. Additional Question Format Tables                                          | . 405 |

| Appendix I. Additional MENA Tables                         | 333 |
|------------------------------------------------------------|-----|
| Appendix J. Additional Instructions and Terminology Tables |     |
| Appendix K. Acronyms and Abbreviations                     | 372 |

## **List of Tables**

| Table 1. Contact Strategy Panel Design                                                       |      |
|----------------------------------------------------------------------------------------------|------|
| Table 2. Estimates of Race/Ethnicity Strata in the 2015 NCT Sample                           |      |
| Table 3. 2015 NCT Race/Ethnicity Sample Allocation                                           |      |
| Table 4. Race/Ethnicity Group Distribution by Question Format for Internet                   | 41   |
| Table 5. Distribution of Hispanic Responses and Non-Hispanic Responses                       | 43   |
| Table 6. Race Distribution for Hispanic Respondents by Question Format for Internet          | 45   |
| Table 7. Reporting Patterns of the Hispanic Reinterview Population by Self-Response Question |      |
| Format for All Modes                                                                         | 46   |
| Table 8. Reporting of Hispanic Ethnicity in the Survey Question Formats for Internet         | 48   |
| Table 9. Item Nonresponse by Question Format for Internet                                    |      |
| Table 10. Detailed Reporting for Major Race/Ethnicity Groups by Question Format for Internet | t.49 |
| Table 11. Detailed Reporting for Major Race/Ethnicity Groups by Question Format for Paper    |      |
| Table 12. Reporting of "Larger" Detailed Groups and "Smaller" Detailed Groups by Question    |      |
| Format for Internet                                                                          | 52   |
| Table 13. Reporting of "Larger" Detailed Groups and "Smaller" Detailed Groups by Question    |      |
| Format for Paper                                                                             | 53   |
| Table 14. Reporting of Detailed Groups by Question Format for Internet                       | 54   |
| Table 15. Reporting of Multiple Responses by Question Format for Internet                    |      |
| Table 16. Overall Consistency Between Self-Response and Reinterview for Multiple Responses b |      |
| Question Format for All Modes                                                                |      |
| Table 17. Consistency Between Self-Response and Reinterview for Major Race/Ethnicity Groups  | s by |
| Question Format for Internet                                                                 |      |
| Table 18. Reporting of MENA Responses by Presence of Distinct MENA Category                  |      |
| Table 19. Race/Ethnicity Group Distribution by Presence of Distinct MENA Category            |      |
| Table 20. Item Nonresponse to Race/Ethnicity Question by Presence of Distinct MENA Category  |      |
| Table 21. Reporting of MENA Groups and Oversample Groups in Different Category Response      |      |
| Areas by Presence of Distinct MENA Category                                                  |      |
| Table 22. Reporting of Detailed MENA Groups in Different Category Response Areas by Presen   |      |
| of Distinct MENA Category                                                                    |      |
| Table 23. Reporting Patterns of the MENA Reinterview Population by Presence of MENA          |      |
| Category                                                                                     | 67   |
| Table 24. Self-Response Compared to Reinterview Race/Ethnicity Group Distribution by Presen  |      |
| of Distinct MENA Category                                                                    | 69   |
| Table 25. Consistency Between Self-Response and Reinterview for MENA Groups by Presence o    |      |
| Distinct MENA Category                                                                       |      |
| Table 26. Self-Response Compared to Reinterview for Detailed MENA Groups by Presence of      |      |
| Distinct MENA Category                                                                       | 71   |
| Table 27. Race/Ethnicity Distribution by Instructions and Terminology on Internet            | 73   |
| Table 28. Detailed Reporting for Major Race/Ethnicity Groups by Instructions and Terminology |      |
| Internet                                                                                     | 75   |
| Table 29. Reporting of Two or More Race/Ethnicity Groups by Instruction Type on Internet     | 75   |
| Table 30. Consistency Between Self-Response and Reinterview for Major Race/Ethnicity Groups  | s by |
| Instructions on Internet                                                                     | 76   |
| Table 31. Consistency Between Self-Response and Reinterview for Major Race/Ethnicity Groups  |      |
| Terminology on Internet                                                                      | 77   |
| Table 32. Consistency Between Self-Response and Reinterview for Selected Multiple-Response   |      |
| Groups by Instructions on Internet                                                           | 78   |
| Table 33. Consistency Between Self-Response and Reinterview for Selected Multiple-Response   |      |
| Groups by Terminology on Internet                                                            | 78   |

| Table 34. Percentage of Respondents Identifying as AIAN Alone or in Combination by AIAN |    |
|-----------------------------------------------------------------------------------------|----|
| Instruction Type                                                                        | 79 |
| Table 35. Percentage of Respondents Providing Detail by AIAN Instruction Type           | 79 |

## **List of Figures**

| Figure 1. OMB Categories and Definitions for Data on Race and Ethnicity                      | 3         |
|----------------------------------------------------------------------------------------------|-----------|
| Figure 2. Major Census Content Tests on Race/Ethnicity Over the Past 40 Years                | 6         |
| Figure 3. 2015 NCT Key Dimensions and Research Treatment Paths for Design Testing            | <b>10</b> |
| Figure 4. Summary of 2015 NCT Race, Ethnicity, and Origin Panels                             | <b>18</b> |
| Figure 5. Question Format Dimension Definitions                                              | 19        |
| Figure 6. Response Categories Dimension Definitions                                          | 21        |
| Figure 7. Instructions Dimension Definitions                                                 |           |
| Figure 8. Question Terminology Dimension Definitions                                         | 23        |
| Figure 9. AIAN Write-in Area Instructions Definitions                                        |           |
| Figure 10. Initial Screen for Web-Based Designs                                              |           |
| Figure 11. Subsequent Screen for Web-Based Designs (Hispanic, Latino, or Spanish)            | <b>27</b> |
| Figure 12. Subsequent Screen for Web-Based Designs (Asian)                                   |           |
| Figure 13. Range Values for Race, Ethnicity, and Origin Code List                            |           |
| Figure 14. Race/Ethnicity Distributions by Question Format                                   |           |
| Figure 15. Percent Distribution of Hispanic Responses and Non-Hispanic Responses             |           |
| Figure 16. Percent Distribution of Race for Hispanic Respondents by Question Format          |           |
| Figure 17. Consistency Between Reinterview and Self-Response by Race/Ethnicity Format        |           |
| Figure 18. Where MENA Responses are Reported by Presence of MENA Category                    | <b>60</b> |
| Figure 19. Detailed Reporting for Selected Groups in the MENA Working Classification by      |           |
| Presence of MENA Category Percent Alone or in Combination                                    | <b>65</b> |
| Figure 20. Detailed Reporting for Selected Groups Not in the MENA Working Classification by  |           |
| Presence of MENA Category Percent Alone or in Combination                                    | <b>66</b> |
| Figure 21. Self-Response Reporting Patterns of MENA Reinterview Population by Presence of    |           |
| MENA Category                                                                                |           |
| Figure 22. Race/Ethnicity Distribution by Instructions and Terminology on Internet           |           |
| Figure 23. Consistency Between Self-Response and Reinterview for Major Race/Ethnicity Groups |           |
| by Instructions on Internet                                                                  |           |
| Figure 24. Consistency Between Self-Response and Reinterview for Major Race/Ethnicity Groups | 3         |
| by Terminology on Internet                                                                   |           |
| Figure 25. Optimal AIAN Category Design for Paper Questionnaires                             |           |
| Figure 26. Optimal Elements from 2015 NCT Research                                           |           |
| Figure 27. Revised MENA Detailed Checkboxes and Examples                                     | <b>89</b> |

This page intentionally left blank

## **Executive Summary**

## **Overview of 2015 National Content Test Research Study**

The 2015 National Content Test (NCT) provides the U.S. Census Bureau with empirical research that contributes to the planning for the content of the 2020 Census race/ethnicity question(s). This report presents findings to the Census Bureau Director and executive staff on research conducted to assess optimal design elements that could be used in question(s) on race/ethnicity. The 2015 NCT is part of the research and development cycle leading up to a reengineered 2020 Census. The test was designed to compare different questionnaire design strategies for key census content areas including race and ethnicity, relationship, and within-household coverage and to provide research for informing content decisions prior to the 2020 Census.

### **Background**

The Census Bureau has a long history of conducting research to improve questions and data on race and ethnicity. Since the first census in 1790, the Census Bureau has collected information on race and ethnicity. In turn, the census form has reflected changes in society and shifts that have occurred in the way the Census Bureau classifies race and ethnicity (Pratt et al. 2015). Since the 1970s, the Census Bureau has conducted content tests to research and improve the design and function of different questions, including questions on race and ethnicity. Today, the Census Bureau collects race and ethnicity data following U.S. Office of Management and Budget (OMB) guidelines, and these data are based on self-identification.

One challenge we face is how Americans view "race" and "ethnicity" differently than in decades past. In our diverse society, a growing number of people find the current race and ethnicity categories confusing, or they wish to see their own specific group reflected on the census questionnaire (Compton et al. 2012). Our research has found that over time, there have been a growing number of people who do not identify with any of the official OMB *race* categories, and this means that an increasing number of respondents have been racially classified as "Some Other Race." In fact, in 2000 and in 2010, "Some Other Race" (SOR) was the <a href="third largest race group">third largest race group</a> (Humes et al. 2011). This was primarily because of reporting by Hispanics, who make up the overwhelming majority of those classified as SOR, not identifying with any of the OMB race categories (Ríos et al. 2014). In addition, segments of other populations, such as Afro-Caribbean and Middle Eastern or North African populations, did not identify with any of the OMB race categories and identified as SOR (Compton et al. 2012).

Taking note of this, over the past decade, Census Bureau researchers have been exploring different strategies for improving respondents' understanding of the questions we ask, as well as improving the accuracy of the resulting data we produce on race and ethnicity. This research began in 2008 with the design of the 2010 Census Alternative Questionnaire Experiment (AQE) Research on Race and Hispanic Origin, which at the time was the most comprehensive research effort on race and Hispanic origin ever undertaken by the Census Bureau. In 2012, the AQE research was completed, and the results demonstrated promising strategies that combined race and ethnicity into one question and addressed challenges and complexities of race and Hispanic origin measurement and reporting (Compton et al. 2012).

While the 2010 AQE research set the foundation, additional empirical research was needed to test prospective question designs for the content of the 2020 Census, particularly with the new emphasis on using web-based designs for data collection. Thus, throughout 2014 and 2015, our Census Bureau research team shared and discussed plans for testing different question designs, and participated in

numerous public dialogues about the research plans to obtain community feedback. The ultimate goal of this research would be to improve the question design and data quality for the 2020 Census, while addressing community concerns that we have heard over the past several years, including the call for more detailed, disaggregated data for our diverse American experiences as German, Mexican, Korean, Jamaican, and myriad other identities. This research effort culminated in the 2015 National Content Test (NCT), which was conducted to explore ways to improve our race/ethnicity questions, to better measure and represent our nation's myriad racial and ethnic identities, and to build on extensive research on race and ethnicity previously conducted by the Census Bureau.

Simultaneously, over the past few years, Census Bureau researchers have been working with colleagues from other federal statistical agencies and OMB on a Federal Interagency Working Group for Research on Race and Ethnicity ("Working Group"). Under the guidance of OMB, which prescribes and maintains the federal standards for data on race and ethnicity, the Working Group has been examining OMB's 1997 Standards for Maintaining, Collecting, and Presenting Federal Data on Race and Ethnicity and exploring different options for improving federal data on race and ethnicity. The Census Bureau's 2015 NCT research on race and ethnicity provided a rich foundation for the Working Group's explorations (Jones 2015). In September 2016, OMB issued a Federal Register Notice announcing to the public their intentions to review particular components of the 1997 standards, including a) the use of separate questions to measure race and ethnicity and question phrasing; b) the classification of a Middle Eastern and North African group and reporting category; c) the description of the intended use of minimum reporting categories; and d) terminology used for race and ethnicity classifications. Census Bureau researchers and leaders continue working with OMB and Working Group colleagues on these issues, and this collegial work is critically important as we work together to improve statistics that inform what we know about our nation's people, places, and economy and how we are growing and changing.

## **Objective**

The overall objective for the 2015 NCT race/ethnicity research was to test alternative versions of the race and ethnicity questions. This was to gain information about and to improve the 2010 Census Hispanic origin and race questions' design and data quality. Our goal is to implement research that refines our efforts to address known race and Hispanic origin reporting issues and important racial and ethnic community concerns while improving data in three crucial areas, including:

- 1. Increasing accuracy and reliability of reporting in the major Office of Management and Budget (OMB) racial and ethnic categories.
- 2. Collecting detailed data for myriad groups.
- 3. Obtaining lower item nonresponse rates.

To accomplish this, the 2015 NCT research evaluated and compared different question designs for race and Hispanic origin. The 2015 NCT also presented the critical opportunity to compare the success of different question designs to determine how they perform in new web-based data collection methods using the Internet, smartphone, and telephone response options.

## **Key Research Dimensions**

The 2015 NCT research examined several key dimensions for improving the data on race and ethnicity. The first dimension, **question format**, compared the use of a Separate Questions approach and two approaches using a combined question. In the Separate Questions approach, there is one question for Hispanic origin and another question for race. For the combined question approaches, two different designs were tested:

- 1. The Combined Question with Write-In Response Areas employs dedicated write-in areas to collect detailed responses.
- 2. The Combined Question with Detailed Checkboxes design uses detailed checkboxes and a subsequent write-in area to collect detailed responses.

The second dimension, **response categories**, examined the effect of including a distinct "Middle Eastern or North African" ("MENA") response category. Half of the NCT sample received a questionnaire with a dedicated MENA response category, while the other half of the sample received a questionnaire that did not include a dedicated MENA response category and that listed MENA examples in the White category.

The next dimension, **instruction wording**, evaluated the use of different approaches for wording the instructions. The testing focused on comparing two sets of instructions: "Mark [X] one or more boxes" vs. "Mark all that apply" in paper data collections; and "Select one or more boxes" vs. "Select all that apply" in Internet data collections.

Finally, the **question terminology** dimension tested the use of different conceptual terms (e.g., "race," "origin," "ethnicity," or no terms) in the wording of questions for collecting data on race and ethnicity. The testing compared three approaches ("Race/Origin" vs. "Race/Ethnicity" vs. using no terms – "Categories") for the question terminology.

## Sample Design

The 2015 NCT took place in the late summer of 2015, with a Census Day of September 1. The test was conducted with a nationally representative sample of 1.2 million housing units in the United States, including Puerto Rico. The NCT was a self-response test only and did not have a nonresponse follow-up component. This sample was designed with the aim of ensuring that the estimates from this test accurately reflect the nation as a whole, across a variety of demographic characteristics.

The stateside sample design used a stratified, systematic sampling method that oversampled census tracts that contained relatively high percentages of various race and ethnicity groups, were susceptible to within-household coverage overcounts, or had low self-response propensities. The stateside sample of 1,180,000 households was divided into three sample portions: coverage, race/ethnicity, and Optimizing Self-Response.

After the coverage portion of the sample was selected, the remaining households in the universe that were not selected were stratified into one of the following six race strata based on race, ancestry, and Hispanic origin data from 2010 Census data and 2009-2013 American Community Survey data. The sample was designed to ensure that the unbiased estimates from the test accurately reflected the nation as a whole, across a variety of demographic characteristics, by oversampling various race and ethnicity groups, including Asian and NHPI populations, AIAN populations, Black or African American populations, Hispanic or Latino populations, and MENA populations. The tracts were selected within these strata sequentially:

- **MENA Stratum**: Tracts where the percentage of people in the tract who identify as MENA was 10 percent or more.
- **AIAN Stratum**: Tracts where the percentage of people in the tract who identify as AIAN was 10 percent or more.
- **Asian/NHPI Stratum**: Tracts where the percentage of people in the tract who identify as Asian or NHPI was 15 percent or more.
- **Black or African American Stratum**: Tracts where the percentage of people in the tract who identify as Black or African American was 25 percent or more.

- **Hispanic or Latino Stratum**: Tracts where the percentage of people in the tract who identify as Hispanic or Latino was 45 percent or more.
- All Other Groups Stratum: The remaining tracts that do not fall into one of the previous strata.

### Reinterview

The 2015 NCT included a reinterview operation to assess the accuracy of the question alternatives for race and ethnicity. The reinterview for race and ethnicity included approximately 75,000 cases. The reinterview was designed to probe more extensively than the census questionnaire by asking three series of questions about how respondents self-identify, as well as collecting more detailed information about respondents' racial and ethnic background. The first question was an open-ended question that asked the respondent to identify their race, ethnicity, or origin. The second set was a series of yes/no questions meant to probe into the respondent's complete racial and ethnic background. The third set of questions asked for a detailed origin for each category that the respondent answered "yes" to. The NCT reinterview component enabled the Census Bureau to evaluate the key research questions, results, and findings to on the optimal design of the race/ethnicity question.

## Results

The next sections provide high-level results for each of the analyses to evaluate the primary research questions. These include question format, inclusion of a distinct MENA response category, instruction wording, and question terminology.

## Question Format

- The combined question formats had significantly lower percentages of respondents reporting SOR or invalid responses, as well as significantly lower percentages of missing response than the Separate Questions format. Thus, the percentages of respondents reporting in OMB groups was higher.
- Hispanic respondents identified as Hispanic alone at significantly higher rates when responding to the combined question formats compared with the Separate Questions format.
- Hispanics who received the Separate Questions format used other race categories (White, SOR, etc.) to report Hispanic responses at a significantly higher rate than those who received either of the combined question formats.
- The Separate Questions approach had a higher consistency between the self-response survey and reinterview for reporting of White than either of the combined question approaches.
- The Combined Question with Detailed Checkboxes format elicited the same or more details than the Separate Questions format for every major group.
- Nonresponse to the combined question is lower than nonresponse to the separate race question.

The combined question with detailed checkboxes design supported the research objectives of increasing reporting within the current standard OMB categories, decreasing item nonresponse, improving accuracy and reliability, and achieving similar or higher levels of detailed reporting for all major groups. The results of this research indicate that the optimal question format is **combined question with detailed checkboxes**.

## Inclusion of a Distinct Middle Eastern or North African Response Category

- The inclusion of a MENA category significantly decreased the overall percentage of respondents reporting as White or SOR and significantly increased the percentage of respondents reporting as Black or Hispanic.
- The inclusion of a MENA category did not affect the item nonresponse rate.
- When no MENA category was available, people who identified as MENA predominantly reported in the White category, but when a MENA category was included, people who identified as MENA predominantly reported in the MENA category.
- The inclusion of a MENA category significantly decreased the reporting of detailed MENA responses, such as Egyptian, Syrian, Moroccan, etc., in the White, Black, SOR, and other categories.
- The Census Bureau's 2015 NCT working classification of MENA included 19 nationalities, 11 ethnicities, and other panethnic and geographic terms. The groups in the working classification of MENA identified as MENA when the category was available. When no MENA category was available, most of these groups identified with the White or SOR categories.
- The 2015 NCT also examined how groups *not* in the MENA working classification but who may identify as MENA reported. The majority of detailed responses from these groups identified in the White or Black categories, even when a MENA category was present on the questionnaire.
- The inclusion of a MENA category helps MENA respondents to more accurately report their MENA identities. When no MENA category was available, MENA respondents were less likely to report as only MENA and instead reported their MENA identity within the White category. When a MENA category was included, MENA respondents were more likely to report as only MENA and less likely to report as MENA within the White category.

The results of this research indicate that it is optimal to use a **dedicated "Middle Eastern or North African" response category**. Under the current OMB Standards on Race and Ethnicity, MENA responses are aggregated to the White category. OMB is currently conducting a review of these standards, and it will ultimately be OMB's decision as to whether or not MENA will become a new minimum reporting category that is distinct from the White category.

### Instruction Wording and Question Terminology

- The new instructions ("Select all boxes that apply") increased reporting of two or more race/ethnicity groups when compared with the old instructions ("Select one or more boxes").
- The new instructions increased the rate of consistency of multiple-responses when compared with the old instructions. There was no difference in the rate of consistency for any of the other major race/ethnicity groups.
- There was no difference in the prevalence of multiple group reporting amongst the three terminology types—Race/Origin, Race/Ethnicity, No Terms ("categories").
- There is no difference in the reporting of major race/ethnicity groups for any of the three terminology types—Race/Origin, Race/Ethnicity, No Terms ("categories"). There was no difference in detailed group reporting for any of the combinations of instructions and terminology.
- Only one major race/ethnicity group (AIAN alone or in combination) had a significant
  increase in reporting when the instructions were changed from old to new with the
  Race/Origin terminology. All other distributions were not significantly different. The
  reporting of SOR was not different for any combinations of instructions and terminology.

The results of this research indicate that it is optimal to use the **new instructions** to "Mark all that apply" (instruction wording for paper data collections) and to "Select all that apply" (instruction wording for Internet data collections). These new instructions performed as well, or in some instances better than, the old instructions to "Mark [X] one or more boxes" (instruction wording for paper data collections) or to "Select one or more boxes" (instruction wording for Internet data collections) for the reporting of multiple race/ethnicity groups. In addition, the new instructions yielded similar or higher consistency in the reporting of major race/ethnicity groups.

The results of this research, in conjunction with previous qualitative research, indicate that it is optimal to use the **Race/Ethnicity** terminology for the combined question. The terminology approach with "Race/Ethnicity" and the use of question approaches where no terms were employed ("categories") both performed as well as the Race/Origin question terminology. But a decision must be made about which terminology should be employed for future data collections. NCT cognitive and usability research indicated that the use of "categories" in data collections conducted in Spanish caused some confusion among Spanish-speaking respondents who thought "categories" presented a more hierarchical ordering of groups rather than a list of options.

Additional findings from this research indicate that it is optimal to use **one write-in line to collect detailed AIAN responses**, rather than the three conceptual checkboxes and a write-in line, on paper questionnaires. This research showed that the introduction of conceptual checkboxes (i.e., American Indian, Alaska Native, and Central/South American Indian) decreased detailed reporting for the AIAN category in paper data collections.

## **Next Steps**

After issuing this report in early 2017, the Census Bureau Director, NCT researchers, and executive staff will continue to meet with advisors and stakeholders about this important research. These engagements will provide opportunities to discuss the NCT results and receive feedback. We will discuss the different design elements that the 2015 NCT research found to perform best. Together, these elements form a question design with a combined question format with detailed checkboxes, a dedicated MENA response category, new instructions, and race/ethnicity terminology. Each of these design features supported the research objectives of increasing reporting within standard OMB categories, decreasing item nonresponse, improving accuracy and reliability, and achieving similar or higher levels of detailed reporting for all major groups.

In addition, we will continue discussions with our advisors, stakeholders, and the public about how we are planning to test alternative detailed checkboxes and examples for a potential MENA category. We will explore designs that reflect the feedback we have received from stakeholders. This feedback includes using an "Israeli" checkbox and using a transnational group, such as "Kurdish," as an example to help represent the broad diversity of the Middle Eastern and North African population. This work will also help to inform current discussions that are taking place with OMB and the public about the possibility of formulating a new MENA response category.

As part of our ongoing work with OMB, the Census Bureau and other agencies will be in dialogues about the NCT results, other data inputs, and feedback from the public through the Federal Register Notice process to discuss and develop solutions for the Working Group to recommend to OMB. Ultimately, OMB will decide how to move forward with guidance on question format for race and ethnicity.

In the summer of 2017, the Census Bureau will share the findings from the 2015 NCT with the public. The final question wording on the 2020 Census content must be submitted to Congress by April 2018.

This extensive 2015 NCT study has successfully built upon years of empirical research. Coupled with collaboration, outreach, and engagement, this research will help ensure that the 2020 Census is in the best position to collect and produce the highest quality statistics about our nation's diverse population.

## 1. Introduction

To meet the strategic goals and objectives for the 2020 Census, the Census Bureau must make fundamental changes to the design, implementation, and management of the decennial census. These changes must build upon the successes and address the challenges of the previous censuses while also balancing challenges of cost containment, quality, flexibility, innovation, and disciplined and transparent acquisition decisions and processes.

The following report delineates the execution strategy for race and ethnicity research in the 2015 National Content Test (NCT). First, we lay out the purpose of the 2015 NCT, including a brief overview of the content test. Second, we review relevant literature, with particular emphasis on the 2010 Census Race and Hispanic Origin Alternative Questionnaire Experiment (AQE). Third, we provide a detailed description on the methodology of the 2015 NCT as it pertains to race and ethnicity and the potential limitations of this research. Fourth, we present a detailed description of the research dimensions that were explored and a series of research questions, results, and conclusions related to each dimension. Finally, we provide detailed appendices.

The 2015 NCT provides the Census Bureau with empirical research to inform the planning for the content of the 2020 Census race/ethnicity question(s). This report provides research findings from the 2015 NCT to the Census Bureau Director and executive staff on the optimal design of the question(s) on race/ethnicity. These finding and conclusions are intended to inform internal planning decisions and guide the design for the 2020 Census.

Coinciding with this extensive research, over the past decade we have been involved in ongoing engagement and discussions about improving data on race and ethnicity with the U.S. Office of Management and Budget (OMB), federal statistical agencies, and myriad stakeholder groups. The 2015 NCT research findings also provide critical insights to OMB's Federal Interagency Working Group for Research on Race and Ethnicity ("Working Group"), as researchers and policymakers from federal statistical agencies consider potential updates to OMB's 1997 *Revisions to the Standards for the Classification of Federal Data on Race and Ethnicity*. In September 2016, OMB issued a Federal Register Notice announcing to the public their intentions to review particular components of the 1997 standard, including a) the use of separate questions to measure race and ethnicity and question phrasing; b) the classification of a Middle Eastern and North African group and reporting category; c) the description of the intended use of minimum reporting categories; and d) terminology used for race and ethnicity classifications. Census Bureau researchers and leaders continue working with OMB and Working Group colleagues on these issues. This work is especially important as we strive to improve the statistics that inform what we know about our nation's people, places, and economy, as well as how we are growing and changing.

Throughout 2017, the Working Group will be evaluating the results of the 2015 NCT and other data sources and will continue federal interagency discussions in order to make recommendations to OMB on whether and how to make updates to the 1997 OMB standards. Together, this research and community engagement will enable the Census Bureau to provide the most accurate, reliable, and relevant race and ethnicity data possible about our changing and diversifying nation.

The overall objective for the Census Bureau's 2015 NCT race and Hispanic origin research was to test alternative versions of the race and ethnicity questions. This was to gain information about and to improve the 2010 Census Hispanic origin and race questions' design and data quality. Our goal is to implement research that refines our efforts to address known race and Hispanic origin reporting issues

and important racial and ethnic community concerns while improving data in three crucial areas, including:

- 1. Increasing accuracy and reliability of reporting in the major OMB racial and ethnic categories.
- 2. Collecting detailed data for myriad groups.
- 3. Obtaining lower item nonresponse rates.

To accomplish this, the 2015 NCT research evaluated and compared different question designs for race and Hispanic origin. This was our primary mid-decade opportunity to compare different decennial content questions before the 2020 Census. The 2015 NCT also presented the critical opportunity to compare the success of different question designs to determine how they perform in new web-based data collection methods using the Internet, smartphone, and telephone response options.

Another objective of the 2015 NCT was to test different contact strategies for optimizing self-response (OSR). This included nine different approaches to encourage households to respond and, specifically, to respond using the less costly and more efficient Internet response option. These approaches included altering the timing of the first reminder, using email as a reminder, altering the timing for sending the mail questionnaire, using a third reminder, and sending a letter in place of a paper questionnaire to non-respondents. The Census Bureau is committed to using the Internet as a primary response option in the 2020 Census.

The 2015 NCT is part of the research and development cycle leading up to a reengineered 2020 Census. The test was designed to compare different questionnaire design strategies for key census content areas including race and ethnicity, relationship, and within-household coverage and to provide research for informing future content. By April 2017, the 2020 Census topics must be submitted to Congress, with the final question wording due by April 2018. With that said, the 2015 NCT was our primary opportunity to compare different content before the 2020 Census. This research will help ensure that the 2020 Census provides the highest-quality statistics about our nation's increasingly changing population.

The 2015 NCT took place in the late summer of 2015 with a Census Day of September 1. The test was conducted with a nationally representative sample of 1.2 million housing units in the United States, including Puerto Rico. This sample was designed to ensure that the estimates from this test accurately reflected the nation as a whole across a variety of demographic characteristics. Related to race and ethnicity, the complex sample design included oversampling of various race and ethnicity groups, including Asian and Native Hawaiian or Other Pacific Islander (NHPI) populations, American Indian or Alaska Natives (AIAN), Black or African Americans, Hispanic or Latino populations, and Middle Eastern or North African (MENA) populations. The NCT was a self-response test only and did not have a nonresponse follow-up component.

Additionally, the 2015 NCT included a reinterview operation to further assess the accuracy and reliability of the question alternatives for race and ethnicity. The reinterview sample for race and ethnicity included approximately 75,000 cases. This enabled the Census Bureau to evaluate the key research questions, results, and findings. Through this test, the Census Bureau also continued testing contact strategies for OSR, particularly Internet response, building on research and results from tests conducted in 2012, 2014, and 2015.

Finally, the race and ethnicity questions tested in the 2015 NCT were also qualitatively researched, on both Internet and paper formats, before field implementation. This qualitative research, specifically cognitive and usability testing in both English and Spanish, is discussed in more detailed length in Section 3.1, when discussing question terminology.

## 2. Background

Since the 1980 Census, the Census Bureau has adhered to federal standards for classifying data collections on race and ethnicity, which were first delineated and promulgated by OMB with 1977 Directive No. 15. More specifically, since Census 2000, the Census Bureau has adhered to OMB's 1997 standards for classifying and tabulating racial and ethnic responses. These standards define five broad categories for data on race and two broad categories for data on ethnicity.

Figure 1. OMB Categories and Definitions for Data on Race and Ethnicity

| OMB CATEGORIES AND DEFINITIONS FOR DATA ON RACE      |                                                                                                                                                                                                                                                        |  |  |
|------------------------------------------------------|--------------------------------------------------------------------------------------------------------------------------------------------------------------------------------------------------------------------------------------------------------|--|--|
| American Indian or<br>Alaska Native                  | "A person having origins in any of the original peoples of North and South America (including Central America), and who maintains tribal affiliations or community attachment."                                                                        |  |  |
| Asian                                                | "A person having origins in any of the original peoples of the Far East, Southeast Asia, or the Indian subcontinent, including, for example, Cambodia, China, India, Japan, Korea, Malaysia, Pakistan, the Philippine Islands, Thailand, and Vietnam." |  |  |
| Black or African American                            | "A person having origins in any of the black racial groups of Africa. Terms such as 'Haitian' or 'Negro' can be used in addition to 'Black or African American."                                                                                       |  |  |
| Native Hawaiian or<br>Other Pacific Islander         | "A person having origins in any of the original peoples of Hawaii, Guam, Samoa, or other Pacific Islands."                                                                                                                                             |  |  |
| White                                                | "A person having origins in any of the original peoples of<br>Europe, the Middle East, or North Africa."                                                                                                                                               |  |  |
| OMB CATEGORIES AND DEFINITIONS FOR DATA ON ETHNICITY |                                                                                                                                                                                                                                                        |  |  |
| Hispanic or Latino                                   | "A person of Cuban, Mexican, Puerto Rican, Cuban, South or<br>Central American, or other Spanish culture or origin, regardless<br>of race. The term 'Spanish Origin' can be used in addition to<br>'Hispanic or Latino.'"                              |  |  |
| Not Hispanic or Latino                               |                                                                                                                                                                                                                                                        |  |  |

Please note: "Cuban" is listed twice within the Hispanic or Latino category, as it reflects the 1997 standards.

The 1997 OMB standards advise that respondents be offered the option of selecting one or more racial designations. The OMB standards also advise that race and ethnicity are two distinct concepts; therefore, Hispanics or Latinos may be of any race. Additionally, the OMB standards permit the collection of more detailed information on population groups, provided that any additional groups can be aggregated into the standard broad set of categories.

Data on race and ethnicity have been collected and tabulated in various ways since the first U.S. decennial census in 1790. Humes and Hogan (2009) illuminated the complex realities of these changes in their article, "Measurement of Race and Ethnicity in a Changing, Multicultural America." Humes and Hogan's research provides a historical overview of racial and ethnic measurement in decennial censuses and also

provides insights to the ways in which race and ethnicity have been collected and measured over time. Additionally, as shown in Appendix G, Pratt, Hixson, and Jones (2015) created an interactive infographic to aid in understanding how race and ethnicity categories have changed over 220 years in the decennial census, allowing for a better understanding of the relationship between past and present classifications.

While many respondents report within the race and ethnicity categories specified by the OMB standards, it is clear from recent censuses, surveys, and experimental tests that the implementation of the standards is not well understood or is considered unacceptable by a growing number of respondents (Compton et al. 2012; Dowling 2014). This results in respondents' inability or unwillingness to self-identify as the OMB standards intended. For a segment of respondents, this arises because of the conceptual complexity that is rooted in the OMB standards' definitional distinction between "race" and "ethnicity" and in the presentation format of the race and ethnicity categories.

One key issue is that nearly half of Hispanic or Latino respondents do not identify within any of the OMB race categories (Rios et al. 2014). With the projected steady growth of the Hispanic or Latino population, the number of people who do not identify with any of the OMB race categories is expected to increase (Compton et al. 2012; Rios et al. 2014). Another issue is that while the reporting of multiple races is permitted, reporting multiple Hispanic origins or a mixed Hispanic/non-Hispanic heritage in the current Hispanic origin question is not permitted. This differential treatment recognizes interracial unions and multiracial individuals but does not recognize the existence of Hispanic/non-Hispanic unions and individuals or those with a diverse Hispanic heritage.

Coupled with these issues is the reality of what must be done to modify reported race data between the decennial census and the development of intercensal population estimates, which serve as the foundation data on race and ethnicity for other federal surveys. As described in the <a href="Modified Race Summary File">Modified Race Summary File</a> Methodology Statement, the race categories from each decennial census are reconciled with those race categories that appear in the data from administrative records, which are used to produce population estimates and projections.

This modification of the race data did not start in 2010; it has been happening for the past several decades. One of the main reasons the Census Bureau undertook the 2010 AQE research to explore alternative measures of race and ethnicity was in great part because of the recognition that the modification of race data was increasing exponentially and becoming a problem that cannot be ignored as it creates a wider and wider disconnect between the full enumeration of the United States population and baseline foundation for other demographic surveys. In the 2010 Census, 19.1 million people (6 percent of all respondents) were classified as Some Other Race (SOR) alone, and Hispanics made up 97 percent of all those classified as only SOR. Between 2000 and 2010, the population classified as SOR alone increased considerably, growing by about one-quarter in size. In fact, the SOR population has continued to grow since 1980 and was the third largest "race" group overall in 2010, behind the White population and the Black population. If no major questionnaire changes are implemented, SOR may be the second largest "race" group in 2020.

The SOR category is not an official OMB category; it is intended to be a small residual category for respondents who do not identify with any of the minimum OMB race categories. Thus, one of the main goals of the 2010 AQE was to test designs that would increase reporting within the OMB categories and reduce the reporting of SOR. One of the most notable 2010 AQE findings was that while the Separate Questions approach still had an SOR population as high as 7 percent, the Combined Question approach yielded a substantially reduced SOR population of less than 0.5 percent. We know from the 2010 AQE research that this is largely because of Hispanics choosing their identity (i.e., only "Hispanic") in the Combined Question format. Overall, when a Hispanic category is provided as a response option in the same question as the OMB race categories, SOR becomes one of the smallest response categories,

demonstrating that a Combined Question approach is more in-line with how Hispanic respondents view themselves. A major finding of the focus group research and reinterview study from the 2010 AQE was the confirmation that these reporting patterns were a closer reflection of how Hispanics self-identify.

Additionally, before the 2010 Census, different racial and ethnic communities lobbied the Census Bureau and the U.S. Congress for additional changes to categories in the race and ethnicity questions. This amplified the concerns a number of racial and ethnic communities, such as Middle Eastern populations or Afro-Caribbean populations, have about self-identifying in the OMB standard categories used in decennial census questions and on other federal surveys. The growing lack of understanding or acceptance of the current OMB standards is caused by:

- The rapidly changing demographics of the U.S. population.
- The increase and complexity of immigration flows from all corners of the globe (Newby and Dowling 2007; Roth 2012).
- A fluidity of racial and ethnic self-identification.
- Increasing responses of SOR on census surveys.
- Widespread campaigns and lobbying of the Census Bureau, OMB, and Congress for changes to the race and ethnicity questions and categories.

All of these issues point to the importance of conducting thorough research related to the design of the race and ethnicity questions as the Census Bureau embarks on preparations for the 2020 Census. From our review of recent social science literature, we note there are not many empirical studies, outside of those conducted by the Census Bureau, that analyze formatting of race and ethnicity question(s), the inclusion of a MENA category, or revisions to examples and question terminology for improving data on race and ethnicity. As such, this analysis should help to inform the literature on this important topic.

## 2.1 Major Census Content Tests Over the Past 40 Years

The 2010 AQE research was one of many decennial census content tests focused on improving race and ethnicity data since the 1970s. Census content tests are one of the main mechanisms the Census Bureau uses to develop research questions on census forms in an effort to improve the data from decade to decade. Figure 2 illustrates a history of the major race and ethnicity content tests over the past 40 years, with the 2010 AQE being the most recent.

1986 2003 1997 OMB 2010 **National** National Race & Ethnic AQE Census Content Standards Test Test CENSUS '90 United States 1995 1996 2005 1977 OMB Race & Hispanic Race & Ethnic **National** Race & Ethnic **CPS Supplement** Targeted Test Census **Standards** (RAETT) Test 1996 National Census Test

Figure 2. Major Census Content Tests on Race/Ethnicity Over the Past 40 Years

Note: OMB = U.S. Office of Management and Budget; CPS = Current Population Survey

The Census Bureau remains committed to improving the accuracy and reliability of census results by researching approaches that more accurately measure and reflect how people self-identify their race and ethnicity. This commitment is reflected in numerous past Census Bureau studies, as illustrated in Figure 2, that have been conducted on race and Hispanic origin reporting (U.S. Census Bureau 1997; Sheppard et. al. 2004; Alberti 2006; Fernández et al. 2009; Childs et al. 2010). Interestingly, both the 1996 Race and Ethnic Targeted Test (U.S. Census Bureau 1997) and the 2005 National Census Test (Alberti 2006) demonstrated that when presented with separate race and Hispanic origin questions, Hispanics have great difficulty responding to the race question.

As shown in Figure 2, the 2015 NCT builds on extensive research on race and ethnicity previously conducted by the Census Bureau to examine how people in our society identify their race and ethnicity as our society grows more diverse and complex. This research acknowledges that a growing number of people find the current race and ethnicity categories confusing, or they wish to see their own specific group reflected on the census. Following this research, the 2010 AQE was fielded as the most comprehensive research effort on race and Hispanic origin ever undertaken by the Census Bureau, until the 2015 NCT.

## 2.2 2010 Census Race and Hispanic Origin Alternative Questionnaire Experiment

The 2010 AQE research focused on improving the race and Hispanic origin questions by testing a number of different questionnaire design strategies. The primary research objectives of the AQE were to design and test questionnaire strategies to increase reporting in the major OMB race and ethnicity categories, elicit reporting of detailed race and ethnicity groups, lower item nonresponse rates, and increase accuracy and reliability of the results (Compton et al. 2012). The 2010 AQE had three components:

- 1. A mail out/mail back sample with 500,000 households.
- 2. A telephone reinterview with one-in-five of those households.
- 3. A series of 67 focus groups with about 800 people across the country, including Alaska, Hawaii, and Puerto Rico.

The Census Bureau conducted the 2010 AQE research to better understand how and why people identify themselves in different ways and in different contexts. The 2010 AQE examined alternative question design strategies for improving the collection of data on race and ethnicity, with the four previously mentioned goals in mind.

The results of the 2010 AQE supported all of these objectives. One of our experimental approaches asked about race and Hispanic origin in one combined question. In the Combined Question, each major race and ethnicity group had a checkbox with examples and a write-in line where respondents could provide detailed responses. Many individuals across communities liked the Combined Question approach and felt it presented equity to the different categories. The 2010 AQE's results led to some promising strategies to address the challenges and complexities of race and Hispanic origin measurement and reporting. Some of the findings from this research included:

- Combining race and ethnicity into one question did not change the percentage of people who reported as Hispanics, Blacks, Asians, American Indians and Alaska Natives, or Native Hawaiians and Other Pacific Islanders (Hill and Bentley 2014).
- The Combined Question yielded higher item response rates, compared with Separate Questions approaches.
- The Combined Question increased reporting of detailed responses for most groups, but decreased reporting for others.
- The Combined Question more accurately reflected self-identity.

The 2010 AQE research marked the beginning of race and ethnicity research for this decade. The research yielded critical findings from which additional experimental question refinements and new research topics emerged. The scope of the 2015 NCT builds on the successful strategies of the Census Bureau's 2010 AQE research and examines several dimensions for improving data on race and ethnicity, each of which will be analyzed in detail later in this analysis report:

- Question format, including evaluating performance of paper-based questions and new web-based data collection methods.
- Response categories.
- Wording of instructions.
- Question terminology.

## 2.3 Current Data on Race and Ethnicity

Over the last few decades, many Census Bureau studies have examined race reporting among Hispanics on the census questionnaire, but these studies did not specifically look at those who self-reported being of Hispanic origin. In March 2014, Census Bureau researchers Ríos and Romero examined this topic and found that more than two-fifths (43.5 percent) of self-reported Hispanics did not report belonging to any federally recognized race group as defined by OMB. This includes 30.5 percent who reported or were classified as SOR only. Respondents are classified this way when they only check and/or write-in responses not categorized as any of the OMB race groups. An additional 13.0 percent of self-reported Hispanics did not provide a response to the race question (Ríos et al. 2014). The findings from this study were intended to supplement the results presented in the 2010 AQE report.

Currently, the Census Bureau collects additional detailed information on Hispanic or Latino groups, AIAN groups, Asian groups, and NHPI groups. For example, responses to the race question such as Navajo Nation, Nome Eskimo Community, and Mayan are collected and tabulated separately in Census Bureau censuses and surveys, but also are aggregated and tabulated into the total AIAN population. Similarly, responses to the race question such as Chinese, Asian Indian, and Vietnamese are collected and tabulated separately, but also aggregated and tabulated into the total Asian population. Additionally, responses such as Native Hawaiian, Chamorro, or Fijian are collected and tabulated separately, but also tabulated and aggregated into the total NHPI population. Responses to the ethnicity question such as Mexican, Puerto Rican, and Cuban are collected and tabulated separately, but also tabulated and aggregated into the total Hispanic or Latino population.

The 2015 NCT tested ways to collect and tabulate detailed information for the detailed groups, not just the broad groups, such as Asian or Hispanic. Detailed data for specific White population groups, such as German, Irish, and Polish, and specific Black or African American population groups, such as African American, Jamaican, and Nigerian, were collected, tabulated, and aggregated, respectively, into the total White population and the total Black or African population.

The 2015 NCT also included testing of a separate MENA category and the collection of data on detailed Middle Eastern or North African groups, such as Lebanese, Egyptian, and Iranian. Currently in the 1997 OMB standards, MENA responses are classified under the White racial category, per OMB's definition of "White." During its review of the original 1977 OMB standards in the mid-1990s, OMB received a number of public comment recommendations to add a category for Arabs and Middle Easterners to the minimum groups listed in the standards. OMB did not accept this recommendation but encouraged further research on how to collect and improve data on this population group.

The 2010 AQE was part of that research effort, conducting six focus groups with 71 participants of Middle Eastern and North African origin to understand more about their self-identity on census questionnaires. The AQE focus groups sought to understand how and why people identify their race and ethnicity in different ways and in different contexts. The results from the focus groups indicated that many of the Middle Eastern or North African participants had difficulty responding to the existing OMB race categories. They often did not know how to respond and/or felt excluded. Also, the inclusion of the terms "Lebanese" and "Egyptian" as examples under the White racial category was viewed as wrong or incorrect by many AQE focus group respondents—both within the MENA focus groups as well as across other focus groups. These comments often led to a recommendation by focus group participants that there be a separate racial category for those who would identify as Middle Eastern, North African, or Arab.

In 2013, the Arab American Institute sent a letter to the Census Bureau and OMB requesting a distinct category on the racial or ethnic questions for people of Middle Eastern or North African origin. The letter was co-signed by 26 different organizations and scholars. In response to this request, the Census Bureau launched a comprehensive research and outreach program on the topic. As part of this, Census Bureau experts consulted with OMB, key federal statistical agencies, professional demographic and sociological associations, academics, race and ethnicity experts, members of the Census Bureau's National Advisory Committee on Racial, Ethnic, and Other Populations (NAC), and Middle Eastern or North African stakeholders on the classification and possible testing plans of a MENA category. In 2014, the NAC made a formal recommendation to the Census Bureau to test a distinct MENA category, and the Census Bureau decided to test this new MENA category in the 2015 NCT.

All of our research is working toward the broader goal of balance and equality across communities for the opportunity to self-identify their race and ethnicity and to receive the return of critical data for both long-standing groups and recently emerging groups in the United States.

## 3. Methodology

This section includes information on the aspects of the 2015 NCT specific to race and ethnicity, including the research dimensions, research questions, and analysis procedures, as well as information about the test in general, including an overview of the different components of the test, sample design, mailing strategy, and key dates.

## 3.1 Research Dimensions for Race and Ethnicity

The 2015 NCT research examined several key dimensions for improving the data on race and ethnicity. The first dimension, **question format**, compared the use of a Separate Questions approach and a Combined Question approach. In the Separate Questions approach, there was one question for Hispanic origin and another question for race. For the Combined Question approach, two designs were tested:

- 1. The Combined Question with Write-In Response Areas employs dedicated write-in areas to collect detailed responses.
- 2. The Combined Question with Detailed Checkboxes design uses detailed checkboxes and a subsequent write-in area to collect detailed responses.

The second dimension, **response categories**, examined the effect of including a distinct MENA response category. The next dimension, **instruction wording**, evaluated the use of different approaches for wording the instructions. Finally, the **question terminology** dimension tested the use of different conceptual terms (e.g., race, origin, ethnicity, or no terms) in the wording of questions for collecting data on race and ethnicity. These dimensions will be discussed in greater detail later in this section.

## 3.1.1 Description of Race and Ethnicity Treatments

Figure 3 shows each of the dimensions tested in the 2015 NCT, including both web-based designs and paper-based designs. The key dimensions were:

- Separate Ouestions vs. Combined Ouestion (question format).
- MENA vs. No MENA (response categories).
- "Mark [X] one or more boxes" vs. "Mark all that apply" (paper instruction wording); "Select one or more boxes" vs. "Select all that apply" (Internet instruction wording).
- Race/Origin vs. Race/Ethnicity vs. using no terms "Categories" (question terminology).

There were 36 different web-based panels, labeled 1 through 36. Images of the web-based versions (1 through 36) can be found in Appendix A. Eight different versions were developed for paper, labeled A, C, D1, D2, G, H, I, and W. Versions D1 and D2 contained the same content treatments, but one was produced as a 16-page booklet and the other was produced as a 32-page booklet. These paper versions are labeled in Figure 3 to show where paper versions matched the web-based versions. Images of these versions can be found in Appendix B. The goal of our research was to test the key dimensions in new web-based designs while also ensuring that these dimensions were researched on traditional paper data collection modes. We tested the fully factorial design of the web-based panels and included selected paper treatments that corresponded with the main differences across the key dimensions. While we originally planned for 12 paper treatments, operational constraints limited us to eight paper panels.

Question Format VS. VS. SEPARATE COMBINED + 6 checkboxes & write-in COMBINED + write-in areas Response Categories VS. VS. VS. "MENA" NO "MENA" "MENA" NO "MENA" NO "MENA" "MENA" Instruction Wording VS. VS. VS. VS. VS. VS. **NEW** instruction OLD instruction NEW instruction OLD instruction **OLD** instruction **NEW** instruction **OLD** instruction **NEW** instruction OLD instruction NEW instruction OLD instruction NEW instruction Mark 🗵 one or more Mark all that apply Mark I one or more Mark I one or more Mark all that apply Mark 🗷 one or more Mark all that apply Mark I one or more Mark all that apply Mark I one or more Mark all that apply Mark all that apply Question Terminology G D1, D2 OLD term origin H NEW term 10 15 16 term term 21 22 27 28 34 term term term term term term 33 term term term ethnicity NO term categories categories

Figure 3. 2015 NCT Key Dimensions and Research Treatment Paths for Design Testing

Figure 4 shows an alternative view of how the 36 web-based panels and the matching lettered paper panels correspond to the key dimensions of this research.

Figure 4. Summary of 2015 NCT Race, Ethnicity, and Origin Panels

|          | Question Format |                         | Inclusion of "MENA"      |              | Instructions |     | Terminology |                   |                      |                         |
|----------|-----------------|-------------------------|--------------------------|--------------|--------------|-----|-------------|-------------------|----------------------|-------------------------|
| Version  | Separate        | Combined +<br>Write-Ins | Combined +<br>Checkboxes | No<br>"MENA" | "MENA"       | Old | New         | Old =<br>"origin" | New =<br>"ethnicity" | No terms = "categories" |
| 1/A      | х               |                         |                          | х            |              | Х   |             | х                 |                      |                         |
| 2        | х               |                         |                          | х            |              |     | х           | х                 |                      |                         |
| 3        | х               |                         |                          | х            |              | Х   |             |                   | х                    |                         |
| 4        | х               |                         |                          | х            |              |     | x           |                   | х                    |                         |
| 5        | х               |                         |                          | х            |              | Х   |             |                   |                      | x                       |
| 6        | х               |                         |                          | х            |              |     | х           |                   |                      | х                       |
| 7        | х               |                         |                          |              | х            | Х   |             | х                 |                      |                         |
| 8        | х               |                         |                          |              | х            |     | х           | х                 |                      |                         |
| 9        | х               |                         |                          |              | х            | Х   |             |                   | х                    |                         |
| 10/C     | х               |                         |                          |              | х            |     | х           |                   | х                    |                         |
| 11       | х               |                         |                          |              | х            | Х   |             |                   |                      | х                       |
| 12       | х               |                         |                          |              | х            |     | х           |                   |                      | х                       |
| 13/D1,D2 |                 | х                       |                          | х            |              | Х   |             | х                 |                      |                         |
| 14       |                 | х                       |                          | х            |              |     | х           | х                 |                      |                         |
| 15       |                 | х                       |                          | х            |              | Х   |             |                   | х                    |                         |
| 16       |                 | х                       |                          | х            |              |     | х           |                   | х                    |                         |
| 17       |                 | х                       |                          | х            |              | Х   |             |                   |                      | х                       |
| 18       |                 | х                       |                          | х            |              |     | х           |                   |                      | х                       |
| 19       |                 | х                       |                          |              | х            | Х   |             | х                 |                      |                         |
| 20/G     |                 | х                       |                          |              | х            |     | х           | х                 |                      |                         |
| 21       |                 | х                       |                          |              | х            | Х   |             |                   | х                    |                         |
| 22/H     |                 | х                       |                          |              | x            |     | х           |                   | х                    |                         |
| 23       |                 | х                       |                          |              | x            | Х   |             |                   |                      | x                       |
| 24/I     |                 | х                       |                          |              | x            |     | х           |                   |                      | x                       |
| 25       |                 |                         | x                        | х            |              | Х   |             | х                 |                      |                         |
| 26       |                 |                         | x                        | х            |              |     | x           | х                 |                      |                         |
| 27       |                 |                         | x                        | х            |              | Х   |             |                   | х                    |                         |
| 28       |                 |                         | х                        | х            |              |     | х           |                   | х                    |                         |
| 29       |                 |                         | x                        | х            |              | х   |             |                   |                      | х                       |
| 30       |                 |                         | х                        | х            |              |     | х           |                   |                      | х                       |
| 31       |                 |                         | х                        |              | x            | х   |             | х                 |                      |                         |
| 32       |                 |                         | х                        |              | x            |     | x           | х                 |                      |                         |
| 33       |                 |                         | х                        |              | х            | х   |             |                   | х                    |                         |
| 34       |                 |                         | Х                        |              | х            |     | х           |                   | х                    |                         |
| 35       |                 |                         | х                        |              | х            | х   |             |                   |                      | х                       |
| 36/W     |                 |                         | x                        |              | x            |     | x           |                   |                      | х                       |

3.1.2 Scope, Objectives, and Question Designs for Testing Race and Ethnicity Content in the 2015 National Content Test

The scope of the 2015 NCT built on the successful strategies from the 2010 AQE research and undertook further testing to examine several key dimensions for the questions on race and ethnicity. Each of the key research dimensions are presented in detail below along with a description of relevant question designs that were tested in the 2015 NCT.

## **Question Format Dimension**

One dimension is question format—as we continue to research the Separate Questions approach and the Combined Question approach. This dimension included the overarching comparison of paper-based question designs and web-based question designs with the advantage of new technology to enhance question designs and optimize reporting of detailed racial and ethnic groups.

The 2015 NCT evaluated the use of two alternative question approaches for collecting detailed data on race and ethnicity. One approach used two Separate Questions—the first about Hispanic origin and the second about race. The other approach combined the two items into one question about race and ethnicity. For the Combined Question approach, two different designs were tested. One design employs dedicated write-in areas to collect detailed responses, the other design uses detailed checkboxes and a subsequent write-in area to collect detailed responses. The 2015 NCT research tested these approaches with new webbased data collection methods. Each approach is described in Figure 5, along with its associated data collection mode(s) (i.e., paper-based question designs and/or web-based question designs).

**Figure 5. Question Format Dimension Definitions** 

| Separate Questions<br>for race and<br>for Hispanic origin<br>(paper and | This was a modified version of the race and Hispanic origin approach used in the 2010 Census. Revisions based on the 2010 AQE research included adding write-in areas and examples for the White response category and for the Black or African American response category, removal of the term "Negro,"* and the addition of an instruction to allow for multiple responses in the Hispanic origin question.                                                                                                                                                                                                                                                                                                                                                                                                                                                                                                                                                                                                                   |
|-------------------------------------------------------------------------|---------------------------------------------------------------------------------------------------------------------------------------------------------------------------------------------------------------------------------------------------------------------------------------------------------------------------------------------------------------------------------------------------------------------------------------------------------------------------------------------------------------------------------------------------------------------------------------------------------------------------------------------------------------------------------------------------------------------------------------------------------------------------------------------------------------------------------------------------------------------------------------------------------------------------------------------------------------------------------------------------------------------------------|
| web-based)                                                              | Note: Refer to Appendix A and B. (Separate Questions)                                                                                                                                                                                                                                                                                                                                                                                                                                                                                                                                                                                                                                                                                                                                                                                                                                                                                                                                                                           |
| Combined Question<br>with Write-in Response<br>Areas<br>(paper)         | This was a modified version of the Combined Question approaches found to be successful in the 2010 AQE research. Checkboxes were provided for the major race and ethnicity categories, with a corresponding write-in space for detailed responses to each checkbox category. In this version, all checkboxes and write-in spaces were visible at all times. Each response category contained six example groups, which represent the diversity of the geographic definitions of the respective OMB category. For instance, the Asian category employed examples of Chinese, Filipino, Asian Indian, Vietnamese, Korean, and Japanese, which represent the six largest detailed Asian groups in the United States, reflecting the OMB's definition of Asian ("A person having origins in any of the original peoples of the Far East, Southeast Asia, and the Indian subcontinent."). Respondents did not have to select a major checkbox and could enter a detailed response in the write-in space without checking a category. |
|                                                                         | Note: Refer to Appendix B. (Streamlined)                                                                                                                                                                                                                                                                                                                                                                                                                                                                                                                                                                                                                                                                                                                                                                                                                                                                                                                                                                                        |

#### This was a modified version of the Combined Question approach found to be successful in the 2010 AQE. Checkboxes were provided for the major race and ethnicity categories, along with a series of detailed checkboxes under each major category and a corresponding write-in space and examples to elicit and collect all other detailed responses within the major category. In this version, all checkboxes and write-in spaces were visible at all times. Again, the detailed response categories represent the diversity of the geographic definitions of the respective OMB **Combined Ouestion** category. For instance, under the Asian category (and major checkbox), a series of detailed with Detailed Checkboxes checkboxes was presented for Chinese, Filipino, Asian Indian, Vietnamese, Korean, and Japanese, which represent the six largest detailed Asian groups in the United States. Then, instructions to enter additional detailed groups (with the examples of "Pakistani, Thai, Hmong, (paper) etc.") preceded a dedicated write-in area to collect other detailed Asian responses. Again, these detailed groups reflect OMB's definition of Asian ("A person having origins in any of the original peoples of the Far East, Southeast Asia, and the Indian subcontinent."). Respondents did not have to select a major race/ethnicity checkbox and could enter a detailed response in the write-in area without checking a category. *Note: Refer to Appendix B. (Multiple Detailed Checkboxes)* In this version, the detailed origin groups were solicited on subsequent screens after the major response categories had been selected on the initial screen. On the initial screen, the major checkbox categories were shown along with their six representative example groups. Once the **Combined Question** major categories were selected, one at a time, subsequent screens solicited further detail for with Write-in Response each category that was chosen (e.g., Asian), using a write-in space with examples to collect the Areas detailed groups (e.g., Korean and Japanese). The intent was to separate mouse click tasks on separate screens (checkbox categories) and typing tasks (write-ins) in an attempt to elicit responses that are more detailed. This approach was used as one of three race/ethnicity Internet panels in the 2014 (web-based) Census Test. Note: Refer to Appendix A. (Subsequent Write-In Screens) This version was an alternative method of soliciting detailed origin groups using separate screens, detailed checkboxes, and write-in spaces. On the first screen, the major checkbox categories were shown along with their six representative example groups. Once the major **Combined Question** categories had been selected, one at a time, subsequent screens solicited further detail for each with Detailed Checkboxes category, this time using a series of additional checkboxes for the six largest detailed groups (e.g., Chinese, Filipino, Asian, Indian, Vietnamese, Korean, and Japanese) with a write-in space (web-based) also provided to collect additional groups. Note: Refer to Appendix A. (Subsequent Detailed Checkbox Screens)

\*Note: Testing in the AQE showed that the removal of the term "Negro" did not affect reporting in the Black of African American response category. In line with these findings, the 2015 NCT questionnaire designs do not include any outdated or offensive terms, such as "Negro" or "Chicano." Respondents who write-in these terms will still be coded and tabulated (see Appendix E.).

One benefit of the web-based response mode is that it allows for more functionality and greater flexibility in designing questions compared to paper, which is constrained by space availability. The 2015 NCT used innovative web-based technology with designs optimized for multiple devices, including smartphones and tablets. These web-based designs provided much more utility and flexibility for using detailed checkboxes and write-in spaces to elicit and collect data for detailed groups (e.g., Samoan, Iranian, Blackfeet Tribe, Jamaican, Puerto Rican, Irish, etc.) than traditional paper questionnaires.

## **Response Categories Dimension**

Another dimension examined the response categories by exploring how to collect and tabulate data for respondents of Middle Eastern and North African heritage in the United States. The 2015 NCT evaluated the use of a MENA response category to collect data for respondents of Middle Eastern or North African heritage in the United States. The two treatments for this dimension are described in Figure 6.

Figure 6. Response Categories Dimension Definitions

| No separate<br>MENA category       | This treatment tested approaches without a separate MENA checkbox category. Here, the MENA responses were represented in the current OMB definition of White. With this approach, the White racial category provided examples of both Middle Eastern and North African origins (e.g., Lebanese; Egyptian) along with examples of European origins (e.g., German; Irish) as part of the currently defined White racial category.  Note: Refer to Appendix A, panel #s 1-6, 13-18, and 25-30                                                                                                                                                                                                                                                                                                                                                                                       |
|------------------------------------|----------------------------------------------------------------------------------------------------------------------------------------------------------------------------------------------------------------------------------------------------------------------------------------------------------------------------------------------------------------------------------------------------------------------------------------------------------------------------------------------------------------------------------------------------------------------------------------------------------------------------------------------------------------------------------------------------------------------------------------------------------------------------------------------------------------------------------------------------------------------------------|
| Use of a distinct<br>MENA category | This treatment tested the addition of a distinct MENA checkbox category for respondents of Middle Eastern or North African heritage in the United States. The MENA category was placed within the current response category lineup, based on estimates of population size, between the category for American Indians and Alaska Natives and the category for Native Hawaiians and Other Pacific Islanders. With the addition of this new category, the White example groups were revised. The Middle Eastern and North African examples of Lebanese and Egyptian were replaced with the European examples of Polish and French. The MENA checkbox category will have the examples of Lebanese, Iranian, Egyptian, Syrian, Moroccan, and Algerian. All other checkbox categories and write-in spaces remain the same.  Note: Refer to Appendix A, panel #s 7-12, 19-24, and 31-36 |

For the purpose of the 2015 NCT, the Census Bureau developed a working classification of the "Middle Eastern or North African" category.

The working classification of MENA was based on the Census Bureau's ongoing research and outreach efforts with community experts, stakeholders, and researchers. In addition, the Census Bureau documented how a wide range of organizations in the United States—including state and federal government agencies, research organizations, and universities—classify countries and territories from the Middle East or North Africa. Our method of developing a working classification was to determine which countries were in the majority of the classifications we identified and to use nationalities and ethnicities from those countries as the basis of our working classification.

Some of the experts in the Census Bureau's 2015 Forum on Ethnic Groups from the Middle East and North Africa were concerned that countries such as Turkey, Sudan, or Somalia were not included in the current Census Bureau working classification of MENA. At the same time, however, other experts in the forum expressed concern that these groups would be included and advised that they not be classified as MENA because they are not part of the Middle Eastern and North African geographic area. Obtaining this feedback was one of the main goals of the MENA Forum. We recognize that there are differing views on whether some countries are, or should be, part of the MENA category classification, and there are compelling justifications to both sides of this discussion. Therefore, for the purposes of the 2015 NCT research, we employed our working MENA classification, and we used this classification as the foundation for comparisons with other responses to the MENA category.

The Census Bureau's working classification of Middle Eastern and North African groups was geographically based and includes both Arab groups, such as Egyptian and Jordan, and non-Arab groups, such and Iranian and Israeli. It also included ethnic groups from the region such as Assyrian and Kurdish. The working classification of MENA included the following 19 nationalities: Algerian, Bahraini, Egyptian, Emirati, Iraqi, Iranian, Israeli, Jordanian, Kuwaiti, Lebanese, Libyan, Moroccan, Omani, Palestinian, Qatari, Saudi Arabian, Syrian, Tunisian, and Yemeni. In addition to the nationalities listed above, transnational groups, including both ethno-linguistic and ethno-sectarian groups, whose origins are in the Middle East and North Africa, were included in the working classification. These groups include Amazigh or Berber, Assyrian, Bedouin, Chaldean, Copt, Druze, Kurdish, and Syriac. Panethnic terms and general geographic terms that respondents may report, such as "Arab," "Middle Eastern," or "North African" were also included in our classification. Religious designations, such as Muslim or Jewish, were not included in the working classification. The Census Bureau does not collect data on religious affiliation in its surveys or the decennial census. Public Law 94-521 prohibits the Census Bureau from asking a question on religious affiliation on a mandatory basis; in some person or household surveys, however, the Census Bureau may collect information about religious practices, on a voluntary basis (H.R. 11337).

Because of stakeholder feedback, we also included groups *not* in the MENA working classification in the MENA sampling stratum so we could analyze how these groups responded by the presence of a MENA category. The following groups were also included in the MENA stratum: Afghan, Armenian, Azerbaijani, Cypriot, Djiboutian, Georgian Commonwealth of the Independent States, Mauritanian, Somali, South Sudanese, Sudanese, Turkish, and Turkish Cypriot (see Section 3.4 for more information on the sampling methodology).

For analytical purposes, we coded all of the groups that people reported to help us understand the types of responses that respondents provided with the new MENA category as well as when the MENA category was not present. With all of the detailed disaggregated responses, we were able to obtain a more profound understanding of how various groups were reported and how they relate to the Census Bureau's 2015 NCT working classification of MENA.

In the tables in this report, when we refer to respondents who identify as MENA, we are referring to those who 1) checked the major MENA checkbox and/or 2) wrote-in a detailed origin included in the 2015 NCT MENA working classification in *any* race/ethnicity write-in line.

### **Wording of Instructions Dimension and Question Terminology Dimension**

A third dimension pertained to the wording of instructions, and another dimension focused on question terminology. For these dimensions, we examined ways to improve the wording of question instructions and whether alternative terminology or even no terms at all helped to improve the questions.

First, we focused on the wording of instructions. The 2015 NCT evaluated the use of different approaches for wording the instructions used to collect data on race and ethnicity. The 2010 AQE research found that respondents frequently overlook the paper instruction to "Mark [X] one or more boxes" and have difficulty understanding the instructions. From the 2010 AQE qualitative research we learned that some respondents stop reading the paper instruction after noticing the visual cue [X] and proceed directly to do just that—mark a box—overlooking the remainder of the instruction. The new instruction being tested in the 2015 NCT ("Mark all boxes that apply"), on both paper-based and web-based designs, is an attempt to improve the clarity of the question and make it more apparent that more than one group may be selected. The versions tested for this dimension are outlined in Figure 7.

**Figure 7. Instructions Dimension Definitions** 

| "Mark [X] one or more" (paper)                        | One version (old instructions) advised respondents to, "Mark [X] one or more boxes AND print [origins/ethnicities/details]."                                                                          |
|-------------------------------------------------------|-------------------------------------------------------------------------------------------------------------------------------------------------------------------------------------------------------|
| "Select one or more"<br>(web-based)                   | Note: Refer to Appendix A, panel #s 1, 3, 5, 7, 9, 11, 13, 15, 17, 19, 21, 23, 25, 27, 29, 31, 33, and 35                                                                                             |
| "Mark all that apply" (paper) "Select all that apply" | An alternative version (new instructions), advised respondents to, "Mark all boxes that apply AND print [origins/ethnicities/details] in the spaces below. Note, you may report more than one group." |
| (web-based)                                           | Note: Refer to Appendix A, panel #s 2, 4, 6,8, 10, 12, 14, 16, 18, 20, 22, 24, 26, 28, 30, 32, 34, and 36                                                                                             |

Additionally, we included a dimension regarding question terminology. The 2015 NCT research tested the use of different conceptual terms (e.g., race, origin, ethnicity, or no terms) in the wording of questions for collecting data on race and ethnicity. The use of "race" and "origin" as terminology were used to guide respondents to answer the question (e.g., "What is Person 1's race or origin?"). One alternative option that was explored tested the use of both "ethnicity" and "race" in the question stem and instructions (e.g., "What is Person 1's race or ethnicity?"). A second alternative option that was explored tested the removal of the terms "race," "origin," and "ethnicity" from the question stem and instructions. Instead, a general approach asked, "Which categories describe Person 1?" These options were tested to determine whether we can improve the understanding of the question concept and reduce confusion among respondents by using different terms (or no terms at all) for the race and ethnicity questions. Figure 8 shows the different treatments for this dimension of testing.

Figure 8. Question Terminology Dimension Definitions

| "Base" and "Ovisia"    | The use of "race" and "origin" as terminology (old instructions) was used to guide respondents    |
|------------------------|---------------------------------------------------------------------------------------------------|
| "Race" and "Origin"    | to answer the question (e.g., "What is Person 1's race or origin?").                              |
| terms                  |                                                                                                   |
|                        | Note: Refer to Appendix A, panel #s 1-2, 7-8, 13-14, 19-20, 25-26, and 31-32                      |
|                        | One alternative option being explored tested the use of both the terms "ethnicity" along with     |
| "Race" and "Ethnicity" | "race" in the question stem and/or instructions (e.g., "What is Person 1's race or ethnicity?")." |
| terms                  |                                                                                                   |
|                        | Note: Refer to Appendix A, panel #s 3-4, 9-10, 15-16, 21-22, 27-28, and 33-34                     |
|                        | A second alternative option being explored tested the removal of the terms "race," "origin,"      |
| No terms at all        | and "ethnicity" from the question stem and instructions. Instead, a general approach asked,       |
| - 10 00 000 00-        | "Which categories describe Person 1?"                                                             |
| ("categories")         |                                                                                                   |
|                        | Note: Refer to Appendix A, panel #s 5-6, 11-12, 17-18, 23-24, 29-30, and 35-36                    |

### Instructions for AIAN Write-In Area

The 2015 NCT also examined different instructions to optimize detailed reporting within the AIAN write-in area. From the 2010 AQE research and recent 2014 qualitative research that the Census Bureau conducted with American Indians, Alaska Natives, and Central and South American Indian respondents, we know the instruction to "Print enrolled or principal tribe" causes confusion for many American Indian and Alaska Native respondents and means different things to different people. The research found that American Indian and Alaska Native respondents were confused by the use of different terms and concepts (e.g., "enrolled," "affiliated," "villages," "race," "origin," "tribe," etc.) and there was disagreement among focus group participants as to what "affiliated tribe" or "enrolled" or "villages" meant.

The overwhelming sentiment from 2014 AIAN focus group participants was that they want to be treated equally with other race/ethnicity groups, and this was accomplished by not using different terminology (i.e., enrolled, affiliated, villages, etc.). Instead, the instruction "*Print, for example, ...*" (along with AIAN example groups) allowed the respondents to understand what the question asked them to report and did not limit their write-in response by confounding the instructions with terms that mean different things to different people (e.g., tribes, villages, etc.). This instruction presented a viable alternative for further exploration in 2015 NCT research. Based on the findings and recommendations from this research, the 2015 NCT tested variations of the instructions for the AIAN write-in area to see how they perform.

Figure 9. AIAN Write-in Area Instructions Definitions

| "Print enrolled or   | We tested the instruction, "Print enrolled or principal tribe, for example" on control versions." |
|----------------------|---------------------------------------------------------------------------------------------------|
| principal tribe,     |                                                                                                   |
| for example"         | Note: Refer to Appendix A, panel #s 1, 13, 25                                                     |
|                      | We tested the instruction, "Print, for example" on experimental versions.                         |
| "Print, for example" |                                                                                                   |
|                      | Note: Refer to Appendix A, panel #s 2-12, 14-24, 26-36                                            |

## Summary of Qualitative Research on Terminology

The Census Bureau's Center for Survey Measurement (CSM) published a report entitled *Cognitive and Usability Results from Spanish Pre-Testing of the 2015 National Content Test* (Meyers et al. 2015). Similarly, RTI International (RTI) published their report entitled *Census 2020 Multilingual Research: Project 2 English and Spanish Cognitive and Usability Testing* (Sha, et al. 2016). Both reports focused on cognitive and usability conclusions of pretesting data collection applications for the 2015 NCT.

CSM's report focused on Spanish language findings and recommendations for a variety of topics related to the NCT, including issues understanding the terms *raza* (race), *origen étnico* (ethnicity), and *categorías* (categories). With the goal to "identify issues with the online instrument that were problematic for or frustrating to the user" (Meyers et al. 2015), CSM conducted 90-minute Spanish, face-to-face interviews with 10 Spanish-speaking respondents. Some respondents received surveys that asked: ¿Cuál es la raza o el origen étnico de <NOMBRE>?, while some respondents received surveys that asked: ¿Cuáles de estas categorías describen a <NOMBRE>?.

Regarding ¿Cuál es la raza o el origen étnico de <NOMBRE>?, researchers found that "most respondents interpret the terms raza (race) and origen étnico (ethnicity) differently, although some thought that raza and origen étnico 'had the same meaning.'" However, researchers found that "several" respondents understood categorías as a "hierarchal listing of options in which the ordering of the options implied ranking," a meaning, according the researchers, that is "absent from the English term 'category'".

In other words, findings from this cognitive and usability research "show a pattern of respondents linking the word 'categorías' to a hierarchical order or ranking rather than to a neutral list of options."

RTI's report focused on English and Spanish language findings and recommendations, similar to CSM's, for a variety of topics related to the NCT, as

{...} all materials and questionnaires must be developed and tested to make certain that the messages and communications are culturally appropriate, accurately reflect the intent of the English versions, and are accessible to everyone including individuals for whom English is not their first language (Sha et al. 2016).

For the specific round related to race and ethnicity, 60 respondents were interviewed, 30 in English and 30 in Spanish, for about 60 minutes each.

Respondents were shown a series of surveys with a combination of the terms "Race/Origin," "Race/Ethnicity," and "Categories," and their equivalents in Spanish. In English, surveys using the combination of the terms "Race/Ethnicity" were "difficult to define" by some respondents. Additionally, surveys using the term "Categories" elicited confusion by respondents as they "often mentioned that they had to look at the responses offered to understand what exactly was meant."

In Spanish, surveys using the combination of the terms "Race/Ethnicity" (*raza/origen étnico*) were understood to be asking "roots," "where you were born," and "ancestry." Surveys using the term "Categories" (*categorías*) were "understood well" by most respondents, however some had difficulty, interpreting *categorías* as meaning "social status or hierarchy," mirroring findings from CSM's report.

## **Evaluating Performance of the Questions with New Web-Based Designs**

As discussed with the question format dimension, the 2015 NCT also presented the critical opportunity to compare the success of different question designs to determine how they performed in paper-based designs as well as with web-based data collection methods using the Internet and telephone response options. With the advantage of new technology to collect data via web-based designs, we tested different versions of the Internet question with detailed checkboxes for soliciting detailed racial and ethnic origins, described previously in the Question Format portion of this section.

We expound upon this dimension below to illustrate how this operated in the 2015 NCT. In the research, we employed these designs for all web-based methods, as we are not limited to computer-based Internet responses. The 2015 NCT enabled people to answer by smartphone or tablet, as well as with Telephone Questionnaire Assistance (TQA) from Census Bureau TQA representatives. The web-based approaches provided a series of screens to collect data for major groups (such as White, Hispanic, Black, and Asian) as well as data for detailed groups (such as Samoan, Iranian, Filipino, Jamaican, Puerto Rican, Irish, etc.). On the initial screen, we collected data on the major race/ethnicity categories by a checkbox and examples, which are shown for the six largest detailed groups representing the geographic diversity of the OMB race/ethnicity group's definition. Figure 10 provides an example where a respondent selected the box for Hispanic, Latino, or Spanish and the box for Asian.

AN OFFICIAL WEBSITE OF THE UNITED STATES GOVERNMENT 2015 National Content Test FAQs Instructions Save and Log Out Which categories describe NAME? (Help) Select all boxes that apply. Note, you may report more than one group. For example, German, Irish, English, Italian, Polish, French, etc. Hispanic, Latino, or Spanish For example, Mexican or Mexican American, Puerto Rican, Cuban, Salvadoran, Dominican, Colombian, etc. Black or African Am For example, African American, Jamaican, Haitian, Nigerian, Ethiopian, Somali, etc. For example, Chinese, Filipino, Asian Indian, Vietnamese, Korean, Japanese, etc ☐ American Indian or Alaska Native For example, Navajo Nation, Blackfeet Tribe, Mayan, Aztec, Native Village of Barrow Inupiat Traditional Government, Nome Eskimo Community, etc. ☐ Middle Eastern or North African For example, Lebanese, Iranian, Egyptian, Syrian, Moroccan, Algerian, etc. ☐ Native Hawaiian or Other Pacific Islander For example, Native Hawaiian, Samoan, Chamorro, Tongan, Fijian, Marshallese, etc. ☐ Some other race, ethnicity, or origin Previous Next OMB No.: 0607-0985 Approval Expires: 6/30/2018 Accessibility Security

Figure 10. Initial Screen for Web-Based Designs

After that, they selected "Next," which advanced them to the next screen. For any selected category, a subsequent screen presented either several detailed checkbox groups and/or a dedicated write-in area to collect additional detailed responses, depending on the design treatment.

In our example, where the respondent marked they are Hispanic and Asian, the first follow-up screen collected detailed Hispanic groups, such as Mexican or Mexican American and Dominican (see Figure 11). Additionally, respondents could enter multiple additional responses, such as Guatemalan and Peruvian.

AN OFFICIAL WEBSITE OF THE UNITED STATES GOVERNMENT 2015 National Content Test Instructions FAQs Save and Log Out Next, we will collect detailed information for each category selected. You said that NAME is: Hispanic, Latino, or Spanish Asian What are NAME's specific Hispanic, Latino, or Spanish categories? — Select all boxes that apply and/or enter categories in the space below. Note, you may report more than one group. (Help) ✓ Mexican or Mexican American ☐ Puerto Rican ☐ Cuban Salvadoran **☑** Dominican ☐ Colombian Enter, for example, Guatemalan, Spaniard, Ecuadorian, etc. Guatemalan, Peruvian, Previous Next OMB No.: 0607-0985 Approval Expires: 6/30/2018 Accessibility

Figure 11. Subsequent Screen for Web-Based Designs (Hispanic, Latino, or Spanish)

After that, they would advance to the next screen, where, in similar fashion, another screen collected detailed Asian responses, such as Filipino and Vietnamese (see Figure 12 below). Additionally, on this screen, respondents could enter multiple additional responses, such as Bangladeshi and Hmong.

Please note that similar screens collected detailed data for all communities, such as German, Jamaican, Lebanese, Samoan, etc.

AN OFFICIAL WEBSITE OF THE UNITED STATES GOVERNMENT 2015 National Content Test Instructions FAQS Save and Log Out You said that NAME is: Hispanic, Latino, or Spanish Asian What are NAME's specific Asian categories? — Select all boxes that apply and/or enter categories in the space below. Note, you may report more than one group. (Help) ☐ Chinese **✓** Filipino Asian Indian ✓ Vietnamese ☐ Korean Japanese Enter, for example, Pakistani, Cambodian, Hmong, etc Bangladeshi, Hmong, Previous Next OMB No.: 0607-0985 Approval Expires: 6/30/2018 Accessibility Security

Figure 12. Subsequent Screen for Web-Based Designs (Asian)

## 3.1.3 Selection of Detailed Groups for Checkboxes and Examples

Detailed data for the major OMB categories contain dozens, and sometimes hundreds, of different national origin and ethnic groups. However, the vast majority of each OMB category's population in the United States is comprised of a handful of detailed groups. Through an analysis of recent decennial census data and American Community Survey (ACS) data, we demonstrate how this structural makeup informs and supports the development of rationale for the selection of detailed example groups for each major OMB category.

For example, 2010 Census data show that the three largest detailed Hispanic groups (Mexican, Puerto Rican, and Cuban) represent about three-quarters of the total Hispanic population in the United States. Altogether, the top six detailed Hispanic groups represent over four-fifths of all detailed Hispanic groups. Similarly, 2010 Census data show that the top six detailed Asian groups (Chinese, Filipino, Asian Indian, Vietnamese, Korean, and Japanese) represent over four-fifths of the Asian population in the United States.

In order to provide sufficient examples and also ensure groups that had checkboxes on the 2010 Census are represented in our new designs, we included six examples. This also fits nicely with the OMB definitions for each category, which generally reference three geographic areas to describe the population. Across all categories, the basic approach used to identify examples was to select the largest groups in the United States that represent the different geographic regions referenced in each of the OMB race and ethnicity group definitions.

# 3.2 Research Questions

The following section outlines the research questions related to each dimension of this study.

3.2.1 Research Questions for Testing Alternative Question Formats (Separate vs. Combined)

One main objective of the 2015 NCT is to evaluate the use of different question format approaches for collecting data on race and ethnicity. The research questions related to this dimension are as follows:

- 1. Which question approach yields more accurate responses, per reinterview?
- 2. What is the effect of the different formats on the reporting of major race/ethnicity groups and the reporting of "Some other race or ethnicity?"
- 3. What is the effect of the different formats on the reporting of multiple-responses?
- 4. Which question approach yields more accurate multiple-response data, per the reinterview?
- 5. Which question approach yields better self-identified reporting for Hispanics, reflecting lower Some Other Race reporting and more accurate responses based on the reinterview?
- 6. Which format has lower item nonresponse rates?
- 7. What is the effect of the different formats on detailed reporting across major categories?
- 8. What is the effect of the different formats on the reporting of detailed write-in responses in the appropriate write-in areas?
- 9. How do the different formats affect the reporting of specific detailed groups?
- 10. How do the "race" reporting patterns for Hispanics compare across question formats?

#### 3.2.2 Research Questions for Testing Middle Eastern or North African Category

Another of the main objectives of the 2015 NCT is to evaluate the use of a distinct MENA response category for collecting data on race/ethnicity. The research questions related to this dimensions are as follows:

- 1. Which approach yields more accurate reporting of White and/or MENA, per reinterview, for respondents of MENA heritage?
- 2. Which approach yields more accurate responses, per reinterview, for respondents of MENA heritage?
- 3. Where are MENA responses being reported?
- 4. Which approach yields more accurate multiple-response data, per reinterview, for MENA respondents?
- 5. What effect does including a distinct MENA category have on detailed group reporting for MENA respondents?
- 6. Which approach optimizes detailed reporting of MENA groups, per reinterview?
- 7. What effect does including a distinct MENA category have on the reporting of other major race/ethnicity groups and the reporting of "Some other race or ethnicity?"
- 8. What effect does including MENA have on item nonresponse?

#### 3.2.3 Research Questions for Testing Alternative Instructions and Terminology

Another objective of the 2015 NCT is to evaluate the use of new instruction wording and alternative terminology for the question format approaches for collecting data on race and ethnicity. The research questions related to this dimension are as follows:

- 1. Which instructions yield more accurate multiple-response data, per reinterview?
- 2. Which of the different terms yield more accurate multiple-response data, per reinterview?
- 3. What is the effect of instructions on the reporting of major race/ethnicity groups, for yielding more accurate responses, per the reinterview?
- 4. What is the effect of different terms on the reporting of major race/ethnicity groups, for yielding more accurate responses, per the reinterview?
- 5. What is the effect of instructions and terms on detailed group reporting, in terms of optimizing detailed reporting?
- 6. What is the effect of the instructions and terms on the reporting of major race/ethnicity groups and the reporting of "Some other race or ethnicity"?

#### 3.3 Overview of 2015 National Content Test

The primary objective of the 2015 NCT was to test the content of the questionnaires. The content tested included race/ethnicity, relationship, and coverage. These content items were tested by asking questions on these topics in several different ways. There are eight different versions of the stateside paper questionnaire, and two versions of the Puerto Rico questionnaire. There is more flexibility with testing on the Internet, allowing us to test 288 unique combinations of the different versions of questions to optimize self-response. In addition to testing content, the NCT tested different contact strategies. Table 1 displays the nine different contact strategies.

**Table 1. Contact Strategy Panel Design** 

|   | Panel                                                                                | #1<br>(August 24)     | #2<br>(August 31)                    | #3*<br>(September 8)  | #4*<br>(September 15) | #5*<br>(September 22) |
|---|--------------------------------------------------------------------------------------|-----------------------|--------------------------------------|-----------------------|-----------------------|-----------------------|
| 1 | Internet Push (Control)                                                              | Letter                | Postcard                             | Postcard              | Mail<br>Questionnaire |                       |
| 2 | Internet Push with<br>Early Postcard                                                 | Letter                | Postcard<br>(August 25)              | Postcard              | Mail<br>Questionnaire |                       |
| 3 | Internet Push with<br>Early Questionnaire                                            | Letter                | Postcard                             | Mail<br>Questionnaire | Postcard              |                       |
| 4 | Internet Push with<br>Even Earlier Questionnaire                                     | Letter                | Mail<br>Questionnaire                | Postcard              | Postcard              |                       |
| 5 | Internet Choice                                                                      | Mail<br>Questionnaire | Postcard                             | Postcard              | Mail<br>Questionnaire |                       |
| 6 | Internet Push with<br>Postcard as 3 <sup>rd</sup> Reminder                           | Letter                | Postcard                             | Postcard              | Mail<br>Questionnaire | Postcard              |
| 7 | Internet Push Postcard                                                               | Postcard              | Postcard                             | Letter                | Mail<br>Questionnaire |                       |
| 8 | Internet Push with<br>Early Postcard and 2 <sup>nd</sup> Letter<br>Instead of Mail Q | Letter                | Postcard<br>(August 25)              | Postcard              | Letter                |                       |
| 9 | Internet Push with Postcard and Email as 1st Reminder (Same time)                    | Letter                | Postcard<br>and Email<br>(August 25) | Postcard              | Mail<br>Questionnaire |                       |

<sup>\*</sup> Note: Targeted only to nonrespondents.

One final aspect that the NCT tested is the language used in the letter. The first version of the letter was in English and had a Spanish sentence that encouraged the Spanish-speaking respondent to reply using the

Internet or TQA. The second version was a dual-sided letter, with English on one side and Spanish on the other. Finally, the third version was a swim-lane letter, where the English text was on the left side of the page, and the Spanish text was on the right side of the page.

The final self-response rate for the 2015 NCT was 51.9 percent. More information on the response rates across the different contact strategies can be found in Phelan (2016).

# 3.4 Sample Design

Census Bureau researchers developed a nationally representative sample for the 2015 NCT. Overall, the sample included 1.2 million housing units, with a complex sampling design strategy for race and ethnicity. The 2015 NCT sampling methodology was designed to measure content testing differences for relatively small population groups. This sample design consisted of selecting 1,180,000 households from the 50 states and the District of Columbia and 20,000 households from Puerto Rico. The sampling frame was built from the Master Address File and excluded households that were selected in the 2015 ACS and its supplements, were in the Savannah, Georgia designated marketing area as part of the 2015 Census Test, were selected in the 2015 Census Test in Maricopa County, Arizona, or had bad address values. Group quarters were also excluded.

The stateside sample design used a stratified, systematic sampling method that oversampled census tracts that contained relatively high percentages of various race and ethnicity groups, were susceptible to within-household coverage overcounts, or had low self-response propensities. The stateside sample of 1,180,000 households was divided into three portions: coverage, race/ethnicity, and OSR. To sample the coverage portion, the stateside sampling universe was subset to include only the tracts that had been flagged as susceptible for coverage overcounts. These subset tracts were stratified into the six special coverage groups and 180,000 households were selected.

Next, the households in the universe that were not selected for the coverage portion of the sample were stratified into one of the following six race strata based on race, ancestry, and Hispanic origin data from 2010 Census data and 2009-2013 ACS data. The sample was designed to ensure that the unbiased estimates from the test accurately reflected the nation as a whole, across a variety of demographic characteristics, by oversampling various race and ethnicity groups, including Asian and NHPI populations, AIAN populations, Black or African American populations, Hispanic or Latino populations, and MENA populations. The tracts were selected within these strata sequentially:

- **MENA Stratum**<sup>1</sup>: Tracts where the percentage of people in the tract who identify as MENA was 10 percent or more.
- **AIAN Stratum**: Tracts where the percentage of people in the tract who identify as AIAN was 10 percent or more.
- **Asian / NHPI Stratum<sup>2</sup>**: Tracts where the percentage of people in the tract who identify as Asian or NHPI was 15 percent or more.
- **Black or African American Stratum**: Tracts where the percentage of people in the tract who identify as Black or African American was 25 percent or more.
- **Hispanic or Latino Stratum**: Tracts where the percentage of people in the tract who identify as Hispanic or Latino was 45 percent or more.

<sup>&</sup>lt;sup>1</sup> In addition to the groups listed in the MENA working classification (see Section 3.1.2), the following groups were included in the MENA stratum: Afghan, Armenian, Azerbaijani, Cypriot, Djiboutian, Georgian Commonwealth of the Independent States, Mauritanian, Somali, South Sudanese, Sudanese, Turkish, and Turkish Cypriot.

<sup>&</sup>lt;sup>2</sup> Asian and NHPI populations are tabulated separately, but for the purposes of sampling they were combined.

• All Other Groups Stratum: The remaining tracts that do not fall into one of the previous strata.

The use of a multi-stratum oversample of key population groups enables us to gain a broader and deeper universe of diverse population groups across the country. As shown in Appendix F, Jones et al. (2016) illustrate how the 2015 NCT sample is allocated for race and ethnicity.

Table 2 displays the estimated number of tracts and housing units, the population, and race/ethnicity percentages in each of the six strata using 2009-2013 ACS data. The table also displays the overall 2010 Census mail response rates for those tracts, as defined by ACS data.

Table 2. Estimates of Race/Ethnicity Strata in the 2015 NCT Sample

| Stratum    | Number<br>of Tracts | Number<br>of HUs | Population  | MENA<br>% | AIAN<br>% | Asian/<br>NHPI<br>% | Black<br>% | Hispanic % | 2010 Census<br>Mail<br>Response Rate |
|------------|---------------------|------------------|-------------|-----------|-----------|---------------------|------------|------------|--------------------------------------|
| MENA       | 770                 | 1,176,267        | 3,112,719   | 19.1      | 1.0       | 14.2                | 9.4        | 15.5       | 67.4                                 |
| AIAN       | 1,426               | 1,874,151        | 5,194,351   | 0.3       | 26.3      | 2.9                 | 6.9        | 12.7       | 57.8                                 |
| Asian/NHPI | 6,359               | 10,555,098       | 30,048,814  | 2.2       | 1.3       | 30.4                | 9.0        | 20.0       | 69.0                                 |
| Black      | 12,686              | 17,997,061       | 49,423,427  | 0.5       | 1.1       | 2.6                 | 53.5       | 16.1       | 59.6                                 |
| Hispanic   | 6,514               | 9,393,227        | 31,049,979  | 0.6       | 1.4       | 3.3                 | 7.1        | 73.6       | 62.1                                 |
| All Other  | 45,369              | 75,865,280       | 195,988,644 | 0.9       | 1.2       | 3.4                 | 5.7        | 8.9        | 68.2                                 |

Source: Mathews (2015)

Table 3 shows how the 800,000 housing units in the 2015 NCT race and ethnicity sample were allocated for the six strata.

Table 3. 2015 NCT Race/Ethnicity Sample Allocation

| Stratum    | Sample Size Chosen for<br>Race Portion | Probability of Selection |
|------------|----------------------------------------|--------------------------|
| MENA       | 100,000                                | 0.0767                   |
| AIAN       | 100,000                                | 0.0501                   |
| Asian/NHPI | 100,000                                | 0.0086                   |
| Black      | 160,000                                | 0.0077                   |
| Hispanic   | 160,000                                | 0.0169                   |
| All Other  | 180,000                                | 0.0021                   |

Finally, after the coverage and race/ethnicity portions had been selected, the remaining households in the universe were stratified into three response propensity strata, and a sample of 200,000 housing units was selected for the OSR portion of the sample. After the 1.18 million household sample was selected, the sampling flags were assigned to indicate which version of the paper and Internet questionnaires the household would receive as well as which contact strategy would be used for that household. The use of a multi-stratum oversample of key population groups will enable us to gain a broader and deeper universe of diverse population groups across the country.

Note, for the Puerto Rico sample, only the housing units in the San Juan Municipio, or county, were eligible for the 2015 NCT. A systematic sample of 20,000 households was selected and the appropriate

sampling flags were assigned. For more information on the sample design of the stateside or Puerto Rico sample, please refer to Mathews (2015).

#### 3.5 Reinterview Evaluation

#### 3.5.1 Overview of Reinterview

The second major component of the 2015 NCT was a telephone reinterview study conducted with a sample of the 2015 NCT survey respondents. Approximately 100,000 households were sampled for the reinterview, with approximately 75,000 of the cases focusing specifically on the topics of race and ethnicity. The remaining 25,000 households were reinterviewed to study within-household coverage accuracy; the results from this coverage reinterview will not be discussed in this report. The reinterviews took place from September 21, 2015 to December 14, 2015, and the response rate to the race and ethnicity reinterview was 56.5 percent.

The telephone reinterview used in this analysis collected data from a subset of respondents and was focused solely on the race and Hispanic origin questions. The reinterview included questions about the respondent and, for households with more than one person, one other randomly selected person in the household. When the reinterview took place, efforts were made to speak with the person who filled out the initial survey, in order to reduce variability because of respondent differences. Overall, 98.1 percent of the reinterview respondents indicated that they were the same person who completed the 2015 NCT.

This reinterview research aimed to assess the accuracy and the reliability of the various race and Hispanic origin question designs by exploring responses to a number of probing questions. This research, which built on the reinterview that was conducted in the 2010 AQE research, helped to measure respondents' self-identified "true" racial and/or ethnic identity through a series of detailed questions and probes to aid in determining our truth measure. The 2015 NCT reinterview was developed in concert with demographic and sociological experts along with survey methodologists to probe more extensively into how respondents self-identify.

We recognize that race and ethnicity are not quantifiable values. Rather, identity is a complex mix of one's family and social environment, historical or sociopolitical constructs, personal experience, context, and many other unmeasurable factors. Because this idea of "truth" is not easy to define for self-identified race and Hispanic origin from a single data point, we cannot expect to definitively evaluate it using only information from the self-response survey.

Therefore, the NCT reinterview was designed to probe more extensively than the census questionnaire by asking three series of questions about how respondents self-identify, as well as to collect more detailed information about respondents' racial and ethnic background. The first question was an open-ended question that asked the respondent to identify their race or origin. The second set of questions was a series of yes/no questions meant to probe into the respondent's complete racial and ethnic background. The third set of questions asked for detailed origin for each category that the respondent answered yes to. Later in the reinterview, there was also a question that asked how the respondent was perceived by others, but this question was not used to determine truth. The selected question series underwent extensive cognitive testing, and were based on the 2010 AQE reinterview questions (Dusch 2011). A copy of the race, ethnicity, and origin reinterview questions for the 2015 NCT is provided in Appendix C.

#### 3.5.2 Reinterview Sample Design

The reinterview sample design was a systematic random subsample of about one in eight of the selected sample housing units. There was no further oversampling of the preselected reinterview cases beyond the oversampling present in the mailout sample. Those households for which we received a sufficient response before completion of the reinterview were included in the reinterview workload.

# 3.6 Data Processing

### 3.6.1 Coding

As part of the 2015 NCT research, we collected detailed data for all major categories using dedicated write-in areas and/or detailed checkboxes. This effort to collect, code, and tabulate myriad detailed groups required extensive research by Population Division's Special Population Statistics Area (SPS) and consultation with external experts on various race and ethnic groups. Over the past two years, SPS subject matter experts researched and developed updates to enhance and expand previous code lists for race, Hispanic origin, and ancestry data.

This research primarily focused on the code lists for European, Middle Eastern and North African, Sub-Saharan African, and Afro-Caribbean national origins and ethnic groups—many of which did not exist as distinct race codes in previous census data collections and tabulations—but also covered all major categories (e.g., Hispanic or Latino, Asian, Pacific Islander) within the full code range. These new code ranges, which include approximately 300 new terms, cumulatively created the 2015 *Race, Ethnicity, and Origin Code List* (as seen in Appendix E), which was employed for the 2015 NCT research to help evaluate the reporting of detailed responses to the race/ethnicity question(s).

For the 2015 NCT research, we employed the *Race, Ethnicity, and Origin Code List* to code race, ethnicity, and origin responses. The *Race, Ethnicity, and Origin Code List* employed three-digit codes for race and ethnicity groups in numeric and alphanumeric sequence, meaning that the three-digit codes either contain all numbers (e.g., 114) or contain a mix of letters and numbers (e.g., A01). This critical reference was the foundational resource for researching and assigning codes to residual responses.

The list contained race, ethnicity, and origin codes and their unique descriptors beneath larger headings for the major race/ethnicity categories. Larger code ranges were used to group together and distinguish the major groups from one another (e.g., the 400-499 code range is reserved for Asian codes). Figure 13 lists the different code ranges for the major race/ethnicity groups as well as a range for responses that do not fall within these groupings (e.g., United States, American, religious responses, and uncodable terms), for the Combined Question, the Separate race question, and the Separate Hispanic question, respectively.

Figure 13. Range Values for Race, Ethnicity, and Origin Code List

| Combined Race/Ethnicity Question |                                                                   |  |  |  |  |  |  |
|----------------------------------|-------------------------------------------------------------------|--|--|--|--|--|--|
| Code Range Values                | Race, Ethnicity, or Origin – General Headings                     |  |  |  |  |  |  |
| 001-141, 182-194                 | White                                                             |  |  |  |  |  |  |
| 200-299, V24-Z99                 | Hispanic, Latino, or Spanish                                      |  |  |  |  |  |  |
| 300-399                          | Black or African American                                         |  |  |  |  |  |  |
| 400-499                          | Asian                                                             |  |  |  |  |  |  |
| 500-599, A01-Z99                 | American Indian, Alaska Native, Central and South American Indian |  |  |  |  |  |  |
| 142-181, 195                     | Middle Eastern or North African                                   |  |  |  |  |  |  |
| 600-699                          | Native Hawaiian or Other Pacific Islander                         |  |  |  |  |  |  |
| 700-799                          | Some other race, ethnicity, or origin                             |  |  |  |  |  |  |
| 800-899                          | Not used by coders                                                |  |  |  |  |  |  |
| 900-999                          | United States, American, Religious responses, Uncodable terms     |  |  |  |  |  |  |
| Separate Race Question           |                                                                   |  |  |  |  |  |  |
| <b>Code Range Values</b>         | Race, Ethnicity, or Origin – General Headings                     |  |  |  |  |  |  |
| 001-141, 182-194                 | White                                                             |  |  |  |  |  |  |
| 300-399                          | Black or African American                                         |  |  |  |  |  |  |
| 400-499                          | Asian                                                             |  |  |  |  |  |  |
| 500-599, A01-Z99                 | American Indian, Alaska Native, Central and South American Indian |  |  |  |  |  |  |
| 142-181, 195                     | Middle Eastern or North African                                   |  |  |  |  |  |  |
| 600-699                          | Native Hawaiian or Other Pacific Islander                         |  |  |  |  |  |  |
| 700-799, 209-299, V24-Z99        | Some other race, ethnicity, or origin                             |  |  |  |  |  |  |
| 800-899                          | Not used by coders                                                |  |  |  |  |  |  |
| 900-999                          | United States, American, Religious responses, Uncodable terms     |  |  |  |  |  |  |
|                                  | Separate Hispanic Question                                        |  |  |  |  |  |  |
| <b>Code Range Values</b>         | Race, Ethnicity, or Origin – General Headings                     |  |  |  |  |  |  |
| 207, 209-299, V24-Z99            | Hispanic                                                          |  |  |  |  |  |  |
| 001-199, 208, 300-799, A01-V23   | Not Hispanic                                                      |  |  |  |  |  |  |
| 900-999                          | United States, American, Religious responses, Uncodable terms     |  |  |  |  |  |  |

The code ranges for the Separate and Combined Questions largely overlap, with differences solely lying in the way in which Hispanic responses are tabulated. Hispanic responses in the separate Hispanic origin question constitute the codes in the 200 range and the alphanumeric codes V24-Z99. When the Separate Questions approach was used, detailed Hispanic origin responses to the separate race question were coded in the SOR category, whereas for the Combined Question approach, all detailed Hispanic origin responses were coded in a distinct Hispanic category.

#### 3.6.2 Data Editing

After the race and ethnicity responses were coded, the data collected from both the self-response and reinterview components of the NCT were pre-edited using an updated and concise version of the 2010 Census procedures. The purpose of these pre-edits was to standardize the race and ethnicity classifications across all experimental panels.

The NCT pre-editing procedures included:

- Converting checkbox responses to three-digit codes.
- Ensuring that codes assigned to write-in responses during the coding operation are valid.
- Limiting write-in responses to no more than 10 codes each.
- Eliminating duplicate codes.
- Removing general codes when specific codes are provided (e.g., if the code for the Asian checkbox and a code for Chinese are present, only the code for Chinese would be retained).

#### 3.6.3 Name Matching

After preparing the 2015 NCT reinterview data for analysis, the persons from the completed reinterview cases were matched to the 2015 NCT persons from the initial self-response survey using a computerized matching program. This program was developed to accurately link the person data from the two data collections together for analysis. The overall match rate was 95.9 percent.

#### 3.6.4 Reinterview "Truth"

The NCT race and ethnicity reinterview included a series of questions intended to explore the respondents' racial and ethnic background. Each respondent's "true" self-identified racial and ethnic identity was determined through a combination of responses provided during the reinterview. The following major categories (and multiple-group combinations of these categories) were used for comparative purposes in the analyses:

- 1. White
- 2. Hispanic or Latino (Hispanic)
- 3. Black or African American (Black)
- 4. Asian
- 5. American Indian or Alaska Native (AIAN)
- 6. Middle Eastern or North African (MENA)
- 7. Native Hawaiian or Other Pacific Islander (NHPI)
- 8. Some Other Race, Ethnicity, or Origin (SOR)

The initial step of determining a respondent's "true" self-identified race/ethnicity was through an automated truth program, which was applied to the coded reinterview responses. In this program, the first and second parts of the reinterview were coded independently. The first part of the reinterview refers to the open-ended question, and the second part refers to the series of yes/no questions, as well as the set of follow-up questions asked for detailed origin for each category that the respondent answered yes to. Responses were determined as "truth" for cases where both sets of questions had the same response, or where only one valid response was provided. Additional cases that were not assigned truth in the automated truth program were sent to clerical review where analysts and demographers independently studied these special cases and decided on a final "truth" for each situation. Otherwise, unresolved cases

were sent to a panel review consisting of additional Census Bureau experts for final resolution. At all steps of the process, the 1997 OMB standards were used to guide final decisions on "truth."

### 3.7 Data Analysis

The 2015 NCT panels were designed to test key dimensions for improving the questions on race and ethnicity. These dimensions were expected to affect different aspects of respondent reporting, including item reliability/consistency, nonresponse, and distributions. All of these aspects were considered when making conclusions on the various dimensions and overall question design.

This section presents the analyses that were conducted to compare and evaluate the various race and ethnicity treatments in the 2015 NCT.

# 3.7.1 Analysis Measures

The data analysis was performed for the 2015 NCT self-response data and the 2015 NCT reinterview response data. In our analysis, we only included sufficient<sup>3</sup> responses for both the self-response and reinterview. Each of the analyses were produced overall and by mode (Internet, TQA, paper) and the analyses used in each key dimension will be noted. Some of the major analysis measures that were employed for this research are listed below:

- Major race/ethnicity category response distributions.
- Item nonresponse rates.
- Percentage of consistent responses (measure of reliability) for each major race/ethnicity group, based on content reinterview.
- Percentage of detailed responses for each major race/ethnicity group.
- Percentage of multiple responses for major groups, compared with the reinterview.

In addition, the analysis incorporated explanatory multivariate logistic regression models to determine which dimensions of the race and ethnicity research are most associated with detailed reporting, nonresponse to the race question, consistency, and multiple reporting. For all of these explanatory models, the data was subset down to those respondents who completed the 2015 NCT on the Internet only. Unlike paper, all 36 possible combinations for forms are available on the Internet. Therefore, modeling Internet self-response data allows for the ability to look at all possible interactions that occur when a key component of the questionnaire is changed.

The regression models considered factors such as the experimental treatments, device type (e.g., computer, tablet, or smartphone), and demographic characteristics. The models also examined how the different experimental factors interact and if the interactions are associated with significant differences for the metrics of interest. For example, regression models that incorporate interactions between question format and the inclusion of a dedicated MENA category were developed to explore some of the key metrics described in this study plan. The findings of the models, located in Section 5.4, were considered in concert with the tables described in this report when answering each research question.

.

<sup>&</sup>lt;sup>3</sup> For the self-response survey, a response was considered sufficient if at least two household-level items or at least two of the following person-level items are provided: name, age/date of birth, sex, race/Hispanic origin, or relationship. In order for each person in the household to be included in the analysis, they must have responses for at least two of the above items. For the reinterview, a response was considered sufficient if there was one or more person level response(s) with a name and at least one valid response to the race, ethnicity, and origin questions.

### 3.7.2 Software Used for Data Analysis

The data analysis for this report was generated using SAS software, Version 9.4 of the SAS System for UNIX and Linux. Copyright © 2002-2012 SAS Institute Inc. SAS and all other SAS Institute Inc. product or service names are registered trademarks or trademarks of SAS Institute Inc., Cary, NC, USA.

# 3.8 Variance Estimation and Statistical Testing

For appropriate estimation, the initial survey and reinterview response data were weighted to reflect the complex sample designs and adjusted to reduce nonresponse bias. A random groups method was used to create the replicate weights, and we used stratified jackknife replication estimation. In this method, housing units were sorted in the order they were selected and reassigned to one of 250 different groups or replicates for the initial survey and 50 replicates for the reinterview.

As appropriate, chi-square tests were performed to study the association between a given treatment and the resulting distributions, and pairwise t-tests were performed to compare differences in various estimates between two specific treatments groups. All comparative statements in this report have been statistically tested.

To help ensure the validity of statistical inference when making multiple statistical comparisons, when applicable, multiple comparison corrections were used to maintain the family-wise error rate at  $\alpha=0.05$ . The Holm-Bonferroni method (Holm, 1979) was used to adjust for the increased possibility of erroneous conclusions when multiple comparisons are made. The multiple comparison corrections reduce the possibility of identifying false-positive differences and ensure that we did not cloud our ability to form inferential conclusions. For this report, a family of tests was considered to be all tests performed on a specific table. For tables shown by response mode, corrections were made within each mode individually, not across all modes.

## 4. Limitations

### 4.1 Test Environment versus a Decennial Census Environment

The 2015 NCT was not carried out in a decennial census environment, which is difficult to replicate without a large-scale communication and partnership program. Because of this and other factors such as increased public awareness and trust in the decennial census, the 2015 NCT likely had a lower overall self-response rate than will be seen in the 2020 Census.

#### 4.2 Exclusion of Responses Where No User ID Was Provided

Though all sampled households were sent a unique User ID with each invitation to reply, a respondent could complete an electronic census form without using his or her User ID by providing an address. Such responses are called non-ID responses. Non-ID respondents were excluded from the analysis in this report because all non-ID respondents received the same content. Since interest lay in comparing results across many panels, a determination of which question designs perform better for non-ID respondents was not possible. The results from this report, therefore, can only be generalized to respondents who used an ID living in the 50 states, the District of Columbia, and Puerto Rico.

# 4.3 Sampling Universe

The sample for the 2015 NCT only included addresses in the Mailout/Mailback universe. This excluded populations found in areas with lower mailability (e.g., Island Areas, American Indian reservations, and areas of remote Alaska) as well as populations who live in group quarters. The impact of this coverage limitation depends, in part, on how different the response behavior is for those not included in the sampling frame. It is difficult to estimate the expected effects of this limitation for the key statistics since it is a function of both the proportion not covered by the frame and the difference in the survey statistics between those covered and those not covered.

### 4.4 No Nonresponse Followup

A Nonresponse Followup operation was not included as part of the 2015 NCT. If answers to questions about race and ethnicity are markedly different between respondents and nonrespondents, nonresponse bias is a limitation of the 2015 NCT that should not be ignored. Weights were developed to account for nonresponse using sampling variables.

# 4.5 Generalizing Demographic Distributions to the Nation

Estimated demographic distributions included in this report are not meant to be measures of any actual demographic distribution in the United States at the time of the 2015 NCT. Though weights are used to account for differential sampling probabilities and for nonresponse, this report includes only self-responders in areas with relatively high address mailability. Recall that the 2015 NCT did not include a Nonresponse Followup operation or any enumeration of areas with high concentrations of nonmailable addresses. Households who usually respond through Nonresponse Followup or who live in areas with high concentrations of nonmailable addresses may have different household compositions than those included in the 2015 NCT. In order to not affect the demographic composition we observe in the data, the weights do not impose demographic controls.

### 4.6 Statistical Power for the Analysis of Small Race or Ethnicity Groups

Though the sample design for the 2015 NCT included an oversample of some small racial and ethnic groups, the analysis of effects for these small groups is limited by the available statistical power. This is especially true when analyzing responses to the reinterview for small groups. Care should be taken when drawing conclusions about the effect of a particular experimental treatment for these small groups, and standard errors have been provided wherever possible to enable readers to make informed decisions.

#### 4.7 "Truth" for Race and Ethnicity

Throughout this document, we use responses to the series of race and ethnicity questions in the reinterview as "truth" when comparing to self-response. All information about the race and ethnicity of household members are provided by the respondent to the initial survey or by the respondent to the reinterview. "Truth" is therefore established through responses provided by the respondent rather than through any separate means. This report does not attempt to evaluate the correctness of any person's self-reported race or ethnicity; instead, responses to the detailed question series included in the reinterview are compiled into a single measure and compared to the response in the initial self-response interview. Unlike information such as age, education, or other easily quantifiable concepts, racial and ethnic identity is a fluid and mutable self-identified construct, which can change across time, experience, context, and other factors. While it may not be possible to definitively determine self-identified "true" racial and ethnic identity for all respondents, we strongly believe the reinterview design presents the best attempt to measure this complex phenomenon for the purposes of this analysis. We believe the reinterview

successfully employed an extensive series of detailed questions and probes to aid in determining our "truth" measure.

# 4.8 Response Conditioning in the Reinterview

During the reinterview, efforts were taken to speak with the person who completed the initial self-response survey. It is possible that the reinterview respondent was therefore conditioned to respond in a certain way based on his or her response experience during the initial self-response survey. For example, a person who received a questionnaire version where the MENA category was included in the race and ethnicity question during the initial self-response survey may have been conditioned to expect a question about MENA during the race and ethnicity questioning phase of the reinterview. On the other hand, a person who received a questionnaire version where the MENA category was not included in the race and ethnicity question during the initial self-response survey may have not expected to encounter a MENA question during the reinterview's race and ethnicity question series. In addition, it is possible that because the reinterview occurred so close in time to respondents receiving the initial self-response survey that a respondent may have recalled his or her response to the initial self-response survey and provided the same response in the reinterview. Since any conditioning effect would be present for all panels, we assume that the effect is uniform across panels and that our ability to measure differences between panels was not affected.

### 4.9 Printing Error in Questionnaire Version I

An issue was identified during system readiness testing with one version of the stateside paper questionnaires, Questionnaire I. During testing, it was found that the print vendor erroneously replaced the address fields of "Person 5" with the English version of the Puerto Rico address fields. Because of the timing of finding this issue, the affected questionnaire and the households scheduled to receive it needed to be removed immediately from contact strategy panels 4 and 5 (See Table 1 in Section 3.3). While all Questionnaire I households were removed from contact strategy panel 5, not all were removed from contact strategy panel 4. These households were removed from the analysis (16,349 sampled cases).

#### 5. Results

This section includes the results of the data analysis related to each dimension of the race and ethnicity research. It also includes results of the explanatory models, which were used to determine which dimensions are most associated with detailed reporting, nonresponse to the race question, consistency, and multiple reporting.

The tables in this report are primarily displayed using the Internet response data since the experimental design was fully crossed in that mode. However, some tables are shown using the paper response data or all the response data where appropriate. The appendix includes tables using the remaining modes of data that are not displayed in this section. We are aware that the demographics of respondents differ by mode (for instance, see Phelan 2016) because of the self-selecting nature of the decennial census design in which different respondents opt to respond in different ways; therefore, we took the results from all modes into consideration when making final conclusions. The tables should not be compared across modes, but instead should be compared across the experimental treatments within each mode.

# **5.1** Analysis of Alternative Question Formats (Separate vs. Combined)

In this section, the data are displayed by question format (Separate Questions, Combined Question with Write-In Response Areas, and Combined Question with Detailed Checkboxes). First, the reporting patterns of major racial and ethnic groups are displayed. Then, we show the reporting patterns of the Hispanic population. Additionally, the rates of item nonresponse, detailed reporting, multiple category reporting, and consistency are presented. The statistical testing was done to compare the Separate Questions approach to the Combined Question with Write-In Response Areas approach, and then again to compare the Separate Questions approach to the Combined Question with Detailed Checkboxes approach. The two combined questions were not compared to one another, except for the examination of detailed reporting rates (Table 10 and Table 11). Often, the results were similar when comparing the Separate Questions format to each of the two combined question formats. Therefore, the conclusions may simply reference the results between the Separate Questions approach and the "combined question formats."

The analysis begins with Table 4, which presents the reporting patterns of major racial and ethnic groups for the different question formats in the self-response survey. The columns do not sum to 100 percent because the rates are calculated when a race or ethnicity is reported alone or in combination. For example, if a person reported they were Asian *and* MENA, they were counted in both rows for the Asian population and for the MENA population.

The category for "Invalid Responses" represents cases when a respondent responded to the question but provided a response that was either coded as "invalid" or the reporting pattern was determined to be "invalid" based on reporting requirements. For example, some respondents in the past have reported that they are a "Martian" or a "Human Being," or they wrote in objections to the question such as, "This is none of your business" or "We are all one human race." Additionally, some respondents in the past have marked every single checkbox category but did not provide valid write-in responses, and these response patterns are edited and determined to be "invalid." The "Missing Responses" category represents cases when a respondent did not answer the question at all—that is, they did not mark any of the checkboxes, nor did they enter a response in any of the write-in areas.

Table 4. Race/Ethnicity Group Distribution by Question Format for Internet

| Alone or in<br>Combination<br>Groups | Separate<br>Question | Combined Question with<br>Write-In Response Areas | Combined Question with Detailed Checkboxes |
|--------------------------------------|----------------------|---------------------------------------------------|--------------------------------------------|
| White                                | 78.6% (0.46)         | 75.2% (0.51)                                      | 75.0% (0.54)                               |
| Hispanic                             | 11.3% (0.27)         | 12.5% (0.26)                                      | 12.3% (0.27)                               |
| Black                                | 8.3% (0.36)          | 8.1% (0.36)                                       | 8.3% (0.36)                                |
| Asian                                | 7.7% (0.17)          | 7.7% (0.19)                                       | 7.8% (0.16)                                |
| AIAN                                 | 4.2% (0.08)          | 4.6% (0.08)                                       | 3.6% (0.07)                                |
| MENA                                 | 0.9% (0.04)          | 1.0% (0.04)                                       | 1.1% (0.04)                                |
| NHPI                                 | 0.4% (0.02)          | 0.4% (0.02)                                       | 0.3% (0.02)                                |
| SOR                                  | 10.2% (0.25)         | 1.5% (0.05)                                       | 1.0% (0.04)                                |
| Invalid                              | 0.6% (0.03)          | 0.3% (0.02)                                       | 0.3% (0.02)                                |
| Missing                              | 1.0% (0.04)          | 0.8% (0.04)                                       | 0.7% (0.04)                                |

Source: 2015 National Content Test data. Note: Estimates are weighted with standard errors in parentheses.

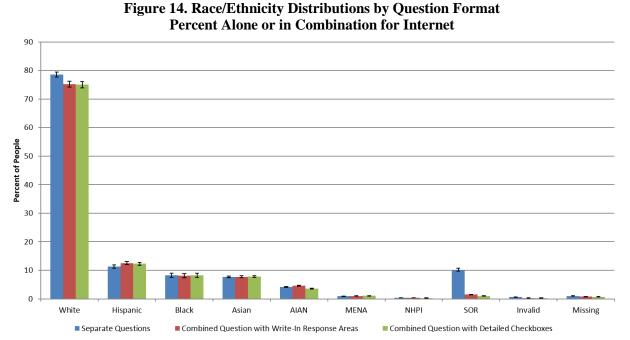
There were significant differences in the distributions of major race and ethnic groups when comparing the Separate Question format to each of the combined question formats. Specifically, there were significantly higher percentages of respondents who reported as White using the Separate Questions format compared to the combined question formats. There were significantly higher percentages of respondents who reported as Hispanic when responding using the combined question formats than the Separate Question format.

We also found significantly higher levels of SOR reporting from respondents assigned the Separate Questions format compared to each of the combined question formats, as well as higher rates of invalid and missing responses. By reducing the percentage of respondents reporting SOR and the percentage of missing and invalid responses, the combined question format increased the reporting within OMB categories.

One of the most notable findings from the 2010 AQE research was that while SOR reporting for the separate questions approach was as high as seven percent, the combined question designs yielded a substantially reduced SOR population under half a percent. A similar result was also found in the NCT, wherein about 10 percent of people identified as SOR in the Separate Questions approach, compared with about 1 percent in the Combined Question with Detailed Checkboxes approach. When Hispanics have an opportunity to choose Hispanic as their category in the combined question, the SOR identification drops down to the residual response group that it was intended to be.

There were no significant differences in the reporting of Asian, Black, or NHPI when comparing the Separate Question format to the combined question formats. Additionally, there was no significant difference in the reporting of MENA when comparing the Separate Question to the Combined Question with Write-In Response Areas. There was, however, a significantly lower level of reporting of MENA using the Separate Question than the Combined Question with Detailed Checkboxes.

Table 4 is also represented as a chart in Figure 14.



Source: 2015 National Content Test data.

Note: 95% confidence intervals are depicted by the vertical black lines at the top of each bar.

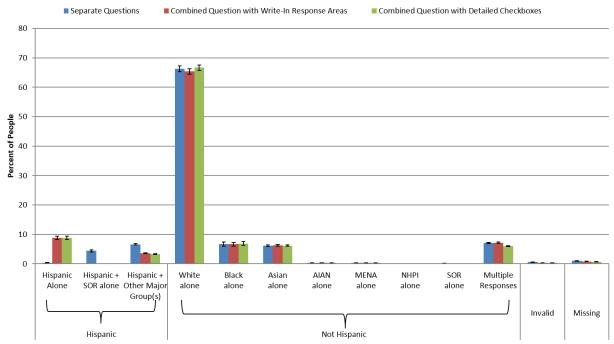
Next, the distribution is displayed in a slightly different way in Table 5 and Figure 15. The distributions of the data are given for Hispanic and non-Hispanic groups.

Table 5. Distribution of Hispanic Responses and Non-Hispanic Responses by Question Format for Internet

|                                                             | Hispanic          |                            |                                          |                 | Not Hispanic   |                |                |                |                |                |                       |                |                |
|-------------------------------------------------------------|-------------------|----------------------------|------------------------------------------|-----------------|----------------|----------------|----------------|----------------|----------------|----------------|-----------------------|----------------|----------------|
|                                                             | Hispanic<br>alone | Hispanic<br>+ SOR<br>alone | Hispanic<br>+ Other<br>Major<br>Group(s) | White<br>alone  | Black<br>alone | Asian<br>alone | AIAN<br>alone  | MENA<br>alone  | NHPI<br>alone  | SOR<br>alone   | Multiple<br>responses | Invalid        | Missing        |
| Separate<br>Question                                        | 0.4%<br>(0.02)    | 4.4%<br>(0.19)             | 6.6%<br>(0.11)                           | 66.3%<br>(0.49) | 6.7%<br>(0.34) | 6.1%<br>(0.15) | 0.3%<br>(0.02) | 0.3%<br>(0.02) | 0.1%<br>(0.01) | 0.2%<br>(0.01) | 7.1%<br>(0.10)        | 0.6%<br>(0.03) | 1.0%<br>(0.04) |
| Combined<br>Question<br>with Write-<br>In Response<br>Areas | 8.9%<br>(0.29)    | 0.1%<br>(0.01)             | 3.6%<br>(0.07)                           | 65.4%<br>(0.46) | 6.7%<br>(0.33) | 6.3%<br>(0.15) | 0.3%<br>(0.02) | 0.3%<br>(0.02) | 0.1%<br>(0.01) | 0.1%<br>(0.01) | 7.2%<br>(0.09)        | 0.3%<br>(0.02) | 0.8%<br>(0.04) |
| Combined<br>Question<br>with<br>Detailed<br>Checkboxes      | 8.9%<br>(0.29)    | 0.1%<br>(0.01)             | 3.3%<br>(0.07)                           | 66.7%<br>(0.47) | 6.9%<br>(0.34) | 6.2%<br>(0.13) | 0.3%<br>(0.02) | 0.3%<br>(0.02) | 0.1%<br>(0.01) | 0.1%<br>(0.01) | 6.0%<br>(0.10)        | 0.3%<br>(0.02) | 0.7%<br>(0.04) |

Source: 2015 National Content Test data. Note: Estimates are weighted with standard errors in parentheses.

Figure 15. Percent Distribution of Hispanic Responses and Non-Hispanic Responses by Question Format



Source: 2015 National Content Test data.

Note: 95% confidence intervals are depicted by the vertical black lines at the top of each bar.

There was a significant difference in the distribution of race and ethnicity reporting between the Separate Questions format and the Combined Question with Write-In Response Areas format. There was also a significant difference in the distribution of race and ethnicity reporting between the Separate Questions

format and the Combined Question with Detailed Checkboxes format. These results were true for both Internet and paper responses. There are statistical differences in the reporting of each of the Hispanic tabulated groups, as seen in the first three columns of the table. The percentages of respondents reporting Hispanic alone were significantly higher in the combined question formats, and the percentage of respondents reporting Hispanic and another race group was significantly higher in the Separate Question format. When the race and Hispanic origin questions are separate, those who say "Yes" to the Hispanic origin question are also asked to provide an answer to the race question, even though they may not identify with any of the options provided in the race question.

The differences in distributions between the Separate Questions format and the combined question formats were not limited to the reporting of Hispanic respondents. When the three Hispanic columns were collapsed into one, there was still a significant difference in the distribution of race and ethnicity reporting between the Separate Questions format and both combined question formats. Again, these results were true for both Internet and paper responses.

The percentage of the non-Hispanic White alone population in the Combined Question with Write-In Response Areas was significantly lower than the percentage of non-Hispanic White population in the Separate Questions format. However, the percentage of non-Hispanic White alone population in the Combined Question with Detailed Checkboxes was not statistically different than the percentage of non-Hispanic White population in the Separate Questions format. This result is important, as it replicates what we found conceptually with the 2010 AQE research and focus groups. Namely, that while the distribution for the White alone or in combination population decreases in combined question panels, this is to be expected since Hispanics have the opportunity to report Hispanic on the questionnaire. As previously discussed in the AQE research, the proportion of respondents who report White alone for the combined panels is in line with the proportion of non-Hispanic Whites that we see in the crosstab of the two separate questions. See Section 2.1 for more details.

It is important to understand the race reporting patterns for Hispanic respondents across the different question formats. The next few tables focus specifically on reporting patterns of Hispanic respondents in more detail. Table 6 displays the race distribution of respondents that identified as Hispanic in the self-response survey. For the Separate Questions format, a respondent needed to respond "Yes" (indicating that the respondent was Hispanic) to the separate Hispanic origin question to be included in this table. The race distribution includes all responses to the separate race question for those respondents. For the combined question formats, a respondent who provided a Hispanic response within any of the race or ethnicity categories is included in this table. The race distribution includes all other race/ethnicity responses provided to that question.

Table 6. Race Distribution for Hispanic Respondents by Question Format for Internet

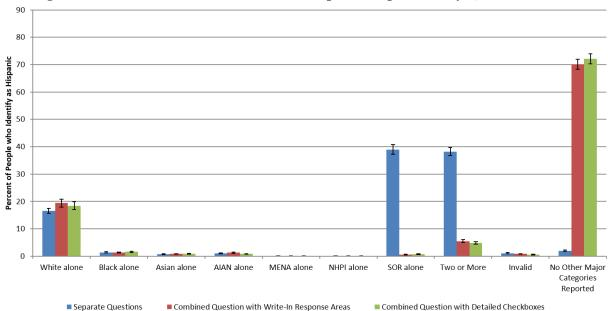
|                                                      | White alone     | Black<br>alone | Asian<br>alone | AIAN<br>alone  | MENA<br>alone  | NHPI<br>alone  | SOR<br>alone    | Two or<br>More  | Invalid        | No Other Major<br>Categories<br>Reported* |
|------------------------------------------------------|-----------------|----------------|----------------|----------------|----------------|----------------|-----------------|-----------------|----------------|-------------------------------------------|
| Separate<br>Question                                 | 16.5%<br>(0.46) | 1.4%<br>(0.12) | 0.7%<br>(0.07) | 1.0%<br>(0.09) | 0.1%<br>(0.02) | 0.1%<br>(0.03) | 39.0%<br>(0.92) | 38.2%<br>(0.73) | 1.1%<br>(0.11) | 2.0%<br>(0.14)                            |
| Combined Question<br>with Write-In<br>Response Areas | 19.4%<br>(0.76) | 1.3%<br>(0.09) | 0.8%<br>(0.07) | 1.3%<br>(0.11) | 0.1%<br>(0.03) | 0.1%<br>(0.02) | 0.6%<br>(0.07)  | 5.5%<br>(0.25)  | 0.8%<br>(0.07) | 70.1%<br>(0.93)                           |
| Combined Question<br>with Detailed<br>Checkboxes     | 18.4%<br>(0.74) | 1.6%<br>(0.12) | 0.9%<br>(0.08) | 0.8%<br>(0.07) | 0.1%<br>(0.02) | 0.1%<br>(0.01) | 0.7%<br>(0.09)  | 4.8%<br>(0.24)  | 0.6%<br>(0.06) | 72.1%<br>(0.91)                           |

\*Includes responses of Hispanic when no other major category (White, Black, Asian, AIAN, MENA, NHPI, or SOR) is reported

Source: 2015 National Content Test data. Note: Estimates are weighted with standard errors in parentheses.

This table is also represented as a chart in Figure 16.

Figure 16. Percent Distribution of Race for Hispanic Respondents by Question Format



Source: 2015 National Content Test data.

Note: 95% confidence intervals are depicted by the vertical black lines at the top of each bar.

As shown in Table 6 and Figure 16, the percentage of Hispanics who did not provide a response in any other major category is significantly higher for the combined question formats than the Separate Questions format. In the combined question formats, Hispanic respondents are easily able to identify as only Hispanic. In the Combined Question with Write-In Response Areas, 70.1 percent reported as Hispanic only; 72.1 percent of did so in the Combined Questions with Detailed Checkboxes format. In order to identify as only Hispanic when responding using the Separate Questions approach, a respondent would need to skip the race question. This is difficult to do on the Internet, because when a respondent tries to move forward without answering a question, an edit message is generated, which asks the respondent to provide an answer.

The percentages of Hispanics who provided a SOR or Two or More response were statistically lower for the combined question formats than for the Separate Questions format. In the Separate Questions format, the majority of Hispanics who were only SOR provided a Hispanic response to the race question.

The percentage of Hispanics who provided a White response or no other major category was significantly higher for the Combined Question with Write-In Response Areas format than it was for the Separate Questions format. There was no statistical difference in the reporting of White when comparing the Combined Question with Detailed Checkboxes format to the Separate Questions format.

The percentage of Hispanics who provided an Invalid response was statistically lower for the Combined Question with Detailed Checkboxes format. There was no statistical difference in the reporting of Invalid responses when comparing the Combined Question with Write-In Response Areas format to the Separate Questions format.

Next, Table 7 displays how respondents who identified as Hispanic in the reinterview responded to the self-response survey for all modes.

Table 7. Reporting Patterns of the Hispanic Reinterview Population by Self-Response Question Format for All Modes

|                                                                       | Separate Questions | Combined Question with<br>Write-In Response<br>Areas | Combined Question<br>with Detailed<br>Checkboxes |
|-----------------------------------------------------------------------|--------------------|------------------------------------------------------|--------------------------------------------------|
| Identified as Hispanic ONLY                                           | 7.6% (0.81)        | 72.8% (1.25)                                         | 71.9% (1.43)                                     |
| Identified as Hispanic AND White                                      | 15.6% (1.14)       | 14.4% (0.92)                                         | 14.8% (1.12)                                     |
| Identified as Hispanic AND Black                                      | 0.9% (0.23)        | 1.0% (0.23)                                          | 0.9% (0.29)                                      |
| Identified as Hispanic AND SOR                                        | 29.8% (1.39)       | 0.1% (0.03)                                          | 1.0% (0.39)                                      |
| Identified as Hispanic AND another group(s) (e.g., Asian, AIAN, etc.) | 36.4% (1.61)       | 5.1% (0.63)                                          | 6.3% (0.76)                                      |
| Did NOT identify as Hispanic                                          | 8.9% (0.89)        | 6.1% (0.84)                                          | 4.5% (0.64)                                      |
| Missing                                                               | 0.3% (0.25)        | 0.3% (0.15)                                          | 0.3% (0.27)                                      |
| Invalid                                                               | 0.5% (0.29)        | 0.3% (0.15)                                          | 0.2% (0.11)                                      |

Source: 2015 National Content Test data. Note: Estimates are weighted with standard errors in parentheses. Estimates in red have a cell count of 10 or fewer.

Significantly higher percentages of this group identified as Hispanic only in the self-response for each of the combined question formats, compared to the Separate Questions format. This result is not surprising, as it follows the results from the 2010 AQE research. What this illustrates is that the vast majority of Hispanics (over 70 percent), identified as Hispanic only, given the choice to report one or more groups in the combined question format. But when Hispanics have to choose from among the prescribed race groups in the separate race question, 30 percent of Hispanics reported Hispanic *and* SOR (i.e., reporting as Hispanic to the Hispanic origin question AND reporting as Hispanic to the race question), and an additional 36 percent of Hispanics reported Hispanic *and* SOR *and* another group. Most often, this reporting pattern showed that Hispanics were reporting they were Hispanic on the Hispanic origin question AND also reporting they were Hispanic to the race question, as well as reporting White. As noted previously, one of the critical findings from the 2010 AQE qualitative focus group research

illuminated that most Hispanics preferred to identify as Hispanic only, and when faced with answering the race question, most either skipped the race question entirely or provided an answer which they noted in focus group discussions did not reflect how they would prefer to self-identify (such as reporting White).

These patterns were further confirmed through the AQE reinterview results as well as the NCT reinterview results, which showed that when asked a series of follow-up questions about respondent identification with any of the possible response categories, overall matches between combined question responses and reinterview "truth" were much greater than separate question responses and reinterview "truth." The greater illustrator of this pattern was that Hispanics who reported they were "White" in the separate race question did not identify as White (only as Hispanic) in the reinterview; while Hispanics who identified as "White" and "Hispanic" in the combined question also confirmed this identity in the reinterview.

Furthermore, there were not significant differences in the percentages of Hispanics identifying as both Hispanic *and* White or identify as both Hispanic *and* Black, regardless of question format. The NCT results show that about 15 percent of Hispanics identified as Hispanic *and* White in the Separate Questions format and the combined question formats. Similarly, the results showed that for about 1 percent of Hispanics identified as Hispanic *and* Black in the Separate Questions format and the combined question formats. Thus, Hispanics who <u>do</u> also identify as another race group (e.g., White, Black, etc.) are able to do so consistently, regardless of question format.

Finally, we note that a significantly higher percentage of Hispanic reinterview respondents did not identify as Hispanic in the self-response survey when responding to the Separate Questions format, compared to either of the combined question formats. It is not immediately clear why this would occur for the Separate Question, but the takeaway is the combined question formats are achieving more consistent reporting among people who identify as Hispanic.

Next, Table 8 examines where Hispanic respondents reported their Hispanic response in the self-response survey. For this table, any response indicating Hispanic origin was considered regardless of the outcome of the edits. In the Separate Questions approach, if a respondent did not select a Hispanic response in the Hispanic question but wrote in a Hispanic response in a write-in field of the race question, that person was not considered Hispanic after edits, but is included in this table. In the two combined question formats, a write-in response for any of the non-Hispanic categories that corresponded to a Hispanic code was ultimately counted as Hispanic, regardless of where the Hispanic response was provided.

Table 8. Reporting of Hispanic Ethnicity in the Survey Question Formats for Internet

| In which category was the Hispanic response provided? | Separate Questions | Combined Question<br>with Write-In<br>Response Areas | Combined Question with<br>Detailed Checkboxes |
|-------------------------------------------------------|--------------------|------------------------------------------------------|-----------------------------------------------|
| Hispanic Category Only                                | 28.8%(0.51)        | 88.4%(0.47)                                          | 92.6%(0.32)                                   |
| Hispanic Category and Race Category                   | 67.1%(0.58)        | 4.1%(0.21)                                           | 2.5%(0.15)                                    |
| Hispanic and White                                    | 26.2%(0.51)        | 3.6%(0.20)                                           | 2.0%(0.14)                                    |
| Hispanic and SOR                                      | 37.6%(0.81)        | 0.1%(0.02)                                           | 0.1%(0.03)                                    |
| Hispanic and another race category                    | 2.4%(0.16)         | 0.4%(0.05)                                           | 0.4%(0.06)                                    |
| Hispanic and multiple race categories                 | 0.9%(0.09)         | 0.0%(0.01)                                           | 0.0%(0.02)                                    |
| Race Category Only                                    | 4.1%(0.20)         | 7.5%(0.35)                                           | 4.9%(0.25)                                    |
| White only                                            | 2.8%(0.17)         | 6.1%(0.32)                                           | 3.5%(0.23)                                    |
| SOR only                                              | 1.0%(0.08)         | 0.9%(0.09)                                           | 1.0%(0.09)                                    |
| Another race category only                            | 0.3%(0.05)         | 0.4%(0.05)                                           | 0.3%(0.06)                                    |
| Multiple race categories only                         | 0.0%(0.01)         | 0.1%(0.02)                                           | 0.1%(0.02)                                    |

Of those who provided a Hispanic response, significantly higher percentages used only the Hispanic category to report this response when responding using the combined question approaches compared to the Separate Questions approach, and significantly lower percentages used the Hispanic category in addition to a race category (e.g., White or SOR). This suggests that when there is a Hispanic category present in the race question, Hispanic respondents do not need to use other categories to report their Hispanic identity.

An important indicator of data quality is item nonresponse rates. Table 9 examines the overall level of item nonresponse for the Separate Questions and for the combined question formats for all Internet respondents. The combined question formats have one item nonresponse rate for the race/ethnicity question, whereas the Separate Questions approach has three different item nonresponse rates: one for the Hispanic Origin question, one for the race question, and one that considers whether there is a response to either question.

**Table 9. Item Nonresponse by Question Format for Internet** 

| What percentage                                         | Hispanic Origin Question |                     |                      | Race/Ethnicity Question |                     |                      | <b>Both Questions</b> |                     |                      |
|---------------------------------------------------------|--------------------------|---------------------|----------------------|-------------------------|---------------------|----------------------|-----------------------|---------------------|----------------------|
| of respondents provide?                                 | No<br>Response           | Invalid<br>Response | No Valid<br>Response | No<br>Response          | Invalid<br>Response | No Valid<br>Response | No<br>Response        | Invalid<br>Response | No Valid<br>Response |
| Separate<br>Questions                                   | 0.8%<br>(0.04)           | 0.1%<br>(0.01)      | 1.0%<br>(0.04)       | 1.2%<br>(0.05)          | 0.7%<br>(0.03)      | 2.0%<br>(0.06)       | 0.8%<br>(0.04)        | 0.0%<br>(0.01)      | 0.8%<br>(0.04)       |
| Combined<br>Question with<br>Write-In<br>Response Areas | N/A                      | N/A                 | N/A                  | 0.8%<br>(0.04)          | 0.3%<br>(0.02)      | 1.1%<br>(0.04)       | N/A                   | N/A                 | N/A                  |
| Combined Question with Detailed Checkboxes              | N/A                      | N/A                 | N/A                  | 0.7%<br>(0.04)          | 0.3%<br>(0.02)      | 1.0%<br>(0.04)       | N/A                   | N/A                 | N/A                  |

Source: 2015 National Content Test data. Note: Estimates are weighted with standard errors in parentheses.

The percentage of respondents not providing a valid response to the race/ethnicity question was significantly higher for the Separate Questions format than it was for either of the combined question formats. This is true for both Internet and paper responses. This result is both substantively and operationally significant since it improves the quality of the data and reduces the need for imputation of race and ethnicity data. It is also important to note that for paper questionnaire respondents, nonresponse to the Hispanic origin question was about eight percent overall, and nonresponse to the race question was about 7 percent overall. On paper, however, item nonresponse to the race question was substantially higher among Hispanic respondents, with about 27 percent of Hispanics not responding to the race question at all.

Table 10 and Table 11 display the overall level of detailed group reporting for each of the major categories between the Separate Questions formats and the combined question formats for Internet and paper, respectively. The tables show the percentage of respondents who provided a detailed response in a given race/ethnicity category out of all respondents who identified with the group. For example, Table 10 shows that in the Separate Questions format, 75.2 percent of Internet respondents who reported White alone or in combination provided a detailed White response.

Table 10. Detailed Reporting for Major Race/Ethnicity Groups by Question Format for Internet (Percentage providing detailed responses)

| Alone or in<br>Combination<br>Groups | Separate<br>Question | Combined Question<br>with Write-In<br>Response Areas | Combined Question with Detailed Checkboxes |
|--------------------------------------|----------------------|------------------------------------------------------|--------------------------------------------|
| White                                | 75.2%(0.35)          | 87.0%(0.21)                                          | 93.3%(0.12)                                |
| Hispanic*                            | 96.0%(0.19)          | 90.3%(0.30)                                          | 95.2%(0.25)                                |
| Black                                | 72.5%(0.58)          | 83.8%(0.47)                                          | 96.6%(0.22)                                |
| Asian*                               | 98.0%(0.18)          | 97.6%(0.18)                                          | 99.0%(0.11)                                |
| AIAN                                 | 72.1%(0.78)          | 67.5%(0.83)                                          | 73.0%(0.94)                                |
| MENA                                 | 91.1%(1.04)          | 91.8%(1.00)                                          | 94.2%(0.76)                                |
| NHPI*                                | 85.4%(2.02)          | 82.5%(2.19)                                          | 89.9%(1.71)                                |
| SOR                                  | 66.9%(0.66)          | 92.0%(0.89)                                          | 91.7%(1.00)                                |

\*These are the only groups with dedicated detailed checkboxes in the Separate Questions format Source: 2015 National Content Test data. Note: Estimates are weighted with standard errors in parentheses.

The NCT results show that overall, the Combined Question with Detailed Checkboxes format yielded the same or higher levels of reporting detailed responses, across all major groups. Compared with the Combined Question with Write-In Response Areas format as well as the Separate Questions approach, the Combined Question with Detailed Checkboxes format obtained the same or higher levels of detailed reporting across all groups, including for Hispanics and Asians, which showed lower levels for the Combined Question with Write-In Response Areas design that was similar to the design tested in the 2010 AQE. This is a major finding of the NCT research.

The percentage of Internet respondents who provided at least one detailed response in a major category in which they reported was significantly higher for the Combined Question with Detailed Checkboxes format than the Separate Questions format for those who reported as White, Black, Asian, and SOR. There were no significant differences in the level of detailed reporting between the Separate Questions format and Combined Question with Detailed Checkboxes format for Internet respondents who reported Hispanic, AIAN, MENA, or NHPI.

The percentage of Internet respondents who provided at least one detailed response in a major category in which they reported was significantly higher for the Combined Question with Write-In Response Areas format than the Separate Questions format for those who reported as White, Black, or SOR. Among those who reported as Hispanic or AIAN, the percentage of respondents who provided at least one detailed response was significantly higher for the Separate Questions format than the Combined Question with Write-In Response Areas Format. There were no significant differences in the level of detailed reporting between the Separate Questions format and Combined Question with Write-In Response Areas format for Internet respondents who reported Asian, MENA, or NHPI.

Table 11. Detailed Reporting for Major Race/Ethnicity Groups by Question Format for Paper (Percentage providing detailed responses)

| Alone or in<br>Combination<br>Groups | Separate<br>Question | Combined Question<br>with Write-In<br>Response Areas | Combined Question with Detailed Checkboxes |
|--------------------------------------|----------------------|------------------------------------------------------|--------------------------------------------|
| White                                | 48.8%(0.56)          | 49.0%(0.39)                                          | 60.0%(0.81)                                |
| Hispanic*                            | 94.5%(0.38)          | 75.6%(0.46)                                          | 93.1%(0.57)                                |
| Black                                | 55.0%(0.94)          | 53.2%(0.66)                                          | 85.5%(0.90)                                |
| Asian*                               | 96.6%(0.74)          | 87.0%(0.67)                                          | 97.7%(0.65)                                |
| AIAN                                 | 64.4%(1.96)          | 70.1%(1.49)                                          | 54.1%(2.59)                                |
| MENA                                 | 86.1%(3.50)          | 88.4%(1.92)                                          | 91.8%(3.42)                                |
| NHPI*                                | 84.5%(4.62)          | 77.9%(2.78)                                          | 82.9%(5.65)                                |
| SOR                                  | 68.1%(1.17)          | 83.6%(1.86)                                          | 87.1%(3.38)                                |

\*These are the only groups with dedicated detailed checkboxes in the Separate Questions format.

Source: 2015 National Content Test data. Note: Estimates are weighted with standard errors in parentheses.

For those responding by paper, the percentage of respondents who provided at least one detailed response in a major category in which they reported was significantly higher for the Combined Question with Detailed Checkboxes format than the Separate Questions format for those who reported as White, Black, or SOR. A significantly lower percentage of AIAN respondents provided a detailed AIAN response with the Combined Question with Detailed Checkboxes format than the Separate Questions format. Note that the paper version of the Combined Question with Detailed Checkboxes format (see Option W in Appendix B) included three additional AIAN checkboxes below the major category checkbox. These checkboxes represented the conceptual categories, as defined in the OMB standards, of American Indian, Alaska Native, and Central or South American Indian, rather than detailed groups, and therefore were not considered detailed responses. The only way a respondent could provide a detailed AIAN response was to write a detailed response. However, because the three checkboxes are above the write-in line, they may reduce the prospect of respondents using the write-in line. There were no significant differences in the level of detailed reporting between the Separate Questions format and Combined Question with Detailed Checkboxes format for Hispanic, Asian, MENA, or NHPI respondents responding by paper.

For those responding by paper, the percentage of respondents who provided at least one detailed response in a major category in which they reported was significantly higher for the Combined Question with Write-In Response Areas format than the Separate Questions format for those who reported as SOR. Among those who reported as Hispanic or Asian, the percentage of respondents who provided at least one detailed response was significantly higher for the Separate Questions format than the Combined Question with Write-In Response Areas Format.

There were no significant differences in the level of detailed reporting between the Separate Questions format and Combined Question with Write-In Response Areas format for those responding by paper who reported as White, Black, AIAN, MENA, or NHPI. The Combined Question with Detailed Checkboxes format elicited significantly higher levels of detailed response than the Combined Question with Write-In Response Areas format for respondents reporting as White, Hispanic, Black, Asian, and AIAN. This was true for both paper and Internet respondents.

For groups that have not traditionally been afforded write-in areas or detailed checkboxes (for example White and Black), we see a positive effect on reporting of detailed responses when those options are made available to respondents. These results demonstrate that the inclusion of detailed checkboxes are a positive feature of the race/ethnicity question format, as they provide the majority of respondents with a readily available option to report their racial/ethnic identity (or identities) and have that response easily recorded. Additionally, these results indicate that the majority of respondents provide details about their racial/ethnic heritage, and this will help address the strong demand for detailed disaggregated data that the Census Bureau has received in recent years.

Table 12 displays another view of the level of detailed reporting for each of the major categories for those responding on the Internet. The "larger" detailed groups are those that are presented as examples or detailed checkboxes. The "smaller" groups can only be reported using write-in areas. This table enables us to evaluate the reporting of detailed groups in each of the major categories to determine whether detailed write-in responses are being provided for not only larger groups (such as German or Mexican), which are presented as examples and/or detailed checkboxes, but also that smaller groups are being reported. This table is also used to help determine which question design approach yields more relevant data that encompasses detailed groups across myriad communities.

One of the key design decisions for developing the Combined Question with Detailed Checkboxes approach was determining which groups to list as detailed checkbox options. Through extensive research examining the size and distribution of detailed groups in the 2010 Census and recent American Community Survey data, we know that detailed data for the major OMB categories contain dozens, and sometimes hundreds, of different national origin and ethnic groups. However, the vast majority of each OMB category's population in the U.S. is comprised of a handful of detailed groups. This structural makeup informs and supported the development of rationale for the selection of detailed example groups for each major OMB category to use the six largest groups representing the broad geographic diversity of the group's population and OMB definition.

When examining the results of detailed reporting in Table 12, we focus on the general distributions of detailed groups for the larger and smaller groups. One expectation was that we should not expect to see only the larger groups reported, as this could be an indication that smaller groups did not recognize that they were able to report their identities. Another expectation was that we should generally see distributions reflecting the size of the population groups from recent census and ACS data.

Table 12. Reporting of "Larger" Detailed Groups and "Smaller" Detailed Groups by Question Format for Internet

(Percentage providing detailed responses)

|           | Sepa<br>Ques                                   |             | Writ                         | Question with<br>te-In<br>se Areas | Combined Question with<br>Detailed Checkboxes |                               |  |
|-----------|------------------------------------------------|-------------|------------------------------|------------------------------------|-----------------------------------------------|-------------------------------|--|
|           | Larger Smaller Detailed Detailed Groups Groups |             | Larger<br>Detailed<br>Groups | Smaller<br>Detailed<br>Groups      | Larger<br>Detailed<br>Groups                  | Smaller<br>Detailed<br>Groups |  |
| White     | 57.8%(0.39)                                    | 33.6%(0.26) | 73.9%(0.23)                  | 36.6%(0.34)                        | 85.1%(0.16)                                   | 26.0%(0.35)                   |  |
| Hispanic* | 83.5%(0.39)                                    | 14.6%(0.38) | 75.8%(0.49)                  | 18.2%(0.44)                        | 81.8%(0.54)                                   | 16.6%(0.48)                   |  |
| Black     | 62.9%(0.62)                                    | 10.6%(0.39) | 73.4%(0.56)                  | 11.7%(0.41)                        | 91.7%(0.38)                                   | 6.3%(0.35)                    |  |
| Asian*    | 85.8%(0.56)                                    | 13.0%(0.54) | 85.7%(0.49)                  | 13.4%(0.47)                        | 87.2%(0.55)                                   | 13.7%(0.58)                   |  |
| AIAN      | 9.1%(0.53)                                     | 65.1%(0.81) | 5.3%(0.35)                   | 63.9%(0.86)                        | 7.0%(0.50)                                    | 68.1%(0.93)                   |  |
| MENA      | 62.6%(2.01)                                    | 29.8%(1.94) | 63.7%(1.96)                  | 29.3%(1.61)                        | 66.7%(1.70)                                   | 28.9%(1.65)                   |  |
| NHPI*     | 76.9%(2.68)                                    | 10.7%(2.03) | 74.9%(2.52)                  | 8.4%(1.50)                         | 83.3%(2.13)                                   | 8.1%(1.60)                    |  |
| SOR       | N/A                                            | 66.9%(0.66) | N/A                          | 92.0%(0.89)                        | N/A                                           | 91.7%(1.00)                   |  |

<sup>\*</sup>These are the only groups with dedicated detailed checkboxes in the Separate Questions format.

Source: 2015 National Content Test data. Note: Estimates are weighted with standard errors in parentheses.

We found that for Hispanic detailed reporting, the use of detailed checkboxes (whether in the separate Hispanic origin question, or in the Combined Question with Detailed Checkboxes approach) yielded expected levels of detailed reporting as over 80 percent of detailed Hispanic responses came from the largest groups. This was also true for detailed White reporting levels, detailed Black reporting levels, and detailed NHPI reporting levels. We note that the detailed reporting levels for Middle Eastern and North African groups as one of the "larger" groups were a little lower, but this was also expected. That is because the rationale of using the three largest groups that represented the Middle East and the three largest groups that represent North Africa, would not represent the very largest MENA groups in the United States. That is because the largest North African populations are much smaller than the largest Middle Eastern populations, and even many of the medium sized Middle Eastern populations. Nonetheless, the resulting distribution with about 60 percent of MENA responses being among the "larger" six groups was similar to what we expected. The use of examples and detailed checkboxes for the MENA category is discussed further in the analyses and conclusions for a MENA category, later in this report.

Finally, and also as expected, the level of detailed reporting among the "larger" American Indian and Alaska Native groups was comparably lower. This was expected, as we know from Census Bureau research that there are hundreds of very small detailed AIAN tribes, villages, and indigenous groups for which Census Bureau data is collected and tabulated, and if we were to employ the six largest American Indian groups and Alaska Native groups as checkboxes, they would represent only about 10 percent of the entire AIAN population. Therefore, we employed a different approach for collecting detailed responses from AIAN respondents by providing a write-in area and additional checkboxes for each of the main AIAN conceptual components referenced in the OMB definition (e.g., American Indian, Alaska Native, and Central/South American Indian) along with detailed examples and a distinct write-in area. The results were as we expected, showing that about 10 percent or less of the detailed AIAN responses were within the "larger" groups and the vast majority were "smaller" groups.

Noting these results, the reporting of detailed groups was as expected, and the overall design approach with the multiple detailed checkboxes proved to be the best overall approach for eliciting detailed responses across myriad communities and identities. These results show not only that the combined question with detailed checkboxes approach is an effective design for collecting detailed identities, but that the design addresses community concerns that we have heard over the past several years to provide more detailed, disaggregated data for our diverse American experiences across population groups. With the detailed checkboxes design, the vast majority of respondents would see their identities represented as a checkbox, which they could then easily mark to note their identity or identities.

Table 13 also shows the level of detailed reporting of larger and smaller detailed groups, but for those responding using a paper questionnaire.

Table 13. Reporting of "Larger" Detailed Groups and "Smaller" Detailed Groups by Question Format for Paper

|           | Sepa<br>Ques                                   |             | Writ                         | duestion with<br>te-In<br>se Areas | Combined Question with<br>Detailed Checkboxes |                               |  |
|-----------|------------------------------------------------|-------------|------------------------------|------------------------------------|-----------------------------------------------|-------------------------------|--|
|           | Larger Smaller Detailed Detailed Groups Groups |             | Larger<br>Detailed<br>Groups | Smaller<br>Detailed<br>Groups      | Larger<br>Detailed<br>Groups                  | Smaller<br>Detailed<br>Groups |  |
| White     | 36.8%(0.52)                                    | 15.6%(0.31) | 37.3%(0.37)                  | 15.4%(0.24)                        | 52.8%(0.80)                                   | 15.8%(0.56)                   |  |
| Hispanic* | 85.8%(0.56)                                    | 9.5%(0.45)  | 66.9%(0.46)                  | 9.9%(0.33)                         | 85.0%(0.89)                                   | 10.5%(0.71)                   |  |
| Black     | 49.1%(0.96)                                    | 6.6%(0.46)  | 48.3%(0.60)                  | 5.4%(0.28)                         | 82.7%(0.97)                                   | 4.4%(0.46)                    |  |
| Asian*    | 84.6%(1.40)                                    | 12.7%(1.19) | 73.1%(1.10)                  | 14.5%(0.98)                        | 85.4%(1.84)                                   | 14.7%(1.80)                   |  |
| AIAN      | 14.5%(1.48)                                    | 51.1%(2.02) | 9.7%(0.93)                   | 62.1%(1.66)                        | 8.3%(1.63)                                    | 47.5%(2.52)                   |  |
| MENA      | 55.1%(5.12)                                    | 31.1%(5.01) | 57.9%(3.10)                  | 30.7%(2.89)                        | 71.8%(5.08)                                   | 21.1%(4.39)                   |  |
| NHPI*     | 80.4%(5.02) 5.1%(1.9                           |             | 67.2%(3.83)                  | 11.6%(3.24)                        | 75.8%(6.36)                                   | 8.3%(3.75)                    |  |
| SOR       | N/A                                            | 68.1%(1.17) | N/A                          | 83.6%(1.86)                        | N/A                                           | 87.1%(3.38)                   |  |

<sup>\*</sup>These are the only groups with dedicated detailed checkboxes in the Separate Questions format.

Source: 2015 National Content Test data. Note: Estimates are weighted with standard errors in parentheses.

The results were relatively similar to what we expected to find, with the "larger" groups within in each major category representing larger proportions of the groups which were reported. Again, the overall design approach with the multiple detailed checkboxes proved to be the best overall approach for eliciting detailed responses across myriad communities and identities. One notable difference between the paper and Internet collections was for the reporting of detailed White responses. We believe this largely because of the soft-edit messages employed on Internet designs to prompt respondents to report detailed responses.

Qualitatively, we know from the 2010 AQE focus groups that some White respondents and some Black respondents may not have salient detailed identities or report them. Thus, we do not expect the detailed reporting levels to be as high for Whites and Blacks, compared with Hispanics, Asians, and Pacific Islanders who report detailed identities at much higher levels. The use of a dedicated "African American" checkbox in the Combined Question with Detailed Checkboxes approach yielded higher levels of detailed reporting in the "larger" groups. This shows that when presented with an "African American" checkboxes, most Black respondents use the checkbox to report their identity. Again, these results from both Internet and paper designs show that the Combined Question with Detailed Checkboxes approach is an effective design for collecting detailed identities.

Table 14 shows the reporting of specific detailed groups by question format. In this table, each detailed group that is included in the "larger" detailed groups (in Table 12 and Table 13) is shown on its own. For SOR reporting, detailed Hispanic responses to the separate race question are shown separately from other detailed SOR responses. This table is for informational purposes, as no statistical testing was performed.

# **Table 14. Reporting of Detailed Groups by Question Format for Internet**

(Note, the percentages in each category do not add to the total. This is because the detailed groups are tallies of the number of *responses* rather than the number of *respondents*. Respondents reporting several groups are counted several times. For example, a respondent reporting "German, Irish, and African American" would be included in the "German," "Irish," and "African American" percentages.)

|                                          |                                    | Questions<br>ed Checkboxes) |                                    | Question with                |                                    | Combined Question with Detailed Checkboxes |  |
|------------------------------------------|------------------------------------|-----------------------------|------------------------------------|------------------------------|------------------------------------|--------------------------------------------|--|
|                                          | Group has<br>Dedicated<br>Checkbox | Must Use<br>Write-In Area   | Group has<br>Dedicated<br>Checkbox | Must Use<br>Write-In<br>Area | Group has<br>Dedicated<br>Checkbox | Must Use<br>Write-In<br>Area               |  |
| White Detailed Groups:                   |                                    |                             |                                    |                              |                                    |                                            |  |
| German                                   | N/A                                | 26.9%(0.23)                 | N/A                                | 36.8%(0.24)                  | 41.8%(0.25)                        | N/A                                        |  |
| Irish                                    | N/A                                | 22.1%(0.25)                 | N/A                                | 29.6%(0.21)                  | 35.5%(0.22)                        | N/A                                        |  |
| English                                  | N/A                                | 22.1%(0.18)                 | N/A                                | 29.7%(0.21)                  | 41.3%(0.29)                        | N/A                                        |  |
| Italian                                  | N/A                                | 8.8%(0.25)                  | N/A                                | 10.7%(0.24)                  | 12.0%(0.26)                        | N/A                                        |  |
| Polish                                   | N/A                                | 5.5%(0.15)                  | N/A                                | 7.2%(0.15)                   | 8.2%(0.18)                         | N/A                                        |  |
| French                                   | N/A                                | 5.3%(0.11)                  | N/A                                | 7.5%(0.12)                   | 8.3%(0.13)                         | N/A                                        |  |
| Additional "White" detailed responses    | N/A                                | 33.6%(0.26)                 | N/A                                | 36.6%(0.34)                  | N/A                                | 26.0%(0.35)                                |  |
| Hispanic Detailed Groups:                |                                    |                             |                                    |                              |                                    |                                            |  |
| Mexican or Mexican American              | 58.1%(0.82)                        | N/A                         | N/A                                | 52.4%(0.74)                  | 57.2%(0.80)                        | N/A                                        |  |
| Puerto Rican                             | 12.5%(0.46)                        | N/A                         | N/A                                | 10.7%(0.39)                  | 12.1%(0.43)                        | N/A                                        |  |
| Cuban                                    | 5.4%(0.26)                         | N/A                         | N/A                                | 5.1%(0.26)                   | 5.2%(0.29)                         | N/A                                        |  |
| Salvadoran                               | N/A                                | 3.0%(0.19)                  | N/A                                | 3.1%(0.20)                   | 3.5%(0.20)                         | N/A                                        |  |
| Dominican                                | N/A                                | 3.2%(0.20)                  | N/A                                | 3.6%(0.21)                   | 3.5%(0.25)                         | N/A                                        |  |
| Colombian                                | N/A                                | 3.5%(0.26)                  | N/A                                | 3.0%(0.17)                   | 3.1%(0.18)                         | N/A                                        |  |
| Additional "Hispanic" detailed responses | N/A                                | 14.6%(0.38)                 | N/A                                | 18.2%(0.44)                  | N/A                                | 16.6%(0.48)                                |  |
| Black Detailed Groups:                   |                                    |                             |                                    |                              |                                    |                                            |  |
| African American                         | N/A                                | 57.0%(0.64)                 | N/A                                | 66.9%(0.62)                  | 85.1%(0.46)                        | N/A                                        |  |
| Jamaican                                 | N/A                                | 2.4%(0.20)                  | N/A                                | 3.1%(0.23)                   | 3.4%(0.22)                         | N/A                                        |  |
| Haitian                                  | N/A                                | 1.8%(0.17)                  | N/A                                | 2.1%(0.21)                   | 2.1%(0.21)                         | N/A                                        |  |
| Nigerian                                 | N/A                                | 1.0%(0.13)                  | N/A                                | 1.2%(0.13)                   | 1.8%(0.18)                         | N/A                                        |  |
| Ethiopian                                | N/A                                | 0.9%(0.14)                  | N/A                                | 0.8%(0.12)                   | 1.0%(0.16)                         | N/A                                        |  |
| Somali                                   | N/A                                | 0.2%(0.06)                  | N/A                                | 0.2%(0.09)                   | 0.3%(0.06)                         | N/A                                        |  |
| Additional "Black" detailed responses    | N/A                                | 10.6%(0.39)                 | N/A                                | 11.7%(0.41)                  | N/A                                | 6.3%(0.35)                                 |  |
| Asian Detailed Groups:                   |                                    |                             |                                    |                              |                                    |                                            |  |
| Chinese                                  | 25.2%(0.52)                        | N/A                         | N/A                                | 23.7%(0.53)                  | 25.5%(0.53)                        | N/A                                        |  |
| Filipino                                 | 20.0%(0.56)                        | N/A                         | N/A                                | 18.9%(0.51)                  | 20.0%(0.54)                        | N/A                                        |  |
| Asian Indian                             | 18.9%(0.56)                        | N/A                         | N/A                                | 19.2%(0.53)                  | 20.4%(0.59)                        | N/A                                        |  |
| Vietnamese                               | 7.9%(0.39)                         | N/A                         | N/A                                | 9.5%(0.42)                   | 8.4%(0.40)                         | N/A                                        |  |
| Korean                                   | 9.1%(0.36)                         | N/A                         | N/A                                | 9.1%(0.39)                   | 8.7%(0.37)                         | N/A                                        |  |
| Japanese                                 | 8.0%(0.31)                         | N/A                         | N/A                                | 8.5%(0.32)                   | 7.9%(0.31)                         | N/A                                        |  |
| Additional "Asian" detailed responses    | N/A                                | 13.0%(0.54)                 | N/A                                | 13.4%(0.47)                  | N/A                                | 13.7%(0.58)                                |  |

|                                                  |                                    | Questions<br>ed Checkboxes) |                                    | Question with sponse Areas   | Combined Question with<br>Detailed Checkboxes |                              |  |
|--------------------------------------------------|------------------------------------|-----------------------------|------------------------------------|------------------------------|-----------------------------------------------|------------------------------|--|
|                                                  | Group has<br>Dedicated<br>Checkbox | Must Use<br>Write-In Area   | Group has<br>Dedicated<br>Checkbox | Must Use<br>Write-In<br>Area | Group has<br>Dedicated<br>Checkbox            | Must Use<br>Write-In<br>Area |  |
| AIAN Detailed Groups:                            |                                    |                             |                                    |                              |                                               |                              |  |
| Navajo Nation                                    | N/A                                | 1.9%(0.21)                  | N/A                                | 1.7%(0.19)                   | N/A                                           | 2.2%(0.28)                   |  |
| Blackfeet Tribe                                  | N/A                                | 3.9%(0.37)                  | N/A                                | 2.9%(0.26)                   | N/A                                           | 4.0%(0.38)                   |  |
| Mayan                                            | N/A                                | 1.0%(0.19)                  | N/A                                | 0.2%(0.07)                   | N/A                                           | 0.4%(0.10)                   |  |
| Aztec                                            | N/A                                | 2.5%(0.29)                  | N/A                                | 0.6%(0.14)                   | N/A                                           | 0.6%(0.13)                   |  |
| Native Village of Barrow Inupiat                 | N/A                                | 0.0%(0.02)                  | N/A                                | 0.0%(0.02)                   | N/A                                           | 0.0%(0.02)                   |  |
| Nome Eskimo Community                            | N/A                                | 0.0%(0.02)                  | N/A                                | 0.0%(0.02)                   | N/A                                           | 0.1%(0.05)                   |  |
| Additional "AIAN" detailed responses             | N/A                                | 65.1%(0.81)                 | N/A                                | 63.9%(0.86)                  | N/A                                           | 68.1%(0.93)                  |  |
| MENA Detailed Groups:                            |                                    |                             |                                    |                              |                                               |                              |  |
| Lebanese                                         | N/A                                | 23.2%(1.59)                 | N/A                                | 25.7%(1.68)                  | 26.6%(1.64)                                   | N/A                          |  |
| Iranian                                          | N/A                                | 18.7%(1.48)                 | N/A                                | 15.6%(1.28)                  | 17.0%(1.10)                                   | N/A                          |  |
| Egyptian                                         | N/A                                | 11.0%(1.24)                 | N/A                                | 11.0%(1.28)                  | 15.1%(1.35)                                   | N/A                          |  |
| Syrian                                           | N/A                                | 7.4%(0.88)                  | N/A                                | 8.3%(0.96)                   | 8.4%(0.96)                                    | N/A                          |  |
| Moroccan                                         | N/A                                | 3.4%(0.67)                  | N/A                                | 3.6%(0.61)                   | 4.2%(0.76)                                    | N/A                          |  |
| Algerian                                         | N/A                                | 0.5%(0.22)                  | N/A                                | 1.3%(0.44)                   | 1.1%(0.33)                                    | N/A                          |  |
| Additional "MENA" detailed responses             | N/A                                | 29.8%(1.94)                 | N/A                                | 29.3%(1.61)                  | N/A                                           | 28.9%(1.65)                  |  |
| NHPI Detailed Groups:                            |                                    |                             |                                    |                              |                                               |                              |  |
| Native Hawaiian                                  | 48.0%(3.03)                        | N/A                         | N/A                                | 47.9%(2.78)                  | 58.7%(2.95)                                   | N/A                          |  |
| Samoan                                           | 11.0%(1.59)                        | N/A                         | N/A                                | 14.4%(2.12)                  | 14.5%(2.23)                                   | N/A                          |  |
| Chamorro                                         | 11.0%(1.75)                        | N/A                         | N/A                                | 9.0%(1.89)                   | 8.1%(1.62)                                    | N/A                          |  |
| Tongan                                           | N/A                                | 6.8%(2.28)                  | N/A                                | 3.9%(1.18)                   | 5.2%(1.25)                                    | N/A                          |  |
| Fijian                                           | N/A                                | 1.7%(0.58)                  | N/A                                | 4.8%(1.49)                   | 4.7%(1.06)                                    | N/A                          |  |
| Marshallese                                      | N/A                                | 0.8%(0.50)                  | N/A                                | 0.7%(0.38)                   | 1.5%(0.54)                                    | N/A                          |  |
| Additional "Pacific Islander" detailed responses | N/A                                | 10.7%(2.03)                 | N/A                                | 8.4%(1.50)                   | N/A                                           | 8.1%(1.60)                   |  |
| SOR Detailed Groups:                             |                                    |                             |                                    |                              |                                               |                              |  |
| Brazilian                                        | N/A                                | 1.4%(0.13)                  | N/A                                | 11.1%(0.94)                  | N/A                                           | 17.0%(1.43)                  |  |
| Cape Verdean                                     | N/A                                | 0.1%(0.04)                  | N/A                                | 1.8%(0.42)                   | N/A                                           | 1.7%(0.49)                   |  |
| Additional Hispanic "SOR" detailed responses     | N/A                                | 55.0%(0.64)                 | N/A                                | N/A                          | N/A                                           | N/A                          |  |
| Additional non-Hispanic "SOR" detailed responses | N/A                                | 10.6%(0.42)                 | N/A                                | 79.2%(1.37)                  | N/A                                           | 73.1%(1.67)                  |  |

Next, Table 15 displays the rate of reporting multiple responses for each race/ethnicity category by question format. The denominator of each cell is all respondents that reported two or more race or ethnicity groups. For example, of all respondents that reported two or more race or ethnicity groups when responding using the Separate Questions design, 68.6 percent reported White as one of the groups in which they identify.

Table 15. Reporting of Multiple Responses by Question Format for Internet

| Level of multiple responses<br>reported by major category | Separate<br>Question | Combined Question with<br>Write-In Response Areas | Combined Question with Detailed Checkboxes |  |
|-----------------------------------------------------------|----------------------|---------------------------------------------------|--------------------------------------------|--|
| White in combination with another group                   | 68.6%(0.84)          | 91.4%(0.32)                                       | 89.7%(0.38)                                |  |
| Hispanic in combination with another group                | 61.0%(0.67)          | 33.9%(0.52)                                       | 36.2%(0.57)                                |  |
| Black in combination<br>with another group                | 9.0%(0.22)           | 12.9%(0.45)                                       | 15.0%(0.50)                                |  |
| Asian in combination with another group                   | 8.7%(0.32)           | 13.0%(0.42)                                       | 16.5%(0.42)                                |  |
| AIAN in combination with another group                    | 21.3%(0.39)          | 39.8%(0.60)                                       | 35.1%(0.57)                                |  |
| MENA in combination with another group                    | 3.7%(0.19)           | 6.8%(0.30)                                        | 8.5%(0.32)                                 |  |
| NHPI in combination<br>with another group                 | 1.7%(0.10)           | 2.5%(0.15)                                        | 2.6%(0.17)                                 |  |
| SOR in combination<br>with another group                  | 55.4%(0.68)          | 11.3%(0.44)                                       | 8.8%(0.35)                                 |  |

The rate of reporting multiple responses for the major categories of White, Black, Asian, AIAN, MENA, and NHPI (in combination with one or more other groups) were each significantly higher in both of the combined question formats, compared with the Separate Questions format. The rate of reporting multiple responses for the Hispanic and SOR and another group populations was significantly lower in both the Combined Question with Write-In Response Areas format and the Combined Question with Detailed Checkbox format. These findings align with what we found from earlier analyses of Hispanic reporting, providing further evidence that the combined question approaches are more in line with how most Hispanics prefer to respond.

As we expected, we found similar or higher percentages of multiple-group reporting within the combined question format for Black, Asian, AIAN, and NHPI groups, compared with the Separate Questions approach. Additionally and as expected, the percentage of people reporting SOR and another group should be the same or lower in the combined question approaches than in the Separate Questions approach. The percentage of multiple-group reporting for Hispanics was higher in the Separate Questions approach.

Table 16 looks at the consistency of multiple responses by question formats for all modes of the self-response survey. In this context, a consistent multiple-response was one in which the respondent provided responses in two or more major categories in both the self-response survey and reinterview. For example, 54.3 percent of those who identified in multiple race/ethnicity categories in the reinterview also identified in multiple race/ethnicity categories in the self-response survey, when using the Combined Question with Detailed Checkboxes approach. It does not consider whether each individual category is reported in both the self-response survey and reinterview.

Table 16. Overall Consistency Between Self-Response and Reinterview for Multiple Responses by Question Format for All Modes

| Question Format                                   | Consistency of Multiple Responses |
|---------------------------------------------------|-----------------------------------|
| Separate Questions                                | 74.4% (1.39)                      |
| Combined Question with<br>Write-In Response Areas | 49.7% (1.51)                      |
| Combined Question with<br>Detailed Checkboxes     | 54.3% (1.62)                      |

Consistency of multiple responses between the self-response survey and the reinterview was significantly higher for the Separate Questions format than for either of the combined question formats.

Next, Table 17 displays the patterns of consistency for responses between the self-response survey and the reinterview responses for each of the major race/ethnicity groups. The purpose of this table is to determine which format yields more accurate responses reflecting respondents' "true" self-identified racial and ethnic identity, where the reinterview data is considered the "truth."

Table 17. Consistency Between Self-Response and Reinterview for Major Race/Ethnicity Groups by Question Format for Internet

|                                                      |                 | Alone or In Combination Groups |                 |                 |                 |                 |                  |                 |  |  |
|------------------------------------------------------|-----------------|--------------------------------|-----------------|-----------------|-----------------|-----------------|------------------|-----------------|--|--|
|                                                      | White           | Hispanic                       | Black           | Asian           | AIAN            | MENA            | NHPI             | SOR             |  |  |
| Separate Questions<br>Approach                       | 97.5%<br>(0.25) | 91.3%<br>(1.21)                | 96.8%<br>(0.77) | 96.5%<br>(1.16) | 58.8%<br>(3.22) | 78.5%<br>(4.82) | 41.9%<br>(11.33) | 34.9%<br>(9.31) |  |  |
| Combined Question<br>with Write-In<br>Response Areas | 95.6%<br>(0.32) | 92.2%<br>(1.28)                | 96.7%<br>(1.05) | 96.0%<br>(1.11) | 58.0%<br>(3.14) | 70.2%<br>(7.59) | 67.8%<br>(8.61)  | 19.6%<br>(7.74) |  |  |
| Combined Question with<br>Detailed Checkboxes        | 96.0%<br>(0.29) | 94.7%<br>(0.89)                | 95.5%<br>(1.07) | 96.8%<br>(0.82) | 52.6%<br>(3.16) | 78.5%<br>(5.73) | 66.5%<br>(9.73)  | 15.6%<br>(7.97) |  |  |

Source: 2015 National Content Test data. Note: Estimates are weighted with standard errors in parentheses.

When comparing the Separate Questions format to the Combined Question with Write-In Response Areas, respondents that identified as White had a significantly higher rate of consistency in the Separate Questions approach. The Separate Questions format also had a significantly higher consistency rate for respondents that identified as White when compared to the Combined Question with Detailed Checkboxes approach. The consistency rates between the Separate Questions and combined question formats were not statistically different for any other major race/ethnicity group.

This table is also represented as a chart in Figure 17.

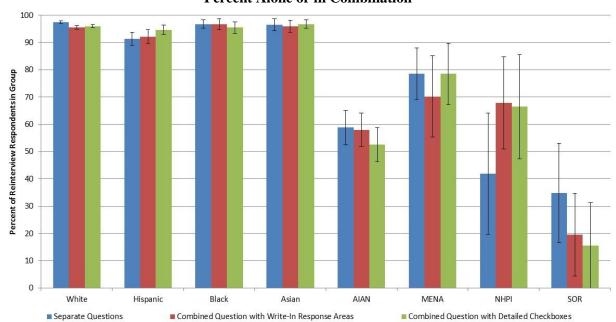


Figure 17. Consistency Between Reinterview and Self-Response by Race/Ethnicity Format Percent Alone or in Combination

Source: 2015 National Content Test data.

Note: 95% confidence intervals are depicted by the vertical black lines at the top of each bar.

# 5.1.1 Summary of Findings

- The combined question formats had significantly lower percentages of respondents reporting SOR or invalid responses, as well as significantly lower percentages of missing response than the Separate Questions format. Thus, the percentages of respondents reporting in OMB groups was higher.
- Hispanic respondents identified as Hispanic alone at significantly higher rates when responding to the combined question formats compared to the Separate Questions format.
- Hispanics who received the Separate Questions format used other race categories (White, SOR, etc.) to report Hispanic responses at a significantly higher rate than those who received either of the combined question formats.
- The Separate Questions approach had a higher consistency between the self-response survey and reinterview for reporting of White than either of the combined question approaches.
- The Combined Question with Detailed Checkboxes format elicited the same or more details than the Separate Questions format, for every major group.
- Nonresponse to the combined question is lower than nonresponse to the separate race question.

The combined question with detailed checkboxes design supported the research objectives of increasing reporting within the current standard OMB categories, decreasing item nonresponse, improving accuracy and reliability, and achieving similar or higher levels of detailed reporting for all major groups. The results of this research indicate that the optimal question format is **combined question with detailed checkboxes**.

# 5.2 Analysis of a Middle Eastern or North African Category

In this section, the data are displayed by the presence of a distinct MENA category. First, we examine the self-response reporting patterns by the inclusion of a MENA category. Next, the rates of item nonresponse, detailed reporting, multiple category reporting, and consistency are presented. All tables discussed in this section display the aggregate results for all response modes. When statistically significant, mode differences are noted in the results. The Internet, TQA, and paper versions of each table in this section are located in Appendix I. In some tables, the percentages in each row or treatment do not add to the total. This is because the detailed groups are tallies of the number of *responses* rather than the number of *respondents*. Respondents reporting their detailed origin in several major groups are counted in each major race/ethnicity category. For example, a respondent reporting "Jordanian" in both White and MENA is included in the White and MENA percentages.

In the tables that follow, when we refer to respondents who identified as MENA, we are referring to those who 1) checked the major MENA checkbox and/or 2) wrote-in a detailed origin included in the 2015 NCT MENA working classification in *any* race/ethnicity write-in line. For more details on the 2015 NCT MENA working classification and coding of MENA responses, see Section 3 on methodology.

The first set of tables uses the self-response data to examine the effects of the inclusion on a MENA category on the reporting patterns of the MENA population. We examine the response patterns for respondents who report a MENA response, focusing on where these responses are entered. Specifically, we compare the reporting of MENA responses in the major categories to determine whether the inclusion or exclusion of a MENA category affected where responses were reported.

Table 18. Reporting of MENA Responses by Presence of Distinct MENA Category

|                                         | Total %               |             | In which categor | y was MENA res | ponse provided? |                     |  |
|-----------------------------------------|-----------------------|-------------|------------------|----------------|-----------------|---------------------|--|
|                                         | Identified as<br>MENA | White       | Black            | MENA           | SOR             | Another<br>Category |  |
| Question with<br>Distinct MENA Category | 0.9%(0.03)            | 20.0%(0.93) | 0.6%(0.21)       | 78.8%(1.03)    | 3.3%(0.43)      | 1.0%(0.27)          |  |
| Question<br>with NO MENA Category       | 0.9%(0.03)            | 85.5%(0.99) | 1.3%(0.26)       | N/A            | 11.5%(0.88)     | 2.9%(0.52)          |  |

Source: 2015 National Content Test data. Note: Estimates are weighted with standard errors in parentheses.

In Table 18, we see that when a distinct MENA category was present, there was a significant decrease in the reporting of detailed MENA responses in each of the other major categories (White, Black, SOR, and Another Category). The reporting of MENA responses in the SOR category is significantly reduced from 11.5 percent when no MENA category is included to 3.3 percent with the inclusion of a distinct MENA category. Figure 18 visually depicts the data in Table 18.

The decrease in detailed MENA reporting in all other major categories was seen in all modes with one exception. When a distinct MENA category was included, we see a small but significant reduction in reporting of MENA responses in the Black category. In Internet designs, the reporting of MENA responses in the Black category dropped from 1.1 percent to 0.3 percent when a distinct MENA category was available. A reduction in the reporting of MENA responses in the Black category was also seen in paper designs, though this change was not significant.

Table 18 also displays the percentage of all respondents who identified as MENA, which was 0.9 percent. The percentage of the population reporting a MENA response was not affected by the inclusion of a distinct MENA category.

The reporting of MENA responses, as well as the relative levels of reporting for the other major categories (e.g., White, Hispanic, Black, etc.), are compared to examine whether major differences of reporting occur when a MENA category is included.

100 90 80 Percent of People who Identify as MENA 70 60 30 20 10 0 Black MENA White SOR Another category Question with NO MENA Category ■ Question with Distinct MENA Category  $f{st}$  Indicates that a dedicated MENA checkbox was not available

Figure 18. Where MENA Responses are Reported by Presence of MENA Category Percent Alone or in Combination

Source: 2015 National Content Test data.

Note: 95% confidence intervals are depicted by the vertical black lines at the top of each bar.

Table 19. Race/Ethnicity Group Distribution by Presence of Distinct MENA Category

| Alone or in<br>Combination<br>Groups | Distinct MENA<br>Category Included | No MENA Category |
|--------------------------------------|------------------------------------|------------------|
| White                                | 73.3%(0.66)                        | 74.5%(0.64)      |
| Hispanic                             | 13.5%(0.25)                        | 12.9%(0.29)      |
| Black                                | 10.6%(0.53)                        | 10.1%(0.49)      |
| Asian                                | 6.6%(0.19)                         | 6.7%(0.18)       |
| AIAN                                 | 3.9%(0.05)                         | 3.9%(0.05)       |
| MENA                                 | 0.9%(0.03)                         | 0.9%(0.03)       |
| NHPI                                 | 0.4%(0.01)                         | 0.3%(0.01)       |
| SOR                                  | 3.9%(0.06)                         | 4.1%(0.09)       |
| Invalid                              | 0.4%(0.02)                         | 0.4%(0.02)       |
| Missing                              | 0.9%(0.03)                         | 0.9% (0.03)      |

Source: 2015 National Content Test data. Note: Estimates are weighted with standard errors in parentheses.

The percent reporting a MENA response does not change with the inclusion of a distinct MENA category and remains at 0.9 percent. The percentage of respondents who reported as SOR alone or in combination is significantly lower when a MENA category is included, decreasing from 4.1 percent to 3.9 percent when a distinct MENA category is included. That is consistent with what we reported previously in Table 18, where we found fewer MENA respondents using the SOR category when a distinct MENA option was provided.

As expected, the percent reporting as White is significantly lower with the inclusion of a distinct MENA category when compared to treatments with no MENA category. Recall that when no MENA category was included, the MENA checkboxes and/or examples of Lebanese and Egyptian were shown with the White category. There were significant increases in the reporting of Black and Hispanic alone or in combination responses when a MENA category was present. The presence of a MENA category did not affect the distribution of Asian, AIAN, and NHPI alone or in combination.

Next we examine the effect of a distinct MENA response category on the item nonresponse rate. In Table 20, "No response" refers to a respondent who did not answer the question; "Invalid response" refers to a respondent who provided a response, but it was uncodable as a race or ethnicity. Responses such as "Martian" or "Don't know" are considered invalid (see the code list in Appendix E for more details). The total number of "No valid responses" is calculated by adding the values in the "No response" and "Invalid response" columns.

Table 20. Item Nonresponse to Race/Ethnicity Question by Presence of Distinct MENA Category

| What percentage of respondents provide? | No Response | Invalid<br>Response | No Valid<br>Response |  |
|-----------------------------------------|-------------|---------------------|----------------------|--|
| Question with Distinct<br>MENA Category | 1.2%(0.04)  | 0.4%(0.02)          | 1.6%(0.04)           |  |
| Question with NO<br>MENA Category       | 1.2%(0.04)  | 0.4%(0.02)          | 1.6%(0.04)           |  |

Source: 2015 National Content Test data. Note: Estimates are weighted with standard errors in parentheses.

The presence of a distinct MENA response category did not significantly affect the percentage of no valid responses, including invalid or missing responses.

Next we compare the reporting of MENA responses, in terms of which category the detailed MENA response was provided in, to examine whether major differences of reporting occur. Specifically, we are interested in whether and where detailed MENA responses are provided when no distinct MENA category is presented. For this analysis, we examine the detailed groups included in the 2015 NCT working classification of MENA and also those included in the MENA oversample (see Section 3 for more details).

In Table 21, all of the detailed groups in the Census Bureau's Working Classification of MENA are aggregated, and all of the groups that are in the MENA oversample are aggregated. We examine in which major category each of these groups was most frequently reported (White, Black, MENA, SOR, or another category) when a distinct MENA category is included and when it is not included.

Table 21. Reporting of MENA Groups and Oversample Groups in Different Category Response Areas by Presence of Distinct MENA Category

|                                         | In which category was the detailed MENA response provided? |                        |                  |                        |                  |                        |                  |                        |                  |                        |
|-----------------------------------------|------------------------------------------------------------|------------------------|------------------|------------------------|------------------|------------------------|------------------|------------------------|------------------|------------------------|
|                                         | Wl                                                         | hite                   | Bla              | ack                    | ME               | ENA                    | Some Ot          | her Race               | Another          | category               |
| Detailed MENA<br>Group                  | MENA<br>Category                                           | No<br>MENA<br>Category | MENA<br>Category | No<br>MENA<br>Category | MENA<br>Category | No<br>MENA<br>Category | MENA<br>Category | No<br>MENA<br>Category | MENA<br>Category | No<br>MENA<br>Category |
| In MENA<br>Definition                   | 22.3%<br>(1.03)                                            | 85.5%<br>(0.99)        | 0.7%<br>(0.24)   | 1.3%<br>(0.26)         | 76.3%<br>(1.12)  | N/A                    | 3.7%<br>(0.48)   | 11.5%<br>(0.88)        | 1.1%<br>(0.30)   | 2.9%<br>(0.52)         |
| Not in Definition,<br>but in oversample | 61.2%<br>(2.60)                                            | 77.2%<br>(2.40)        | 11.7%<br>(1.85)  | 9.9%<br>(1.89)         | 13.9%<br>(1.60)  | N/A                    | 11.9%<br>(1.48)  | 9.3%<br>(1.29)         | 4.3%<br>(1.04)   | 4.6%<br>(1.17)         |

The results show that the groups in the MENA classification most frequently report in the White category when a distinct MENA category is not available. When a distinct MENA category is available, groups in the MENA classification most frequently report in the MENA category. When a distinct MENA category was present, there was a significant decrease in reporting of groups in the MENA classification in the SOR category from 11.5 percent when no MENA category was available to 3.7 percent when a distinct MENA category was included.

For groups that were not in the MENA classification but that were oversampled because they may identify with the MENA category, the results show that the majority identified with the White category in both treatments. When a MENA category was available, only 13.9 percent of this group used the MENA category, compared with 61.2 percent who used the White category

Next we look at how specific groups in the 2015 NCT working classification of MENA and the MENA oversample identified by the presence of a MENA category.

Table 22. Reporting of Detailed MENA Groups in Different Category Response Areas by Presence of Distinct MENA Category

|                        |                  |                        | In wh            | ich category           | was the deta     | iled MENA r            | esponse prov     | rided?                 |                  |                        |         |          |
|------------------------|------------------|------------------------|------------------|------------------------|------------------|------------------------|------------------|------------------------|------------------|------------------------|---------|----------|
| Detailed MENA<br>Group | White            |                        |                  |                        | Bla              | ack                    | ME               | CNA                    | Some Ot          | her Race               | Another | category |
|                        | MENA<br>Category | No<br>MENA<br>Category |         |          |
| Lebanese               | 34.0%<br>(2.59)  | 97.7%<br>(0.66)        | 0.3%<br>(0.35)   | 0.0%<br>(N/A)          | 69.0%<br>(2.63)  | N/A                    | 0.4%<br>(0.20)   | 1.9%<br>(0.63)         | 1.1%<br>(0.64)   | 0.5%<br>(0.25)         |         |          |
| Iranian                | 14.7%<br>(1.80)  | 80.7%<br>(2.42)        | 0.0%<br>(0.01)   | 0.0%<br>(0.00)         | 85.0%<br>(1.92)  | N/A                    | 2.1%<br>(0.70)   | 13.8%<br>(2.19)        | 1.0%<br>(0.36)   | 8.3%<br>(1.80)         |         |          |
| Egyptian               | 8.4%<br>(1.76)   | 91.0%<br>(2.04)        | 0.4%<br>(0.33)   | 2.3%<br>(0.71)         | 91.5%<br>(1.77)  | N/A                    | 2.3%<br>(1.10)   | 7.1%<br>(1.99)         | 0.1%<br>(0.10)   | 0.2%<br>(0.19)         |         |          |
| Syrian                 | 28.9%<br>(3.71)  | 91.1%<br>(3.11)        | 0.0%<br>(N/A)    | 0.5%<br>(0.38)         | 71.9%<br>(3.78)  | N/A                    | 0.3%<br>(0.20)   | 9.3%<br>(3.17)         | 0.4%<br>(0.40)   | 0.4%<br>(0.26)         |         |          |

|                         | In which category was the detailed MENA response provided? |                        |                  |                        |                  |                        |                  |                        |                  |                        |  |
|-------------------------|------------------------------------------------------------|------------------------|------------------|------------------------|------------------|------------------------|------------------|------------------------|------------------|------------------------|--|
| Detailed MENA<br>Group  | White                                                      |                        | Black            |                        | MENA             |                        | Some Other Race  |                        | Another category |                        |  |
|                         | MENA<br>Category                                           | No<br>MENA<br>Category | MENA<br>Category | No<br>MENA<br>Category | MENA<br>Category | No<br>MENA<br>Category | MENA<br>Category | No<br>MENA<br>Category | MENA<br>Category | No<br>MENA<br>Category |  |
| Moroccan                | 13.0%<br>(3.56)                                            | 66.7%<br>(6.98)        | 3.3%<br>(1.50)   | 10.7%<br>(3.86)        | 75.2%<br>(4.81)  | N/A                    | 12.8%<br>(3.93)  | 21.6%<br>(6.58)        | 0.6%<br>(0.37)   | 1.4%<br>(1.07)         |  |
| Algerian                | 7.9%<br>(4.50)                                             | 96.6%<br>(3.58)        | 9.1%<br>(9.32)   | 0.0%<br>(N/A)          | 83.8%<br>(9.71)  | N/A                    | 0.1%<br>(0.08)   | 3.6%<br>(3.63)         | 0.0%<br>(N/A)    | 0.0%<br>(N/A)          |  |
| Arab                    | 38.1%<br>(9.19)                                            | 52.8%<br>(5.79)        | 1.3%<br>(1.26)   | 0.9%<br>(0.63)         | 35.4%<br>(8.85)  | N/A                    | 35.3%<br>(10.15) | 38.0%<br>(5.27)        | 6.8%<br>(6.26)   | 12.6%<br>(6.21)        |  |
| Assyrian                | 34.0%<br>(10.08)                                           | 72.9%<br>(6.82)        | 0.0%<br>(N/A)    | 0.1%<br>(0.09)         | 56.4%<br>(9.59)  | N/A                    | 12.7%<br>(5.61)  | 27.7%<br>(6.81)        | 0.1%<br>(0.07)   | 0.1%<br>(0.05)         |  |
| Bahraini                | 0.0%<br>(N/A)                                              | 0.0%<br>(N/A)          | 0.0%<br>(N/A)    | 0.0%<br>(N/A)          | 100.0%<br>(0.00) | N/A                    | 0.0%<br>(N/A)    | 0.0%<br>(N/A)          | 0.0%<br>(N/A)    | 0.0%<br>(N/A)          |  |
| Bedouin <sup>1</sup>    | -                                                          | -                      | -                | -                      | -                | N/A                    | -                | -                      | -                | -                      |  |
| Berber                  | 8.5%<br>(18.53)                                            | 2.2%<br>(10.80)        | 0.0%<br>(N/A)    | 0.0%<br>(N/A)          | 91.5%<br>(18.53) | N/A                    | 0.0%<br>(N/A)    | 97.8%<br>(10.80)       | 0.0%<br>(N/A)    | 0.0%<br>(N/A)          |  |
| Chaldean                | 10.2%<br>(3.84)                                            | 77.7%<br>(9.02)        | 0.0%<br>(N/A)    | 0.0%<br>(N/A)          | 86.8%<br>(4.35)  | N/A                    | 5.7%<br>(2.29)   | 24.8%<br>(9.09)        | 0.1%<br>(0.11)   | 0.0%<br>(N/A)          |  |
| Druze <sup>1</sup>      | -                                                          | -                      | -                | -                      | -                | N/A                    | -                | -                      | -                | -                      |  |
| Emirati                 | 0.0%<br>(N/A)                                              | 12.5%<br>(23.78)       | 0.0%<br>(N/A)    | 26.1%<br>(49.15)       | 6.0%<br>(93.85)  | N/A                    | 0.0%<br>(N/A)    | 61.4%<br>(65.64)       | 94.0%<br>(93.85) | 0.0%<br>(N/A)          |  |
| Iraqi                   | 9.1%<br>(2.69)                                             | 90.5%<br>(4.34)        | 0.0%<br>(N/A)    | 0.0%<br>(N/A)          | 91.2%<br>(2.69)  | N/A                    | 1.6%<br>(1.21)   | 9.3%<br>(4.34)         | 0.1%<br>(0.03)   | 0.3%<br>(0.16)         |  |
| Israeli                 | 49.6%<br>(4.08)                                            | 90.9%<br>(2.97)        | 3.1%<br>(2.29)   | 4.0%<br>(2.42)         | 38.9%<br>(4.41)  | N/A                    | 10.6%<br>(3.39)  | 4.8%<br>(1.74)         | 1.4%<br>(0.86)   | 1.0%<br>(0.69)         |  |
| Jordanian               | 10.0%<br>(5.49)                                            | 94.2%<br>(2.55)        | 0.0%<br>(N/A)    | 1.4%<br>(1.42)         | 94.4%<br>(2.61)  | N/A                    | 1.5%<br>(0.70)   | 3.1%<br>(1.75)         | 0.4%<br>(0.34)   | 2.7%<br>(1.63)         |  |
| Kurdish                 | 7.4%<br>(5.24)                                             | 99.7%<br>(0.37)        | 0.0%<br>(N/A)    | 0.0%<br>(N/A)          | 86.6%<br>(10.21) | N/A                    | 1.1%<br>(0.87)   | 0.3%<br>(0.37)         | 8.1%<br>(8.69)   | 0.0%<br>(N/A)          |  |
| Kuwaiti                 | 3.3%<br>(3.54)                                             | 44.7%<br>(58.42)       | 0.0%<br>(N/A)    | 0.0%<br>(N/A)          | 96.7%<br>(3.54)  | N/A                    | 0.0%<br>(N/A)    | 55.3%<br>(58.42)       | 0.0%<br>(N/A)    | 0.0%<br>(N/A)          |  |
| Libyan                  | 10.9%<br>(11.83)                                           | 84.7%<br>(16.55)       | 0.6%<br>(0.70)   | 14.9%<br>(16.53)       | 99.4%<br>(0.70)  | N/A                    | 0.0%<br>(N/A)    | 0.4%<br>(0.51)         | 0.0%<br>(N/A)    | 4.8%<br>(5.32)         |  |
| Middle Eastern          | 60.2%<br>(8.38)                                            | 46.2%<br>(7.20)        | 0.0%<br>(N/A)    | 0.0%<br>(N/A)          | 25.8%<br>(8.52)  | N/A                    | 13.6%<br>(3.98)  | 52.3%<br>(7.07)        | 1.5%<br>(1.43)   | 2.6%<br>(1.32)         |  |
| North African           | 35.3%<br>(15.33)                                           | 51.2%<br>(17.54)       | 1.6%<br>(1.78)   | 13.4%<br>(9.03)        | 31.4%<br>(17.45) | N/A                    | 31.7%<br>(20.43) | 37.0%<br>(19.37)       | 0.0%<br>(N/A)    | 0.0%<br>(N/A)          |  |
| Omani                   | 0.0%<br>(N/A)                                              | -                      | 0.0%<br>(N/A)    | -                      | 100.0%<br>(0.00) | N/A                    | 0.0%<br>(N/A)    | -                      | 0.0%<br>(N/A)    | -                      |  |
| Other Middle<br>Eastern | 0.0%<br>(N/A)                                              | 29.4%<br>(71.38)       | 0.0%<br>(N/A)    | 0.0%<br>(N/A)          | 100.0%<br>(0.00) | N/A                    | 0.0%<br>(N/A)    | 0.2%<br>(0.91)         | 0.0%<br>(N/A)    | 70.4%<br>(72.23)       |  |

|                                | In which category was the detailed MENA response provided? |                        |                  |                        |                  |                        |                  |                        |                  |                        |
|--------------------------------|------------------------------------------------------------|------------------------|------------------|------------------------|------------------|------------------------|------------------|------------------------|------------------|------------------------|
| Detailed MENA<br>Group         | White                                                      |                        | Black            |                        | MENA             |                        | Some Other Race  |                        | Another category |                        |
|                                | MENA<br>Category                                           | No<br>MENA<br>Category | MENA<br>Category | No<br>MENA<br>Category | MENA<br>Category | No<br>MENA<br>Category | MENA<br>Category | No<br>MENA<br>Category | MENA<br>Category | No<br>MENA<br>Category |
| Palestinian                    | 8.7%<br>(4.42)                                             | 96.5%<br>(1.23)        | 0.0%<br>(N/A)    | 0.0%<br>(N/A)          | 90.2%<br>(4.42)  | N/A                    | 1.5%<br>(0.86)   | 3.5%<br>(1.37)         | 0.9%<br>(0.60)   | 1.1%<br>(0.56)         |
| Qatari <sup>1</sup>            | -                                                          | 1                      | -                | -                      | -                | N/A                    | -                | -                      | -                | 1                      |
| Saudi Arabian                  | 0.8%<br>(0.86)                                             | 70.6%<br>(12.84)       | 0.0%<br>(N/A)    | 0.0%<br>(N/A)          | 99.1%<br>(0.87)  | N/A                    | 0.0%<br>(N/A)    | 23.4%<br>(11.92)       | 0.1%<br>(0.06)   | 6.0%<br>(3.22)         |
| Syriac                         | 0.0%<br>(N/A)                                              | 100.0%<br>(0.00)       | 0.0%<br>(N/A)    | 0.0%<br>(N/A)          | 87.0%<br>(87.76) | N/A                    | 13.0%<br>(87.76) | 0.0%<br>(N/A)          | 0.0%<br>(N/A)    | 0.0%<br>(N/A)          |
| Western Saharan <sup>1</sup>   | -                                                          | -                      | -                | -                      | -                | N/A                    | -                | -                      | -                | -                      |
| Tunisian                       | 39.5%<br>(14.24)                                           | 54.4%<br>(30.03)       | 0.0%<br>(N/A)    | 0.0%<br>(N/A)          | 70.2%<br>(13.87) | N/A                    | 8.3%<br>(7.67)   | 45.6%<br>(30.03)       | 0.0%<br>(N/A)    | 0.0%<br>(N/A)          |
| Yemeni                         | 0.2%<br>(0.20)                                             | 84.6%<br>(12.57)       | 0.0%<br>(N/A)    | 0.2%<br>(0.16)         | 99.0%<br>(0.61)  | N/A                    | 0.6%<br>(0.53)   | 15.2%<br>(12.58)       | 0.2%<br>(0.16)   | 0.0%<br>(N/A)          |
| Afghan <sup>2</sup>            | 18.9%<br>(5.88)                                            | 32.5%<br>(8.65)        | 0.0%<br>(N/A)    | 0.1%<br>(0.13)         | 30.0%<br>(6.88)  | N/A                    | 35.1%<br>(8.14)  | 26.8%<br>(7.69)        | 28.5%<br>(7.14)  | 42.9%<br>(9.51)        |
| Armenian <sup>2</sup>          | 79.0%<br>(1.87)                                            | 90.8%<br>(1.71)        | 0.0%<br>(N/A)    | 0.0%<br>(0.01)         | 12.6%<br>(1.58)  | N/A                    | 9.3%<br>(1.13)   | 9.6%<br>(1.72)         | 0.5%<br>(0.30)   | 0.3%<br>(0.14)         |
| Azerbaijani <sup>2</sup>       | 82.9%<br>(13.82)                                           | 69.9%<br>(35.80)       | 0.0%<br>(N/A)    | 0.0%<br>(N/A)          | 9.7%<br>(7.96)   | N/A                    | 13.1%<br>(13.19) | 30.1%<br>(35.80)       | 0.0%<br>(N/A)    | 0.0%<br>(N/A)          |
| Cypriot <sup>2</sup>           | 70.6%<br>(30.57)                                           | 99.7%<br>(0.30)        | 0.0%<br>(N/A)    | 0.0%<br>(N/A)          | 0.0%<br>(N/A)    | N/A                    | 29.4%<br>(30.57) | 0.3%<br>(0.30)         | 0.0%<br>(N/A)    | 0.0%<br>(N/A)          |
| Djiboutian <sup>2</sup>        | 0.0%<br>(N/A)                                              | 0.0%<br>(N/A)          | 100.0%<br>(0.00) | 100.0%<br>(0.00)       | 0.0%<br>(N/A)    | N/A                    | 0.0%<br>(N/A)    | 0.0%<br>(N/A)          | 0.0%<br>(N/A)    | 0.0%<br>(N/A)          |
| Georgian CIS <sup>2</sup>      | 86.6%<br>(14.23)                                           | 100.0%<br>(0.00)       | 0.0%<br>(N/A)    | 0.0%<br>(N/A)          | 13.4%<br>(14.23) | N/A                    | 0.0%<br>(N/A)    | 0.0%<br>(N/A)          | 0.0%<br>(N/A)    | 0.0%<br>(N/A)          |
| Mauritanian <sup>2</sup>       | 1.1%<br>(1.27)                                             | 1.4%<br>(2.18)         | 35.0%<br>(29.31) | 80.3%<br>(26.89)       | 2.0%<br>(2.47)   | N/A                    | 53.7%<br>(31.13) | 17.7%<br>(25.52)       | 8.2%<br>(9.67)   | 0.6%<br>(0.91)         |
| Somali <sup>2</sup>            | 0.1%<br>(0.06)                                             | 0.0%<br>(N/A)          | 94.2%<br>(4.81)  | 96.2%<br>(3.64)        | 0.0%<br>(N/A)    | N/A                    | 4.8%<br>(4.73)   | 5.5%<br>(3.89)         | 0.9%<br>(0.94)   | 0.0%<br>(N/A)          |
| South Sudanese <sup>2</sup>    | 0.0%<br>(N/A)                                              | 0.0%<br>(N/A)          | 100.0%<br>(0.00) | 100.0%<br>(0.00)       | 0.0%<br>(N/A)    | N/A                    | 0.0%<br>(N/A)    | 0.0%<br>(N/A)          | 0.0%<br>(N/A)    | 0.0%<br>(N/A)          |
| Sudanese <sup>2</sup>          | 0.1%<br>(0.09)                                             | 0.2%<br>(0.17)         | 87.2%<br>(7.58)  | 98.4%<br>(1.09)        | 8.0%<br>(6.70)   | N/A                    | 4.7%<br>(3.90)   | 1.4%<br>(1.09)         | 0.0%<br>(N/A)    | 0.0%<br>(N/A)          |
| Turkish <sup>2</sup>           | 74.1%<br>(4.16)                                            | 93.0%<br>(1.95)        | 0.2%<br>(0.19)   | 0.2%<br>(0.20)         | 16.2%<br>(3.53)  | N/A                    | 9.6%<br>(2.50)   | 5.4%<br>(1.81)         | 3.6%<br>(1.93)   | 2.4%<br>(1.20)         |
| Turkish Cypriot <sup>1,2</sup> | -                                                          | -                      | -                | -                      | -                | N/A                    | -                | -                      | -                | -                      |

Source: 2015 National Content Test data. Note: Estimates are weighted with standard errors in parentheses. Estimates in red have a cell count of 10 or fewer.

No MENA Category With MENA Category Lebanese Iranian Egyptian **Syrian** Moroccan Algerian Israeli Iragi **Tunisian** 100 20 20 100 Black SOR Another Category MENA White

Figure 19. Detailed Reporting for Selected Groups in the MENA Working Classification by Presence of MENA Category Percent Alone or in Combination

Source: 2015 National Content Test data.

Figure 19 graphically shows selected groups in the MENA working classification and their reporting patterns, while results for all groups in the working classification are shown in Table 22. The groups shown in this figure were used as detailed checkboxes and/or examples on the questionnaire designs. The colors shown in Figure 20 again represent the major reporting categories shown and described in Figure 19. On the left side of the graphic, the categories depicted are White (shown in pink), Black (shown in blue), SOR (shown in green), and Another Category (i.e., Hispanic, Asian, AIAN, and NHPI) (shown in pink), Black (shown in blue), SOR (shown in green), and Another Category (i.e., Hispanic, Asian, AIAN, and NHPI) (shown in green), and Another Category (i.e., Hispanic, Asian, AIAN, and NHPI) (shown in greey).

With few exceptions, groups in the MENA classification identified as MENA when given the opportunity to do so more frequently than they used other major categories. When no MENA category was available, all of the groups in the MENA working classification reported in the White category at high percentages. For example, when no MENA category was present, Jordanians reported their origins 94.2 percent of the time in the White category; however, when a MENA category was included, Jordanians reported their origin in the MENA category 94.4 percent of the time. Some MENA respondents still reported in the White category when a distinct MENA category was included. Such is the case for Lebanese, where 34.0 percent reported in the White even when a MENA category was available. However, these respondents may be reporting in the MENA and White categories.

When no MENA category was available, Egyptians, Iraqis, Jordanians, Libyans, Palestinians, Saudi Arabians, and Yemenis most frequently reported their detailed origins in the White category. When a distinct MENA category was included, over 90 percent of people reporting in each of these groups

<sup>&</sup>lt;sup>1</sup>Not enough observations to estimate variance.

<sup>&</sup>lt;sup>2</sup>Detailed MENA group in oversample and not working definition

reported their detailed origins in the MENA category and reporting in the White category was reduced to 10 percent or less for each of these groups.

When a distinct MENA category was included, the examples of Lebanese and Egyptian were moved from the White category to the MENA category. There was a significant decrease in the reporting of Lebanese and Egyptian in the White category when a distinct MENA category was present. Reporting in the White category for Lebanese respondents was reduced from 97.7 percent to 34.0 percent from 91.0 percent to 8.4 percent for Egyptian respondents. The majority of Lebanese (69.0 percent) and Egyptian (91.5 percent) respondents reported their detailed origins in the MENA category. For the other detailed MENA groups provided as examples or checkboxes for the MENA category (Iranian, Syrian, Moroccan and Algerian), there was also a significant decrease in the reporting of these detailed groups in the White category when a distinct MENA category was present. There were also significant decreases in the reporting of Iraqis, Jordanians, and Palestinians in the White category, when a MENA category was present.

There was a significant decrease in the reporting of Israelis in the White category when no MENA category was included. About half of Israelis reported their detailed origin in the White category even when a MENA category was present.

When a MENA category was included, reporting in the White category for Assyrians significantly decreased from 72.9 percent to 34.0 percent compared with when no MENA category was included. Reporting for Chaldeans also significantly decreased in the White category from 77.7 percent when no MENA category was included compared with 10.2 percent when a MENA category was included.

No MENA Category With MENA Category Afghan Armenian Azerbaijani Cypriot **Georgian CIS** Somali Sudanese Turkish 100 40 20 20 80 100 MENA Black SOR White **Another Category** 

Figure 20. Detailed Reporting for Selected Groups Not in the MENA Working Classification by Presence of MENA Category Percent Alone or in Combination

Source: 2015 National Content Test data.

None of the groups in the MENA oversample identified as MENA at high percentages when a distinct MENA category was available. The groups in the oversample generally responded in the same major category (e.g., White, Black, SOR, etc.) when no MENA category was included as they did when a

distinct MENA category was included. Figure 20 shows a graphical presentation of how selected groups in the MENA oversample reported by the presence of a MENA category, while the full results are shown in Table 22.

The groups in this figure represent some of the largest groups in the MENA oversample. We are not able to include all groups in the MENA oversample in this figure because some of the data for each detailed group reported in each major category is too sparse. There was not a significant difference in the reporting of Afghan, Azerbaijani, Cypriot, or Georgian CIS in the White category, based on the presence of a distinct MENA Category. There was, however, a significant decrease in the reporting of Armenian and Turkish in the White category when a distinct MENA category was present.

The colors shown in Figure 20 represent the major reporting categories shown, as previously described for Figure 19. Respondents who reported their detailed origins as Somali, South Sudanese, or Sudanese most frequently identified as Black. There was not a significant difference in the reporting of Somali or Sudanese in the Black category based on the presence of a distinct MENA category. Recall that Somali was used as a detailed checkbox or example in the Black category in all questionnaire designs, which may have affected respondents' reporting.

In the next set of tables, we examine consistency between race/ethnicity reporting to assess whether including a MENA response category increases the accuracy with which respondents report their race or ethnicity. We will look at consistency in multiple ways. Recall that consistency is determined by taking responses provided in the reinterview and computing the percentage that provided the same response category in the self-response survey.

We first examine the self-response reporting patterns of people who identified as MENA in the reinterview to determine which approach (MENA or No MENA) yields a more consistent overall race/ethnicity distribution for respondents of Middle Eastern or North African heritage who report as White and/or MENA. The first column of Table 23 indicates how respondents identified in the initial survey, which is then crossed by the treatment (No MENA vs. MENA category) in the initial survey.

Table 23. Reporting Patterns of the MENA Reinterview Population by Presence of MENA Category

|                                            | MENA<br>Category | No<br>MENA<br>Category |
|--------------------------------------------|------------------|------------------------|
| Identified as MENA Only                    | 33.9%<br>(4.92)  | 6.6%<br>(2.63)         |
| Identified as MENA <i>AND</i><br>White     | 24.7%<br>(4.10)  | 60.0%<br>(4.90)        |
| Identified as MENA AND<br>Another Group(s) | 6.7%<br>(1.91)   | 7.8%<br>(2.68)         |
| Did Not Identify as MENA                   | 33.5%<br>(5.24)  | 25.6%<br>(3.81)        |
| Missing/Invalid                            | 1.2%<br>(0.80)   | 0.1%<br>(0.07)         |

Source: 2015 National Content Test data. Note: Estimates are weighted with standard errors in parentheses. Estimates in red have a cell count of 10 or fewer.

The results in Table 23 show that the percentage of MENA reinterview respondents identifying as MENA alone in the initial survey was significantly higher (33.9 percent) when a distinct MENA category was present compared with when no MENA category was available (6.6 percent). Internet and paper

respondents were able to identify as MENA alone when there was no MENA category by marking the SOR checkbox and entering a detailed MENA origin in the write-in line. For paper respondents, it was also possible to identify as MENA alone by writing a detailed MENA response on any write-in line and not checking any checkboxes.

The percentage of MENA respondents identifying as MENA and White in the initial survey was significantly lower (24.7 percent) when a distinct MENA category was present compared with when a MENA category was included (60.0 percent). Recall that when no MENA category was included, the MENA examples of Lebanese and Egyptian were included with the White category, and when a distinct MENA category was available, the examples of Lebanese and Egyptian were replaced with the European examples of Polish and French. Additionally, in all treatments, Somali was used as a detailed checkbox or example in the Black category. These treatments and designs may have affected the reporting patterns of MENA respondents. These data are graphically displayed in Figure 21. Note that the missing bars for the Missing/Invalid category are because of the small number of respondents in these categories.

80 Number of People who are MENA in the Reinterview 60 50 30 20 10 0 Identified as MENA ONLY Identified as MENA AND White Identified as MENA AND Did NOT identify as MENA Missing/Invalid another group(s) Question with Distinct MENA Category Question with NO MENA Category

Figure 21. Self-Response Reporting Patterns of MENA Reinterview Population by Presence of MENA Category

Source: 2015 National Content Test data.

Note: Data for the Missing/Invalid category are not visible because of small percentages. 95% confidence intervals are depicted by the vertical black lines at the top of each bar.

Next, we examine how respondents' reported their race/ethnicity in the initial self-response survey compared to their responses in the reinterview for the two treatments (MENA vs. No MENA). Table 24 is broken into two sections; the top section looks at the responses when the initial survey included a distinct MENA category, and the bottom section looks at the responses when the initial survey did *not* include a distinct MENA category. In this table, the columns represent the race/ethnicity from the reinterview, and the rows represent the race/ethnicity from the initial survey. The cell values are represented as percentages of the reinterview population. For example, of all reinterview respondents that identified as MENA alone in the reinterview, 10.7 percent identified as Multiple race/ethnicity groups in the initial survey, when a MENA category was included.

Table 24. Self-Response Compared to Reinterview Race/Ethnicity Group Distribution by Presence of Distinct MENA Category

| Question Design with | Distinct MENA Category |
|----------------------|------------------------|
|                      | Dointorviou            |

|               |        |          |        |        | Rein   | terview |         |         |          |
|---------------|--------|----------|--------|--------|--------|---------|---------|---------|----------|
| Self-Response | White  | Hispanic | Black  | Asian  | AIAN   | MENA    | NHPI    | SOR     | Multiple |
| XX/la:4 a     | 94.9%  | 0.3%     | 0.0%   | 0.1%   | 5.2%   | 2.9%    | 0.0%    | 16.3%   | 16.9%    |
| White         | (0.28) | (0.14)   | (N/A)  | (0.11) | (3.85) | (2.88)  | (N/A)   | (12.89) | (0.99)   |
| IIi           | 0.0%   | 72.1%    | 0.1%   | 0.0%   | 0.0%   | 0.0%    | 0.0%    | 0.0%    | 16.3%    |
| Hispanic      | (0.02) | (1.80)   | (0.07) | (N/A)  | (N/A)  | (N/A)   | (N/A)   | (N/A)   | (0.95)   |
| Dlook         | 0.0%   | 0.1%     | 95.8%  | 0.3%   | 0.0%   | 0.0%    | 0.0%    | 8.6%    | 3.3%     |
| Black         | (0.00) | (0.06)   | (0.63) | (0.18) | (N/A)  | (N/A)   | (N/A)   | (5.99)  | (0.39)   |
| Agion         | 0.0%   | 0.0%     | 0.1%   | 96.3%  | 0.0%   | 12.6%   | 30.8%   | 20.7%   | 2.0%     |
| Asian         | (0.03) | (N/A)    | (0.06) | (0.57) | (N/A)  | (12.15) | (16.91) | (9.65)  | (0.32)   |
| ATANI         | 0.0%   | 0.0%     | 0.0%   | 0.1%   | 74.8%  | 0.0%    | 0.0%    | 0.0%    | 1.4%     |
| AIAN          | (0.01) | (N/A)    | (N/A)  | (0.06) | (7.64) | (N/A)   | (N/A)   | (N/A)   | (0.21)   |
| MIENIA        | 0.0%   | 0.0%     | 0.0%   | 0.0%   | 0.0%   | 70.4%   | 0.0%    | 0.0%    | 1.5%     |
| MENA          | (0.03) | (N/A)    | (0.00) | (N/A)  | (N/A)  | (11.71) | (N/A)   | (N/A)   | (0.29)   |
| NHPI          | 0.0%   | 0.0%     | 0.0%   | 0.0%   | 0.0%   | 0.0%    | 62.6%   | 0.0%    | 0.1%     |
| NHPI          | (0.00) | (N/A)    | (N/A)  | (N/A)  | (N/A)  | (N/A)   | (16.29) | (N/A)   | (0.06)   |
| COD           | 0.0%   | 0.2%     | 0.0%   | 0.3%   | 5.0%   | 0.0%    | 0.0%    | 15.8%   | 0.1%     |
| SOR           | (0.01) | (0.12)   | (0.02) | (0.16) | (5.11) | (0.04)  | (N/A)   | (8.33)  | (0.05)   |
| M14:1         | 4.4%   | 25.9%    | 3.2%   | 2.7%   | 14.5%  | 10.7%   | 6.6%    | 32.7%   | 57.9%    |
| Multiple      | (0.25) | (1.78)   | (0.49) | (0.54) | (5.11) | (6.31)  | (4.03)  | (16.35) | (1.29)   |
| Missing       | 0.4%   | 0.9%     | 0.6%   | 0.2%   | 0.4%   | 0.7%    | 0.0%    | 0.0%    | 0.2%     |
| Missing       | (0.09) | (0.43)   | (0.26) | (0.15) | (0.39) | (0.70)  | (N/A)   | (N/A)   | (0.10)   |
| T             | 0.1%   | 0.5%     | 0.1%   | 0.0%   | 0.0%   | 2.5%    | 0.0%    | 6.0%    | 0.3%     |
| Invalid       | (0.02) | (0.29)   | (0.14) | (0.00) | (0.03) | (2.46)  | (N/A)   | (4.61)  | (0.09)   |

**Question Design with NO MENA Category** 

|               | Reinterview |          |        |        |        |         |         |         |          |  |
|---------------|-------------|----------|--------|--------|--------|---------|---------|---------|----------|--|
| Self-Response | White       | Hispanic | Black  | Asian  | AIAN   | MENA    | NHPI    | SOR     | Multiple |  |
| VV/L:4 a      | 95.4%       | 0.6%     | 0.0%   | 0.0%   | 0.7%   | 13.4%   | 0.0%    | 8.1%    | 16.1%    |  |
| White         | (0.24)      | (0.33)   | (N/A)  | (0.00) | (0.59) | (7.43)  | (N/A)   | (6.21)  | (0.94)   |  |
| TT:           | 0.1%        | 72.0%    | 0.1%   | 0.0%   | 0.6%   | 0.0%    | 0.0%    | 0.0%    | 16.6%    |  |
| Hispanic      | (0.05)      | (1.66)   | (0.07) | (N/A)  | (0.58) | (N/A)   | (N/A)   | (N/A)   | (0.88)   |  |
| Dlask         | 0.0%        | 0.0%     | 96.9%  | 0.1%   | 0.6%   | 0.0%    | 0.0%    | 9.1%    | 3.4%     |  |
| Black         | (0.00)      | (0.03)   | (0.50) | (0.06) | (0.63) | (N/A)   | (N/A)   | (5.66)  | (0.50)   |  |
| Asian         | 0.0%        | 0.0%     | 0.0%   | 97.3%  | 0.0%   | 0.4%    | 22.4%   | 16.3%   | 1.1%     |  |
| Asian         | (0.02)      | (0.03)   | (N/A)  | (0.64) | (N/A)  | (0.36)  | (12.07) | (9.83)  | (0.19)   |  |
| AIAN          | 0.0%        | 0.0%     | 0.0%   | 0.0%   | 90.3%  | 0.0%    | 0.0%    | 0.0%    | 1.5%     |  |
| AIAN          | (0.01)      | (N/A)    | (N/A)  | (0.02) | (3.75) | (N/A)   | (N/A)   | (N/A)   | (0.35)   |  |
| MENA          | 0.0%        | 0.0%     | 0.0%   | 0.0%   | 0.0%   | 16.1%   | 0.0%    | 0.0%    | 0.2%     |  |
| MENA          | (0.03)      | (N/A)    | (N/A)  | (N/A)  | (N/A)  | (6.69)  | (N/A)   | (N/A)   | (0.17)   |  |
| NHPI          | 0.0%        | 0.0%     | 0.0%   | 0.4%   | 0.0%   | 0.0%    | 31.7%   | 0.2%    | 0.1%     |  |
| MIII          | (N/A)       | (N/A)    | (N/A)  | (0.36) | (N/A)  | (N/A)   | (13.96) | (0.23)  | (0.05)   |  |
| SOR           | 0.0%        | 0.8%     | 0.1%   | 0.0%   | 0.1%   | 3.4%    | 0.0%    | 28.6%   | 0.2%     |  |
| SUK           | (0.00)      | (0.37)   | (0.06) | (N/A)  | (0.13) | (3.54)  | (N/A)   | (17.33) | (0.06)   |  |
| Multiple      | 3.9%        | 25.9%    | 1.8%   | 2.2%   | 6.2%   | 66.7%   | 45.0%   | 33.8%   | 60.2%    |  |
| Munipie       | (0.24)      | (1.62)   | (0.31) | (0.48) | (2.59) | (11.27) | (14.37) | (13.52) | (1.11)   |  |
| Missing       | 0.3%        | 0.3%     | 0.9%   | 0.0%   | 1.0%   | 0.0%    | 0.0%    | 3.8%    | 0.1%     |  |
| wiissing      | (0.08)      | (0.15)   | (0.34) | (N/A)  | (0.99) | (N/A)   | (N/A)   | (3.98)  | (0.07)   |  |
| Invalid       | 0.2%        | 0.2%     | 0.2%   | 0.0%   | 0.6%   | 0.0%    | 0.9%    | 0.1%    | 0.5%     |  |
| invallu       | (0.04)      | (0.18)   | (0.12) | (N/A)  | (0.60) | (N/A)   | (0.90)  | (0.13)  | (0.21)   |  |

Source: 2015 National Content Test data. Note: Estimates are weighted with standard errors in parentheses. Estimates in red have a cell count of 10 or fewer.

There was a significant increase in the consistency of reporting of MENA alone from 16.1 percent when no MENA category was included to 70.4 percent when there was a distinct MENA category. Among those who identified as MENA alone in the reinterview, there was also significantly higher multiple reporting when no MENA category was included compared to when a MENA category was included. These multiple responses are primarily comprised of respondents who reported they are MENA *and* White, as can be seen in Table 23.

It appears that when no MENA category is available, many MENA respondents have a difficult time reporting that they are MENA alone. Still, about one quarter of MENA respondents identified as MENA and White when a MENA category was available. More research should be done to determine if specific MENA groups are more inclined to mark both categories, if there are differences in reporting by age, or if something else is causing some MENA respondents to identify as both MENA and White.

Even when a MENA category is available, about one third of MENA respondents do not consistently use the MENA category. This may be because this is a new category and respondents are unfamiliar with the terminology "Middle Eastern or North African" as a self-identity. This could also be because of the small sample size of the MENA population or that members of this group are more likely to be multiethnic and may report they are MENA at one point in time and may report, for example that they are White or Asian at another point in time.

Next we examine the overall level of multiple-responses between the initial survey and reinterview, for both treatments. We will examine whether MENA respondents also identify with another group(s) (e.g., White, Black, Asian, etc.) or only report as MENA.

Table 25. Consistency Between Self-Response and Reinterview for MENA Groups by Presence of Distinct MENA Category

|                                         | MENA<br>alone | White<br>and<br>MENA | MENA and another group(s) |
|-----------------------------------------|---------------|----------------------|---------------------------|
| Question with<br>Distinct MENA Category | 70.4% (11.71) | 39.7% (6.60)         | 22.8% (7.90)              |
| Question<br>with NO MENA Category       | 16.1% (6.69)  | 76.2% (5.30)         | 25.7% (10.48)             |

Source: 2015 National Content Test data. Note: Estimates are weighted with standard errors in parentheses.

In Table 25, we see that for respondents who identified as MENA alone in reinterview, consistency was significantly higher at 70.4 percent when a distinct MENA category was present compared with 16.1 percent when no MENA category was available. For respondents who identified as MENA *and* White in reinterview, consistency was significantly lower when a distinct MENA category was present. For respondents who identified as MENA *and* another group(s) (e.g., Black, Asian, etc.) in reinterview, there was not a significant difference in consistency of reporting between self-response and reinterview, based on the presence of a distinct MENA category.

Next, Table 26 is used to evaluate the consistency of MENA detailed reporting in the initial survey compared with MENA detailed reporting in the reinterview by the presence of a MENA category. Examining the two formats, we determine how the larger Middle Eastern and North African groups in the United States. that were employed as example/checkbox groups in the question designs were reported. When no distinct MENA category was included, the examples/checkboxes of Lebanese and Egyptian

were included in the White category; when a MENA category was included, the examples/checkboxes Lebanese, Iranian, Egyptian, Syrian, Moroccan, and Algerian were included. Additionally, we examined how smaller detailed MENA groups were reported in comparison to the larger detailed MENA groups. The category "Other Detailed MENA" is an aggregate of the smaller detailed MENA responses, including groups such as Israeli, Iraqi, Tunisian, etc.

Table 26. Self-Response Compared to Reinterview for Detailed MENA Groups by Presence of Distinct MENA Category

|                     | Question | n Design wi | th Distinct M | IENA Cate | egory    |          |                           |  |  |
|---------------------|----------|-------------|---------------|-----------|----------|----------|---------------------------|--|--|
|                     |          | Reinterview |               |           |          |          |                           |  |  |
| Self-Response       | Lebanese | Iranian     | Egyptian      | Syrian    | Moroccan | Algerian | Other<br>Detailed<br>MENA |  |  |
| Lebanese            | 78.9%    | 0.0%        | 0.0%          | 6.0%      | 0.0%     | 0.0%     | 0.1%                      |  |  |
| Lebanese            | (14.26)  | (N/A)       | (N/A)         | (6.95)    | (N/A)    | (N/A)    | (0.08)                    |  |  |
| Iranian             | 0.0%     | 86.9%       | 0.0%          | 0.0%      | 0.0%     | 0.0%     | 1.1%                      |  |  |
| n aman              | (N/A)    | (5.11)      | (N/A)         | (N/A)     | (N/A)    | (N/A)    | (1.09)                    |  |  |
| Egyption            | 0.0%     | 0.0%        | 63.4%         | 0.0%      | 0.0%     | 0.0%     | 0.0%                      |  |  |
| Egyptian            | (N/A)    | (N/A)       | (12.37)       | (N/A)     | (N/A)    | (N/A)    | (N/A)                     |  |  |
| Cion                | 0.1%     | 0.0%        | 0.0%          | 90.8%     | 0.0%     | 0.0%     | 0.0%                      |  |  |
| Syrian              | (0.12)   | (N/A)       | (N/A)         | (8.20)    | (N/A)    | (N/A)    | (N/A)                     |  |  |
| Managan             | 0.0%     | 0.0%        | 0.0%          | 0.0%      | 74.1%    | 0.0%     | 0.2%                      |  |  |
| Moroccan            | (N/A)    | (N/A)       | (N/A)         | (N/A)     | (22.10)  | (N/A)    | (0.15)                    |  |  |
| Alasmism            | 0.0%     | 0.0%        | 0.0%          | 0.0%      | 0.0%     | 100.0%   | 0.1%                      |  |  |
| Algerian            | (N/A)    | (N/A)       | (N/A)         | (N/A)     | (N/A)    | (0.00)   | (0.10)                    |  |  |
| Other Detailed MENA | 0.0%     | 4.8%        | 0.0%          | 1.0%      | 0.0%     | 0.0%     | 40.0%                     |  |  |
| Other Detailed WENA | (N/A)    | (3.28)      | (N/A)         | (1.21)    | (N/A)    | (N/A)    | (9.54)                    |  |  |

**Ouestion Design with No MENA Category** 

|                     |          |         | With 110 ML | Reinterview |          |          |                           |
|---------------------|----------|---------|-------------|-------------|----------|----------|---------------------------|
| Self-Response       | Lebanese | Iranian | Egyptian    | Syrian      | Moroccan | Algerian | Other<br>Detailed<br>MENA |
| Lebanese            | 76.7%    | 0.0%    | 0.0%        | 0.2%        | 0.0%     | 0.0%     | 0.4%                      |
|                     | (9.49)   | (N/A)   | (N/A)       | (0.28)      | (N/A)    | (N/A)    | (0.31)                    |
| Iranian             | 0.0%     | 78.3%   | 0.0%        | 0.0%        | 5.7%     | 0.0%     | 3.9%                      |
|                     | (N/A)    | (7.86)  | (N/A)       | (N/A)       | (9.42)   | (N/A)    | (4.00)                    |
| Egyptian            | 0.0%     | 0.0%    | 100.0%      | 0.0%        | 0.0%     | 0.0%     | 0.0%                      |
|                     | (N/A)    | (N/A)   | (0.00)      | (N/A)       | (N/A)    | (N/A)    | (N/A)                     |
| Syrian              | 4.2%     | 0.0%    | 0.0%        | 63.5%       | 0.0%     | 0.0%     | 0.0%                      |
|                     | (4.69)   | (N/A)   | (N/A)       | (30.44)     | (N/A)    | (N/A)    | (N/A)                     |
| Moroccan            | 0.0%     | 0.0%    | 0.0%        | 0.0%        | 67.2%    | 0.0%     | 1.1%                      |
|                     | (N/A)    | (N/A)   | (N/A)       | (N/A)       | (12.10)  | (N/A)    | (1.12)                    |
| Algerian            | 0.0%     | 0.0%    | 0.0%        | 0.0%        | 0.0%     | 84.4%    | 0.0%                      |
|                     | (N/A)    | (N/A)   | (N/A)       | (N/A)       | (N/A)    | (84.95)  | (N/A)                     |
| Other Detailed MENA | 0.2%     | 0.7%    | 0.0%        | 0.6%        | 0.9%     | 15.6%    | 51.7%                     |
|                     | (0.22)   | (0.53)  | (N/A)       | (0.70)      | (1.41)   | (84.95)  | (8.96)                    |

Source: 2015 National Content Test data. Note: Estimates are weighted with standard errors in parentheses. Estimates in red have a cell count of 10 or fewer.

Those who identified as Egyptian in reinterview and responded to the self-response survey with no MENA category had a significantly higher consistency between reinterview and self-response than those who had a MENA category on the self-response survey. There were no significant differences in the consistency of reporting for any other MENA detailed groups.

## 5.2.1 Summary of Findings

- The inclusion of a MENA category significantly decreased the overall percentage of respondents reporting as White or SOR and significantly increased the percentage of respondents reporting as Black or Hispanic.
- The inclusion of a MENA category did not affect the item nonresponse rate.
- When no MENA category was available, people who identified as MENA predominantly reported in the White category, but when a MENA category was included, people who identified as MENA predominantly reported in the MENA category.
- The inclusion of a MENA category significantly decreased the reporting of detailed MENA responses, such as Egyptian, Syrian, Moroccan, etc., in the White, Black, SOR, and other categories.
- The Census Bureau's 2015 NCT working classification of MENA included 19 nationalities, 11 ethnicities, and other panethnic and geographic terms. The groups in the working classification of MENA identified as MENA when the category was available. When no MENA category was available, most of these groups identified with the White or SOR categories.
- The 2015 NCT also examined how groups *not* in the MENA working classification but who may identify as MENA reported. The majority of detailed responses from these groups identified in the White or Black categories, even when a MENA category was present on the questionnaire.
- The inclusion of a MENA category helps MENA respondents to more accurately report their MENA identities. When no MENA category was available, MENA respondents were less likely to report as only MENA and instead reported their MENA identity within the White category. When a MENA category was included, MENA respondents were more likely to report as only MENA and less likely to report as MENA within the White category.

Based on the analysis of the 2015 NCT data, the use of a distinct Middle Eastern on North African category appears to produce more accurate data for respondents who identify as MENA. Additionally, it appears that, overall, the Census Bureau's working classification of MENA worked well to identify groups that self-identify as Middle Eastern or North African. The results of this research indicate that it is optimal to use a dedicated "Middle Eastern or North African" response category. Under the current OMB Standards on Race and Ethnicity, MENA responses are aggregated to the White category. OMB is currently conducting a review of these standards, and it will ultimately be OMB's decision as to whether or not MENA will become a new minimum reporting category that is distinct from the White category.

# 5.3 Results by Instruction and Terminology

All tables discussed in this section are subset to respondents who completed the 2015 NCT on the Internet. Unlike the paper questionnaires, all 36 possible combinations for forms were available on the Internet. The overall, TQA, and paper versions of each table in this section, as well as other instruction and terminology tables listed in the 2015 National Content Test Study Plan for Race and Ethnicity but not in this section, are located in Appendix J.

The first set of tables, Table 27 and Table 28, use the self-response data to investigate the effect of the six possible combinations of instructions and terminology on the reporting of major OMB categories. The major OMB categories, reported as alone or in combination groups, in Table 27 are separated into six combinations of the three terminology wordings and the two instruction types. To determine whether any instruction and terminology combination has an effect on the reporting of major OMB categories, each

alone or in combination group was tested across the different versions of instructions with the same terminology version, as well as across the different versions of terminology with the same instruction version.

Table 27. Race/Ethnicity Distribution by Instructions and Terminology on Internet

| Alone or In Combination<br>Groups | Race/Ori       | gin Terms      | Race/Ethni   | icity Terms    | No Terms<br>("Categories") |                |  |
|-----------------------------------|----------------|----------------|--------------|----------------|----------------------------|----------------|--|
|                                   | Old            | New            | Old          | New            | Old                        | New            |  |
|                                   | Instructions   | Instructions   | Instructions | Instructions   | Instructions               | Instructions   |  |
| White                             | 76.1%          | 76.6%          | 76.0%        | 76.2%          | 76.5%                      | 76.3%          |  |
|                                   | (0.44)         | (0.56)         | (0.52)       | (0.58)         | (0.52)                     | (0.53)         |  |
| Hispanic                          | 11.9%          | 12.3%          | 11.8%        | 12.4%          | 11.9%                      | 12.0%          |  |
|                                   | (0.29)         | (0.28)         | (0.30)       | (0.30)         | (0.27)                     | (0.32)         |  |
| Black                             | 8.2%           | 8.1%           | 8.2%         | 8.4%           | 8.2%                       | 8.4%           |  |
|                                   | (0.34)         | (0.38)         | (0.38)       | (0.40)         | (0.39)                     | (0.38)         |  |
| Asian                             | 7.8%           | 7.7%           | 7.7%         | 7.8%           | 7.5%                       | 7.8%           |  |
|                                   | (0.21)         | (0.19)         | (0.19)       | (0.19)         | (0.19)                     | (0.22)         |  |
| AIAN                              | 4.0%           | 4.6%           | 4.1%         | 4.3%           | 3.7%                       | 4.1%           |  |
|                                   | (0.10)         | (0.11)         | (0.10)       | (0.10)         | (0.09)                     | (0.11)         |  |
| MENA                              | 1.0%           | 1.0%           | 0.9%         | 1.0%           | 1.0%                       | 1.1%           |  |
|                                   | (0.06)         | (0.05)         | (0.05)       | (0.06)         | (0.06)                     | (0.06)         |  |
| NHPI                              | 0.4%           | 0.4%           | 0.3%         | 0.4%           | 0.3%                       | 0.4%           |  |
|                                   | (0.03)         | (0.03)         | (0.03)       | (0.03)         | (0.03)                     | (0.03)         |  |
| SOR                               | 4.2%           | 4.2%           | 4.2%         | 4.4%           | 4.4%                       | 4.2%           |  |
|                                   | (0.13)         | (0.13)         | (0.14)       | (0.14)         | (0.14)                     | (0.14)         |  |
| Invalid                           | 0.4%           | 0.4%           | 0.4%         | 0.4%           | 0.5%                       | 0.4%           |  |
|                                   | (0.03)         | (0.03)         | (0.03)       | (0.03)         | (0.04)                     | (0.03)         |  |
| Missing                           | 0.8%<br>(0.06) | 0.8%<br>(0.06) | 0.9% (0.07)  | 0.8%<br>(0.05) | 0.8%<br>(0.05)             | 0.8%<br>(0.06) |  |

Source: 2015 National Content Test data. Note: Estimates are weighted with standard errors in parentheses.

The optimal combination of terminology and instruction text would increase the reporting of major OMB categories by reducing SOR reporting. While there is a significant increase in the distribution of those who identified as AIAN alone or in combination with the Race/Origin terms and the new instructions (4.6 percent) compared with those with the Race/Origin terms and the old instructions (4.0 percent), no other distributions were statistically different. The information from this table is represented graphically in Figure 22.

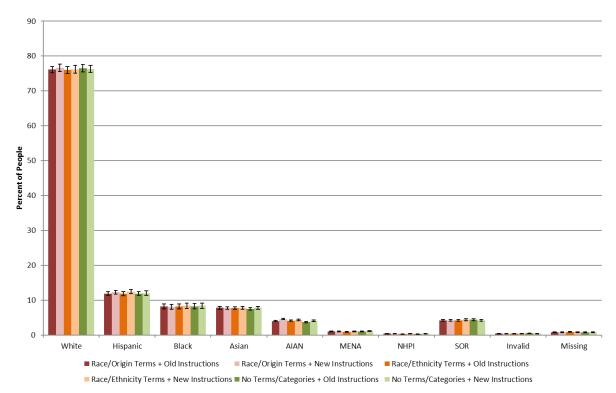


Figure 22. Race/Ethnicity Distribution by Instructions and Terminology on Internet

Source: 2015 National Content Test data.

Note: 95% confidence intervals are depicted by the vertical black lines at the top of each bar.

Table 28 shows the detailed reporting for each race/ethnicity group, alone or in combination. Each dimension's analysis contains its effect on detailed reporting. Explanatory modeling rather than statistical testing was used to investigate the effects of the key dimensions on detailed reporting. Explanatory modeling found no significant differences in detailed reporting when using the new instructions and Race/Ethnicity terminology or when using the new instructions and No Terms ("categories") terminology compared to using the old instructions and Race/Origin terminology. Further information on the explanatory model of Table 28 is located in the modeling section of this report (See Section 5.4).

Table 28. Detailed Reporting for Major Race/Ethnicity Groups by Instructions and Terminology on Internet

| Detailed Reporting | Race/Origin Terms |              | Race/Ethni   | icity Terms  | No Terms<br>("Categories") |              |  |
|--------------------|-------------------|--------------|--------------|--------------|----------------------------|--------------|--|
|                    | Old               | New          | Old          | New          | Old                        | New          |  |
|                    | Instructions      | Instructions | Instructions | Instructions | Instructions               | Instructions |  |
| White              | 86.4%             | 85.4%        | 84.9%        | 84.3%        | 84.5%                      | 84.2%        |  |
|                    | (0.28)            | (0.29)       | (0.34)       | (0.30)       | (0.30)                     | (0.28)       |  |
| Hispanic           | 93.6%             | 94.0%        | 94.0%        | 93.9%        | 93.5%                      | 93.4%        |  |
|                    | (0.35)            | (0.34)       | (0.34)       | (0.34)       | (0.34)                     | (0.34)       |  |
| Black              | 84.2%             | 83.8%        | 85.2%        | 84.9%        | 83.2%                      | 84.1%        |  |
|                    | (0.65)            | (0.77)       | (0.64)       | (0.67)       | (0.72)                     | (0.66)       |  |
| Asian              | 98.5%             | 98.2%        | 98.1%        | 98.1%        | 98.0%                      | 98.4%        |  |
|                    | (0.21)            | (0.23)       | (0.27)       | (0.24)       | (0.24)                     | (0.21)       |  |
| AIAN               | 71.1%             | 71.5%        | 68.3%        | 69.5%        | 71.6%                      | 71.8%        |  |
|                    | (1.23)            | (1.14)       | (1.21)       | (1.11)       | (1.04)                     | (1.15)       |  |
| MENA               | 92.3%             | 93.7%        | 92.7%        | 95.3%        | 92.1%                      | 88.7%        |  |
|                    | (1.47)            | (0.90)       | (1.60)       | (0.73)       | (1.29)                     | (1.56)       |  |
| NHPI               | 89.5%             | 83.0%        | 84.5%        | 87.1%        | 88.5%                      | 81.8%        |  |
|                    | (1.97)            | (3.02)       | (2.50)       | (2.32)       | (2.22)                     | (3.28)       |  |
| SOR                | 72.0%             | 71.7%        | 71.8%        | 70.3%        | 72.6%                      | 71.7%        |  |
|                    | (1.10)            | (1.30)       | (1.25)       | (1.13)       | (1.11)                     | (1.21)       |  |

Source: 2015 National Content Test data. Note: Estimates are weighted with standard errors in parentheses.

Both the significance testing and explanatory modeling indicate that there is no significant difference between the use of Race/Origin terminology and old instructions and all other combinations of instructions and terminology.

The next table, Table 29, looks at the reporting of two or more race/ethnicity groups in self-response by the instructions provided. The aim of testing alternative instructions is to determine which elicits the most accurate reporting of the identities that respondents have, and ensuring that they fully understand their opportunity to report multiple groups. Based on previous Census Bureau qualitative research (as referenced in Section 2), we expected that the new instructions would yield higher levels of multiple reporting. As expected, the new instructions have a significantly higher reporting of two or more race/ethnicity groups than the old instructions.

Table 29. Reporting of Two or More Race/Ethnicity Groups by Instruction Type on Internet

|                                      | Old<br>Instructions | New<br>Instructions |
|--------------------------------------|---------------------|---------------------|
| Two or More<br>Race/Ethnicity Groups | 12.3% (0.09)        | 13.1% (0.12)        |

Source: 2015 National Content Test data. Note: Estimates are weighted with standard errors in parentheses.

Consistency between race/ethnicity reporting is another measure that can help determine if one of the instructions or terminology performed better. We will look at consistency in multiple ways. The first is looking at consistency by the instructions used. The next two tables look at the consistency of the major race/ethnicity group responses for only those respondents who were in both reinterview and self-response. The first table, Table 30, looks at consistency as it relates to the instruction type used. Recall that consistency is determined by taking responses provided in the reinterview and computing the percentage that provided the same response category in the self-response survey.

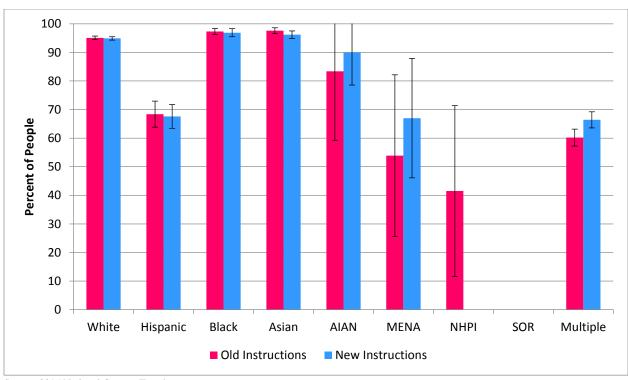
Table 30. Consistency Between Self-Response and Reinterview for Major Race/Ethnicity Groups by Instructions on Internet

|                                    | White  | Hispanic | Black  | Asian  | AIAN    | MENA    | NHPI    | SOR     | Multiple |
|------------------------------------|--------|----------|--------|--------|---------|---------|---------|---------|----------|
| OLD: "Select one or more boxes"    | 95.1%  | 68.4%    | 97.3%  | 97.6%  | 83.4%   | 53.9%   | 41.5%   | 32.0%   | 60.2%    |
|                                    | (0.32) | (2.33)   | (0.53) | (0.52) | (12.32) | (14.42) | (15.25) | (21.71) | (1.51)   |
| NEW: "Select all boxes that apply" | 94.9%  | 67.6%    | 96.9%  | 96.2%  | 90.0%   | 67.0%   | 41.4%   | 2.6%    | 66.4%    |
|                                    | (0.30) | (2.12)   | (0.72) | (0.67) | (5.82)  | (10.66) | (19.92) | (3.01)  | (1.44)   |

Source: 2015 National Content Test data. Note: Estimates are weighted with standard errors in parentheses. Estimates in red have a cell count of 10 or fewer.

The consistency between the follow-up reinterview and the initial self-response survey for multiple-responses shown in Table 30 was significantly higher for the new instructions, at 66.4 percent, than for the old instructions, at 60.2 percent. All other major race/ethnicity groups show no significant difference in consistency reporting across the two instruction wordings used. The information from Table 30 is shown graphically in Figure 23.

Figure 23. Consistency Between Self-Response and Reinterview for Major Race/Ethnicity Groups by Instructions on Internet



Source: 2015 National Content Test data.

Note: Data for the NHPI (New Instructions) and SOR categories are not visible because of small percentages. 95% confidence intervals are depicted by the vertical black lines at the top of each bar.

Table 31 looks at the consistency of the major race/ethnicity group responses for only those respondents who were in both reinterview and self-response by terminology wording.

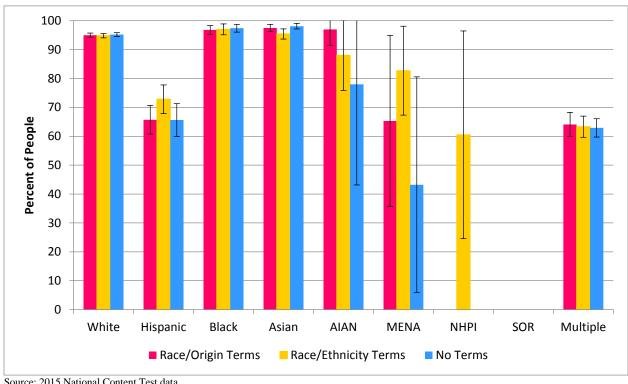
Table 31. Consistency Between Self-Response and Reinterview for Major Race/Ethnicity Groups by **Terminology on Internet** 

|                 | White  | Hispanic | Black  | Asian  | AIAN    | MENA    | NHPI    | SOR     | Multiple |
|-----------------|--------|----------|--------|--------|---------|---------|---------|---------|----------|
| Race/Origin     | 95.0%  | 65.7%    | 96.8%  | 97.5%  | 97.0%   | 65.3%   | 42.5%   | 28.5%   | 64.1%    |
|                 | (0.37) | (2.53)   | (0.77) | (0.62) | (2.81)  | (15.12) | (20.15) | (34.60) | (2.12)   |
| Race/Ethnicity  | 94.8%  | 72.8%    | 97.0%  | 95.4%  | 88.0%   | 82.7%   | 60.5%   | 23.2%   | 63.3%    |
|                 | (0.38) | (2.53)   | (0.96) | (0.90) | (6.19)  | (7.85)  | (18.34) | (21.71) | (1.87)   |
| No terms at all | 95.2%  | 65.6%    | 97.4%  | 98.1%  | 78.0%   | 43.2%   | 10.1%   | 0.0%    | 62.9%    |
| ("Categories")  | (0.33) | (2.90)   | (0.69) | (0.49) | (17.79) | (19.06) | (10.40) | (N/A)   | (1.62)   |

Source: 2015 National Content Test data. Note: Estimates are weighted with standard errors in parentheses. Estimates in red have a cell count of 10 or fewer.

All groups in Table 31 show no statistically significant differences in consistency across the terminology wording used. The information from Table 31 is shown graphically in Figure 24.

Figure 24. Consistency Between Self-Response and Reinterview for Major Race/Ethnicity Groups by Terminology on Internet



Source: 2015 National Content Test data.

Note: Data for the NHPI (New Instructions) and SOR categories are not visible because of small percentages. 95% confidence intervals are depicted by the vertical black lines at the top of each bar.

The next set of tables further investigates the consistency for the multiple-response group by both instructions and terminology. We examined the major multiple-response combination groups from the 2015 NCT reinterview in comparison to what was reported in the self-response survey as well as other multiple-response combinations greater than one percent (See Table 32). The percentage of multiple-responses should be similar or greater for the "Select all boxes that apply" instructions. If multiple-response reporting were higher with this approach for groups such as White **and** Black, White **and** AIAN, White **and** Asian, etc., this would indicate a favorable design.

Table 32. Consistency Between Self-Response and Reinterview for Selected Multiple-Response Groups by Instructions on Internet

|             | White<br>and<br>Black | White<br>and<br>Hispanic | White<br>and<br>Asian | White<br>and<br>AIAN | Hispanic<br>and<br>Black | Black<br>and<br>AIAN | Hispanic<br>and<br>AIAN | White<br>and<br>MENA | White,<br>Black<br>and<br>AIAN | White,<br>Hispanic<br>and<br>AIAN |
|-------------|-----------------------|--------------------------|-----------------------|----------------------|--------------------------|----------------------|-------------------------|----------------------|--------------------------------|-----------------------------------|
| OLD:        |                       |                          |                       |                      |                          |                      |                         |                      |                                |                                   |
| "Select one | 69.5%                 | 27.6%                    | 73.1%                 | 46.8%                | 38.1%                    | 15.8%                | 47.7%                   | 62.4%                | 61.4%                          | 28.4%                             |
| or more     | (7.99)                | (2.51)                   | (6.27)                | (3.26)               | (9.19)                   | (7.89)               | (17.98)                 | (8.45)               | (13.61)                        | (9.05)                            |
| boxes"      |                       |                          |                       |                      |                          |                      |                         |                      |                                |                                   |
| NEW:        |                       |                          |                       |                      |                          |                      |                         |                      |                                |                                   |
| "Select all | 70.7%                 | 35.6%                    | 77.3%                 | 54.1%                | 45.1%                    | 38.2%                | 41.7%                   | 60.1%                | 72.4%                          | 27.5%                             |
| boxes that  | (6.77)                | (2.44)                   | (5.05)                | (3.43)               | (9.59)                   | (11.11)              | (12.69)                 | (8.61)               | (12.18)                        | (9.77)                            |
| apply"      |                       |                          |                       |                      |                          |                      |                         |                      |                                |                                   |

Source: 2015 National Content Test data. Note: Estimates are weighted with standard errors in parentheses. Estimates in red have a cell count of 10 or fewer.

While there are differences in consistency for selected multiple-response groups, e.g., White and Black, Hispanic and AIAN, White, Black, and AIAN, by instructions, these differences are not significant.

Now we consider consistency by the terminology used. As done previously for instructions, the major multiple-response combination groups and other multiple-response combinations greater than one percent were examined by terminology used (See Table 33).

Table 33. Consistency Between Self-Response and Reinterview for Selected Multiple-Response Groups by Terminology on Internet

|                | White<br>and<br>Black | White<br>and<br>Hispanic | White<br>and<br>Asian | White<br>and<br>AIAN | Hispanic<br>and<br>Black | Black<br>and<br>AIAN | Hispanic<br>and<br>AIAN | White<br>and<br>MENA | White,<br>Black<br>and<br>AIAN | White,<br>Hispanic<br>and<br>AIAN |
|----------------|-----------------------|--------------------------|-----------------------|----------------------|--------------------------|----------------------|-------------------------|----------------------|--------------------------------|-----------------------------------|
| Race/Origin    | 70.5%                 | 30.5%                    | 70.5%                 | 54.3%                | 42.7%                    | 39.0%                | 39.9%                   | 63.1%                | 88.1%                          | 9.6%                              |
|                | (8.10)                | (3.25)                   | (6.39)                | (4.63)               | (11.90)                  | (14.29)              | (13.33)                 | (8.75)               | (8.50)                         | (3.66)                            |
| Race/Ethnicity | 67.9%                 | 32.0%                    | 77.7%                 | 47.4%                | 40.1%                    | 30.0%                | 46.0%                   | 59.9%                | 50.3%                          | 32.5%                             |
|                | (8.60)                | (2.87)                   | (7.33)                | (3.60)               | (10.20)                  | (16.63)              | (13.92)                 | (8.89)               | (15.56)                        | (10.77)                           |
| No Terms       | 72.1%                 | 32.9%                    | 79.9%                 | 50.1%                | 43.8%                    | 21.2%                | 45.4%                   | 60.5%                | 53.0%                          | 42.6%                             |
| ("Categories") | (8.44)                | (3.05)                   | (6.19)                | (4.17)               | (14.90)                  | (11.50)              | (19.96)                 | (10.28)              | (24.89)                        | (12.12)                           |

Source: 2015 National Content Test data. Note: Estimates are weighted with standard errors in parentheses. Estimates in red have a cell count of 10 or fewer.

When considering the most prevalent combinations of multiple responses reported in the 2015 NCT, there are no significant differences in consistency across the terminology wording used. The significance testing results for consistency by instructions (Table 30 and Table 32) show that the new instructions provide no difference in the consistency of the selected multiple-response groups but is an improvement for the consistency of the overall multiple-response group. The significance testing results for consistency by terminology (Table 31 and Table 33) show that the terminology Race/Ethnicity and No Terms ("categories") perform the same as using the terminology Race/Origin.

Along with the overall old and new instructions, there were modifications to the AIAN instructions in the 2015 NCT. For more information concerning the modifications, refer to the Section 3 on methodology. Interestingly, there is no significant difference in the percentage of respondents identifying as AIAN alone or in combination nor is there a significant difference in the reporting of AIAN detail by AIAN instruction type (see Table 34 and Table 35).

Table 34. Percentage of Respondents Identifying as AIAN Alone or in Combination by AIAN Instruction Type

| AIAN Instructions                                                   | AIAN Alone or in Combination |  |  |  |  |
|---------------------------------------------------------------------|------------------------------|--|--|--|--|
| OLD: "Enter name of enrolled or principal tribe(s)"                 | 3.9%(0.14)                   |  |  |  |  |
| NEW: "Enter, for example, Note you may report more than one group." | 4.2%(0.05)                   |  |  |  |  |

Source: 2015 National Content Test data. Note: Estimates are weighted with standard errors in parentheses.

Table 35. Percentage of Respondents Providing Detail by AIAN Instruction Type

| AIAN Instructions                                                   | AIAN Detailed Reporting |  |  |  |  |
|---------------------------------------------------------------------|-------------------------|--|--|--|--|
| <b>OLD:</b> "Enter name of enrolled or principal tribe(s)"          | 71.1%(1.84)             |  |  |  |  |
| NEW: "Enter, for example, Note you may report more than one group." | 70.6%(0.48)             |  |  |  |  |

Source: 2015 National Content Test data. Note: Estimates are weighted with standard errors in parentheses.

### 5.3.1 Summary of Findings

- The new instructions ("Select all boxes that apply") increased reporting of two or more race/ethnicity groups when compared to the old instructions ("Select one or more boxes").
- The new instructions increased the rate of consistency of multiple-responses when compared to the old instructions. There was no difference in the rate of consistency for any of the other major race/ethnicity groups.
- There was no difference in the prevalence of multiple group reporting amongst the three terminology types—Race/Origin, Race/Ethnicity, No Terms ("categories").
- There is no difference in the reporting of major race/ethnicity groups for any of the three terminology types—Race/Origin, Race/Ethnicity, No Terms ("categories"). There was no difference in detailed group reporting for any of the combinations of instructions and terminology.
- Only one major race/ethnicity group (AIAN alone or in combination) had a significant
  increase in reporting when the instructions were changed from old to new with the
  Race/Origin terminology. All other distributions were not significantly different. The
  reporting of SOR was not different for any combinations of instructions and terminology.

The results of this research indicate that it is optimal to use the new instructions to "Mark all that apply" (instruction wording for paper data collections) and to "Select all that apply" (instruction wording for Internet data collections). These new instructions performed as well, or in some instances better than, the old instructions to "Mark [X] one or more boxes" (instruction wording for paper data collections) or to "Select one or more boxes" (instruction wording for Internet data collections) for the reporting of

multiple race/ethnicity groups. In addition, the new instructions yielded similar or higher consistency in the reporting of major race/ethnicity groups.

The results of this research in conjunction with previous qualitative research indicate that it is optimal to use the **Race/Ethnicity** terminology for the combined question. The terminology approach with "Race/Ethnicity" and the use of question approaches where no terms were employed ("categories") both performed as well as the Race/Origin question terminology. But a decision must be made about which terminology should be employed for future data collections. NCT cognitive and usability research indicated that the use of "categories" in data collections conducted in Spanish caused some confusion among Spanish-speaking respondents who thought "categories" presented a more hierarchical ordering of groups rather than a list of options.

# **5.4 Modeling Results**

Recall that all of the explanatory models are applicable for Internet self-response only. All logistic regression models, which take into account the complex sampling design, discussed in this section were run using the SURVEYLOGISTIC procedure in SAS software. All differences discussed in this section are significant at the  $\alpha=0.05$  level unless otherwise noted.

### 5.4.1 Explanatory Logistic Regression Model for Detailed Reporting

The use of explanatory models allows for an easier analysis of more complex tables. One such table is the Detailed Reporting for Major Race/Ethnicity Groups by Instructions and Terminology for Internet (Section 5.3, Table 28). The explanatory model is controlled for both race and the device the respondent used when the race/ethnicity question(s) first appear. The response variable modeled is a binary indicator of the presence of detailed race/ethnicity response(s). A respondent can provide race/ethnicity detail using the detailed checkboxes, write-in areas, or both in any of the race/ethnicity categories provided. The explanatory variables consisted of the main effects and interactions between type of instruction, terminology wording, presence of distinct MENA category, and question format.

The explanatory model shows that the main effect with the most impact on detailed reporting is question format. In fact, by changing only the question format from Separate Questions to Combined Question with Detailed Checkboxes, there is a significant substantial increase in detailed reporting for Internet self-response. The explanatory model also showed that the inclusion of a distinct MENA category provides a slight significant increase in detailed reporting.

Certain main effects showed a decrease or no effect when it came to detailed reporting. Changing the type of instruction from "Select one or more boxes" to "Select all boxes that apply" resulted in a small significant decrease in detailed reporting. There is a slight significant decrease in detailed reporting when the terminology wording changed from Race/Origin to No Terms ("categories"). However, changing the terminology wording from Race/Origin to Race/Ethnicity shows a nonsignificant slight decrease in detailed reporting. The device used by the respondent also had an impact on detailed reporting. There is a slight significant decrease in detailed reporting for those respondents using a device with a smaller screen (i.e. phone or tablet) versus those with a larger screen.

Changing more than one aspect of the form (i.e. question format and instructions or terminology and inclusion of a distinct MENA category or question type and instructions and inclusion of a distinct MENA category) does not affect the detailed reporting for Internet self-response as much as just changing the question format from Separate Questions to Combined Question with Detailed Checkboxes. For example, prior knowledge indicates that some respondents may not report all race/ethnicities they identify

with when using the combination of the instruction "Select one or more boxes" and the terminology wording Race/Origin. Interestingly, changing the instructions to "Select all boxes that apply" and terminology wording to No Terms ("categories") does not significantly affect the detailed reporting for Internet self-response. However, it is important to note that this does not imply that changing the instructions and terminology will not affect other types of reporting.

Consider when all four aspects of the form are changed from the 2010 Census design of the Separate Questions format, "Select one or more boxes" instructions, no distinct MENA category present, and Race/Origin terminology. Those respondents with forms containing the Combined Question with Detailed Checkboxes format, inclusion of a distinct MENA category, "Select all boxes that apply" instructions, and Race/Ethnicity terminology did not have a significant difference in detailed reporting for Internet self-response. The remaining three combinations<sup>4</sup> all resulted in a significant small to moderate decrease in detailed reporting.

#### 5.4.2 Explanatory Logistic Regression Model for Item Nonresponse

The next area of interest for modeling is item nonresponse, specifically the race question. When considering item nonresponse to the race question (see Section 5.1, Table 9), an explanatory model was used that controlled for the device that the respondent was using when the race/ethnicity question(s) first appear. The response variable modeled is a binary indicator of the presence of valid race response(s). No valid race response occurs when a respondent provides either no response or an invalid response to the separate race question or when a respondent provides either no response or an invalid response to the race/ethnicity combined question. The explanatory variables consisted of the main effects and interactions of type of instruction, terminology wording, presence of distinct MENA category, and question format. The interaction between question format and device type was also included in this model.

Only the question format and device used significantly impacted race nonresponse. Both Combined Question formats yield significantly less race nonresponse than the Separate Questions format. Using a device with a smaller screen resulted in a significant small increase in race nonresponse. Changing the instructions, adding a distinct MENA category, or changing the terminology has no significant impact on race nonresponse. There is no significant difference in race nonresponse when respondents use a device with a smaller screen when the question format changes from the Separate Questions format to either of the Combined Question formats.

#### 5.4.3 Explanatory Logistic Regression Model for Consistency

Another model was used to investigate the effects of the key dimensions on consistency. A respondent's race is consistent when the race provided for a particular respondent in reinterview is the same as the race provided for the same respondent in the self-response survey. Note that consistency for multiple reporting means that the respondent provided multiple race/ethnicities in both reinterview and the self-response survey; they do not necessarily need to be the same multiple race/ethnicities. This model is controlled for both race and the device the respondent used when the race/ethnicity question(s) first appear. The response variable modeled is a binary indicator of the presence of consistent race response(s). The explanatory variables consisted of the main effects and interactions of type of instruction, terminology wording, presence of distinct MENA category, and question format. The interaction between question format and device type was also included in this model.

-

<sup>&</sup>lt;sup>4</sup> The other combinations are: Combined Question with Write-In Response Areas, inclusion of a distinct MENA category, "Select all boxes that apply" instructions, and Race/Ethnicity terminology; Combined Question with Write-In Response Areas, inclusion of a distinct MENA category, "Select all boxes that apply" instructions, and No Terms ("categories") terminology; Combined Question with Detailed Checkboxes format, inclusion of a distinct MENA category, "Select all boxes that apply" instructions, and No Terms ("categories") terminology.

When the question format changes from Separate Questions to either of the Combined Question formats and the device is one with a smaller screen, there is no impact on consistency. When a distinct MENA category is present, there is a significant moderate decrease in consistency between the reinterview reported race and the self-response survey reported race than when the distinct MENA category is absent. Respondents, who are accustomed to putting their race/ethnicity in another category that is not MENA, are unaware that a distinct MENA category exists. Like self-response, the race/ethnicity categories in the reinterview are ordered by population size from largest to smallest. The White category, which those who identify as MENA are accustomed to using, will come before the MENA category.

#### 5.4.4 Explanatory Logistic Regression Model for Multiple Reporting

The final model investigates multiple reporting. Multiple reporting is defined as reporting in multiple race/ethnicity groups, such as a respondent reporting in both White and Black, and not necessarily multiple responses in each group. This logistic regression model is controlled for both race and the device the respondent used when the race/ethnicity question(s) first appear with the response variable modeled a binary indicator of the presence of multiple reporting. The explanatory variables consisted of the main effects and interactions of type of instruction, terminology wording, presence of distinct MENA category, and question format. The interaction between question format and device type was also included in this model.

Both combined question formats had a slight to moderate lower reporting of multiple race/ethnicity groups than the Separate Questions format. The use of No Terms ("categories") in terminology substantially increased the reporting of multiple groups than the Race/Origin terminology. However, when changing both the terminology to No Terms ("categories") and the question format to either combined format, there is a moderate decrease in the reporting of multiple groups. Devices with smaller screens substantially increased the reporting of multiples.

Changing two of the key dimensions caused a substantial increase in the reporting of multiple race/ethnicity groups. One occurs when the question format is changed from Separate Questions to the Combined Question with Detailed Checkboxes format along with a distinct MENA; the other is when the question format is changed to the Combined Question with Detailed Checkboxes with the "Select all boxes that apply" instructions.

## 6. Conclusions

# **6.1 Final Conclusions**

The Census Bureau's 2015 National Content Test (NCT) race/ethnicity research was designed to test alternative versions of the race and ethnicity questions to gain empirical information about ways to improve the quality of race/ethnicity data. Our goal was to implement research that refined our previous efforts to address known race and Hispanic origin reporting issues and important racial and ethnic community concerns while improving data in three crucial areas, including a) increasing accuracy and reliability of reporting in the major Office of Management and Budget (OMB) racial and ethnic categories; b) collecting detailed data for myriad groups; and c) obtaining lower item nonresponse rates. To accomplish this, the 2015 NCT research evaluated and compared different question designs for race and Hispanic origin. The 2015 NCT also presented the critical opportunity to compare the success of different question designs to determine how they perform in new web-based data collection methods using the Internet, smartphone, and telephone response options.

#### Discussion

Over the past decade, Census Bureau researchers have been exploring different strategies for improving respondent understanding of the questions we ask, as well as the accuracy of the resulting data that we produce on race and ethnicity. This research began in 2008, with the design of a ground-breaking research study called the 2010 Census Alternative Questionnaire Experiment (AQE) Research on Race and Hispanic Origin, which at the time was the most comprehensive research effort on race and Hispanic origin ever undertaken by the Census Bureau. In 2012, the AQE research was completed, and the results demonstrated promising strategies to address the challenges and complexities of race and Hispanic origin measurement and reporting, showing that combining race and ethnicity into one question did not reduce the proportion of Hispanics, Blacks, American Indians and Alaska Natives, Asians, or Native Hawaiians and Other Pacific Islanders. One of the most notable AQE findings was that while the separate questions still had Some Other Race (SOR) reporting as high as 7 percent, the combined question designs yielded a substantially reduced SOR population under half a percent, demonstrating that a combined question approach is more in-line with how Hispanic respondents view themselves. Additionally, the combined question yielded lower item nonresponse rates than the two separate questions approach. The research found that the combined question increased reporting of detailed responses for most groups, but decreased reporting for others. Overall, the AQE research demonstrated that the combined question better reflects racial/ethnic self-identification.

Yet while the 2010 AQE research laid a strong foundation, at the time we were testing strategies, and we still needed another empirical research study to test the prospective question designs for the content of the 2020 Census, particularly with the new emphasis on using web-based designs for data collection. This research needed to build upon the important work of the 2010 AQE and also addresses racial/ethnic community feedback on improving data for our nation's growing and diversifying populations. Therefore, after extension discussions from 2012 through 2014 about the AQE results with stakeholders, advisors, and the public, the Census Bureau developed plans for a follow-up study to the AQE. Throughout 2014 and 2015, our Census Bureau research team shared and discussed plans for testing different question designs, explained the research study plan and goals, and participated in numerous dialogues about the research plans and community feedback. The ultimate goal of this research would be to improve the question design and data quality for race and ethnicity, while addressing community concerns that we have heard over the past several years, including the call for more detailed, disaggregated data for our diverse American experiences as German, Mexican, Korean, Jamaican, and myriad other identities.

This research effort culminated into the 2015 National Content Test, which provided the means for refining successful strategies to address known race and ethnicity reporting issues. During the fall of 2015, the Census Bureau undertook the 2015 National Content Test (NCT) to explore ways to improve our race/ethnicity questions, to better measure and represent our nation's myriad racial/ethnic identities and build upon extensive research on race and ethnicity previously conducted by the Census Bureau to examine how people in our society identify their race and ethnicity as our society grows more diverse and complex.

# **Conclusions About Question Format**

The 2015 NCT research demonstrates that a question format that combines race and ethnicity into one question results in more accurate reporting and dramatically lower item nonresponse compared to the two separate questions on Hispanic origin and on race. In addition, with a new combined question design approach which employed multiple detailed checkboxes to help collect the reporting of detailed groups, the NCT research successfully demonstrated how an innovative approach could collect data for myriad groups across our nation's diverse population. By combining the race and Hispanic origin questions into

one question on race/ethnicity, the research has shown that Hispanics can better find themselves among the race and ethnicity categories.

- The combined question formats had significantly lower percentages of respondents reporting SOR or invalid responses, as well as significantly lower percentages of missing response than the Separate Questions format. Thus, the percentages of respondents reporting in OMB groups was higher.
- Hispanic respondents identified as Hispanic alone at significantly higher rates when responding to the combined question formats compared to the Separate Questions format.
- Hispanics who received the Separate Questions format used other race categories (White, SOR, etc.) to report Hispanic responses at a significantly higher rate than those who received either of the combined question formats.
- The Separate Questions approach had a higher consistency between the self-response survey and reinterview for reporting of White than either of the combined question approaches.
- The Combined Question with Detailed Checkboxes format elicited the same or more details than the Separate Questions format, for every major group.
- Nonresponse to the combined question is lower than nonresponse to the separate race question.

The combined question with detailed checkboxes design supported the research objectives of increasing reporting within the current standard OMB categories, decreasing item nonresponse, improving accuracy and reliability, and achieving similar or higher levels of detailed reporting for all major groups. The results of this research indicate that the optimal question format is **combined question with detailed checkboxes**.

#### **Conclusions About Using a Dedicated MENA Response Category**

The 2015 NCT research also explored ways to collect and tabulate data for respondents of Middle Eastern or North African (or MENA) heritage. During the 1990s, as part of public comment process for the 1997 OMB Standards, OMB received a number of requests to add an ethnicity category for Arabs and Middle Easterners to the minimum collection standards, but OMB encouraged further research on how to collect and improve data on this population. The 2010 AQE was part of the research effort on how to collect and improve data for the MENA population, as findings from AQE focus groups revealed that a number of MENA participants did not see themselves in the current race and ethnicity response categories, and focus group participants often recommended a separate Middle Eastern, North African, or Arab category. The Census Bureau also conducted extensive outreach with MENA community leaders and experts over the past several years about the development of a MENA category.

This culminated in May of 2015, when the Census Bureau held a Forum on Ethnic Groups from the Middle East and North Africa where more than 30 experts were updated on the 2015 NCT plans for testing a MENA category and invitees shared their feedback on a potential MENA category. Experts provided their feedback on the term "Middle Eastern or North African," and the Census Bureau's working classification of MENA and potential tabulations of MENA responses to the question(s) on race and ethnicity in the 2020 Census. These findings and ongoing dialogues with stakeholders led to the testing of a separate Middle Eastern or North African category in the 2015 NCT. The NCT research findings show that the use of a distinct MENA category elicits higher quality data; and people who identify as MENA use the MENA category when it is available, whereas they have trouble identifying as only MENA when no category is available. Overall, the NCT research provided the primary means for us to test and evaluate new content prior to the 2020 Census.

- The inclusion of a MENA category significantly decreased the overall percentage of respondents reporting as White or SOR and significantly increased the percentage of respondents reporting as Black or Hispanic.
- The inclusion of a MENA category did not affect the item nonresponse rate.
- When no MENA category was available, people who identified as MENA predominantly reported in the White category, but when a MENA category was included, people who identified as MENA predominantly reported in the MENA category.
- The inclusion of a MENA category significantly decreased the reporting of detailed MENA responses, such as Egyptian, Syrian, Moroccan, etc., in the White, Black, SOR, and other categories.
- The Census Bureau's 2015 NCT working classification of MENA included 19 nationalities, 11 ethnicities, and other panethnic and geographic terms. The groups in the working classification of MENA identified as MENA when the category was available. When no MENA category was available, most of these groups identified with the White or SOR categories.
- The 2015 NCT also examined how groups *not* in the MENA working classification but who may identify as MENA reported. The majority of detailed responses from these groups identified in the White or Black categories, even when a MENA category was present on the questionnaire.
- The inclusion of a MENA category helps MENA respondents to more accurately report their MENA identities. When no MENA category was available, MENA respondents were less likely to report as only MENA and instead reported their MENA identity within the White category. When a MENA category was included, MENA respondents were more likely to report as only MENA and less likely to report as MENA within the White category.

The results of this research indicate that it is optimal to use a **dedicated "Middle Eastern or North African" response category**. Under the current OMB Standards on Race and Ethnicity, MENA responses are aggregated to the White category. OMB is currently conducting a review of these standards, and it will ultimately be OMB's decision as to whether or not MENA will become a new minimum reporting category that is distinct from the White category.

#### **Conclusions About Instruction Wording and Question Terminology**

Another objective of the 2015 NCT was to evaluate the use of new instruction wording and alternative terminology for the question format approaches for collecting data on race and ethnicity. This research was undertaken to improve the clarity of the question, to make it more apparent that more than one group may be selected, and to enable respondents, especially multiracial and multiethnic respondents, to more easily self-identify in ways that reflect how they see themselves. This objective was built upon the successful findings of the 2010 AQE research, which showed promising strategies for allowing respondents to report all of the groups with which they self-identify.

In the 2015 NCT, the different instructions and terminology were tested in various ways. First, the research evaluated the use of different approaches for instruction wording used to collect data on race and ethnicity. The traditional instructions of "Mark one or more boxes." was compared to "Mark all boxes that apply. Note, more than one group may be selected." Second, the 2015 NCT research evaluated the use of different conceptual terms (e.g., race, origin, ethnicity, or no terms) in the wording of questions for collecting data on race and ethnicity. The use of "race" and "origin" as terminology (old instructions) were used to guide respondents to answer the question (e.g., "What is Person 1's race or origin?"). One alternative option tested the use of both the terms "ethnicity" along with "race" in the question stem and/or instructions (e.g., "What is Person 1's race or ethnicity?"). A second alternative option tested the

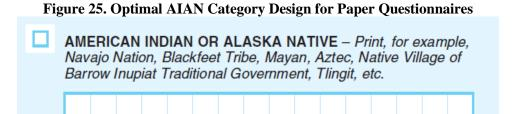
removal of the terms "race," "origin," and "ethnicity" from the question stem and instructions. Instead, a general approach asked, "Which categories describe Person 1?" These options were tested in order to determine whether we can improve the understanding of the question concept and reduce confusion among respondents by using different terms, or no terms at all, for the race and ethnicity question(s).

- The new instructions ("Select all boxes that apply") increased reporting of two or more race/ethnicity groups when compared to the old instructions ("Select one or more boxes").
- The new instructions increased the rate of consistency of multiple-responses when compared to the old instructions. There was no difference in the rate of consistency for any of the other major race/ethnicity groups.
- There was no difference in the prevalence of multiple group reporting amongst the three terminology types—Race/Origin, Race/Ethnicity, No Terms ("categories").
- There is no difference in the reporting of major race/ethnicity groups for any of the three terminology types—Race/Origin, Race/Ethnicity, No Terms ("categories"). There was no difference in detailed group reporting for any of the combinations of instructions and terminology.
- Only one major race/ethnicity group (AIAN alone or in combination) had a significant increase in reporting when the instructions were changed from old to new with the Race/Origin terminology. All other distributions were not significantly different. The reporting of SOR was not different for any combinations of instructions and terminology.

The results of this research indicate that it is optimal to use the new instructions to "Mark all that apply" (instruction wording for paper data collections) and to "Select all that apply" (instruction wording for Internet data collections). These new instructions performed as well, or in some instances better than, the old instructions to "Mark [X] one or more boxes" (instruction wording for paper data collections) or to "Select one or more boxes" (instruction wording for Internet data collections) for the reporting of multiple race/ethnicity groups. In addition, the new instructions yielded similar or higher consistency in the reporting of major race/ethnicity groups.

The results of this research in conjunction with previous qualitative research indicate that it is optimal to use the **Race/Ethnicity** terminology for the combined question. The terminology approach with "Race/Ethnicity" and the use of question approaches where no terms were employed ("categories") both performed as well as the Race/Origin question terminology. But a decision needed to be made about which terminology should be employed for future data collections. NCT cognitive and usability research indicated that the use of "categories" in data collections conducted in Spanish caused some confusion among Spanish-speaking respondents who thought "categories" presented a more hierarchical ordering of groups rather than a list of options.

Additional findings from this research indicate that it is optimal to use **one write-in line to collect detailed AIAN responses**, rather than the three conceptual checkboxes and a write-in line, on paper questionnaires. This research showed that the introduction of conceptual checkboxes (i.e., American Indian, Alaska Native, and Central/South American Indian) decreased detailed reporting for the AIAN category in paper data collections.



Overall, the 2015 NCT results build on the successes of the 2010 AQE research. This includes, showing no changes to distributions for major groups; obtaining decreased reporting of "Some Other Race"; achieving lower item nonresponse for the combined race/ethnicity question than for the separate race question; and gaining higher overall consistency of race/ethnicity reporting for Hispanics. Yet while the NCT research obtained similar promising results like AQE, it also yielded a very important improvement on the 2010 AQE research—with a new combined question design that obtained the same or higher levels of detailed reporting across all groups, including for Hispanics and Asians, through the use of a combined question with detailed checkbox design and innovative web-based designs. Additionally, with the NCT we tested and found ways to improve respondent understanding of the options to report multiple race and ethnic groups, thus obtaining more accurate data to reflect racial/ethnic self-identification.

All of the optimal questionnaire designs just described support the research objectives by giving respondents the ability to report their full racial/ethnic identities. Figure 26 shows all optimal elements for collecting race/ethnicity data together in one question. This question asks about race and ethnicity in one combined question with detailed checkboxes, includes a dedicated MENA response option, uses the new instructions to "Mark all that apply," and uses the terms "Race/Ethnicity." This extensive research successfully builds upon years of empirical research, outreach, and engagement with advisors, stakeholders, and the public.

 What is Person 1's race or ethnicity?
 Mark al boxes that apply AND print ethnicities in the spaces below.
 Note, you may report more than one group. WHITE – Provide details below. German Irish English Italian Polish ☐ French Print, for example, Scottish, Norwegian, Dutch, etc. HISPANIC, LATINO, OR SPANISH - Provide details below. Mexican or Mexican American ☐ Puerto Cuban Salvadoran Dominican Colombian Print, for example, Guatemalan, Spaniard, Ecuadorian, etc. BLACK OR AFRICAN AMERICAN - Provide details below. Jamaican Haitian Ethiopian Somali Nigerian Print, for example, Ghanaian, South African, Barbadian, etc. ASIAN – Provide details below. Filipino Chinese Asian Indian Japanese Vietnamese Korean Print, for example, Pakistani, Cambodian, Hmong, etc. AMERICAN INDIAN OR ALASKA NATIVE - Print, for example, Navajo Nation, Blackfeet Tribe, Mayan, Aztec, Native Village of Barrow Inupiat Traditional Government, Tlingit, etc. MIDDLE EASTERN OR NORTH AFRICAN - Provide details below Lebanese Iranian Egyptian Moroccan Algerian Syrian Print, for example, Israeli, Iraqi, Tunisian, etc. NATIVE HAWAIIAN OR OTHER PACIFIC ISLANDER - Provide details below. Native Hawaiian Chamorro Samoan Tongan Fijian Marshallese Print, for example, Palauan, Tahitian, Chuukese, etc SOME OTHER RACE OR ETHNICITY – Print details.

# Figure 26. Optimal Elements from 2015 NCT Research

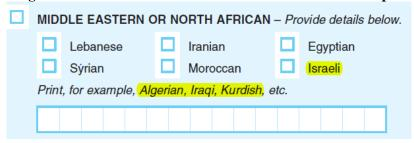
# **6.2 Next Steps**

After issuing this report in early 2017, the Census Bureau Director, NCT researchers, and executive staff will continue to meet with advisors and stakeholders about this important research. These engagements will provide opportunities to discuss the NCT results and receive feedback. We will discuss the different design elements that the 2015 NCT research found to perform best. Together, these elements form a question design with a combined question format with detailed checkboxes, a dedicated MENA response category, new instructions, and race/ethnicity terminology. Each of these design features supported the

research objectives of increasing reporting within standard OMB categories, decreasing item nonresponse, improving accuracy and reliability, and achieving similar or higher levels of detailed reporting for all major groups.

In addition, we will continue discussions with our advisors, stakeholders, and the public about how we are planning to test alternative detailed checkboxes and examples for a potential MENA category. We will explore designs that reflect the feedback we have received from stakeholders. This feedback includes using an "Israeli" checkbox and using a transnational group, such as "Kurdish," as an example to help represent the broad diversity of the Middle Eastern and North African population. This work will also help to inform current discussions that are taking place with OMB and the public about the possibility of formulating a new MENA response category.

Figure 27. Revised MENA Detailed Checkboxes and Examples



As part of our ongoing work with OMB, the Census Bureau and other agencies will be in dialogues about the NCT results, other data inputs, and feedback from the public through the Federal Register Notice process to discuss and develop solutions that the Working Group will recommend to OMB. Ultimately, OMB will decide how to move forward with guidance on question format for race and ethnicity.

In the summer of 2017, the Census Bureau will share the findings from the 2015 NCT with the public. The final question wording on the 2020 Census content must be submitted to Congress by April 2018. This extensive 2015 NCT study has successfully built upon years of empirical research. Coupled with collaboration, outreach, and engagement, this research will help ensure the Census Bureau is in the best position to collect and produce the highest quality statistics about our nation's diverse population.

# 7. Acknowledgements

The authors of this report – Kelly Mathews, Jessica Phelan, Nicholas A. Jones, Sarah Konya, Rachel Marks, Beverly M. Pratt, Julia Coombs, and Michael Bentley – were involved in nearly every aspect of the 2015 National Content Test, from questionnaire design to training peers to conducting expert reviews. In doing so, the authors collaborated with exceptional colleagues in each stage. That said, the authors of this report would like to sincerely thank the following people who provided valuable contributions and assistance to the development, implementation, and analysis of the 2015 National Content Test:

- To the managers and subject matter experts who provided overall leadership and guidance for the 2015 NCT: Patrick Cantwell, Anthony Tersine, Karen Battle, Roberto Ramirez, Hyon Shin, and Merarys Ríos-Vargas.
- To the team that designed and developed the questionnaires (paper and Internet) and reinterview: Jennifer Kim, Gianna Dusch, Belkines Arenas Germosen, Enid Santana-Ortiz, Malcolm Robert Wallace, Annetta DePompa-Golding, Cheryl Perry, Sandra Ehni, Hyon Shin, Merarys Ríos-

- Vargas, Lindsay Hixon, and Derek Breese and other staff who helped with questionnaire design and development.
- To the researchers and usability testing team in the Center for Survey Measurement: Paul Beatty, Patricia Goerman, Elizabeth Nichols, Rodney Terry, Jennifer Hunter-Childs, Leticia Fernandez, Laurie Schwede, Erica Olmsted Hawala, and other staff of the Center for Survey Measurement.
- To the researchers and usability testing team at RTI International: Mandy Sha, Alisú Schoua-Glusberg, Eleanor Gerber, Katherine Kenward, Jessie Engel, Daniela Glusberg, Dánae Corado and other staff of RTI International.
- To the team who performed quality control for the Mailout/Mailback questionnaire printing: Jennifer Kim, Belkines Arenas Germosen, Colleen Keating, Leanna Mellott, Christine Flanagan Borman, Merarys Ríos-Vargas, , Derek Breese, and Fabían Romero; as well as Mark Wolfram, Mark Matsko, and other staff of the Decennial Systems and Contracts Management Office and the Government Printing Office who helped with this endeavor.
- To the team who performed quality control for the Internet questionnaire: Gianna Dusch, Colleen Keating, Leanna Mellott, Christine Flanagan Borman, Derek Breese, Brad Hepler, Myoung Kim, Merarys Rios, and Hyon Shin; as well as Kristin Koslap, Mary Schwartz, Ellen Wilson, Amy Smith, Julie Meyer, Rose Kreider, and Daphne Loftquist; and to other staff who helped with Internet questionnaire quality control.
- To the staff at the National Processing Center who handled the race, ethnicity, and origin residual
  coding, under the guidance of Kent Patterson and to subject matter experts from Population
  Division who trained the staff in coding: Joseph Brunn, Angela Buchanan, Derek Breese, and
  Fabían Romero.
- To the staff at the Hagerstown, Jeffersonville, and Tucson Contact Centers who handled implementation of the reinterview, including Sandra Ehni, and to the team that trained staff at the telephone centers in conducting reinterviews: Chrishelle Lawrence, Merarys Rios-Vargas, and Magdaliz Álvarez Figueroa.
- To the team that developed, programmed, and processed the self-response and reinterview data: Emily Seem, Ryan King, Brad Hepler, Jeffrey Tamburello, Fabían Romero, and Magdaliz Álvarez Figueroa.
- To the team that conducted the clerical and expert reviews of the reinterview data: Paula Vines, Kimberly Mehlman Orozco, Tallese Johnson, Jeffrey Tamburello, Derek Breese, Angela Buchanan, Joseph Brunn, Fabían Romero, and Magdaliz Álvarez Figueroa.
- To our many external advisors from diverse racial and ethnic communities across the country, including the National Advisory Committee on Racial, Ethnic and Other Populations, the Census Scientific Advisory Committee, and the National Academy of Sciences Committee on Reengineering Census Operations, who provided critical feedback on the development and execution of the 2015 NCT research; as well as the Census Bureau's Advisory Committee Branch, for the coordination of discussions with members of the Census Bureau's Advisory Committees.
- To Katherine Wallman, Nancy Potok, and Jennifer Park (U.S. Office of Management and Budget (OMB)) and Brian Harris-Kojetin and Nora Wiseman (formerly of OMB) for their oversight,

guidance, and support; as well as the Federal Interagency Working Group for Research on Race and Ethnicity for their review and feedback.

• To the critical reviewers who provided helpful feedback and assistance along the way: Director John Thompson, Lisa Blumerman, Enrique Lamas, John Abowd, Peter Miller, Nancy Bates, Arthur Cresce, Howard Hogan, Patrick Cantwell, Anthony Tersine, Karen Battle, Roberto Ramirez, Hyon Shin, Merarys Ríos-Vargas, Joan Marie Hill, Leticia Fernandez, Laquitta Walker, and Shabnam Shenasi Azari.

# 8. References

- Alberti, N. (2006). 2005 National Census Test: Analysis of the Race and Ethnicity Questions. DSSD 2005 Census Test Evaluations Memorandum Series #E-8, U.S. Census Bureau.
- Buchanan, A., Marks, R., Alvarez, M. (2016). "2015 Forum on Ethnic Groups from the Middle East and North Africa." < <a href="www.census.gov/library/working-papers/2015/demo/2015-MENA-Experts.html">www.census.gov/library/working-papers/2015/demo/2015-MENA-Experts.html</a> U.S. Census Bureau.
- Childs, J., Terry, R., Jurgenson, N., Clifton, M., and G. Higbie. (2010). Iterative Cognitive Testing of the 2010 Race and Hispanic Origin Alternative Questionnaire Experiment (AQE) Reinterview. Statistical Research Division Research Report Series (Survey Methodology #2010-13), U.S. Census Bureau.
- Compton, E., Bentley, M., Ennis, S., and Rastogi, S. (2012). 2010 Race and Hispanic Origin Alternative Questionnaire Experiment. Decennial Statistical Studies Division and Population Division, U.S. Census Bureau.
- Dowling, J. (2014). Mexican Americans and the Question of Race. Austin, TX: University of Texas Press.
- Dusch, G. (2011). 2010 Alternative Questionnaire Experiment Reinterview Instrument Specifications.

  Decennial Statistical Studies Division, 2010 Decennial Census Memorandum Series #B-13, 2010,
  U.S. Census Bureau.
- Fernández, L., Gerber, E., Clifton, M., Higbie, G., and M. Meyers. (2009). Cognitive Pretesting of 2010 AQE Race and Hispanic Origin Treatment Panel. Statistical Research Division Research Report Series (Survey Methodology #2009-08), U.S. Census Bureau.
- Hill, J. and M. Bentley (2014). 2010 Census Race and Hispanic Origin Alternative Questionnaire Experiment Supplemental Analysis: Race Distributions by Hispanic Origin. DSSD 2010 Decennial Census Memorandum Series #O-B-14-R3, U.S. Census Bureau.
- Holm, S. (1979). A Simple Sequentially Rejective Multiple Test Procedure. Scandinavian Journal of Statistics, 6 (2), 65-70.
- H.R. 11337, 94th Congress (1974-1975).
- Humes, K. and H. Hogan. (2009). "Measurement of Race and Ethnicity in a Changing, Multicultural America." *Journal of Race and Social Problems*. Volume 1, Issue 3.
- Humes, Karen R., Nicholas A. Jones, and Roberto R. Ramirez. 2011. "Overview of Race and Hispanic Origin: 2010." U.S. Census Bureau, 2010 Census Brief. <a href="https://www.census.gov/prod/cen2010/briefs/c2010br-02.pdf">www.census.gov/prod/cen2010/briefs/c2010br-02.pdf</a>>.
- Jones, N., Breese, D., Bentley, M., Konya, S. and K. Mathews. (2016). "Designing and Mapping a Diverse Sample of Race and Ethnic Groups for the 2015 National Content Test." U.S. Census Bureau poster presented at the 2016 Population Association of America Conference, Washington, DC <a href="https://www2.census.gov/cac/sac/meetings/2016-04/2015-nct-race-ethnic-mapping.pdf">https://www2.census.gov/cac/sac/meetings/2016-04/2015-nct-race-ethnic-mapping.pdf</a>>.

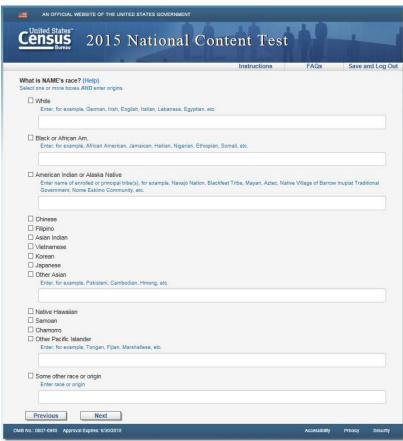
- Jones, N. (2015). "Update on the U.S. Census Bureau's Race and Ethnic Research for the 2020 Census." *Survey News*, U.S. Census Bureau <www.census.gov/people/news/issues/vol3issue6.html#3>.
- Mathews, K. (2015). "Sample Design Specifications for the 2015 National Content Test." DSSD 2020 Decennial Census R&T Memorandum Series #R-11, U.S. Census Bureau.
- Meyers, M., Trejo, Y.G., Lykke, L., Holliday, N. and L. Fernández. (2015). "Cognitive and Usability Results from Spanish Pre-Testing of the 2015 National Content Test." Center for Survey Management, Research and Methodology Directorate, U.S. Census Bureau.
- Newby, C. and J. Dowling (2007). "Black and Hispanic: The Racial Identification of Afro-Cuban Immigrants in the Southwest." *Sociological Perspectives* 50.3: 343-66.
- Phelan, J. (2016). "2015 National Content Test Optimizing Self-Response Report." 2020 Census Program Internal Memorandum Series #2016.57.i, U.S. Census Bureau.
- Pratt, B., Hixson, L., and N. Jones (2015). "Measuring Race and Ethnicity Across the Decades: 1790-2010." *Random Samplings: The Official Blog of the U.S. Census Bureau*. < <a href="http://blogs.census.gov/2015/11/02/measuring-race-and-ethnicity-across-the-decades-1790-2010/">http://blogs.census.gov/2015/11/02/measuring-race-and-ethnicity-across-the-decades-1790-2010/</a>> U.S. Census Bureau.
- Pratt, B., Hixson, L., and N. Jones (2015). "Measuring Race and Ethnicity Across the Decades: 1790-2010." <a href="http://www.census.gov/population/race/data/MREAD\_1790\_2010a.html">http://www.census.gov/population/race/data/MREAD\_1790\_2010a.html</a> U.S. Census Bureau.
- Ríos, M., Romero, F, and Ramirez, R. (2014). "Race Reporting Among Hispanics: 2010." U.S. Census Bureau Working Paper Series Number 102. <a href="https://www.census.gov/population/www/documentation/twps0102/twps0102.pdf">www.census.gov/population/www/documentation/twps0102/twps0102.pdf</a>
- Roth, W. (2012). *Race Migrations: Latinos and the Cultural Transformation of Race*. Stanford, CA: Stanford University Press.
- Sha, M., Schoua-Glusberg, A., Gerber E., Kenward, K., Engel, J., Glusberg, D., and D. Corado. (2016). "Census 2020 Multilingual Research: Project 2 English and Spanish Cognitive and Usability Testing, Final Report." RTI Project Number 0212349.009.
- Sheppard, D., Bentley, M., and Woltman, H. (2004). 2003 National Census Test: Analysis of Alternative Race and Ethnicity Questions Based on Panel Comparisons. Planning, Research, and Evaluation Division TXE 2010 Memorandum Series #DCO-NCT-F-05, U.S. Census Bureau.
- U.S. Census Bureau (1997). Results of the 1996 Race and Ethnic Targeted Test, Population Division Working Paper No. 18.
- U.S. Census Bureau (2012). Population Estimates: Modified Race Data. <a href="https://www2.census.gov/programs-surveys/popest/technical-documentation/methodology/modified-race-summary-file-method/mrsf2010.pdf">https://www2.census.gov/programs-surveys/popest/technical-documentation/methodology/modified-race-summary-file-method/mrsf2010.pdf</a>>.
- U.S. Office of Management and Budget (1997). *Revisions to the Standards for the Classification of Federal Data on Race and Ethnicity*. <a href="www.gpo.gov/fdsys/pkg/FR-1997-10-30/pdf/97-28653.pdf">www.gpo.gov/fdsys/pkg/FR-1997-10-30/pdf/97-28653.pdf</a>.

# 9. Appendices

# Appendix A. 2015 NCT Web-Based Question Designs PANELS 1 through 12: Separate Question | No Branching

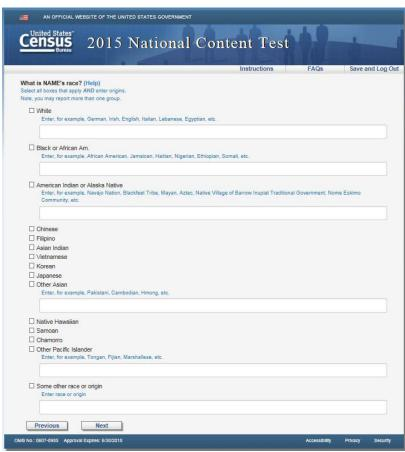
Race 1 -- Separate Question, without MENA, with "Origin," with original instruction (CONTROL w/old AIAN instruction)





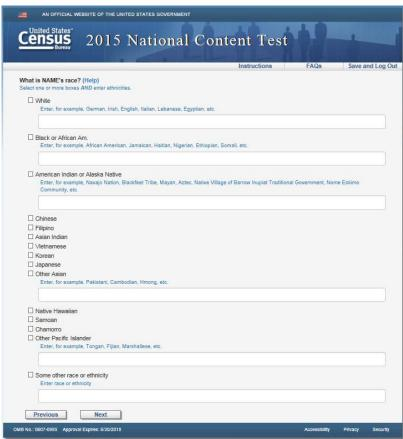
Race 2 -- Separate Question, without MENA, with "Origin," with new instruction





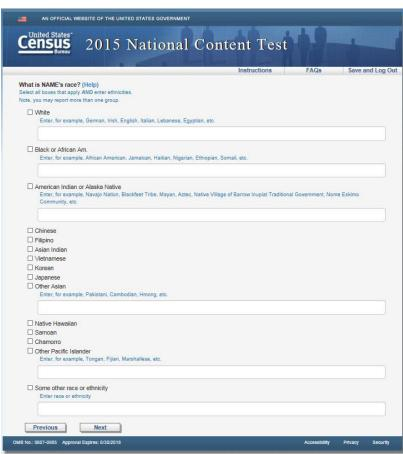
Race 3 -- Separate Question, without MENA, with "Ethnicity," with original instruction





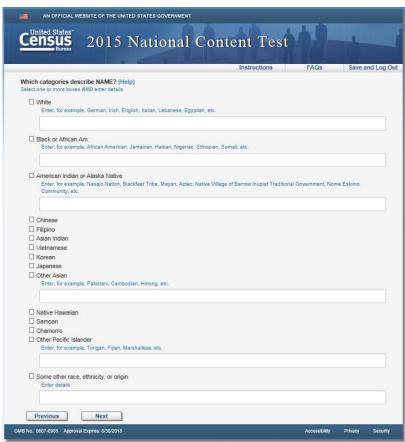
Race 4 -- Separate Question, without MENA, with "Ethnicity," with new instruction





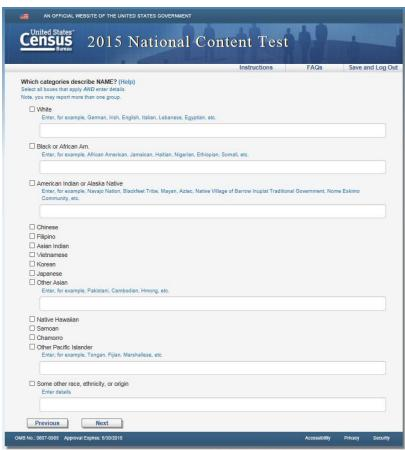
# Race 5 -- Separate Question, without MENA, with "Which categories describe this person," with original instruction





# Race 6 -- Separate Question, without MENA, with "Which categories describe this person," with new instruction





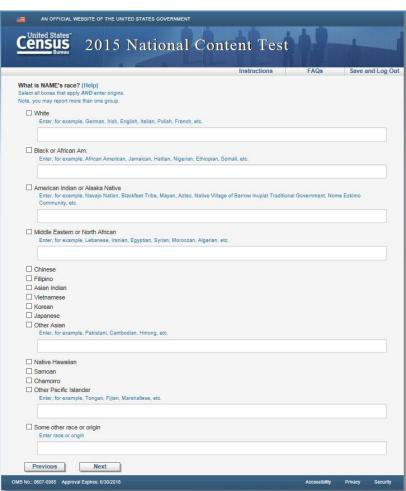
Race 7 -- Separate Question, with MENA, with "Origin," with original instruction





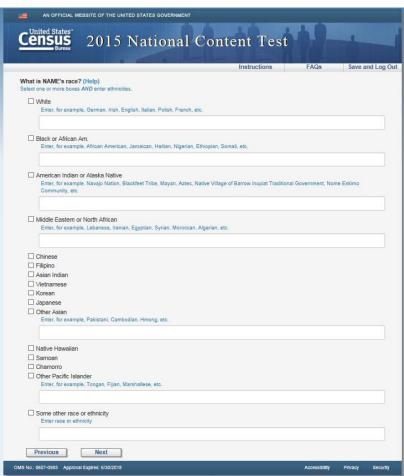
Race 8 -- Separate Question, with MENA, with "Origin," with new instruction





Race 9 -- Separate Question, with MENA, with "Ethnicity," with original instruction





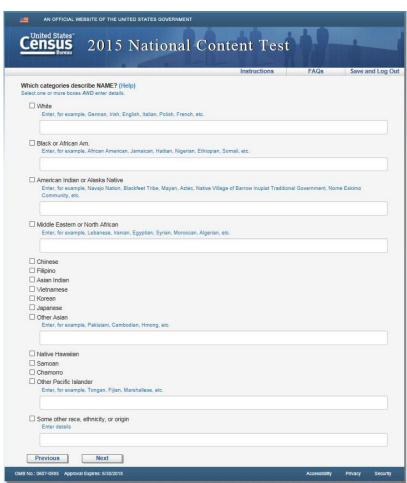
Race 10 -- Separate Question, with MENA, with "Ethnicity," with new instruction





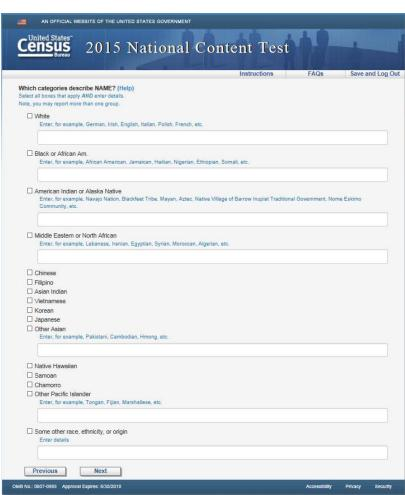
## Race 11 -- Separate Question, with MENA, with "Which categories describe this person," with original instruction





## Race 12 -- Separate Question, with MENA, with "Which categories describe this person," with new instruction





## PANELS 13 through 24: Combined Question 1 – Branching With Write-In Screens

Race 13 -- Combined with Write-Ins, without MENA, with "Origin," with original instruction (CONTROL w/old AIAN instruction)



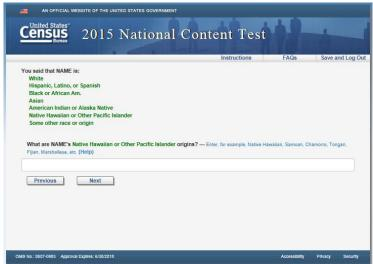














Race 14 -- Combined with Write-Ins, without MENA, with "Origin," with new instruction



|                                            |                         |                         | Instruct                      | tions         | FAQs               | Save and Lo      |
|--------------------------------------------|-------------------------|-------------------------|-------------------------------|---------------|--------------------|------------------|
| Next, we will collect d                    | etailed information for | or each race or origin  | selected.                     |               |                    |                  |
| You said that NAME is                      | :                       |                         |                               |               |                    |                  |
| White                                      |                         |                         |                               |               |                    |                  |
| Hispanic, Latino, o<br>Black or African Ar |                         |                         |                               |               |                    |                  |
| Asian                                      | U.                      |                         |                               |               |                    |                  |
| American Indian or                         | Alaska Native           |                         |                               |               |                    |                  |
|                                            | Other Pacific Islande   | F                       |                               |               |                    |                  |
| Some other race or                         | origin                  |                         |                               |               |                    |                  |
| What are NAME's W                          | hite origins? — Enter   | for example, German, Ir | ish, English, Italian, Lebane | se, Egyptian, | etc. Note, you may | report more than |
| one group. (Help)                          |                         |                         |                               |               |                    |                  |
|                                            |                         |                         |                               |               |                    |                  |
|                                            |                         |                         |                               |               |                    |                  |
| Previous                                   | Next                    |                         |                               |               |                    |                  |
|                                            |                         |                         |                               |               |                    |                  |
|                                            |                         |                         |                               |               |                    |                  |





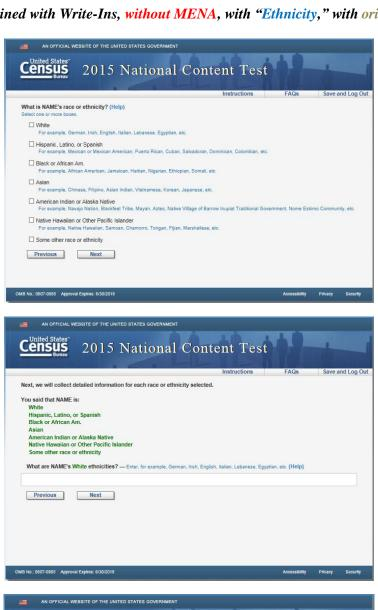








Race 15 -- Combined with Write-Ins, without MENA, with "Ethnicity," with original instruction











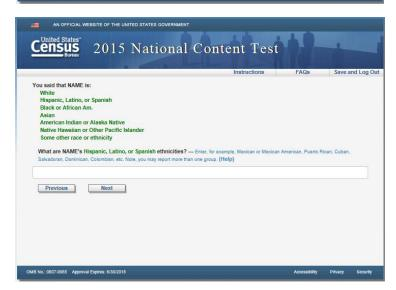




Race 16 -- Combined with Write-Ins, without MENA, with "Ethnicity," with new instruction



|                                            |                                    |                           | Instructions                   | FAQs                 | Save and Lo     |
|--------------------------------------------|------------------------------------|---------------------------|--------------------------------|----------------------|-----------------|
| Next, we will collect of                   | letailed information for each ra   | ace or ethnicity selecte  | ed.                            |                      |                 |
| You said that NAME i                       | s:                                 |                           |                                |                      |                 |
| White                                      | P                                  |                           |                                |                      |                 |
| Hispanic, Latino, o<br>Black or African A  |                                    |                           |                                |                      |                 |
| Asian                                      |                                    |                           |                                |                      |                 |
| American Indian o                          |                                    |                           |                                |                      |                 |
| Some other race of                         | r Other Pacific Islander           |                           |                                |                      |                 |
|                                            |                                    |                           |                                |                      |                 |
| What are NAME's V<br>than one group, (Help | Vhite ethnicities? — Enter, for ex | xample, German, Irish, En | glish, Italian, Lebanese, Egyp | tian, etc. Note, you | may report more |
| than one group. (neip                      | )                                  |                           |                                |                      |                 |
|                                            |                                    |                           |                                |                      |                 |
| Previous                                   | Next                               |                           |                                |                      |                 |
|                                            |                                    |                           |                                |                      |                 |
|                                            |                                    |                           |                                |                      |                 |





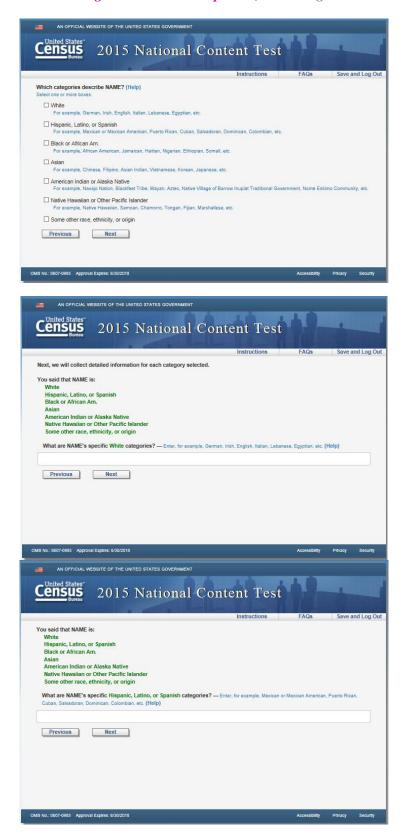








Race 17 -- Combined with Write-Ins, without MENA, with "Which categories describe this person," with original instruction





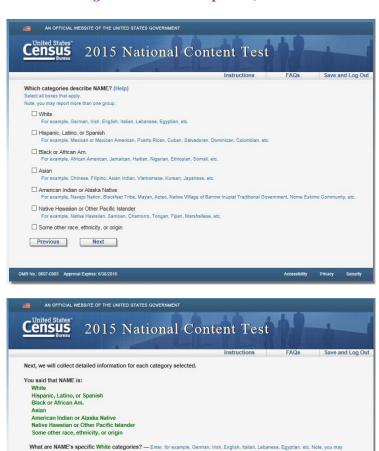








Race 18 -- Combined with Write-Ins, without MENA, with "Which categories describe this person," with new instruction



Previous Next

OMB No.: 0607-0985 Approval Expires: 6/30/2018





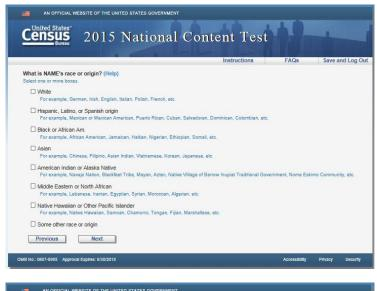








Race 19 -- Combined with Write-Ins, with MENA, with "Origin," with original instruction

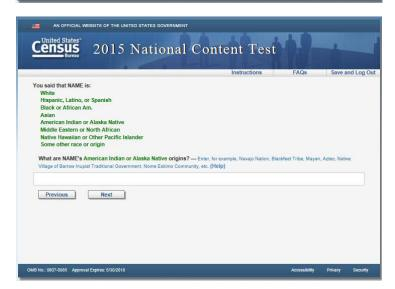


















Race 20 -- Combined with Write-Ins, with MENA, with "Origin," with new instruction











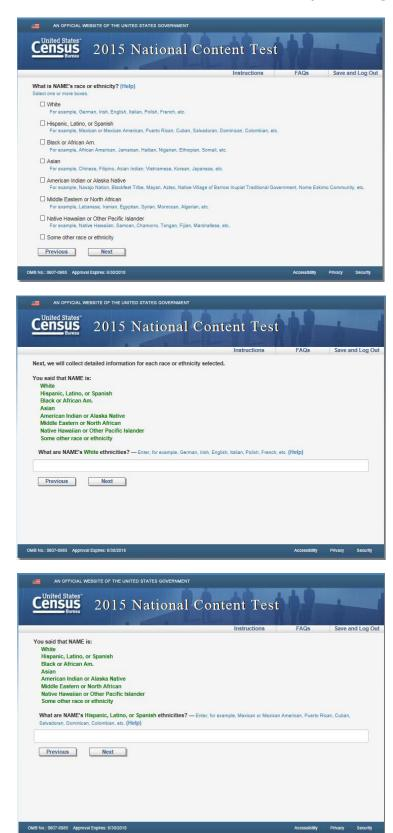








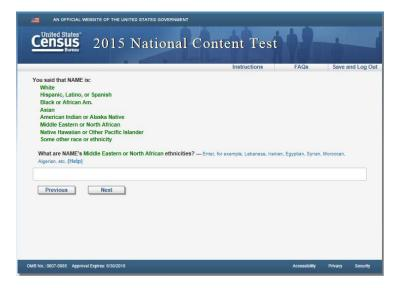
Race 21 -- Combined with Write-Ins, with MENA, with "Ethnicity," with original instruction















Race 22 -- Combined with Write-Ins, with MENA, with "Ethnicity," with new instruction

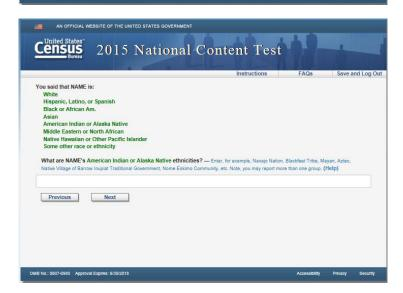


| y selected.                                                              | Next, we will collect detailed information for each race or ethnicity selected.  You said that NAME is:  White Hispanic, Latino, or Spanish Black or African Am. Asian American Indian or Alaska Native Middle Eastern or North African Native Hawaiian or Other Pacific Islander Some other race or ethnicity  What are NAME's White ethnicities? — Enter, for example, German, Irish, English, Italian, Polish, French, etc. Note, you may report more than one group, (Fleip) |                                                                                                                                                                                                                                                                                                                                                                                                                                                                                                                                                                                                                                                                                                                                                                                                                                                                                                                                                                                                                                                                                                                                                                                                                                                                                                                                                                                                                                                                                                                                                                                                                                                                                                                                                                                                                                                                                                                                                                                                                                                                                                                                |                              | Instructions                                | FAQs Save and L                    |
|--------------------------------------------------------------------------|----------------------------------------------------------------------------------------------------------------------------------------------------------------------------------------------------------------------------------------------------------------------------------------------------------------------------------------------------------------------------------------------------------------------------------------------------------------------------------|--------------------------------------------------------------------------------------------------------------------------------------------------------------------------------------------------------------------------------------------------------------------------------------------------------------------------------------------------------------------------------------------------------------------------------------------------------------------------------------------------------------------------------------------------------------------------------------------------------------------------------------------------------------------------------------------------------------------------------------------------------------------------------------------------------------------------------------------------------------------------------------------------------------------------------------------------------------------------------------------------------------------------------------------------------------------------------------------------------------------------------------------------------------------------------------------------------------------------------------------------------------------------------------------------------------------------------------------------------------------------------------------------------------------------------------------------------------------------------------------------------------------------------------------------------------------------------------------------------------------------------------------------------------------------------------------------------------------------------------------------------------------------------------------------------------------------------------------------------------------------------------------------------------------------------------------------------------------------------------------------------------------------------------------------------------------------------------------------------------------------------|------------------------------|---------------------------------------------|------------------------------------|
|                                                                          | White Hispanic, Latino, or Spanish Black or African Am. Asian American Indian or Alaska Native Middle Eastern or North African Native Hawaiian or Other Pacific Islander Some other race or ethnicity What are NAME's White ethnicities? — Enter, for example, German, Irish, English, Italian, Polish, French, etc. Note, you may report more than                                                                                                                              | Next, we will collect detailed inform                                                                                                                                                                                                                                                                                                                                                                                                                                                                                                                                                                                                                                                                                                                                                                                                                                                                                                                                                                                                                                                                                                                                                                                                                                                                                                                                                                                                                                                                                                                                                                                                                                                                                                                                                                                                                                                                                                                                                                                                                                                                                          | ation for each race or ethn  | icity selected.                             |                                    |
|                                                                          | Hispanic, Latino, or Spanish Black or African Am. Asian American Indian or Alaska Native Middle Eastern or North African Native Hawaiian or Other Pacific Islander Some other race or ethnicity What are NAME's White ethnicities? — Enter, for example, German, Irish, English, Italian, Polish, French, etc. Note, you may report more than                                                                                                                                    | You said that NAME is:                                                                                                                                                                                                                                                                                                                                                                                                                                                                                                                                                                                                                                                                                                                                                                                                                                                                                                                                                                                                                                                                                                                                                                                                                                                                                                                                                                                                                                                                                                                                                                                                                                                                                                                                                                                                                                                                                                                                                                                                                                                                                                         |                              |                                             |                                    |
|                                                                          | Black or African Am.  Asian  Asian  American Indian or Alaska Native  Middle Eastern or North African  Native Hawaiian or Other Pacific Islander  Some other race or ethnicity  What are NAME's White ethnicities? — Enter, for example, German, Irish, English, Italian, Folish, French, etc. Note, you may report more than                                                                                                                                                    | PARTY NOT THE PERSON NAMED OF THE PERSON NAMED IN COLUMN TO SERVICE AND ADDRESS OF THE PERSON NAMED IN COLUMN TO SERVICE AND ADDRESS OF THE PERSON NAMED IN COLUMN TO SERVICE AND ADDRESS OF THE PERSON NAMED IN COLUMN TO SERVICE AND ADDRESS OF THE PERSON NAMED IN COLUMN TO SERVICE AND ADDRESS OF THE PERSON NAMED IN COLUMN TO SERVICE AND ADDRESS OF THE PERSON NAMED IN COLUMN TO SERVICE AND ADDRESS OF THE PERSON NAMED IN COLUMN TO SERVICE AND ADDRESS OF THE PERSON NAMED IN COLUMN TO SERVICE AND ADDRESS OF THE PERSON NAMED IN COLUMN TO SERVICE AND ADDRESS OF THE PERSON NAMED IN COLUMN TO SERVICE AND ADDRESS OF THE PERSON NAMED IN COLUMN TO SERVICE AND ADDRESS OF THE PERSON NAMED IN COLUMN TO SERVICE AND ADDRESS OF THE PERSON NAMED IN COLUMN TO SERVICE AND ADDRESS OF THE PERSON NAMED IN COLUMN TO SERVICE AND ADDRESS OF THE PERSON NAMED IN COLUMN TO SERVICE AND ADDRESS OF THE PERSON NAMED IN COLUMN TO SERVICE AND ADDRESS OF THE PERSON NAMED IN COLUMN TO SERVICE AND ADDRESS OF THE PERSON NAMED IN COLUMN TO SERVICE AND ADDRESS OF THE PERSON NAMED IN COLUMN TO SERVICE AND ADDRESS OF THE PERSON NAMED IN COLUMN TO SERVICE AND ADDRESS OF THE PERSON NAMED IN COLUMN TO SERVICE AND ADDRESS OF THE PERSON NAMED IN COLUMN TO SERVICE AND ADDRESS OF THE PERSON NAMED IN COLUMN TO SERVICE AND ADDRESS OF THE PERSON NAMED IN COLUMN TO SERVICE AND ADDRESS OF THE PERSON NAMED IN COLUMN TO SERVICE AND ADDRESS OF THE PERSON NAMED IN COLUMN TO SERVICE AND ADDRESS OF THE PERSON NAMED IN COLUMN TO SERVICE AND ADDRESS OF THE PERSON NAMED IN COLUMN TO SERVICE AND ADDRESS OF THE PERSON NAMED IN COLUMN TO SERVICE AND ADDRESS OF THE PERSON NAMED IN COLUMN TO SERVICE AND ADDRESS OF THE PERSON NAMED IN COLUMN TO SERVICE AND ADDRESS OF THE PERSON NAMED IN COLUMN TO SERVICE AND ADDRESS OF THE PERSON NAMED IN COLUMN TO SERVICE AND ADDRESS OF THE PERSON NAMED IN COLUMN TO SERVICE AND ADDRESS OF THE PERSON NAMED IN COLUMN TO SERVICE AND ADDRESS OF THE PERSON NAMED IN COLUMN TO SERVICE AND ADDRESS OF THE PERSON NAMED IN COLUMN TO SERVICE AND ADDRESS OF TH |                              |                                             |                                    |
|                                                                          | Asian American Indian or Alaska Native Middle Eastern or North African Native Hawaiian or Olber Pacific Islander Some other race or ethnicity What are NAME's White ethnicities? — Enter, for example, German, Irish, English, Italian, Polish, French, etc. Note, you may report more than                                                                                                                                                                                      |                                                                                                                                                                                                                                                                                                                                                                                                                                                                                                                                                                                                                                                                                                                                                                                                                                                                                                                                                                                                                                                                                                                                                                                                                                                                                                                                                                                                                                                                                                                                                                                                                                                                                                                                                                                                                                                                                                                                                                                                                                                                                                                                |                              |                                             |                                    |
|                                                                          | American Indian or Alaska Native Middle Eastern or North African Native Hawaiian or Other Pacific Islander Some other race or ethnicity  What are NAME's White ethnicities? — Enter, for example, German, Irish, English, Italian, Folish, French, etc. Note, you may report more than                                                                                                                                                                                           |                                                                                                                                                                                                                                                                                                                                                                                                                                                                                                                                                                                                                                                                                                                                                                                                                                                                                                                                                                                                                                                                                                                                                                                                                                                                                                                                                                                                                                                                                                                                                                                                                                                                                                                                                                                                                                                                                                                                                                                                                                                                                                                                |                              |                                             |                                    |
|                                                                          | Middle Eastern or North African Native Hawaiian or Other Pacific Islander Some other race or ethnicity  What are NAME's White ethnicities? — Enter, for example, German, Irish, English, Italian, Folish, French, etc. Note, you may report more than                                                                                                                                                                                                                            |                                                                                                                                                                                                                                                                                                                                                                                                                                                                                                                                                                                                                                                                                                                                                                                                                                                                                                                                                                                                                                                                                                                                                                                                                                                                                                                                                                                                                                                                                                                                                                                                                                                                                                                                                                                                                                                                                                                                                                                                                                                                                                                                | e                            |                                             |                                    |
|                                                                          | Some other race or ethnicity  What are NAME's White ethnicities? — Enter, for example, German, brish, English, Italian, Polish, French, etc. Note, you may report more than                                                                                                                                                                                                                                                                                                      |                                                                                                                                                                                                                                                                                                                                                                                                                                                                                                                                                                                                                                                                                                                                                                                                                                                                                                                                                                                                                                                                                                                                                                                                                                                                                                                                                                                                                                                                                                                                                                                                                                                                                                                                                                                                                                                                                                                                                                                                                                                                                                                                |                              |                                             |                                    |
|                                                                          | What are NAME's White ethnicities? — Enter, for example, German, Irish, English, Italian, Polish, French, etc. Note, you may report more than                                                                                                                                                                                                                                                                                                                                    | Native Hawaiian or Other Pacific                                                                                                                                                                                                                                                                                                                                                                                                                                                                                                                                                                                                                                                                                                                                                                                                                                                                                                                                                                                                                                                                                                                                                                                                                                                                                                                                                                                                                                                                                                                                                                                                                                                                                                                                                                                                                                                                                                                                                                                                                                                                                               | Islander                     |                                             |                                    |
|                                                                          |                                                                                                                                                                                                                                                                                                                                                                                                                                                                                  | Some other race or ethnicity                                                                                                                                                                                                                                                                                                                                                                                                                                                                                                                                                                                                                                                                                                                                                                                                                                                                                                                                                                                                                                                                                                                                                                                                                                                                                                                                                                                                                                                                                                                                                                                                                                                                                                                                                                                                                                                                                                                                                                                                                                                                                                   |                              |                                             |                                    |
| Irish English Italian Polish French etc Note you may report more than    |                                                                                                                                                                                                                                                                                                                                                                                                                                                                                  | What are NAME's White ethnicitie                                                                                                                                                                                                                                                                                                                                                                                                                                                                                                                                                                                                                                                                                                                                                                                                                                                                                                                                                                                                                                                                                                                                                                                                                                                                                                                                                                                                                                                                                                                                                                                                                                                                                                                                                                                                                                                                                                                                                                                                                                                                                               | 99? — Enter for example Gen  | man Irish English Italian Polish French     | ato Note you may report more than  |
| man, English, Rahan, Folish, French, etc. Note, you may report more than |                                                                                                                                                                                                                                                                                                                                                                                                                                                                                  |                                                                                                                                                                                                                                                                                                                                                                                                                                                                                                                                                                                                                                                                                                                                                                                                                                                                                                                                                                                                                                                                                                                                                                                                                                                                                                                                                                                                                                                                                                                                                                                                                                                                                                                                                                                                                                                                                                                                                                                                                                                                                                                                | . — Eliter, for example, Gen | nan, man, Lighan, kasan, r olan, r lenon, e | to. Note, you may report more than |
|                                                                          |                                                                                                                                                                                                                                                                                                                                                                                                                                                                                  |                                                                                                                                                                                                                                                                                                                                                                                                                                                                                                                                                                                                                                                                                                                                                                                                                                                                                                                                                                                                                                                                                                                                                                                                                                                                                                                                                                                                                                                                                                                                                                                                                                                                                                                                                                                                                                                                                                                                                                                                                                                                                                                                |                              |                                             |                                    |
|                                                                          |                                                                                                                                                                                                                                                                                                                                                                                                                                                                                  |                                                                                                                                                                                                                                                                                                                                                                                                                                                                                                                                                                                                                                                                                                                                                                                                                                                                                                                                                                                                                                                                                                                                                                                                                                                                                                                                                                                                                                                                                                                                                                                                                                                                                                                                                                                                                                                                                                                                                                                                                                                                                                                                |                              |                                             |                                    |
|                                                                          |                                                                                                                                                                                                                                                                                                                                                                                                                                                                                  |                                                                                                                                                                                                                                                                                                                                                                                                                                                                                                                                                                                                                                                                                                                                                                                                                                                                                                                                                                                                                                                                                                                                                                                                                                                                                                                                                                                                                                                                                                                                                                                                                                                                                                                                                                                                                                                                                                                                                                                                                                                                                                                                | 200                          |                                             |                                    |
|                                                                          | Dravious May                                                                                                                                                                                                                                                                                                                                                                                                                                                                     | Dravious Novt                                                                                                                                                                                                                                                                                                                                                                                                                                                                                                                                                                                                                                                                                                                                                                                                                                                                                                                                                                                                                                                                                                                                                                                                                                                                                                                                                                                                                                                                                                                                                                                                                                                                                                                                                                                                                                                                                                                                                                                                                                                                                                                  |                              |                                             |                                    |
|                                                                          |                                                                                                                                                                                                                                                                                                                                                                                                                                                                                  | one group. (Help)                                                                                                                                                                                                                                                                                                                                                                                                                                                                                                                                                                                                                                                                                                                                                                                                                                                                                                                                                                                                                                                                                                                                                                                                                                                                                                                                                                                                                                                                                                                                                                                                                                                                                                                                                                                                                                                                                                                                                                                                                                                                                                              |                              |                                             |                                    |
|                                                                          |                                                                                                                                                                                                                                                                                                                                                                                                                                                                                  |                                                                                                                                                                                                                                                                                                                                                                                                                                                                                                                                                                                                                                                                                                                                                                                                                                                                                                                                                                                                                                                                                                                                                                                                                                                                                                                                                                                                                                                                                                                                                                                                                                                                                                                                                                                                                                                                                                                                                                                                                                                                                                                                |                              |                                             |                                    |
|                                                                          |                                                                                                                                                                                                                                                                                                                                                                                                                                                                                  |                                                                                                                                                                                                                                                                                                                                                                                                                                                                                                                                                                                                                                                                                                                                                                                                                                                                                                                                                                                                                                                                                                                                                                                                                                                                                                                                                                                                                                                                                                                                                                                                                                                                                                                                                                                                                                                                                                                                                                                                                                                                                                                                | 200                          |                                             |                                    |
|                                                                          | Dravious Nort                                                                                                                                                                                                                                                                                                                                                                                                                                                                    | Dravious Novt                                                                                                                                                                                                                                                                                                                                                                                                                                                                                                                                                                                                                                                                                                                                                                                                                                                                                                                                                                                                                                                                                                                                                                                                                                                                                                                                                                                                                                                                                                                                                                                                                                                                                                                                                                                                                                                                                                                                                                                                                                                                                                                  |                              |                                             |                                    |
|                                                                          | Previous Next                                                                                                                                                                                                                                                                                                                                                                                                                                                                    | Previous Next                                                                                                                                                                                                                                                                                                                                                                                                                                                                                                                                                                                                                                                                                                                                                                                                                                                                                                                                                                                                                                                                                                                                                                                                                                                                                                                                                                                                                                                                                                                                                                                                                                                                                                                                                                                                                                                                                                                                                                                                                                                                                                                  |                              |                                             |                                    |
|                                                                          |                                                                                                                                                                                                                                                                                                                                                                                                                                                                                  |                                                                                                                                                                                                                                                                                                                                                                                                                                                                                                                                                                                                                                                                                                                                                                                                                                                                                                                                                                                                                                                                                                                                                                                                                                                                                                                                                                                                                                                                                                                                                                                                                                                                                                                                                                                                                                                                                                                                                                                                                                                                                                                                |                              |                                             |                                    |















## Race 23 -- Combined with Write-Ins, with MENA, with "Which categories describe this person," with original instruction







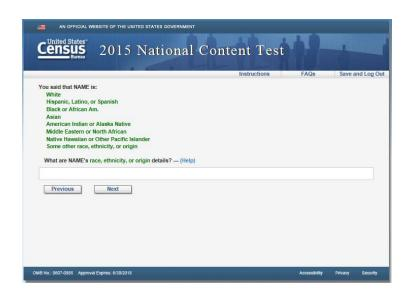












## Race 24 -- Combined with Write-Ins, with MENA, with "Which categories describe this person," with new instruction















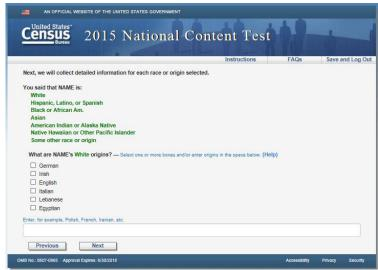




## PANELS 25 through 36: Combined Question 2 – Branching With Detailed Checkbox Screens

Race 25 -- Combined with Checkboxes, without MENA, with "Origin," with original instruction (CONTROL w/old AIAN instruction)





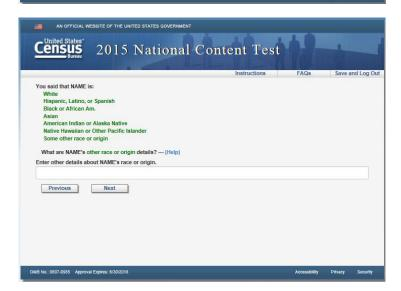






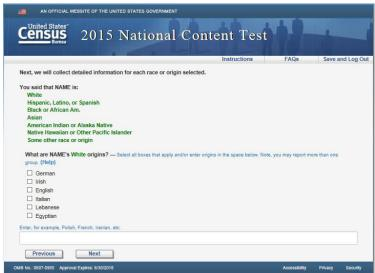






Race 26 -- Combined with Checkboxes, without MENA, with "Origin," with new instruction

















Race 27 -- Combined with Checkboxes, without MENA, with "Ethnicity," with original instruction



|                                                                               |                        | Instructions                | FAQs        | Save and Lo |
|-------------------------------------------------------------------------------|------------------------|-----------------------------|-------------|-------------|
| ext, we will collect detailed information for each race of                    |                        |                             | 1 Aug       | Save and Lo |
| ext, we will collect detailed information for each race of                    | or enimicity selecte   | u.                          |             |             |
| ou said that NAME is:                                                         |                        |                             |             |             |
| White                                                                         |                        |                             |             |             |
| Hispanic, Latino, or Spanish                                                  |                        |                             |             |             |
| Black or African Am.                                                          |                        |                             |             |             |
| Asian                                                                         |                        |                             |             |             |
| American Indian or Alaska Native<br>Native Hawaiian or Other Pacific Islander |                        |                             |             |             |
| Some other race or ethnicity                                                  |                        |                             |             |             |
| Some other race of entiricity                                                 |                        |                             |             |             |
| What are NAME's White ethnicities? - Select one or mo                         | ore boxes and/or enter | ethnicities in the space be | low. (Help) |             |
| German                                                                        |                        |                             |             |             |
| □ Irish                                                                       |                        |                             |             |             |
| □ English                                                                     |                        |                             |             |             |
| ☐ Italian                                                                     |                        |                             |             |             |
| □ Lebanese                                                                    |                        |                             |             |             |
| □ Egyptian                                                                    |                        |                             |             |             |
|                                                                               |                        |                             |             |             |







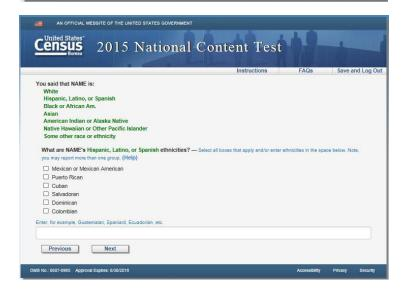


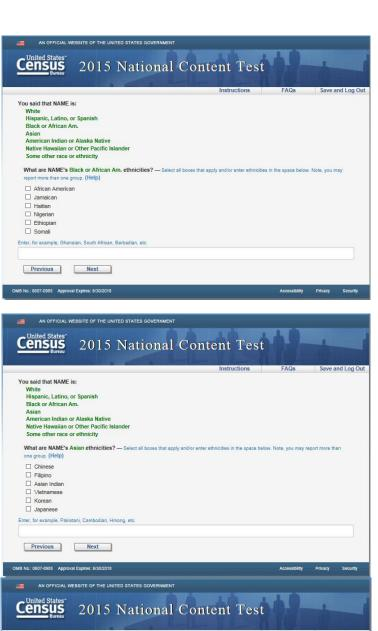




Race 28 -- Combined with Checkboxes, without MENA, with "Ethnicity," with new instruction







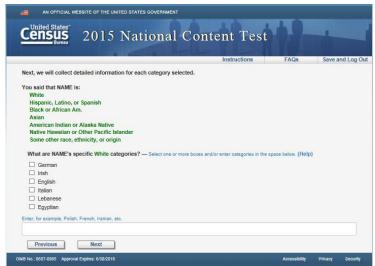






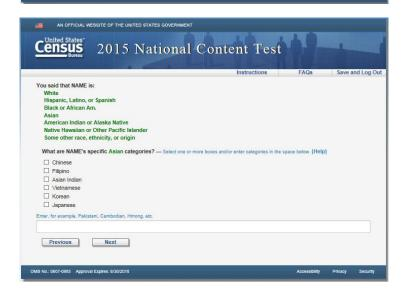
Race 29 -- Combined with Checkboxes, without MENA, with "Which categories describe this person," with original instruction

















Race 30 -- Combined with Checkboxes, without MENA, with "Which categories describe this person," with new instruction





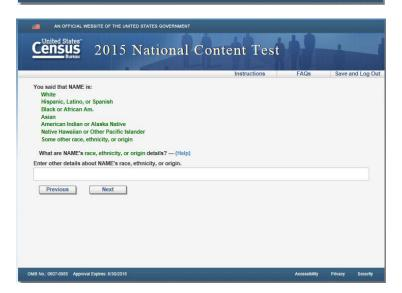












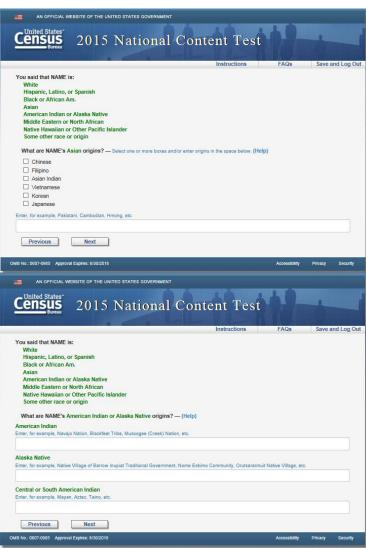
Race 31 -- Combined with Checkboxes, with MENA, with "Origin," with original instruction



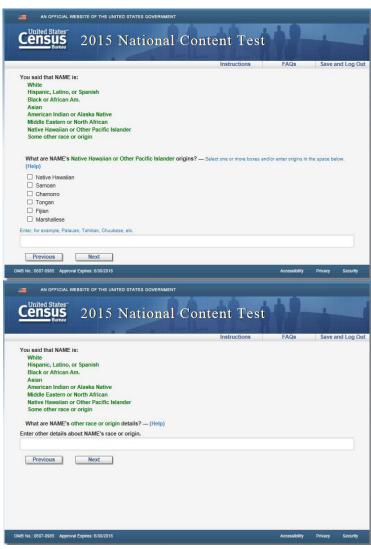
|                                                                    | Instructions                                | FAQs | Course     |     |
|--------------------------------------------------------------------|---------------------------------------------|------|------------|-----|
|                                                                    |                                             | FAQS | Save and L | go. |
| Next, we will collect detailed information for each race or origin | selected.                                   |      |            |     |
| You said that NAME is:                                             |                                             |      |            |     |
| White                                                              |                                             |      |            |     |
| Hispanic, Latino, or Spanish                                       |                                             |      |            |     |
| Black or African Am.<br>Asian                                      |                                             |      |            |     |
| Asian<br>American Indian or Alaska Native                          |                                             |      |            |     |
| Middle Eastern or North African                                    |                                             |      |            |     |
| Native Hawaiian or Other Pacific Islander                          |                                             |      |            |     |
| Some other race or origin                                          |                                             |      |            |     |
| What are NAME's White origins? — Select one or more boxes and      | (or enter orinins in the snace below (Help) |      |            |     |
| German                                                             | ***************************************     |      |            |     |
| ☐ Irish                                                            |                                             |      |            |     |
| □ English                                                          |                                             |      |            |     |
| □ Italian                                                          |                                             |      |            |     |
| □ Polish                                                           |                                             |      |            |     |
| □ French                                                           |                                             |      |            |     |
|                                                                    |                                             |      |            |     |
| Enter, for example, Scottish, Norwegian, Dutch, etc.               |                                             |      |            |     |











Race 32 -- Combined with Checkboxes, with MENA, with "Origin," with new instruction







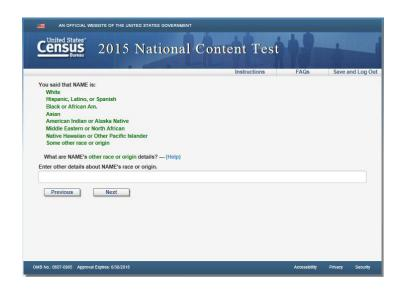




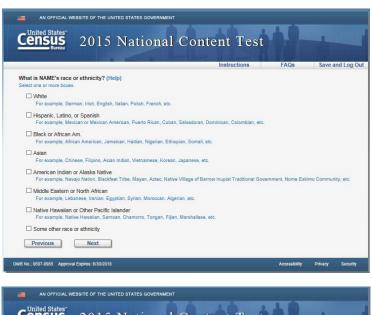








Race 33 -- Combined with Checkboxes, with MENA, with "Ethnicity," with original instruction



|                           |                                                                                                                                                                                                                                                                                                                                                                                                                                                                                                                                                                                                                                                                                                                                                                                                                                                                                                                                                                                                                                                                                                                                                                                                                                                                                                                                                                                                                                                                                                                                                                                                                                                                                                                                                                                                                                                                                                                                                                                                                                                                                                                                |                       |                         | Instructions                 | FAQs      | Save and  | LLo |
|---------------------------|--------------------------------------------------------------------------------------------------------------------------------------------------------------------------------------------------------------------------------------------------------------------------------------------------------------------------------------------------------------------------------------------------------------------------------------------------------------------------------------------------------------------------------------------------------------------------------------------------------------------------------------------------------------------------------------------------------------------------------------------------------------------------------------------------------------------------------------------------------------------------------------------------------------------------------------------------------------------------------------------------------------------------------------------------------------------------------------------------------------------------------------------------------------------------------------------------------------------------------------------------------------------------------------------------------------------------------------------------------------------------------------------------------------------------------------------------------------------------------------------------------------------------------------------------------------------------------------------------------------------------------------------------------------------------------------------------------------------------------------------------------------------------------------------------------------------------------------------------------------------------------------------------------------------------------------------------------------------------------------------------------------------------------------------------------------------------------------------------------------------------------|-----------------------|-------------------------|------------------------------|-----------|-----------|-----|
|                           | and the state of t |                       |                         |                              | 1 Auga    | Jave dire | LO  |
| Next, we will collect     | detailed informa                                                                                                                                                                                                                                                                                                                                                                                                                                                                                                                                                                                                                                                                                                                                                                                                                                                                                                                                                                                                                                                                                                                                                                                                                                                                                                                                                                                                                                                                                                                                                                                                                                                                                                                                                                                                                                                                                                                                                                                                                                                                                                               | ation for each race o | or ethnicity selected   | 5                            |           |           |     |
| You said that NAME        | is:                                                                                                                                                                                                                                                                                                                                                                                                                                                                                                                                                                                                                                                                                                                                                                                                                                                                                                                                                                                                                                                                                                                                                                                                                                                                                                                                                                                                                                                                                                                                                                                                                                                                                                                                                                                                                                                                                                                                                                                                                                                                                                                            |                       |                         |                              |           |           |     |
| White                     |                                                                                                                                                                                                                                                                                                                                                                                                                                                                                                                                                                                                                                                                                                                                                                                                                                                                                                                                                                                                                                                                                                                                                                                                                                                                                                                                                                                                                                                                                                                                                                                                                                                                                                                                                                                                                                                                                                                                                                                                                                                                                                                                |                       |                         |                              |           |           |     |
| Hispanic, Latino,         |                                                                                                                                                                                                                                                                                                                                                                                                                                                                                                                                                                                                                                                                                                                                                                                                                                                                                                                                                                                                                                                                                                                                                                                                                                                                                                                                                                                                                                                                                                                                                                                                                                                                                                                                                                                                                                                                                                                                                                                                                                                                                                                                |                       |                         |                              |           |           |     |
| Black or African<br>Asian | Am.                                                                                                                                                                                                                                                                                                                                                                                                                                                                                                                                                                                                                                                                                                                                                                                                                                                                                                                                                                                                                                                                                                                                                                                                                                                                                                                                                                                                                                                                                                                                                                                                                                                                                                                                                                                                                                                                                                                                                                                                                                                                                                                            |                       |                         |                              |           |           |     |
| Asian<br>American Indian  | or Alaska Natives                                                                                                                                                                                                                                                                                                                                                                                                                                                                                                                                                                                                                                                                                                                                                                                                                                                                                                                                                                                                                                                                                                                                                                                                                                                                                                                                                                                                                                                                                                                                                                                                                                                                                                                                                                                                                                                                                                                                                                                                                                                                                                              |                       |                         |                              |           |           |     |
| Middle Fastern o          |                                                                                                                                                                                                                                                                                                                                                                                                                                                                                                                                                                                                                                                                                                                                                                                                                                                                                                                                                                                                                                                                                                                                                                                                                                                                                                                                                                                                                                                                                                                                                                                                                                                                                                                                                                                                                                                                                                                                                                                                                                                                                                                                |                       |                         |                              |           |           |     |
| Native Hawaiian           |                                                                                                                                                                                                                                                                                                                                                                                                                                                                                                                                                                                                                                                                                                                                                                                                                                                                                                                                                                                                                                                                                                                                                                                                                                                                                                                                                                                                                                                                                                                                                                                                                                                                                                                                                                                                                                                                                                                                                                                                                                                                                                                                | Islander              |                         |                              |           |           |     |
| Some other race           | or ethnicity                                                                                                                                                                                                                                                                                                                                                                                                                                                                                                                                                                                                                                                                                                                                                                                                                                                                                                                                                                                                                                                                                                                                                                                                                                                                                                                                                                                                                                                                                                                                                                                                                                                                                                                                                                                                                                                                                                                                                                                                                                                                                                                   |                       |                         |                              |           |           |     |
|                           |                                                                                                                                                                                                                                                                                                                                                                                                                                                                                                                                                                                                                                                                                                                                                                                                                                                                                                                                                                                                                                                                                                                                                                                                                                                                                                                                                                                                                                                                                                                                                                                                                                                                                                                                                                                                                                                                                                                                                                                                                                                                                                                                |                       |                         |                              |           |           |     |
|                           | vvnite etnnicities                                                                                                                                                                                                                                                                                                                                                                                                                                                                                                                                                                                                                                                                                                                                                                                                                                                                                                                                                                                                                                                                                                                                                                                                                                                                                                                                                                                                                                                                                                                                                                                                                                                                                                                                                                                                                                                                                                                                                                                                                                                                                                             | sr Select one or mo   | re boxes and/or enter e | thnicities in the space belo | w. (neip) |           |     |
| ☐ German                  |                                                                                                                                                                                                                                                                                                                                                                                                                                                                                                                                                                                                                                                                                                                                                                                                                                                                                                                                                                                                                                                                                                                                                                                                                                                                                                                                                                                                                                                                                                                                                                                                                                                                                                                                                                                                                                                                                                                                                                                                                                                                                                                                |                       |                         |                              |           |           |     |
| ☐ Irish                   |                                                                                                                                                                                                                                                                                                                                                                                                                                                                                                                                                                                                                                                                                                                                                                                                                                                                                                                                                                                                                                                                                                                                                                                                                                                                                                                                                                                                                                                                                                                                                                                                                                                                                                                                                                                                                                                                                                                                                                                                                                                                                                                                |                       |                         |                              |           |           |     |
| ☐ English                 |                                                                                                                                                                                                                                                                                                                                                                                                                                                                                                                                                                                                                                                                                                                                                                                                                                                                                                                                                                                                                                                                                                                                                                                                                                                                                                                                                                                                                                                                                                                                                                                                                                                                                                                                                                                                                                                                                                                                                                                                                                                                                                                                |                       |                         |                              |           |           |     |
| ☐ Italian                 |                                                                                                                                                                                                                                                                                                                                                                                                                                                                                                                                                                                                                                                                                                                                                                                                                                                                                                                                                                                                                                                                                                                                                                                                                                                                                                                                                                                                                                                                                                                                                                                                                                                                                                                                                                                                                                                                                                                                                                                                                                                                                                                                |                       |                         |                              |           |           |     |
| ☐ Polish                  |                                                                                                                                                                                                                                                                                                                                                                                                                                                                                                                                                                                                                                                                                                                                                                                                                                                                                                                                                                                                                                                                                                                                                                                                                                                                                                                                                                                                                                                                                                                                                                                                                                                                                                                                                                                                                                                                                                                                                                                                                                                                                                                                |                       |                         |                              |           |           |     |
| ☐ French                  |                                                                                                                                                                                                                                                                                                                                                                                                                                                                                                                                                                                                                                                                                                                                                                                                                                                                                                                                                                                                                                                                                                                                                                                                                                                                                                                                                                                                                                                                                                                                                                                                                                                                                                                                                                                                                                                                                                                                                                                                                                                                                                                                |                       |                         |                              |           |           |     |
|                           | ttish, Norwegian, Di                                                                                                                                                                                                                                                                                                                                                                                                                                                                                                                                                                                                                                                                                                                                                                                                                                                                                                                                                                                                                                                                                                                                                                                                                                                                                                                                                                                                                                                                                                                                                                                                                                                                                                                                                                                                                                                                                                                                                                                                                                                                                                           | utch atc              |                         |                              |           |           |     |
|                           |                                                                                                                                                                                                                                                                                                                                                                                                                                                                                                                                                                                                                                                                                                                                                                                                                                                                                                                                                                                                                                                                                                                                                                                                                                                                                                                                                                                                                                                                                                                                                                                                                                                                                                                                                                                                                                                                                                                                                                                                                                                                                                                                | utch atc              |                         |                              |           |           |     |















Race 34 -- Combined with Checkboxes, with MENA, with "Ethnicity," with new instruction

















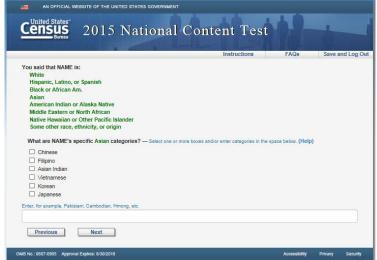


# Race 35 -- Combined with Checkboxes, with MENA, with "Which categories describe this person," with original instruction



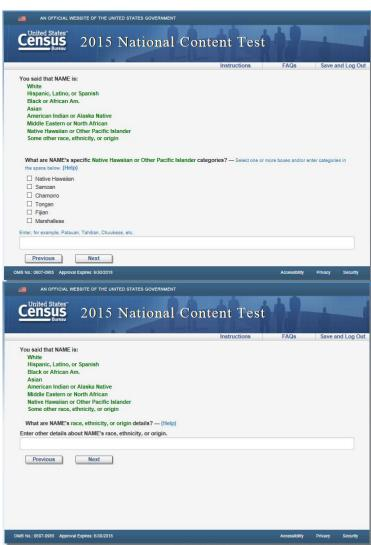












# Race 36 -- Combined with Checkboxes, with MENA, with "Which categories describe this person," with new instruction







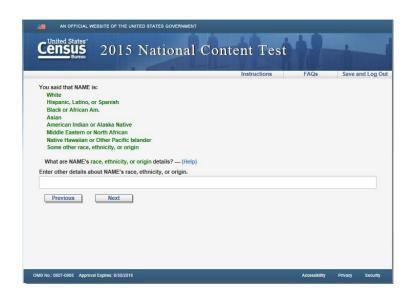












# Appendix B. 2015 NCT Paper-Based Question Designs Option A

| Man | erson t                                                                                                     | e or                                                                                                                     | moi                      | e bo                   | xes                                     | AN                                      | ID pr                  | int o                     | rigir      | 75.                             | igin          | 12                                           |                              |
|-----|-------------------------------------------------------------------------------------------------------------|--------------------------------------------------------------------------------------------------------------------------|--------------------------|------------------------|-----------------------------------------|-----------------------------------------|------------------------|---------------------------|------------|---------------------------------|---------------|----------------------------------------------|------------------------------|
| H   | No, no<br>Yes, N                                                                                            |                                                                                                                          |                          |                        |                                         |                                         |                        |                           | ong        | jin                             |               |                                              |                              |
| H   | Yes, P                                                                                                      |                                                                                                                          |                          |                        | all r                                   | MIII.,                                  | CHIC                   | an io                     |            |                                 |               |                                              |                              |
| H   | Yes, C                                                                                                      |                                                                                                                          |                          | en i                   |                                         |                                         |                        |                           |            |                                 |               |                                              |                              |
| ij  | Yes, a<br>examp<br>Spania                                                                                   | nothe                                                                                                                    | er Hir<br>alva           | dorar                  | i, Do                                   | omin                                    | ican,                  |                           |            |                                 |               |                                              |                              |
|     | -                                                                                                           | 2000                                                                                                                     | 35559                    | 1                      | 2000                                    | 1050                                    |                        |                           |            | -                               |               |                                              |                              |
|     |                                                                                                             | 4                                                                                                                        | -                        |                        |                                         |                                         |                        |                           | 4          | -                               |               | -                                            |                              |
|     | White                                                                                                       | – Pri                                                                                                                    | nt, fo                   | rexa                   | mp                                      | le, G                                   |                        |                           |            |                                 | sh, It        | taliar                                       | η,                           |
|     |                                                                                                             | -                                                                                                                        | -                        |                        | - 11                                    |                                         |                        |                           | +          | -                               | -             | -                                            |                              |
|     | Black of                                                                                                    |                                                                                                                          |                          |                        |                                         |                                         |                        |                           |            |                                 |               |                                              | an,                          |
|     |                                                                                                             | TOPIC                                                                                                                    |                          |                        |                                         |                                         |                        |                           | П          |                                 |               |                                              |                              |
|     | Americ                                                                                                      | an Ir                                                                                                                    | ndian                    | or A                   | lasi                                    | ka N                                    | ative                  | – Pri                     | ntn        | ame                             | of er         | nrolle                                       | ed or                        |
|     |                                                                                                             | al trib                                                                                                                  | be(s)<br>ec, i           | , for<br>Vative        | exa<br>Vil                              | mple<br>llage                           | of B                   | vajo I<br>arrow           | Va tio     | on, B                           | lackt         | eet i                                        | Tribe                        |
|     | Americ<br>princip<br>Mayan<br>Goven                                                                         | al trit<br>, Azt<br>nmer                                                                                                 | be(s)<br>ec, i           | , for<br>Vative        | exa<br>e Vil<br>Eski                    | mple<br>llage<br>imo (                  | of Ba                  | vajo I<br>arrow<br>nunit  | Va tio     | on, B<br>piat<br>lc. p          | lackt<br>Trad | leet i                                       | Tribe,<br>al                 |
|     | Americi<br>princip<br>Mayan<br>Goven                                                                        | al trit<br>, Azt<br>nmer                                                                                                 | be(s)<br>ec, i           | , for<br>Vative        | exa<br>e Vil<br>Eski                    | mple<br>llage<br>imo (                  | , Nav<br>of Bi<br>Comm | vajo I<br>arrow<br>nunit  | Va tio     | on, B<br>piat<br>lc. Z          | lackt<br>Trad | eet<br>itiona                                | Tribe,<br>al                 |
|     | Americ<br>princip<br>Mayan<br>Goven<br>Chines                                                               | el trit<br>, Azt<br>nmer                                                                                                 | be(s)<br>ec, h<br>nt, No | , for<br>Vative        | exa<br>e Vil<br>Eski<br>Vi<br>Ko        | mple<br>llage<br>imo (<br>etna<br>orear | , Nav<br>of Bi<br>Comm | vajo I<br>arrow<br>nunit  | Va tio     | on, B<br>priat<br>tc. p<br>Nati | lackt<br>Trad | eet litions                                  | Tribe,<br>al                 |
|     | Americi<br>princip<br>Mayan<br>Goven                                                                        | el trit<br>, Azt<br>nmen<br>se<br>Indiai<br>Asian<br>for ex                                                              | n<br>n - camp            | , for<br>Native<br>ome | exa<br>e Vil<br>Eski<br>Vik<br>Ko<br>Ja | mple<br>llage<br>imo (                  | , Nav<br>of Bi<br>Comm | vajo I<br>arrow<br>nunit  | Va tio     | Nati<br>Sam<br>Cha<br>Other     | ve H          | lawa<br>lawa<br>ro<br>acific<br>exa<br>Fijia | Tribe,                       |
|     | Americ<br>princip<br>Mayan<br>Govern<br>Chines<br>Filipino<br>Asian I<br>Otter I<br>Print, I                | el trit<br>, Azt<br>nmen<br>se<br>Indiai<br>Asian<br>for ex                                                              | n<br>n - camp            | , for<br>Native<br>ome | exa<br>e Vil<br>Eski<br>Vik<br>Ko<br>Ja | mple<br>llage<br>imo (<br>etna<br>orear | , Nav<br>of Bi<br>Comm | vajo I<br>arrow<br>nunit  | Va tio     | Nati<br>Sam<br>Cha<br>Other     | ve H          | lawa<br>lawa<br>ro<br>acific<br>exa<br>Fijia | Tribe,<br>al<br>iian<br>iian |
|     | Americ<br>princip<br>Mayan<br>Govern<br>Chines<br>Filipino<br>Asian I<br>Otter I<br>Print, I                | el trit<br>, Azt<br>nmen<br>se<br>Indiai<br>Asian<br>for ex                                                              | n<br>n - camp            | , for<br>Native<br>ome | exa<br>e Vil<br>Eski<br>Vik<br>Ko<br>Ja | mple<br>llage<br>imo (<br>etna<br>orear | , Nav<br>of Bi<br>Comm | vajo I<br>arrow<br>nunit  | Va tio     | Nati<br>Sam<br>Cha<br>Other     | ve H          | lawa<br>lawa<br>ro<br>acific<br>exa<br>Fijia | Tribe,<br>al<br>iian<br>iian |
|     | Americ<br>princip<br>Mayan<br>Govern<br>Chines<br>Filipino<br>Asian I<br>Otter I<br>Print, I                | al tril<br>, Azt<br>nmen<br>se<br>o<br>o<br>o<br>o<br>o<br>o<br>o<br>o<br>o<br>o<br>o<br>o<br>o<br>o<br>o<br>o<br>o<br>o | n<br>n = mamp<br>Damb    | , for<br>lativome      | Vik<br>Ko<br>Ja                         | mple<br>llage<br>imo (                  | , Nan<br>of B<br>Comm  | vajo I<br>narrow<br>nunit | Nation Inu | Nati<br>Sam<br>Cha<br>Other     | ve H          | lawa<br>lawa<br>ro<br>acific<br>exa<br>Fijia | Tribe,<br>al<br>iian<br>iian |
|     | Americ<br>princip<br>Mayen<br>Goven<br>Chines<br>Filipino<br>Asian<br>Other<br>Print, I<br>Pakists<br>Hmong | al tril<br>, Azt<br>nmen<br>se<br>o<br>o<br>o<br>o<br>o<br>o<br>o<br>o<br>o<br>o<br>o<br>o<br>o<br>o<br>o<br>o<br>o<br>o | n<br>n = mamp<br>Damb    | , for<br>lativome      | Vik<br>Ko<br>Ja                         | mple<br>llage<br>imo (                  | , Nan<br>of B<br>Comm  | vajo I<br>narrow<br>nunit | Nation Inu | Nati<br>Sam<br>Cha<br>Other     | ve H          | lawa<br>lawa<br>ro<br>acific<br>exa<br>Fijia | Tribe,<br>al<br>iian<br>iian |
|     | Americ<br>princip<br>Mayen<br>Goven<br>Chines<br>Filipino<br>Asian<br>Other<br>Print, I<br>Pakists<br>Hmong | al tril<br>, Azt<br>nmen<br>se<br>o<br>o<br>o<br>o<br>o<br>o<br>o<br>o<br>o<br>o<br>o<br>o<br>o<br>o<br>o<br>o<br>o<br>o | n<br>n = mamp<br>Damb    | , for<br>lativome      | Vik<br>Ko<br>Ja                         | mple<br>llage<br>imo (                  | , Nan<br>of B<br>Comm  | vajo I<br>narrow<br>nunit | Nation Inu | Nati<br>Sam<br>Cha<br>Other     | ve H          | lawa<br>lawa<br>ro<br>acific<br>exa<br>Fijia | Tribe,<br>al<br>iian<br>iian |
|     | Americ<br>princip<br>Mayen<br>Goven<br>Chines<br>Filipino<br>Asian<br>Other<br>Print, I<br>Pakists<br>Hmong | al tril<br>, Azt<br>nmen<br>se<br>o<br>o<br>o<br>o<br>o<br>o<br>o<br>o<br>o<br>o<br>o<br>o<br>o<br>o<br>o<br>o<br>o<br>o | n<br>n = mamp<br>Damb    | , for<br>lativome      | Vik<br>Ko<br>Ja                         | mple<br>llage<br>imo (                  | , Nan<br>of B<br>Comm  | vajo I<br>narrow<br>nunit | Nation Inu | Nati<br>Sam<br>Cha<br>Other     | ve H          | lawa<br>lawa<br>ro<br>acific<br>exa<br>Fijia | Tribe,<br>al<br>iian<br>iian |
|     | Americ<br>princip<br>Mayen<br>Goven<br>Chines<br>Filipino<br>Asian<br>Other<br>Print, I<br>Pakists<br>Hmong | al tril<br>, Azt<br>nmen<br>se<br>o<br>o<br>o<br>o<br>o<br>o<br>o<br>o<br>o<br>o<br>o<br>o<br>o<br>o<br>o<br>o<br>o<br>o | n<br>n = mamp<br>Damb    | , for<br>lativome      | Vik<br>Ko<br>Ja                         | mple<br>llage<br>imo (                  | , Nan<br>of B<br>Comm  | vajo I<br>narrow<br>nunit | Nation Inu | Nati<br>Sam<br>Cha<br>Other     | ve H          | lawa<br>lawa<br>ro<br>acific<br>exa<br>Fijia | Tribe,<br>al<br>iian<br>iian |
|     | Americ<br>princip<br>Mayen<br>Goven<br>Chines<br>Filipino<br>Asian<br>Other<br>Print, I<br>Pakists<br>Hmong | al tril<br>, Azt<br>nmen<br>se<br>o<br>o<br>o<br>o<br>o<br>o<br>o<br>o<br>o<br>o<br>o<br>o<br>o<br>o<br>o<br>o<br>o<br>o | n<br>n = mamp<br>Damb    | , for<br>lativome      | Vik<br>Ko<br>Ja                         | mple<br>llage<br>imo (                  | , Nan<br>of B<br>Comm  | vajo I<br>narrow<br>nunit | Nation Inu | Nati<br>Sam<br>Cha<br>Other     | ve H          | lawa<br>lawa<br>ro<br>acific<br>exa<br>Fijia | Tribe,<br>al<br>iian<br>iian |

# **Option C**

| Mari | erson 1 Hispanic, Latino, or Spanish?<br>k all boxes that apply AND print ethnicities in the spaces be<br>b, you may report more than one group.                                                                                                                                                                                                                                                                                                                                                                                                                                                                                                                                                                                                                                                                                                                                                                                                                                                                                                                                                                                                                                                                                                                                                                                                                                                                                                                                                                                                                                                                                                                                                                                                                                                                                                                                                                                                                                                                                                                                                                              |
|------|-------------------------------------------------------------------------------------------------------------------------------------------------------------------------------------------------------------------------------------------------------------------------------------------------------------------------------------------------------------------------------------------------------------------------------------------------------------------------------------------------------------------------------------------------------------------------------------------------------------------------------------------------------------------------------------------------------------------------------------------------------------------------------------------------------------------------------------------------------------------------------------------------------------------------------------------------------------------------------------------------------------------------------------------------------------------------------------------------------------------------------------------------------------------------------------------------------------------------------------------------------------------------------------------------------------------------------------------------------------------------------------------------------------------------------------------------------------------------------------------------------------------------------------------------------------------------------------------------------------------------------------------------------------------------------------------------------------------------------------------------------------------------------------------------------------------------------------------------------------------------------------------------------------------------------------------------------------------------------------------------------------------------------------------------------------------------------------------------------------------------------|
|      | No, not Hispanic, Latino, or Spanish                                                                                                                                                                                                                                                                                                                                                                                                                                                                                                                                                                                                                                                                                                                                                                                                                                                                                                                                                                                                                                                                                                                                                                                                                                                                                                                                                                                                                                                                                                                                                                                                                                                                                                                                                                                                                                                                                                                                                                                                                                                                                          |
|      | Yes, Mexican, Mexican Am., Chicano                                                                                                                                                                                                                                                                                                                                                                                                                                                                                                                                                                                                                                                                                                                                                                                                                                                                                                                                                                                                                                                                                                                                                                                                                                                                                                                                                                                                                                                                                                                                                                                                                                                                                                                                                                                                                                                                                                                                                                                                                                                                                            |
|      | Yes, Puerto Rican                                                                                                                                                                                                                                                                                                                                                                                                                                                                                                                                                                                                                                                                                                                                                                                                                                                                                                                                                                                                                                                                                                                                                                                                                                                                                                                                                                                                                                                                                                                                                                                                                                                                                                                                                                                                                                                                                                                                                                                                                                                                                                             |
|      | Yes, Cuban                                                                                                                                                                                                                                                                                                                                                                                                                                                                                                                                                                                                                                                                                                                                                                                                                                                                                                                                                                                                                                                                                                                                                                                                                                                                                                                                                                                                                                                                                                                                                                                                                                                                                                                                                                                                                                                                                                                                                                                                                                                                                                                    |
|      | Yes, another Hispanic, Latino, or Spanish ethnicity – Print, for example, Salvadoran, Dominican, Colombian, Guatemalan, Spaniard, Ecuadorian, etc.                                                                                                                                                                                                                                                                                                                                                                                                                                                                                                                                                                                                                                                                                                                                                                                                                                                                                                                                                                                                                                                                                                                                                                                                                                                                                                                                                                                                                                                                                                                                                                                                                                                                                                                                                                                                                                                                                                                                                                            |
|      |                                                                                                                                                                                                                                                                                                                                                                                                                                                                                                                                                                                                                                                                                                                                                                                                                                                                                                                                                                                                                                                                                                                                                                                                                                                                                                                                                                                                                                                                                                                                                                                                                                                                                                                                                                                                                                                                                                                                                                                                                                                                                                                               |
| Mari | at is Person 1's race? k all boxes that apply AND print ethnicities in the spaces be an your may report more than one group. White – Print, for example, German, Irish, English, Italian, Polish, French, etc. 2                                                                                                                                                                                                                                                                                                                                                                                                                                                                                                                                                                                                                                                                                                                                                                                                                                                                                                                                                                                                                                                                                                                                                                                                                                                                                                                                                                                                                                                                                                                                                                                                                                                                                                                                                                                                                                                                                                              |
|      | rienal, etc. g                                                                                                                                                                                                                                                                                                                                                                                                                                                                                                                                                                                                                                                                                                                                                                                                                                                                                                                                                                                                                                                                                                                                                                                                                                                                                                                                                                                                                                                                                                                                                                                                                                                                                                                                                                                                                                                                                                                                                                                                                                                                                                                |
|      |                                                                                                                                                                                                                                                                                                                                                                                                                                                                                                                                                                                                                                                                                                                                                                                                                                                                                                                                                                                                                                                                                                                                                                                                                                                                                                                                                                                                                                                                                                                                                                                                                                                                                                                                                                                                                                                                                                                                                                                                                                                                                                                               |
|      | Black or African Am. – Print, for example, African American,<br>Jamaican, Haitian, Nigerian, Ethiopian, Somali, etc. ⊋                                                                                                                                                                                                                                                                                                                                                                                                                                                                                                                                                                                                                                                                                                                                                                                                                                                                                                                                                                                                                                                                                                                                                                                                                                                                                                                                                                                                                                                                                                                                                                                                                                                                                                                                                                                                                                                                                                                                                                                                        |
|      | American Indian or Alaska Native – Print, for example, Navajo<br>Nation, Blackfeet Tribe, Mayan, Aztec, Native Village of Barrow<br>Inupiat Traditional Government, Nome Eskimo Community, etc.                                                                                                                                                                                                                                                                                                                                                                                                                                                                                                                                                                                                                                                                                                                                                                                                                                                                                                                                                                                                                                                                                                                                                                                                                                                                                                                                                                                                                                                                                                                                                                                                                                                                                                                                                                                                                                                                                                                               |
|      |                                                                                                                                                                                                                                                                                                                                                                                                                                                                                                                                                                                                                                                                                                                                                                                                                                                                                                                                                                                                                                                                                                                                                                                                                                                                                                                                                                                                                                                                                                                                                                                                                                                                                                                                                                                                                                                                                                                                                                                                                                                                                                                               |
|      | Chinese                                                                                                                                                                                                                                                                                                                                                                                                                                                                                                                                                                                                                                                                                                                                                                                                                                                                                                                                                                                                                                                                                                                                                                                                                                                                                                                                                                                                                                                                                                                                                                                                                                                                                                                                                                                                                                                                                                                                                                                                                                                                                                                       |
|      | Filipino 🗆 Korean 🗀 Samoan                                                                                                                                                                                                                                                                                                                                                                                                                                                                                                                                                                                                                                                                                                                                                                                                                                                                                                                                                                                                                                                                                                                                                                                                                                                                                                                                                                                                                                                                                                                                                                                                                                                                                                                                                                                                                                                                                                                                                                                                                                                                                                    |
|      | Asian Indian   Japanese   Chamorro                                                                                                                                                                                                                                                                                                                                                                                                                                                                                                                                                                                                                                                                                                                                                                                                                                                                                                                                                                                                                                                                                                                                                                                                                                                                                                                                                                                                                                                                                                                                                                                                                                                                                                                                                                                                                                                                                                                                                                                                                                                                                            |
|      | Other Asian – ☐ Other Pacific Island Print, for example, Pakistani, Cambodian, Hmong, etc.   Other Pacific Island Print, for example, Tongan, Fijian, Marshallese, etc.   ✓                                                                                                                                                                                                                                                                                                                                                                                                                                                                                                                                                                                                                                                                                                                                                                                                                                                                                                                                                                                                                                                                                                                                                                                                                                                                                                                                                                                                                                                                                                                                                                                                                                                                                                                                                                                                                                                                                                                                                   |
|      |                                                                                                                                                                                                                                                                                                                                                                                                                                                                                                                                                                                                                                                                                                                                                                                                                                                                                                                                                                                                                                                                                                                                                                                                                                                                                                                                                                                                                                                                                                                                                                                                                                                                                                                                                                                                                                                                                                                                                                                                                                                                                                                               |
|      | And the test of the first of the test of test of test of the test of the test of the test of the test |
|      | Middle Eastern or North African – Print, for example, Lebanese,<br>Iranian, Egyptian, Syrian, Moroccan, Algerian, etc.                                                                                                                                                                                                                                                                                                                                                                                                                                                                                                                                                                                                                                                                                                                                                                                                                                                                                                                                                                                                                                                                                                                                                                                                                                                                                                                                                                                                                                                                                                                                                                                                                                                                                                                                                                                                                                                                                                                                                                                                        |
|      |                                                                                                                                                                                                                                                                                                                                                                                                                                                                                                                                                                                                                                                                                                                                                                                                                                                                                                                                                                                                                                                                                                                                                                                                                                                                                                                                                                                                                                                                                                                                                                                                                                                                                                                                                                                                                                                                                                                                                                                                                                                                                                                               |
|      |                                                                                                                                                                                                                                                                                                                                                                                                                                                                                                                                                                                                                                                                                                                                                                                                                                                                                                                                                                                                                                                                                                                                                                                                                                                                                                                                                                                                                                                                                                                                                                                                                                                                                                                                                                                                                                                                                                                                                                                                                                                                                                                               |
|      | Some other race – Print race or ethnicity.                                                                                                                                                                                                                                                                                                                                                                                                                                                                                                                                                                                                                                                                                                                                                                                                                                                                                                                                                                                                                                                                                                                                                                                                                                                                                                                                                                                                                                                                                                                                                                                                                                                                                                                                                                                                                                                                                                                                                                                                                                                                                    |

# Option D1

| - France | White – Print, for example, German, Irish, English, Italian, Lebanese,<br>Egyptian, etc.⊋                                                                                                                                                  |
|----------|--------------------------------------------------------------------------------------------------------------------------------------------------------------------------------------------------------------------------------------------|
|          |                                                                                                                                                                                                                                            |
|          | Hispanic, Latino, or Spanish origin — Print, for example, Mexica or Medican American, Puerto Rican, Cuben, Salvadoran, Dominican, Colombian, etc. g                                                                                        |
|          |                                                                                                                                                                                                                                            |
|          | Black or African Am. – Print, for example, African American, Jamaican, Haltian, Nigerian, Ethiopian, Somail, etc. 🛫                                                                                                                        |
|          | Asian – Print, for example, Chinese, Flipino, Asian Indian, Vietnamese<br>Korean, Japanese, etc. g                                                                                                                                         |
|          | American Indian or Alaska Native — Print name of enrolled or<br>principal tribe(s), for example, Navab Nation, Blackfeet Tribe, Mayan,<br>Azlec, Native Village of Bairow Inuplat Traditional Government,<br>Nome Eskimo Community, etc. ; |
|          |                                                                                                                                                                                                                                            |
|          | Native Hawaiian or Other Pacific Islander – Print for example.                                                                                                                                                                             |
|          | Native Hawaiian, Samoan, Chamorro, Tongan, Fijian, Marshallese, etc.                                                                                                                                                                       |
|          |                                                                                                                                                                                                                                            |
|          |                                                                                                                                                                                                                                            |

# Option D2

| Whi<br>Leb          |      |                       |                |              |     | ole, (          | 3em   | an,   | Iris | h, E | ngli | sh, I          | talia     | ın,  |    |
|---------------------|------|-----------------------|----------------|--------------|-----|-----------------|-------|-------|------|------|------|----------------|-----------|------|----|
|                     |      |                       |                |              |     |                 |       |       | Ī    |      |      |                |           | Т    | Ī  |
|                     | ican | orl                   | <i>Mex</i>     | ican         | Am  | enica<br>etc.   | in, P |       |      |      |      |                |           |      | do |
|                     |      |                       |                |              |     | - Prir          |       |       |      |      |      |                |           | nica | n, |
|                     |      |                       |                |              |     |                 |       |       | ī    |      | П    |                | Т         | Т    | Ī  |
|                     |      |                       |                |              |     | ole, (<br>ipani |       |       |      | pina | , As | ian            | Indi      | an,  |    |
| 1                   |      |                       |                |              |     | Ш               |       |       |      |      |      |                |           |      |    |
| May                 | emr  | ne nt                 | , No           | me           | ESR | umo             | Com   | mur   |      | -    |      |                |           | +    |    |
| Gov                 | ve H | law:                  | alian          | n or         | Ott | ner F           | acifi | ic Is | lan  | der  | - P  | rint,<br>Tjiai | for       | exar | пр |
| Nati<br>Nati        | ve H | law:                  | alian          | n or         | Ott | ner F           | acifi | ic Is | lan  | der  | - P  | rint,<br>Tjiar | for<br>n, | exar | np |
| Nati<br>Nati        | ve H | lawa<br>lawa<br>lese, | alian<br>alian | n or<br>, Sa | Oth | ner F           | acifi | ic Is | lan  | der  | – Pi | ijiai          | for       | exar | np |
| Nati<br>Nati<br>Mar | ve H | lawa<br>lawa<br>lese, | alian<br>alian | n or<br>, Sa | Oth | ner F           | acifi | ic Is | lan  | der  | – Pi | ijiai          | for       | ехаг | пр |

# Option G

| Hispanic, Latino, or Spanish origin — Print, for example, Mexican or Mexican American, Puerto Rican, Cuban, Salva don Dominican, Colombian, etc.   Black or African Am. — Print, for example, African American, Jamaican, Haitian, Nigerian, Ethiopian, Somali, etc.   Asian — Print, for example, Chinese, Filipino, Asian Indian, Vietnamese, Korean, Japanese, etc.   American Indian or Alaska Native — Print, for example, Navay, Nation, Blackfeet Tribe, Mayan, Azlec, Native Village of Barrow Inupiat Traditional Government, Nome Eskimo Community, etc.  Middle Eastern or North African — Print, for example, Lebane Iranian, Egyptian, Syrian, Moroccan, Algerian, etc.   Native Hawaiian or Other Pacific Islander — Print, for example Native Hawaiian, Samoan, Chamorro, Tongan, Fijian, Marshallese, etc.   Some other race or origin — Print race or origin.   Some other race or origin — Print race or origin.   Some other race or origin — Print race or origin.   Some other race or origin — Print race or origin.   Some other race or origin — Print race or origin.   Some other race or origin — Print race or origin.   Some other race or origin — Print race or origin.   Some other race or origin — Print race or origin.   Some other race or origin — Print race or origin.   Some other race or origin — Print race or origin.   Some other race or origin — Print race or origin.   Some other race or origin — Print race or origin.   Some other race or origin — Print race or origin.   Some other race or origin — Print race or origin.   Some other race or origin — Print race or origin.   Some other race or origin — Print race or origin.   Some other race or origin — Print race or origin.                                                                                                                                                                                                                                                                                                                                                                                |   |     |      | etc.     |       | or ex | amį  | ole, | Gen   | nan,          | Iris        | h, E     | ngli   | sh, I | talia | ın, F       | Palis |
|-------------------------------------------------------------------------------------------------------------------------------------------------------------------------------------------------------------------------------------------------------------------------------------------------------------------------------------------------------------------------------------------------------------------------------------------------------------------------------------------------------------------------------------------------------------------------------------------------------------------------------------------------------------------------------------------------------------------------------------------------------------------------------------------------------------------------------------------------------------------------------------------------------------------------------------------------------------------------------------------------------------------------------------------------------------------------------------------------------------------------------------------------------------------------------------------------------------------------------------------------------------------------------------------------------------------------------------------------------------------------------------------------------------------------------------------------------------------------------------------------------------------------------------------------------------------------------------------------------------------------------------------------------------------------------------------------------------------------------------------------------------------------------------------------------------------------------------------------------------------------------------------------------------------------------------------------------------------------------------------------------------------------------------------------------------------------------------------------------------------------------|---|-----|------|----------|-------|-------|------|------|-------|---------------|-------------|----------|--------|-------|-------|-------------|-------|
| Mexican or Mexican American, Puerto Rican, Cuban, Salvador Dominican, Colombian, etc.   Black or African Am. — Print, for example, African American, Jamaican, Haitian, Nigerian, Ethiopian, Somali, etc.   Asian — Print, for example, Chinese, Filipino, Asian Indian, Vietnamese, Korean, Japanese, etc.   American Indian or Alaska Native — Print, for example, Nava, Nation, Blackfeet Tribe, Mayan, Aztec, Native Village of Barrow Inupiat Traditional Government, Nome Eskimo Community, etc.  Middle Eastern or North African — Print, for example, Lebane Iranian, Egyptian, Syrian, Moroccan, Algerian, etc.   Native Hawaiian or Other Pacific Islander — Print, for example Native Hawaiian, Samoan, Chamorro, Tongan, Fijian, Marshallese, etc.   Native Hawaiian, Samoan, Chamorro, Tongan, Fijian, Marshallese, etc.   Page 18                                                                                                                                                                                                                                                                                                                                                                                                                                                                                                                                                                                                                                                                                                                                                                                                                                                                                                                                                                                                                                                                                                                                                                                                                                                                               |   |     |      |          |       |       |      |      |       |               | Ť           | İ        |        |       |       |             |       |
| Asian – Print, for example, Chinese, Filipino, Asian Indian, Vietnamese, Korean, Japanese, etc.   American Indian or Alaska Native – Print, for example, Nava, Nation, Blackfeet Tribe, Mayan, Aztec, Native Village of Barrow Inupiat Traditional Government, Nome Eskimo Community, etc.  Middle Eastern or North African – Print, for example, Lebane Iranian, Egyptian, Syrian, Moroccan, Algerian, etc.   Native Hawaiian or Other Pacific Islander – Print, for example Native Hawaiian, Samoan, Chamorro, Tongan, Fijian, Marshallese, etc.   ■ Native Hawaiian, Samoan, Chamorro, Tongan, Fijian, Marshallese, etc.   ■ Print for example Native Hawaiian or Other Pacific Islander – Print, for example Native Hawaiian, Samoan, Chamorro, Tongan, Fijian, Marshallese, etc.   ■ Print for example Native Hawaiian or Other Pacific Islander – Print, for example Native Hawaiian, Samoan, Chamorro, Tongan, Fijian, Marshallese, etc.   ■ Print for example Native – Print for example Native Hawaiian or Other Pacific Islander – Print for example Native Hawaiian, Samoan, Chamorro, Tongan, Fijian, Marshallese, etc.   ■ Print for example Native – Print for example Native Hawaiian or Other Pacific Islander – Print for example Native Hawaiian or Other Pacific Islander – Print for example Native Hawaiian or Other Pacific Islander – Print for example Native Hawaiian or Other Pacific Islander – Print for example Native Hawaiian or Other Pacific Islander – Print for example Native Hawaiian or Other Pacific Islander – Print for example Native Hawaiian or Other Pacific Islander – Print for example Native Hawaiian or Other Pacific Islander – Print for example Native Hawaiian or Other Pacific Islander – Print for example Native Hawaiian or Other Pacific Islander – Print for example Native Hawaiian or Other Pacific Islander – Print for example Native Hawaiian or Other Pacific Islander – Print for example Native Hawaiian or Other Pacific Islander – Print for example Native Hawaiian or Other Pacific Islander – Print for example Native Hawaiian or Other Pacific Isl |   | Me  | oca  | n or     | Mex   | cican | Am   | eric | an, i | rigir<br>Puer | n –<br>to F | Print    | , for  | r exa | amp   | le,<br>alva | dora  |
| Asian – Print, for example, Chinese, Filipino, Asian Indian, Vietnamese, Korean, Japanese, etc.   American Indian or Alaska Native – Print, for example, Nava, Nation, Blackfeet Tribe, Mayan, Aztec, Native Village of Barrow Inupiat Traditional Government, Nome Eskimo Community, etc.  Middle Eastern or North African – Print, for example, Lebane Iranian, Egyptian, Syrian, Moroccan, Algerian, etc.   Native Hawaiian or Other Pacific Islander – Print, for example Native Hawaiian, Samoan, Chamorro, Tongan, Fijian, Marshallese, etc.   Native Hawaiian, Samoan, Chamorro, Tongan, Fijian,                                                                                                                                                                                                                                                                                                                                                                                                                                                                                                                                                                                                                                                                                                                                                                                                                                                                                                                                                                                                                                                                                                                                                                                                                                                                                                                                                                                                                                                                                                                       |   |     |      |          |       |       |      |      |       |               |             |          |        |       |       | erica       | n,    |
| Native Hawaiian or Other Pacific Islander − Print, for example Native Hawaiian, Samoan, Chamorro, Tongan, Fijian, Marshallese, etc.       Native Hawaiian, Samoan, Chamorro, Tongan, Fijian, Marshallese, etc.      Panalase Print, for example, Lebane Iranian, Egyptian, Syrian, Moroccan, Algerian, etc.      Native Hawaiian, Samoan, Chamorro, Tongan, Fijian, Marshallese, etc.      Panalase Print, for example Native Hawaiian, Samoan, Chamorro, Tongan, Fijian, Marshallese, etc.      Panalase Print, for example Native Hawaiian, Samoan, Chamorro, Tongan, Fijian, Marshallese, etc.      Panalase Print, for example Native Hawaiian, Samoan, Chamorro, Tongan, Fijian, Marshallese, etc.      Panalase Print, for example Native Hawaiian, Samoan, Chamorro, Tongan, Fijian, Marshallese, etc.      Panalase Print, for example Native Hawaiian, Samoan, Chamorro, Tongan, Fijian, Marshallese, etc.      Panalase Print, for example Native Hawaiian, Samoan, Chamorro, Tongan, Fijian, Marshallese, etc.      Panalase Print, for example Native Hawaiian, Samoan, Chamorro, Tongan, Fijian, Marshallese, etc.      Panalase Print, for example Native Hawaiian, Samoan, Chamorro, Tongan, Fijian, Marshallese, etc.      Panalase Print, for example Native Hawaiian, Samoan, Chamorro, Tongan, Fijian, Marshallese, etc.      Panalase Print, for example Native Hawaiian, Samoan, Chamorro, Tongan, Fijian, Marshallese, etc.      Panalase Print, for example Native Hawaiian, Samoan, Chamorro, Tongan, Fijian, Marshallese, etc.      Panalase Print, for example Native Hawaiian, Samoan, Chamorro, Tongan, Fijian, Marshallese, etc.      Panalase Print, for example Native Hawaiian, Samoan, Chamorro, Tongan, Fijian, Marshallese, etc.      Panalase Print, for example Native Hawaiian, Samoan, Chamorro, Tongan, Fijian, Marshallese, etc.      Panalase Print, for example Native Hawaiian, Samoan, Chamorro, Tongan, Fijian, Marshallese, etc.      Panalase Print, for example Native Hawaiian, Samoan, Chamorro, Tongan, Fijian, Marshallese, etc.      Panalase Print, for example N      |   | Jan | naic | an, r    | tam   | an, r | vige | nan, | Ein   | юрка          | ın, ı       | Som      | 811, 6 | enc.  | Z     |             | î     |
| Native Hawaiian or Other Pacific Islander − Print, for example Native Hawaiian, Samoan, Chamorro, Tongan, Fijian, Marshallese, etc.       Native Hawaiian, Samoan, Chamorro, Tongan, Fijian, Marshallese, etc.      Panalase Print, for example, Lebane Iranian, Egyptian, Syrian, Moroccan, Algerian, etc.      Native Hawaiian, Samoan, Chamorro, Tongan, Fijian, Marshallese, etc.      Panalase Print, for example Native Hawaiian, Samoan, Chamorro, Tongan, Fijian, Marshallese, etc.      Panalase Print, for example Native Hawaiian, Samoan, Chamorro, Tongan, Fijian, Marshallese, etc.      Panalase Print, for example Native Hawaiian, Samoan, Chamorro, Tongan, Fijian, Marshallese, etc.      Panalase Print, for example Native Hawaiian, Samoan, Chamorro, Tongan, Fijian, Marshallese, etc.      Panalase Print, for example Native Hawaiian, Samoan, Chamorro, Tongan, Fijian, Marshallese, etc.      Panalase Print, for example Native Hawaiian, Samoan, Chamorro, Tongan, Fijian, Marshallese, etc.      Panalase Print, for example Native Hawaiian, Samoan, Chamorro, Tongan, Fijian, Marshallese, etc.      Panalase Print, for example Native Hawaiian, Samoan, Chamorro, Tongan, Fijian, Marshallese, etc.      Panalase Print, for example Native Hawaiian, Samoan, Chamorro, Tongan, Fijian, Marshallese, etc.      Panalase Print, for example Native Hawaiian, Samoan, Chamorro, Tongan, Fijian, Marshallese, etc.      Panalase Print, for example Native Hawaiian, Samoan, Chamorro, Tongan, Fijian, Marshallese, etc.      Panalase Print, for example Native Hawaiian, Samoan, Chamorro, Tongan, Fijian, Marshallese, etc.      Panalase Print, for example Native Hawaiian, Samoan, Chamorro, Tongan, Fijian, Marshallese, etc.      Panalase Print, for example Native Hawaiian, Samoan, Chamorro, Tongan, Fijian, Marshallese, etc.      Panalase Print, for example Native Hawaiian, Samoan, Chamorro, Tongan, Fijian, Marshallese, etc.      Panalase Print, for example Native Hawaiian, Samoan, Chamorro, Tongan, Fijian, Marshallese, etc.      Panalase Print, for example N      |   |     |      |          |       |       |      |      | 1     |               | -           | H        |        |       |       | H           | +     |
| Nation, Blackfeet Tribe, Mayan, Aztec, Native Village of Barrow Inupiat Traditional Government, Nome Eskimo Community, etc.  Middle Eastern or North African — Print, for example, Lebane Iranian, Egyptian, Syrian, Moroccan, Algerian, etc.   Native Hawaiian or Other Pacific Islander — Print, for example Native Hawaiian, Samoan, Chamorro, Tongan, Fijian, Marshallese, etc.   Native Hawaiian, Samoan, Chamorro, Tongan, Fijian, Marshallese, etc.   ■ Native Hawaiian or Other Pacific Islander — Print, for example Native Hawaiian, Samoan, Chamorro, Tongan, Fijian, Marshallese, etc.   ■ Native Hawaiian or Other Pacific Islander — Print, for example Native Hawaiian, Samoan, Chamorro, Tongan, Fijian, Marshallese, etc.   ■ Native Hawaiian or Other Pacific Islander — Print, for example Native Hawaiian, Samoan, Chamorro, Tongan, Fijian, Marshallese, etc.   ■ Native Hawaiian or Other Pacific Islander — Print, for example Native Hawaiian, Samoan, Chamorro, Tongan, Fijian, Marshallese, etc.   ■ Native Hawaiian or Other Pacific Islander — Print, for example Native Hawaiian, Samoan, Chamorro, Tongan, Fijian, Marshallese, etc.   ■ Native Hawaiian or Other Pacific Islander — Print, for example Native Hawaiian, Samoan, Chamorro, Tongan, Fijian, Marshallese, etc.   ■ Native Hawaiian or Other Pacific Islander — Print, for example Native Hawaiian, Samoan, Chamorro, Tongan, Fijian, Marshallese, etc.   ■ Native Hawaiian or Other Pacific Islander — Print, for example Native Hawaiian, Samoan, Chamorro, Tongan, Fijian, Marshallese, etc.   ■ Native Hawaiian or Other Pacific Islander — Print, for example Native Hawaiian, Samoan, Chamorro, Tongan, Fijian, Marshallese, etc.   ■ Native Hawaiian or Other Pacific Islander — Print, for example Native Hawaiian, Samoan, Chamorro, Tongan, Fijian, Marshallese, etc.   ■ Native Hawaiian or Other Pacific Islander — Print, for example Native Hawaiian, Printe Native  |   |     |      |          |       |       |      |      |       |               |             | pino     | , As   | ian   | Indi  | an,         |       |
| Nation, Blackfeet Tribe, Mayan, Aztec, Native Village of Barrow Inupiat Traditional Government, Nome Eskimo Community, etc.  Middle Eastern or North African — Print, for example, Lebane Iranian, Egyptian, Syrian, Moroccan, Algerian, etc.   Native Hawaiian or Other Pacific Islander — Print, for example Native Hawaiian, Samoan, Chamorro, Tongan, Fijian, Marshallese, etc.   Native Hawaiian, Samoan, Chamorro, Tongan, Fijian, Marshallese, etc.   ■ Native Hawaiian or Other Pacific Islander — Print, for example Native Hawaiian, Samoan, Chamorro, Tongan, Fijian, Marshallese, etc.   ■ Native Hawaiian or Other Pacific Islander — Print, for example Native Hawaiian, Samoan, Chamorro, Tongan, Fijian, Marshallese, etc.   ■ Native Hawaiian or Other Pacific Islander — Print, for example Native Hawaiian, Samoan, Chamorro, Tongan, Fijian, Marshallese, etc.   ■ Native Hawaiian or Other Pacific Islander — Print, for example Native Hawaiian, Samoan, Chamorro, Tongan, Fijian, Marshallese, etc.   ■ Native Hawaiian or Other Pacific Islander — Print, for example Native Hawaiian, Samoan, Chamorro, Tongan, Fijian, Marshallese, etc.   ■ Native Hawaiian or Other Pacific Islander — Print, for example Native Hawaiian, Samoan, Chamorro, Tongan, Fijian, Marshallese, etc.   ■ Native Hawaiian or Other Pacific Islander — Print, for example Native Hawaiian, Samoan, Chamorro, Tongan, Fijian, Marshallese, etc.   ■ Native Hawaiian or Other Pacific Islander — Print, for example Native Hawaiian, Samoan, Chamorro, Tongan, Fijian, Marshallese, etc.   ■ Native Hawaiian or Other Pacific Islander — Print, for example Native Hawaiian, Samoan, Chamorro, Tongan, Fijian, Marshallese, etc.   ■ Native Hawaiian or Other Pacific Islander — Print, for example Native Hawaiian, Samoan, Chamorro, Tongan, Fijian, Marshallese, etc.   ■ Native Hawaiian or Other Pacific Islander — Print, for example Native Hawaiian, Printe Native  |   |     |      |          |       |       |      |      |       |               |             |          |        |       |       |             |       |
| Iranian, Egyptian, Syrian, Moroccan, Algerian, etc.   Native Hawaiian or Other Pacific Islander – Print, for example Native Hawaiian, Samoan, Chamorro, Tongan, Fijian, Marshallese, etc.                                                                                                                                                                                                                                                                                                                                                                                                                                                                                                                                                                                                                                                                                                                                                                                                                                                                                                                                                                                                                                                                                                                                                                                                                                                                                                                                                                                                                                                                                                                                                                                                                                                                                                                                                                                                                                                                                                                                     |   | Nat | ion, | Blac     | kto ( | et Tr | ibe, | May  | an,   | Azte          | c. 1        | Vativ    | e Vi   | llage | e of  | Bar         | row   |
| Native Hawaiian, Samoan, Chamorro, Tongan, Fijian,<br>Marshallese, etc. ₽                                                                                                                                                                                                                                                                                                                                                                                                                                                                                                                                                                                                                                                                                                                                                                                                                                                                                                                                                                                                                                                                                                                                                                                                                                                                                                                                                                                                                                                                                                                                                                                                                                                                                                                                                                                                                                                                                                                                                                                                                                                     |   |     |      |          |       |       |      |      |       |               |             |          |        |       |       | Lebi        | ane   |
| Native Hawaiian, Samoan, Chamorro, Tongan, Fijian,<br>Marshallese, etc. ₽                                                                                                                                                                                                                                                                                                                                                                                                                                                                                                                                                                                                                                                                                                                                                                                                                                                                                                                                                                                                                                                                                                                                                                                                                                                                                                                                                                                                                                                                                                                                                                                                                                                                                                                                                                                                                                                                                                                                                                                                                                                     |   |     |      |          |       |       |      | П    | П     |               |             |          |        |       |       |             | T     |
| Some other race or origin – Print race or origin.                                                                                                                                                                                                                                                                                                                                                                                                                                                                                                                                                                                                                                                                                                                                                                                                                                                                                                                                                                                                                                                                                                                                                                                                                                                                                                                                                                                                                                                                                                                                                                                                                                                                                                                                                                                                                                                                                                                                                                                                                                                                             |   | Nat | ive  | Hawi     | aiiar | n, Se | imo  |      |       |               |             |          |        |       |       | еха         | mpl   |
| Some other race or origin – Print race or origin.                                                                                                                                                                                                                                                                                                                                                                                                                                                                                                                                                                                                                                                                                                                                                                                                                                                                                                                                                                                                                                                                                                                                                                                                                                                                                                                                                                                                                                                                                                                                                                                                                                                                                                                                                                                                                                                                                                                                                                                                                                                                             |   |     |      |          |       |       | П    | П    | П     |               |             | ľ        |        |       |       | T           | T     |
| Some other race or origin — Print race or origin.                                                                                                                                                                                                                                                                                                                                                                                                                                                                                                                                                                                                                                                                                                                                                                                                                                                                                                                                                                                                                                                                                                                                                                                                                                                                                                                                                                                                                                                                                                                                                                                                                                                                                                                                                                                                                                                                                                                                                                                                                                                                             | П |     |      |          |       |       |      |      | _     |               |             | 15.72.12 |        | 0.000 |       |             |       |
|                                                                                                                                                                                                                                                                                                                                                                                                                                                                                                                                                                                                                                                                                                                                                                                                                                                                                                                                                                                                                                                                                                                                                                                                                                                                                                                                                                                                                                                                                                                                                                                                                                                                                                                                                                                                                                                                                                                                                                                                                                                                                                                               | - | 501 | ne o | otne     | rac   | ce o  | ron  | igin |       | int n         | ace         | or o     | ngin   | . 7   |       |             |       |
|                                                                                                                                                                                                                                                                                                                                                                                                                                                                                                                                                                                                                                                                                                                                                                                                                                                                                                                                                                                                                                                                                                                                                                                                                                                                                                                                                                                                                                                                                                                                                                                                                                                                                                                                                                                                                                                                                                                                                                                                                                                                                                                               |   | -   | -    | <u> </u> | -     | -     | H    |      | H     |               |             | -        | 4      | -     | -     | -           | -     |
|                                                                                                                                                                                                                                                                                                                                                                                                                                                                                                                                                                                                                                                                                                                                                                                                                                                                                                                                                                                                                                                                                                                                                                                                                                                                                                                                                                                                                                                                                                                                                                                                                                                                                                                                                                                                                                                                                                                                                                                                                                                                                                                               |   |     |      |          |       |       |      |      |       |               |             |          |        |       |       |             |       |
|                                                                                                                                                                                                                                                                                                                                                                                                                                                                                                                                                                                                                                                                                                                                                                                                                                                                                                                                                                                                                                                                                                                                                                                                                                                                                                                                                                                                                                                                                                                                                                                                                                                                                                                                                                                                                                                                                                                                                                                                                                                                                                                               |   |     |      |          |       |       |      |      |       |               |             |          |        |       |       |             |       |
|                                                                                                                                                                                                                                                                                                                                                                                                                                                                                                                                                                                                                                                                                                                                                                                                                                                                                                                                                                                                                                                                                                                                                                                                                                                                                                                                                                                                                                                                                                                                                                                                                                                                                                                                                                                                                                                                                                                                                                                                                                                                                                                               |   |     |      |          |       |       |      |      |       |               |             |          |        |       |       |             |       |
|                                                                                                                                                                                                                                                                                                                                                                                                                                                                                                                                                                                                                                                                                                                                                                                                                                                                                                                                                                                                                                                                                                                                                                                                                                                                                                                                                                                                                                                                                                                                                                                                                                                                                                                                                                                                                                                                                                                                                                                                                                                                                                                               |   |     |      |          |       |       |      |      |       |               |             |          |        |       |       |             |       |

# Option H

| Mexican American, Puerto Rican, Cuban, Salvadoran, Domini Colombian, etc.   Black or African Am. – Print, for example, African American, Jamaican, Haitian, Nigerian, Ethiopian, Somali, etc.   Asian – Print, for example, Chinese, Filipino, Asian Indian, Vietnamese, Korean, Japanese, etc.   American Indian or Alaska Native – Print, for example, Nav. Nation, Blackfeet Tribe, Mayan, Aztec, Native Village of Barro Inupiat Traditional Government, Nome Eskimo Community, et Middle Eastern or North African – Print, for example, Leban Iranian, Egyptian, Syrian, Moroccan, Algerian, etc.                                                                                                                                                                                                                                                                                                                                                                                                                                                                                                                                                                                                                                                                                                                                                                                                                                                                                                                                                                                                                                                                                                                                                                                                                                                                                                                                                                                                                                                                                                                       | Mexican American, Puerto Rican, Cuban, Salvadoran, Dominio Colombian, etc.   Black or African Am. — Print, for example, African American, Jamaican, Haitian, Nigerian, Ethiopian, Somali, etc.   Asian — Print, for example, Chinese, Filipino, Asian Indian, Vietnamese, Korean, Japanese, etc.   American Indian or Alaska Native — Print, for example, Nava, Nation, Blackfeet Tribe, Mayan, Aztec, Native Village of Barrow Inupiat Traditional Government, Nome Eskimo Community, etc.  Middle Eastern or North African — Print, for example, Lebane Iranian, Egyptian, Syrian, Moroccan, Algerian, etc.   Native Hawaiian or Other Pacific Islander — Print, for example Native Hawaiian, Samoan, Chamorro, Tongan, Fijian, Marshallese, etc.   Native Hawaiian, Samoan, Chamorro, Tongan, Fijian, Marshallese, etc.   Page 1882                                                                                                                                                                                                                                                                                                                                                                                                                                                                                                                                                                                                                                                                                                                                                                                                                                                                                                                                                                                                                                                                                                                                                                                                                                                                                      | Mexican American, Puerto Rican, Cuban, Salvadoran, Dominio Colombian, etc.   Black or African Am. — Print, for example, African American, Jamaican, Haitian, Nigerian, Ethiopian, Somali, etc.   Asian — Print, for example, Chinese, Filipino, Asian Indian, Vietnamese, Korean, Japanese, etc.   American Indian or Alaska Native — Print, for example, Navaj Nation, Blackfeet Tribe, Mayan, Aztec, Native Village of Barrow Inupiat Traditional Government, Nome Eskimo Community, etc.  Middle Eastern or North African — Print, for example, Lebane Iranian, Egyptian, Syrian, Moroccan, Algerian, etc.   Native Hawaiian or Other Pacific Islander — Print, for example Native Hawaiian, Samoan, Chamorro, Tongan, Fijian, Marshallese, etc.   Native Hawaiian, Samoan, Chamorro, Tongan, Fijian, Marshallese, etc.   Page 1                                                                                                                                                                                                                                                                                                                                                                                                                                                                                                                                                                                                                                                                                                                                                                                                                                                                                                                                                                                                                                                                                                                                                                                                                                                                                         | Black or African Am. — Print, for example, African American, Jamaican, Haitian, Nigerian, Ethiopian, Somali, etc.   Asian — Print, for example, Chinese, Filipino, Asian Indian, Vietnamese, Korean, Japanese, etc.   American Indian or Alaska Native — Print, for example, Navaj Nation, Blackfeet Tribe, Mayan, Aztec, Native Village of Barrow Inupiat Traditional Government, Nome Eskimo Community, etc.  Middle Eastern or North African — Print, for example, Lebane Iranian, Egyptian, Syrian, Moroccan, Algerian, etc.   Native Hawaiian or Other Pacific Islander — Print, for example Native Hawaiian, Samoan, Chamorro, Tongan, Fijian, Marshallese, etc.   Native Hawaiian, Samoan, Chamorro, Tongan, Fijian, Marshallese, etc.   P                                                                                                                                                                                                                                                                                                                                                                                                                                                                                                                                                                                                                                                                                                                                                                                                                                                                                                                                                                                                                                                                                                                                                                                                                                                                                                                                                                         |   |     |       | - Pri<br>, etc |       | or e  | vam, | pie, i | Gen   | man, | Ins   | h, E     | ngik  | sh, I | talia  | in, P | olis |
|------------------------------------------------------------------------------------------------------------------------------------------------------------------------------------------------------------------------------------------------------------------------------------------------------------------------------------------------------------------------------------------------------------------------------------------------------------------------------------------------------------------------------------------------------------------------------------------------------------------------------------------------------------------------------------------------------------------------------------------------------------------------------------------------------------------------------------------------------------------------------------------------------------------------------------------------------------------------------------------------------------------------------------------------------------------------------------------------------------------------------------------------------------------------------------------------------------------------------------------------------------------------------------------------------------------------------------------------------------------------------------------------------------------------------------------------------------------------------------------------------------------------------------------------------------------------------------------------------------------------------------------------------------------------------------------------------------------------------------------------------------------------------------------------------------------------------------------------------------------------------------------------------------------------------------------------------------------------------------------------------------------------------------------------------------------------------------------------------------------------------|-----------------------------------------------------------------------------------------------------------------------------------------------------------------------------------------------------------------------------------------------------------------------------------------------------------------------------------------------------------------------------------------------------------------------------------------------------------------------------------------------------------------------------------------------------------------------------------------------------------------------------------------------------------------------------------------------------------------------------------------------------------------------------------------------------------------------------------------------------------------------------------------------------------------------------------------------------------------------------------------------------------------------------------------------------------------------------------------------------------------------------------------------------------------------------------------------------------------------------------------------------------------------------------------------------------------------------------------------------------------------------------------------------------------------------------------------------------------------------------------------------------------------------------------------------------------------------------------------------------------------------------------------------------------------------------------------------------------------------------------------------------------------------------------------------------------------------------------------------------------------------------------------------------------------------------------------------------------------------------------------------------------------------------------------------------------------------------------------------------------------------|-----------------------------------------------------------------------------------------------------------------------------------------------------------------------------------------------------------------------------------------------------------------------------------------------------------------------------------------------------------------------------------------------------------------------------------------------------------------------------------------------------------------------------------------------------------------------------------------------------------------------------------------------------------------------------------------------------------------------------------------------------------------------------------------------------------------------------------------------------------------------------------------------------------------------------------------------------------------------------------------------------------------------------------------------------------------------------------------------------------------------------------------------------------------------------------------------------------------------------------------------------------------------------------------------------------------------------------------------------------------------------------------------------------------------------------------------------------------------------------------------------------------------------------------------------------------------------------------------------------------------------------------------------------------------------------------------------------------------------------------------------------------------------------------------------------------------------------------------------------------------------------------------------------------------------------------------------------------------------------------------------------------------------------------------------------------------------------------------------------------------------|---------------------------------------------------------------------------------------------------------------------------------------------------------------------------------------------------------------------------------------------------------------------------------------------------------------------------------------------------------------------------------------------------------------------------------------------------------------------------------------------------------------------------------------------------------------------------------------------------------------------------------------------------------------------------------------------------------------------------------------------------------------------------------------------------------------------------------------------------------------------------------------------------------------------------------------------------------------------------------------------------------------------------------------------------------------------------------------------------------------------------------------------------------------------------------------------------------------------------------------------------------------------------------------------------------------------------------------------------------------------------------------------------------------------------------------------------------------------------------------------------------------------------------------------------------------------------------------------------------------------------------------------------------------------------------------------------------------------------------------------------------------------------------------------------------------------------------------------------------------------------------------------------------------------------------------------------------------------------------------------------------------------------------------------------------------------------------------------------------------------------|---|-----|-------|----------------|-------|-------|------|--------|-------|------|-------|----------|-------|-------|--------|-------|------|
| Mexican American, Puerto Rican, Cuban, Salvadoran, Domini Colombian, etc.   Black or African Am. – Print, for example, African American, Jamaican, Haitian, Nigerian, Ethiopian, Somali, etc.   Asian – Print, for example, Chinese, Filipino, Asian Indian, Vietnamese, Korean, Japanese, etc.   American Indian or Alaska Native – Print, for example, Nav. Nation, Blackfeet Tribe, Mayan, Aztec, Native Village of Barro Inupiat Traditional Government, Nome Eskimo Community, et Middle Eastern or North African – Print, for example, Leban Iranian, Egyptian, Syrian, Moroccan, Algerian, etc.   Native Hawaiian or Other Pacific Islander – Print, for exam, Native Hawaiian, Samoan, Chamorro, Tongan, Fijian, Marshallese, etc.   Native Hawaiian, Samoan, Chamorro, Tongan, Fijian, Marshallese, etc.   Page 1971                                                                                                                                                                                                                                                                                                                                                                                                                                                                                                                                                                                                                                                                                                                                                                                                                                                                                                                                                                                                                                                                                                                                                                                                                                                                                                | Mexican American, Puerto Rican, Cuban, Salvadoran, Dominio Colombian, etc.   Black or African Am. — Print, for example, African American, Jamaican, Haitian, Nigerian, Ethiopian, Somali, etc.   Asian — Print, for example, Chinese, Filipino, Asian Indian, Vietnamese, Korean, Japanese, etc.   American Indian or Alaska Native — Print, for example, Nava, Nation, Blackfeet Tribe, Mayan, Aztec, Native Village of Barrow Inupiat Traditional Government, Nome Eskimo Community, etc.  Middle Eastern or North African — Print, for example, Lebane Iranian, Egyptian, Syrian, Moroccan, Algerian, etc.   Native Hawaiian or Other Pacific Islander — Print, for example Native Hawaiian, Samoan, Chamorro, Tongan, Fijian, Marshallese, etc.   Native Hawaiian, Samoan, Chamorro, Tongan, Fijian, Marshallese, etc.   Page 1882                                                                                                                                                                                                                                                                                                                                                                                                                                                                                                                                                                                                                                                                                                                                                                                                                                                                                                                                                                                                                                                                                                                                                                                                                                                                                      | Mexican American, Puerto Rican, Cuban, Salvadoran, Dominio Colombian, etc.   Black or African Am. — Print, for example, African American, Jamaican, Haitian, Nigerian, Ethiopian, Somali, etc.   Asian — Print, for example, Chinese, Filipino, Asian Indian, Vietnamese, Korean, Japanese, etc.   American Indian or Alaska Native — Print, for example, Navaj Nation, Blackfeet Tribe, Mayan, Aztec, Native Village of Barrow Inupiat Traditional Government, Nome Eskimo Community, etc.  Middle Eastern or North African — Print, for example, Lebane Iranian, Egyptian, Syrian, Moroccan, Algerian, etc.   Native Hawaiian or Other Pacific Islander — Print, for example Native Hawaiian, Samoan, Chamorro, Tongan, Fijian, Marshallese, etc.   Native Hawaiian, Samoan, Chamorro, Tongan, Fijian, Marshallese, etc.   Page 1                                                                                                                                                                                                                                                                                                                                                                                                                                                                                                                                                                                                                                                                                                                                                                                                                                                                                                                                                                                                                                                                                                                                                                                                                                                                                         | Mexican American, Puerto Rican, Cuban, Salvadoran, Dominica Colombian, etc.   Black or African Am. — Print, for example, African American, Jamaican, Haitian, Nigerian, Ethiopian, Somali, etc.   Asian — Print, for example, Chinese, Filipino, Asian Indian, Vietnamese, Korean, Japanese, etc.   American Indian or Alaska Native — Print, for example, Navaj Nation, Blackfeet Tribe, Mayan, Aztec, Native Village of Barrow Inupiat Traditional Government, Nome Eskimo Community, etc.  Middle Eastern or North African — Print, for example, Lebane Iranian, Egyptian, Syrian, Moroccan, Algerian, etc.   Native Hawaiian or Other Pacific Islander — Print, for example Native Hawaiian, Samoan, Chamorro, Tongan, Fijian, Marshallese, etc.   Native Hawaiian, Samoan, Chamorro, Tongan, Fijian, Marshallese, etc.   Page 1                                                                                                                                                                                                                                                                                                                                                                                                                                                                                                                                                                                                                                                                                                                                                                                                                                                                                                                                                                                                                                                                                                                                                                                                                                                                                      |   |     |       |                |       |       |      |        |       |      |       |          |       |       |        |       |      |
| Asian - Print, for example, Chinese, Filipino, Asian Indian, Vietnamese, Korean, Japanese, etc.   American Indian or Alaska Native - Print, for example, Nav. Nation, Blackfeet Tribe, Mayan, Aztec, Native Village of Barro Inupiat Traditional Government, Nome Eskimo Community, et Middle Eastern or North African - Print, for example, Leban Iranian, Egyptian, Syrian, Moroccan, Algerian, etc.   Native Hawaiian or Other Pacific Islander - Print, for exam, Native Hawaiian, Samoan, Chamorro, Tongan, Fijian, Marshallese, etc.   Native Hawaiian, Samoan, Chamorro, Tongan, Fijian, Marshallese, etc.   Page 101   Print   Print | Asian - Print, for example, Chinese, Filipino, Asian Indian, Vietnamese, Korean, Japanese, etc.    American Indian or Alaska Native - Print, for example, Nava, Nation, Blackfeet Tribe, Mayan, Aztec, Native Village of Barrow Inupiat Traditional Government, Nome Eskimo Community, etc.    Middle Eastern or North African - Print, for example, Lebane Iranian, Egyptian, Syrian, Moroccan, Algerian, etc.   Print, for example Native Hawaiian or Other Pacific Islander - Print, for example Native Hawaiian, Samoan, Chamorro, Tongan, Fijian, Marshallese, etc.   Print, Marshallese, etc.   Pri | Asian - Print, for example, Chinese, Filipino, Asian Indian, Vietnamese, Korean, Japanese, etc.    American Indian or Alaska Native - Print, for example, Navaj Nation, Blackfeet Tribe, Mayan, Aztec, Native Village of Barrow Inupiat Traditional Government, Nome Eskimo Community, etc.    Middle Eastern or North African - Print, for example, Lebane Iranian, Egyptian, Syrian, Moroccan, Algerian, etc.   Print, for example Native Hawaiian, Samoan, Chamorro, Tongan, Fijian, Marshallese, etc.   Print, Marsh | Asian - Print, for example, Chinese, Filipino, Asian Indian, Vietnamese, Korean, Japanese, etc.    American Indian or Alaska Native - Print, for example, Navai Nation, Blackfeet Tribe, Mayan, Aztec, Native Village of Barrow Inupiat Traditional Government, Nome Eskimo Community, etc.    Middle Eastern or North African - Print, for example, Lebane Iranian, Egyptian, Syrian, Moroccan, Algerian, etc.   Print, for example Native Hawaiian, Samoan, Chamorro, Tongan, Fijian, Marshallese, etc.   Print   Print |   | Me. | хіса  | in An          | nerio | an,   |      |        |       |      |       |          |       |       |        |       |      |
| Asian - Print, for example, Chinese, Filipino, Asian Indian, Vietnamese, Korean, Japanese, etc.   American Indian or Alaska Native - Print, for example, Nav. Nation, Blackfeet Tribe, Mayan, Aztec, Native Village of Barro Inupiat Traditional Government, Nome Eskimo Community, et Middle Eastern or North African - Print, for example, Leban Iranian, Egyptian, Syrian, Moroccan, Algerian, etc.   Native Hawaiian or Other Pacific Islander - Print, for exam, Native Hawaiian, Samoan, Chamorro, Tongan, Fijian, Marshallese, etc.   Native Hawaiian, Samoan, Chamorro, Tongan, Fijian, Marshallese, etc.   Page 101   Print   Print | Asian - Print, for example, Chinese, Filipino, Asian Indian, Vietnamese, Korean, Japanese, etc.    American Indian or Alaska Native - Print, for example, Nava, Nation, Blackfeet Tribe, Mayan, Aztec, Native Village of Barrow Inupiat Traditional Government, Nome Eskimo Community, etc.    Middle Eastern or North African - Print, for example, Lebane Iranian, Egyptian, Syrian, Moroccan, Algerian, etc.   Print, for example Native Hawaiian or Other Pacific Islander - Print, for example Native Hawaiian, Samoan, Chamorro, Tongan, Fijian, Marshallese, etc.   Print, Marshallese, etc.   Pri | Asian - Print, for example, Chinese, Filipino, Asian Indian, Vietnamese, Korean, Japanese, etc.    American Indian or Alaska Native - Print, for example, Navaj Nation, Blackfeet Tribe, Mayan, Aztec, Native Village of Barrow Inupiat Traditional Government, Nome Eskimo Community, etc.    Middle Eastern or North African - Print, for example, Lebane Iranian, Egyptian, Syrian, Moroccan, Algerian, etc.   Print, for example Native Hawaiian, Samoan, Chamorro, Tongan, Fijian, Marshallese, etc.   Print, Marsh | Asian - Print, for example, Chinese, Filipino, Asian Indian, Vietnamese, Korean, Japanese, etc.    American Indian or Alaska Native - Print, for example, Navai Nation, Blackfeet Tribe, Mayan, Aztec, Native Village of Barrow Inupiat Traditional Government, Nome Eskimo Community, etc.    Middle Eastern or North African - Print, for example, Lebane Iranian, Egyptian, Syrian, Moroccan, Algerian, etc.   Print, for example Native Hawaiian, Samoan, Chamorro, Tongan, Fijian, Marshallese, etc.   Print   Print |   | L   | H     | +              |       |       | H    | -      | -     |      | ÷     | H        | -     |       |        |       | +    |
| Vietnamese, Korean, Japanese, etc.   American Indian or Alaska Native — Print, for example, Nav Nation, Blackfeet Tribe, Mayan, Aztec, Native Village of Barro Inupiat Traditional Government, Nome Eskimo Community, et Middle Eastern or North African — Print, for example, Leban Iranian, Egyptian, Syrian, Moroccan, Algerian, etc.   Native Hawaiian or Other Pacific Islander — Print, for example, Native Hawaiian, Samoan, Chamorro, Tongan, Fijian, Marshallese, etc.   Native Hawaiian or Other Pacific Islander — Print, for example, Native Hawaiian, Samoan, Chamorro, Tongan, Fijian, Marshallese, etc.   Page 1                                                                                                                                                                                                                                                                                                                                                                                                                                                                                                                                                                                                                                                                                                                                                                                                                                                                                                                                                                                                                                                                                                                                                                                                                                                                                                                                                                                                                                                                                              | Mative Hawaiian or Other Pacific Islander — Print, for example, Lebane Indive Hawaiian, Samoan, Chamoro, Tongan, Fijian, Marshallese, etc.       ✓                                                                                                                                                                                                                                                                                                                                                                                                                                                                                                                                                                                                                                                                                                                                                                                                                                                                                                                                                                                                                                                                                                                                                                                                                                                                                                                                                                                                                                                                                                                                                                                                                                                                                                                                                                                                                                                                                                                                                                          | Vietnamese, Korean, Japanese, etc.   American Indian or Alaska Native − Print, for example, Navaj Nation, Blackfeet Tribe, Mayan, Azlec, Native Village of Barrow Inupiat Traditional Government, Nome Eskimo Community, etc.  Middle Eastern or North African − Print, for example, Lebane Iranian, Egyptian, Syrian, Moroccan, Algerian, etc.   Native Hawaiian or Other Pacific Islander − Print, for example Native Hawaiian, Samoan, Chamoro, Tongan, Fijian, Marshallese, etc.   Vietnamese, Korean, Japanese, etc.   Native Hawaiian or Other Pacific Islander − Print, for example Native Hawaiian, Samoan, Chamoro, Tongan, Fijian,                                                                                                                                                                                                                                                                                                                                                                                                                                                                                                                                                                                                                                                                                                                                                                                                                                                                                                                                                                                                                                                                                                                                                                                                                                                                                                                                                                                                                                                                                | Vietnamese, Korean, Japanese, etc.   American Indian or Alaska Native − Print, for example, Navaj Nation, Blackfeet Tribe, Mayan, Aztec, Native Village of Barrow Inupiat Traditional Government, Nome Eskimo Community, etc.  Middle Eastern or North African − Print, for example, Lebane Iranian, Egyptian, Syrian, Moroccan, Algerian, etc.   Native Hawaiian or Other Pacific Islander − Print, for example Native Hawaiian, Samoan, Chamorro, Tongan, Fijian, Marshallese, etc.   Native Hawaiian or Other Pacific Islander − Print, for example Native Hawaiian, Samoan, Chamorro, Tongan, Fijian,                                                                                                                                                                                                                                                                                                                                                                                                                                                                                                                                                                                                                                                                                                                                                                                                                                                                                                                                                                                                                                                                                                                                                                                                                                                                                                                                                                                                                                                                                                                 |   |     |       |                |       |       |      |        |       |      |       |          |       |       |        | nica  | n,   |
| Vietnamese, Korean, Japanese, etc.   American Indian or Alaska Native — Print, for example, Nav Nation, Blackfeet Tribe, Mayan, Aztec, Native Village of Barro Inupiat Traditional Government, Nome Eskimo Community, et Middle Eastern or North African — Print, for example, Leban Iranian, Egyptian, Syrian, Moroccan, Algerian, etc.   Native Hawaiian or Other Pacific Islander — Print, for example, Native Hawaiian, Samoan, Chamorro, Tongan, Fijian, Marshallese, etc.   Native Hawaiian or Other Pacific Islander — Print, for example, Native Hawaiian, Samoan, Chamorro, Tongan, Fijian, Marshallese, etc.   Page 1                                                                                                                                                                                                                                                                                                                                                                                                                                                                                                                                                                                                                                                                                                                                                                                                                                                                                                                                                                                                                                                                                                                                                                                                                                                                                                                                                                                                                                                                                              | Mative Hawaiian or Other Pacific Islander — Print, for example, Lebane Indive Hawaiian, Samoan, Chamoro, Tongan, Fijian, Marshallese, etc.       ✓                                                                                                                                                                                                                                                                                                                                                                                                                                                                                                                                                                                                                                                                                                                                                                                                                                                                                                                                                                                                                                                                                                                                                                                                                                                                                                                                                                                                                                                                                                                                                                                                                                                                                                                                                                                                                                                                                                                                                                          | Vietnamese, Korean, Japanese, etc.   American Indian or Alaska Native − Print, for example, Navaj Nation, Blackfeet Tribe, Mayan, Azlec, Native Village of Barrow Inupiat Traditional Government, Nome Eskimo Community, etc.  Middle Eastern or North African − Print, for example, Lebane Iranian, Egyptian, Syrian, Moroccan, Algerian, etc.   Native Hawaiian or Other Pacific Islander − Print, for example Native Hawaiian, Samoan, Chamoro, Tongan, Fijian, Marshallese, etc.   Vietnamese, Korean, Japanese, etc.   Native Hawaiian or Other Pacific Islander − Print, for example Native Hawaiian, Samoan, Chamoro, Tongan, Fijian,                                                                                                                                                                                                                                                                                                                                                                                                                                                                                                                                                                                                                                                                                                                                                                                                                                                                                                                                                                                                                                                                                                                                                                                                                                                                                                                                                                                                                                                                                | Vietnamese, Korean, Japanese, etc.   American Indian or Alaska Native − Print, for example, Navaj Nation, Blackfeet Tribe, Mayan, Aztec, Native Village of Barrow Inupiat Traditional Government, Nome Eskimo Community, etc.  Middle Eastern or North African − Print, for example, Lebane Iranian, Egyptian, Syrian, Moroccan, Algerian, etc.   Native Hawaiian or Other Pacific Islander − Print, for example Native Hawaiian, Samoan, Chamorro, Tongan, Fijian, Marshallese, etc.   Native Hawaiian or Other Pacific Islander − Print, for example Native Hawaiian, Samoan, Chamorro, Tongan, Fijian,                                                                                                                                                                                                                                                                                                                                                                                                                                                                                                                                                                                                                                                                                                                                                                                                                                                                                                                                                                                                                                                                                                                                                                                                                                                                                                                                                                                                                                                                                                                 |   |     |       |                |       |       |      |        |       |      |       |          |       |       |        |       | ľ    |
| Vietnamese, Korean, Japanese, etc.   American Indian or Alaska Native — Print, for example, Nav Nation, Blackfeet Tribe, Mayan, Aztec, Native Village of Barro Inupiat Traditional Government, Nome Eskimo Community, et Middle Eastern or North African — Print, for example, Leban Iranian, Egyptian, Syrian, Moroccan, Algerian, etc.   Native Hawaiian or Other Pacific Islander — Print, for example, Native Hawaiian, Samoan, Chamorro, Tongan, Fijian, Marshallese, etc.   Native Hawaiian or Other Pacific Islander — Print, for example, Native Hawaiian, Samoan, Chamorro, Tongan, Fijian, Marshallese, etc.   Page 1                                                                                                                                                                                                                                                                                                                                                                                                                                                                                                                                                                                                                                                                                                                                                                                                                                                                                                                                                                                                                                                                                                                                                                                                                                                                                                                                                                                                                                                                                              | Mative Hawaiian or Other Pacific Islander — Print, for example, Lebane Indive Hawaiian, Samoan, Chamoro, Tongan, Fijian, Marshallese, etc.       ✓                                                                                                                                                                                                                                                                                                                                                                                                                                                                                                                                                                                                                                                                                                                                                                                                                                                                                                                                                                                                                                                                                                                                                                                                                                                                                                                                                                                                                                                                                                                                                                                                                                                                                                                                                                                                                                                                                                                                                                          | Vietnamese, Korean, Japanese, etc.   American Indian or Alaska Native − Print, for example, Navaj Nation, Blackfeet Tribe, Mayan, Azlec, Native Village of Barrow Inupiat Traditional Government, Nome Eskimo Community, etc.  Middle Eastern or North African − Print, for example, Lebane Iranian, Egyptian, Syrian, Moroccan, Algerian, etc.   Native Hawaiian or Other Pacific Islander − Print, for example Native Hawaiian, Samoan, Chamoro, Tongan, Fijian, Marshallese, etc.   Vietnamese, Korean, Japanese, etc.   Native Hawaiian or Other Pacific Islander − Print, for example Native Hawaiian, Samoan, Chamoro, Tongan, Fijian,                                                                                                                                                                                                                                                                                                                                                                                                                                                                                                                                                                                                                                                                                                                                                                                                                                                                                                                                                                                                                                                                                                                                                                                                                                                                                                                                                                                                                                                                                | Vietnamese, Korean, Japanese, etc.   American Indian or Alaska Native − Print, for example, Navaj Nation, Blackfeet Tribe, Mayan, Aztec, Native Village of Barrow Inupiat Traditional Government, Nome Eskimo Community, etc.  Middle Eastern or North African − Print, for example, Lebane Iranian, Egyptian, Syrian, Moroccan, Algerian, etc.   Native Hawaiian or Other Pacific Islander − Print, for example Native Hawaiian, Samoan, Chamorro, Tongan, Fijian, Marshallese, etc.   Native Hawaiian or Other Pacific Islander − Print, for example Native Hawaiian, Samoan, Chamorro, Tongan, Fijian,                                                                                                                                                                                                                                                                                                                                                                                                                                                                                                                                                                                                                                                                                                                                                                                                                                                                                                                                                                                                                                                                                                                                                                                                                                                                                                                                                                                                                                                                                                                 | П |     | 200   |                |       |       |      |        | ~     |      |       | e i a co |       | ****  | i.e.   | 22    |      |
| Nation, Blackfeet Tribe, Mayan, Aztec, Native Village of Barro Inupiat Traditional Government, Nome Eskimo Community, et  Middle Eastern or North African – Print, for example, Leban Iranian, Egyptian, Syrian, Moroccan, Algerian, etc.   Native Hawaiian or Other Pacific Islander – Print, for exam, Native Hawaiian, Samoan, Chamorro, Tongan, Fijian, Marshallese, etc.     Native Hawaiian or Other Pacific Islander – Print, for exam, Native Hawaiian, Samoan, Chamorro, Tongan, Fijian, Marshallese, etc.                                                                                                                                                                                                                                                                                                                                                                                                                                                                                                                                                                                                                                                                                                                                                                                                                                                                                                                                                                                                                                                                                                                                                                                                                                                                                                                                                                                                                                                                                                                                                                                                          | Nation, Blackfeet Tribe, Mayan, Aztec, Native Village of Barrow Inupiat Traditional Government, Nome Eskimo Community, etc.  Middle Eastern or North African – Print, for example, Lebane Iranian, Egyptian, Syrian, Moroccan, Algerian, etc.   Native Hawaiian or Other Pacific Islander – Print, for example Native Hawaiian, Samoan, Chamorro, Tongan, Fijian, Marshallese, etc.   Native Hawaiian, Samoan, Chamorro, Tongan, Fijian,                                                                                                                                                                                                                                                                                                                                                                                                                                                                                                                                                                                                                                                                                                                                                                                                                                                                                                                                                                                                                                                                                                                                                                                                                                                                                                                                                                                                                                                                                                                                                                                                                                                                                    | Nation, Blackfeet Tribe, Mayan, Aztec, Native Village of Barrow Inupiat Traditional Government, Nome Eskimo Community, etc.  Middle Eastern or North African – Print, for example, Lebane Iranian, Egyptian, Syrian, Moroccan, Algerian, etc.  Native Hawaiian or Other Pacific Islander – Print, for example Native Hawaiian, Samoan, Chamorro, Tongan, Fijian, Marshallese, etc.                                                                                                                                                                                                                                                                                                                                                                                                                                                                                                                                                                                                                                                                                                                                                                                                                                                                                                                                                                                                                                                                                                                                                                                                                                                                                                                                                                                                                                                                                                                                                                                                                                                                                                                                          | Nation, Blackfeet Tribe, Mayan, Aztec, Native Village of Barrow Inupiat Traditional Government, Nome Eskimo Community, etc.  Middle Eastern or North African – Print, for example, Lebane Iranian, Egyptian, Syrian, Moroccan, Algerian, etc.  Native Hawaiian or Other Pacific Islander – Print, for example Native Hawaiian, Samoan, Chamorro, Tongan, Fijian, Marshallese, etc.                                                                                                                                                                                                                                                                                                                                                                                                                                                                                                                                                                                                                                                                                                                                                                                                                                                                                                                                                                                                                                                                                                                                                                                                                                                                                                                                                                                                                                                                                                                                                                                                                                                                                                                                        | - |     |       |                |       |       |      |        |       |      |       | pino     | , As  | ian   | inai   | an,   |      |
| Nation, Blackfeet Tribe, Mayan, Aztec, Native Village of Barro Inupiat Traditional Government, Nome Eskimo Community, et  Middle Eastern or North African – Print, for example, Leban Iranian, Egyptian, Syrian, Moroccan, Algerian, etc.   Native Hawaiian or Other Pacific Islander – Print, for exam, Native Hawaiian, Samoan, Chamorro, Tongan, Fijian, Marshallese, etc.     Native Hawaiian or Other Pacific Islander – Print, for exam, Native Hawaiian, Samoan, Chamorro, Tongan, Fijian, Marshallese, etc.                                                                                                                                                                                                                                                                                                                                                                                                                                                                                                                                                                                                                                                                                                                                                                                                                                                                                                                                                                                                                                                                                                                                                                                                                                                                                                                                                                                                                                                                                                                                                                                                          | Nation, Blackfeet Tribe, Mayan, Aztec, Native Village of Barrow Inupiat Traditional Government, Nome Eskimo Community, etc.  Middle Eastern or North African – Print, for example, Lebane Iranian, Egyptian, Syrian, Moroccan, Algerian, etc.   Native Hawaiian or Other Pacific Islander – Print, for example Native Hawaiian, Samoan, Chamorro, Tongan, Fijian, Marshallese, etc.   Native Hawaiian, Samoan, Chamorro, Tongan, Fijian,                                                                                                                                                                                                                                                                                                                                                                                                                                                                                                                                                                                                                                                                                                                                                                                                                                                                                                                                                                                                                                                                                                                                                                                                                                                                                                                                                                                                                                                                                                                                                                                                                                                                                    | Nation, Blackfeet Tribe, Mayan, Aztec, Native Village of Barrow Inupiat Traditional Government, Nome Eskimo Community, etc.  Middle Eastern or North African – Print, for example, Lebane Iranian, Egyptian, Syrian, Moroccan, Algerian, etc.  Native Hawaiian or Other Pacific Islander – Print, for example Native Hawaiian, Samoan, Chamorro, Tongan, Fijian, Marshallese, etc.                                                                                                                                                                                                                                                                                                                                                                                                                                                                                                                                                                                                                                                                                                                                                                                                                                                                                                                                                                                                                                                                                                                                                                                                                                                                                                                                                                                                                                                                                                                                                                                                                                                                                                                                          | Nation, Blackfeet Tribe, Mayan, Aztec, Native Village of Barrow Inupiat Traditional Government, Nome Eskimo Community, etc.  Middle Eastern or North African – Print, for example, Lebane Iranian, Egyptian, Syrian, Moroccan, Algerian, etc.  Native Hawaiian or Other Pacific Islander – Print, for example Native Hawaiian, Samoan, Chamorro, Tongan, Fijian, Marshallese, etc.                                                                                                                                                                                                                                                                                                                                                                                                                                                                                                                                                                                                                                                                                                                                                                                                                                                                                                                                                                                                                                                                                                                                                                                                                                                                                                                                                                                                                                                                                                                                                                                                                                                                                                                                        |   | Г   | Т     | Т              | Т     | П     | П    |        |       |      | П     | П        | П     | П     | Т      | Т     | Ī    |
| Nation, Blackfeet Tribe, Mayan, Aztec, Native Village of Barro Inupiat Traditional Government, Nome Eskimo Community, et  Middle Eastern or North African – Print, for example, Leban Iranian, Egyptian, Syrian, Moroccan, Algerian, etc.   Native Hawaiian or Other Pacific Islander – Print, for exam, Native Hawaiian, Samoan, Chamorro, Tongan, Fijian, Marshallese, etc.     Native Hawaiian or Other Pacific Islander – Print, for exam, Native Hawaiian, Samoan, Chamorro, Tongan, Fijian, Marshallese, etc.                                                                                                                                                                                                                                                                                                                                                                                                                                                                                                                                                                                                                                                                                                                                                                                                                                                                                                                                                                                                                                                                                                                                                                                                                                                                                                                                                                                                                                                                                                                                                                                                          | Nation, Blackfeet Tribe, Mayan, Aztec, Native Village of Barrow Inupiat Traditional Government, Nome Eskimo Community, etc.  Middle Eastern or North African – Print, for example, Lebane Iranian, Egyptian, Syrian, Moroccan, Algerian, etc.   Native Hawaiian or Other Pacific Islander – Print, for example Native Hawaiian, Samoan, Chamorro, Tongan, Fijian, Marshallese, etc.   Native Hawaiian, Samoan, Chamorro, Tongan, Fijian,                                                                                                                                                                                                                                                                                                                                                                                                                                                                                                                                                                                                                                                                                                                                                                                                                                                                                                                                                                                                                                                                                                                                                                                                                                                                                                                                                                                                                                                                                                                                                                                                                                                                                    | Nation, Blackfeet Tribe, Mayan, Aztec, Native Village of Barrow Inupiat Traditional Government, Nome Eskimo Community, etc.  Middle Eastern or North African – Print, for example, Lebane Iranian, Egyptian, Syrian, Moroccan, Algerian, etc.  Native Hawaiian or Other Pacific Islander – Print, for example Native Hawaiian, Samoan, Chamorro, Tongan, Fijian, Marshallese, etc.                                                                                                                                                                                                                                                                                                                                                                                                                                                                                                                                                                                                                                                                                                                                                                                                                                                                                                                                                                                                                                                                                                                                                                                                                                                                                                                                                                                                                                                                                                                                                                                                                                                                                                                                          | Nation, Blackfeet Tribe, Mayan, Aztec, Native Village of Barrow Inupiat Traditional Government, Nome Eskimo Community, etc.  Middle Eastern or North African – Print, for example, Lebane Iranian, Egyptian, Syrian, Moroccan, Algerian, etc.  Native Hawaiian or Other Pacific Islander – Print, for example Native Hawaiian, Samoan, Chamorro, Tongan, Fijian, Marshallese, etc.                                                                                                                                                                                                                                                                                                                                                                                                                                                                                                                                                                                                                                                                                                                                                                                                                                                                                                                                                                                                                                                                                                                                                                                                                                                                                                                                                                                                                                                                                                                                                                                                                                                                                                                                        |   | 1   |       | -              |       |       |      |        |       |      | A     | Al       |       |       | -      |       |      |
| Iranian, Egyptian, Syrian, Moroccan, Algerian, etc.   Native Hawaiian or Other Pacific Islander – Print, for exam, Native Hawaiian, Samoan, Chamorro, Tongan, Fijian, Marshallese, etc.                                                                                                                                                                                                                                                                                                                                                                                                                                                                                                                                                                                                                                                                                                                                                                                                                                                                                                                                                                                                                                                                                                                                                                                                                                                                                                                                                                                                                                                                                                                                                                                                                                                                                                                                                                                                                                                                                                                                      | Iranian, Egyptian, Syrian, Moroccan, Algerian, etc.                                                                                                                                                                                                                                                                                                                                                                                                                                                                                                                                                                                                                                                                                                                                                                                                                                                                                                                                                                                                                                                                                                                                                                                                                                                                                                                                                                                                                                                                                                                                                                                                                                                                                                                                                                                                                                                                                                                                                                                                                                                                         | Iranian, Egyptan, Syrian, Moroccan, Algerian, etc.   Native Hawaiian or Other Pacific Islander – Print, for example Native Hawaiian, Samoan, Chamorro, Tongan, Fijian, Marshallese, etc.                                                                                                                                                                                                                                                                                                                                                                                                                                                                                                                                                                                                                                                                                                                                                                                                                                                                                                                                                                                                                                                                                                                                                                                                                                                                                                                                                                                                                                                                                                                                                                                                                                                                                                                                                                                                                                                                                                                                    | Iranian, Egyptan, Syrian, Moroccan, Algerian, etc.   Native Hawaiian or Other Pacific Islander – Print, for example Native Hawaiian, Samoan, Chamorro, Tongan, Fijian, Marshallese, etc.                                                                                                                                                                                                                                                                                                                                                                                                                                                                                                                                                                                                                                                                                                                                                                                                                                                                                                                                                                                                                                                                                                                                                                                                                                                                                                                                                                                                                                                                                                                                                                                                                                                                                                                                                                                                                                                                                                                                  |   | Nat | tion, | Bla            | okfe  | et Tr | ibe, | May    | an,   | Azte | c, A  | Vativ    | e Vi  | llag  | e of   | Ban   | row  |
| Iranian, Egyptian, Syrian, Moroccan, Algerian, etc.   Native Hawaiian or Other Pacific Islander – Print, for exam, Native Hawaiian, Samoan, Chamorro, Tongan, Fijian, Marshallese, etc.                                                                                                                                                                                                                                                                                                                                                                                                                                                                                                                                                                                                                                                                                                                                                                                                                                                                                                                                                                                                                                                                                                                                                                                                                                                                                                                                                                                                                                                                                                                                                                                                                                                                                                                                                                                                                                                                                                                                      | Iranian, Egyptian, Syrian, Moroccan, Algerian, etc.                                                                                                                                                                                                                                                                                                                                                                                                                                                                                                                                                                                                                                                                                                                                                                                                                                                                                                                                                                                                                                                                                                                                                                                                                                                                                                                                                                                                                                                                                                                                                                                                                                                                                                                                                                                                                                                                                                                                                                                                                                                                         | Iranian, Egyptan, Syrian, Moroccan, Algerian, etc.   Native Hawaiian or Other Pacific Islander – Print, for example Native Hawaiian, Samoan, Chamorro, Tongan, Fijian, Marshallese, etc.                                                                                                                                                                                                                                                                                                                                                                                                                                                                                                                                                                                                                                                                                                                                                                                                                                                                                                                                                                                                                                                                                                                                                                                                                                                                                                                                                                                                                                                                                                                                                                                                                                                                                                                                                                                                                                                                                                                                    | Iranian, Egyptan, Syrian, Moroccan, Algerian, etc.   Native Hawaiian or Other Pacific Islander – Print, for example Native Hawaiian, Samoan, Chamorro, Tongan, Fijian, Marshallese, etc.                                                                                                                                                                                                                                                                                                                                                                                                                                                                                                                                                                                                                                                                                                                                                                                                                                                                                                                                                                                                                                                                                                                                                                                                                                                                                                                                                                                                                                                                                                                                                                                                                                                                                                                                                                                                                                                                                                                                  |   | Г   |       | Т              | П     | П     | П    |        | П     |      |       | Т        |       |       | Т      |       | ľ    |
| Iranian, Egyptian, Syrian, Moroccan, Algerian, etc.   Native Hawaiian or Other Pacific Islander – Print, for exam, Native Hawaiian, Samoan, Chamorro, Tongan, Fijian, Marshallese, etc.                                                                                                                                                                                                                                                                                                                                                                                                                                                                                                                                                                                                                                                                                                                                                                                                                                                                                                                                                                                                                                                                                                                                                                                                                                                                                                                                                                                                                                                                                                                                                                                                                                                                                                                                                                                                                                                                                                                                      | Iranian, Egyptian, Syrian, Moroccan, Algerian, etc.                                                                                                                                                                                                                                                                                                                                                                                                                                                                                                                                                                                                                                                                                                                                                                                                                                                                                                                                                                                                                                                                                                                                                                                                                                                                                                                                                                                                                                                                                                                                                                                                                                                                                                                                                                                                                                                                                                                                                                                                                                                                         | Iranian, Egyptan, Syrian, Moroccan, Algerian, etc.   Native Hawaiian or Other Pacific Islander – Print, for example Native Hawaiian, Samoan, Chamorro, Tongan, Fijian, Marshallese, etc.                                                                                                                                                                                                                                                                                                                                                                                                                                                                                                                                                                                                                                                                                                                                                                                                                                                                                                                                                                                                                                                                                                                                                                                                                                                                                                                                                                                                                                                                                                                                                                                                                                                                                                                                                                                                                                                                                                                                    | Iranian, Egyptan, Syrian, Moroccan, Algerian, etc.   Native Hawaiian or Other Pacific Islander – Print, for example Native Hawaiian, Samoan, Chamorro, Tongan, Fijian, Marshallese, etc.                                                                                                                                                                                                                                                                                                                                                                                                                                                                                                                                                                                                                                                                                                                                                                                                                                                                                                                                                                                                                                                                                                                                                                                                                                                                                                                                                                                                                                                                                                                                                                                                                                                                                                                                                                                                                                                                                                                                  |   |     |       | 51416          |       |       | 2550 |        | 0.00  |      | 2.00  | Some S   |       |       | 2000   |       |      |
| Native Hawaiian, Samoan, Chamorro, Tongan, Fijian,<br>Marshallese, etc. 🛩                                                                                                                                                                                                                                                                                                                                                                                                                                                                                                                                                                                                                                                                                                                                                                                                                                                                                                                                                                                                                                                                                                                                                                                                                                                                                                                                                                                                                                                                                                                                                                                                                                                                                                                                                                                                                                                                                                                                                                                                                                                    | Native Hawaiian, Samoan, Chamorro, Tongan, Fijian, Marshallese, etc.                                                                                                                                                                                                                                                                                                                                                                                                                                                                                                                                                                                                                                                                                                                                                                                                                                                                                                                                                                                                                                                                                                                                                                                                                                                                                                                                                                                                                                                                                                                                                                                                                                                                                                                                                                                                                                                                                                                                                                                                                                                        | Native Hawaiian, Samoan, Chamorro, Tongan, Fijian,<br>Marshallese, etc. 🛫                                                                                                                                                                                                                                                                                                                                                                                                                                                                                                                                                                                                                                                                                                                                                                                                                                                                                                                                                                                                                                                                                                                                                                                                                                                                                                                                                                                                                                                                                                                                                                                                                                                                                                                                                                                                                                                                                                                                                                                                                                                   | Native Hawaiian, Samoan, Chamorro, Tongan, Fijian, Marshallese, etc.                                                                                                                                                                                                                                                                                                                                                                                                                                                                                                                                                                                                                                                                                                                                                                                                                                                                                                                                                                                                                                                                                                                                                                                                                                                                                                                                                                                                                                                                                                                                                                                                                                                                                                                                                                                                                                                                                                                                                                                                                                                      |   |     |       |                |       |       |      |        |       |      |       |          |       |       |        | Leba  | ine  |
| Native Hawaiian, Samoan, Chamorro, Tongan, Fijian,<br>Marshallese, etc. 🛩                                                                                                                                                                                                                                                                                                                                                                                                                                                                                                                                                                                                                                                                                                                                                                                                                                                                                                                                                                                                                                                                                                                                                                                                                                                                                                                                                                                                                                                                                                                                                                                                                                                                                                                                                                                                                                                                                                                                                                                                                                                    | Native Hawaiian, Samoan, Chamorro, Tongan, Fijian, Marshallese, etc.                                                                                                                                                                                                                                                                                                                                                                                                                                                                                                                                                                                                                                                                                                                                                                                                                                                                                                                                                                                                                                                                                                                                                                                                                                                                                                                                                                                                                                                                                                                                                                                                                                                                                                                                                                                                                                                                                                                                                                                                                                                        | Native Hawaiian, Samoan, Chamorro, Tongan, Fijian,<br>Marshallese, etc. 🛫                                                                                                                                                                                                                                                                                                                                                                                                                                                                                                                                                                                                                                                                                                                                                                                                                                                                                                                                                                                                                                                                                                                                                                                                                                                                                                                                                                                                                                                                                                                                                                                                                                                                                                                                                                                                                                                                                                                                                                                                                                                   | Native Hawaiian, Samoan, Chamorro, Tongan, Fijian, Marshallese, etc.                                                                                                                                                                                                                                                                                                                                                                                                                                                                                                                                                                                                                                                                                                                                                                                                                                                                                                                                                                                                                                                                                                                                                                                                                                                                                                                                                                                                                                                                                                                                                                                                                                                                                                                                                                                                                                                                                                                                                                                                                                                      |   | L   |       |                |       |       |      |        |       |      |       | 1        |       |       |        |       | ľ    |
| Some other race or ethnicity – Print race or ethnicity.                                                                                                                                                                                                                                                                                                                                                                                                                                                                                                                                                                                                                                                                                                                                                                                                                                                                                                                                                                                                                                                                                                                                                                                                                                                                                                                                                                                                                                                                                                                                                                                                                                                                                                                                                                                                                                                                                                                                                                                                                                                                      | Some other race or ethnicity – Print race or ethnicity.                                                                                                                                                                                                                                                                                                                                                                                                                                                                                                                                                                                                                                                                                                                                                                                                                                                                                                                                                                                                                                                                                                                                                                                                                                                                                                                                                                                                                                                                                                                                                                                                                                                                                                                                                                                                                                                                                                                                                                                                                                                                     | Some other race or ethnicity – Print race or ethnicity.                                                                                                                                                                                                                                                                                                                                                                                                                                                                                                                                                                                                                                                                                                                                                                                                                                                                                                                                                                                                                                                                                                                                                                                                                                                                                                                                                                                                                                                                                                                                                                                                                                                                                                                                                                                                                                                                                                                                                                                                                                                                     | Some other race or ethnicity – Print race or ethnicity.                                                                                                                                                                                                                                                                                                                                                                                                                                                                                                                                                                                                                                                                                                                                                                                                                                                                                                                                                                                                                                                                                                                                                                                                                                                                                                                                                                                                                                                                                                                                                                                                                                                                                                                                                                                                                                                                                                                                                                                                                                                                   |   | Nat | tive  | Haw            | aiiai | n, Sa | amo  |        |       |      |       |          |       |       |        | ехаг  | npl  |
| Some other race or ethnicity - Print race or ethnicity.                                                                                                                                                                                                                                                                                                                                                                                                                                                                                                                                                                                                                                                                                                                                                                                                                                                                                                                                                                                                                                                                                                                                                                                                                                                                                                                                                                                                                                                                                                                                                                                                                                                                                                                                                                                                                                                                                                                                                                                                                                                                      | Some other race or ethnicity − Print race or ethnicity.                                                                                                                                                                                                                                                                                                                                                                                                                                                                                                                                                                                                                                                                                                                                                                                                                                                                                                                                                                                                                                                                                                                                                                                                                                                                                                                                                                                                                                                                                                                                                                                                                                                                                                                                                                                                                                                                                                                                                                                                                                                                     | Some other race or ethnicity – Print race or ethnicity.                                                                                                                                                                                                                                                                                                                                                                                                                                                                                                                                                                                                                                                                                                                                                                                                                                                                                                                                                                                                                                                                                                                                                                                                                                                                                                                                                                                                                                                                                                                                                                                                                                                                                                                                                                                                                                                                                                                                                                                                                                                                     | Some other race or ethnicity – Print race or ethnicity.                                                                                                                                                                                                                                                                                                                                                                                                                                                                                                                                                                                                                                                                                                                                                                                                                                                                                                                                                                                                                                                                                                                                                                                                                                                                                                                                                                                                                                                                                                                                                                                                                                                                                                                                                                                                                                                                                                                                                                                                                                                                   |   | Г   | Т     | Т              | Г     | П     | П    | П      |       | Г    |       |          |       |       | Т      | Т     | T    |
| Some other race or ethnicity – Print race or ethnicity.                                                                                                                                                                                                                                                                                                                                                                                                                                                                                                                                                                                                                                                                                                                                                                                                                                                                                                                                                                                                                                                                                                                                                                                                                                                                                                                                                                                                                                                                                                                                                                                                                                                                                                                                                                                                                                                                                                                                                                                                                                                                      | Some other race or ethnicity – Print race or ethnicity.                                                                                                                                                                                                                                                                                                                                                                                                                                                                                                                                                                                                                                                                                                                                                                                                                                                                                                                                                                                                                                                                                                                                                                                                                                                                                                                                                                                                                                                                                                                                                                                                                                                                                                                                                                                                                                                                                                                                                                                                                                                                     | Some other race or ethnicity – Print race or ethnicity.                                                                                                                                                                                                                                                                                                                                                                                                                                                                                                                                                                                                                                                                                                                                                                                                                                                                                                                                                                                                                                                                                                                                                                                                                                                                                                                                                                                                                                                                                                                                                                                                                                                                                                                                                                                                                                                                                                                                                                                                                                                                     | Some other race or ethnicity – Print race or ethnicity.                                                                                                                                                                                                                                                                                                                                                                                                                                                                                                                                                                                                                                                                                                                                                                                                                                                                                                                                                                                                                                                                                                                                                                                                                                                                                                                                                                                                                                                                                                                                                                                                                                                                                                                                                                                                                                                                                                                                                                                                                                                                   |   | 1   |       |                |       |       |      |        |       |      |       | -        |       |       |        | 13.1  |      |
|                                                                                                                                                                                                                                                                                                                                                                                                                                                                                                                                                                                                                                                                                                                                                                                                                                                                                                                                                                                                                                                                                                                                                                                                                                                                                                                                                                                                                                                                                                                                                                                                                                                                                                                                                                                                                                                                                                                                                                                                                                                                                                                              |                                                                                                                                                                                                                                                                                                                                                                                                                                                                                                                                                                                                                                                                                                                                                                                                                                                                                                                                                                                                                                                                                                                                                                                                                                                                                                                                                                                                                                                                                                                                                                                                                                                                                                                                                                                                                                                                                                                                                                                                                                                                                                                             |                                                                                                                                                                                                                                                                                                                                                                                                                                                                                                                                                                                                                                                                                                                                                                                                                                                                                                                                                                                                                                                                                                                                                                                                                                                                                                                                                                                                                                                                                                                                                                                                                                                                                                                                                                                                                                                                                                                                                                                                                                                                                                                             |                                                                                                                                                                                                                                                                                                                                                                                                                                                                                                                                                                                                                                                                                                                                                                                                                                                                                                                                                                                                                                                                                                                                                                                                                                                                                                                                                                                                                                                                                                                                                                                                                                                                                                                                                                                                                                                                                                                                                                                                                                                                                                                           | Ш | Sor | me    | othe           | r ra  | ce o  | r et | hnic   | ity - | Pri  | nt ra | ice d    | or et | hnic  | ity. ; | 7     |      |
|                                                                                                                                                                                                                                                                                                                                                                                                                                                                                                                                                                                                                                                                                                                                                                                                                                                                                                                                                                                                                                                                                                                                                                                                                                                                                                                                                                                                                                                                                                                                                                                                                                                                                                                                                                                                                                                                                                                                                                                                                                                                                                                              |                                                                                                                                                                                                                                                                                                                                                                                                                                                                                                                                                                                                                                                                                                                                                                                                                                                                                                                                                                                                                                                                                                                                                                                                                                                                                                                                                                                                                                                                                                                                                                                                                                                                                                                                                                                                                                                                                                                                                                                                                                                                                                                             |                                                                                                                                                                                                                                                                                                                                                                                                                                                                                                                                                                                                                                                                                                                                                                                                                                                                                                                                                                                                                                                                                                                                                                                                                                                                                                                                                                                                                                                                                                                                                                                                                                                                                                                                                                                                                                                                                                                                                                                                                                                                                                                             |                                                                                                                                                                                                                                                                                                                                                                                                                                                                                                                                                                                                                                                                                                                                                                                                                                                                                                                                                                                                                                                                                                                                                                                                                                                                                                                                                                                                                                                                                                                                                                                                                                                                                                                                                                                                                                                                                                                                                                                                                                                                                                                           |   |     |       |                |       |       |      |        |       |      |       |          |       |       |        |       |      |
|                                                                                                                                                                                                                                                                                                                                                                                                                                                                                                                                                                                                                                                                                                                                                                                                                                                                                                                                                                                                                                                                                                                                                                                                                                                                                                                                                                                                                                                                                                                                                                                                                                                                                                                                                                                                                                                                                                                                                                                                                                                                                                                              |                                                                                                                                                                                                                                                                                                                                                                                                                                                                                                                                                                                                                                                                                                                                                                                                                                                                                                                                                                                                                                                                                                                                                                                                                                                                                                                                                                                                                                                                                                                                                                                                                                                                                                                                                                                                                                                                                                                                                                                                                                                                                                                             |                                                                                                                                                                                                                                                                                                                                                                                                                                                                                                                                                                                                                                                                                                                                                                                                                                                                                                                                                                                                                                                                                                                                                                                                                                                                                                                                                                                                                                                                                                                                                                                                                                                                                                                                                                                                                                                                                                                                                                                                                                                                                                                             |                                                                                                                                                                                                                                                                                                                                                                                                                                                                                                                                                                                                                                                                                                                                                                                                                                                                                                                                                                                                                                                                                                                                                                                                                                                                                                                                                                                                                                                                                                                                                                                                                                                                                                                                                                                                                                                                                                                                                                                                                                                                                                                           |   |     |       |                |       |       |      |        |       |      |       |          |       |       |        |       |      |
|                                                                                                                                                                                                                                                                                                                                                                                                                                                                                                                                                                                                                                                                                                                                                                                                                                                                                                                                                                                                                                                                                                                                                                                                                                                                                                                                                                                                                                                                                                                                                                                                                                                                                                                                                                                                                                                                                                                                                                                                                                                                                                                              |                                                                                                                                                                                                                                                                                                                                                                                                                                                                                                                                                                                                                                                                                                                                                                                                                                                                                                                                                                                                                                                                                                                                                                                                                                                                                                                                                                                                                                                                                                                                                                                                                                                                                                                                                                                                                                                                                                                                                                                                                                                                                                                             |                                                                                                                                                                                                                                                                                                                                                                                                                                                                                                                                                                                                                                                                                                                                                                                                                                                                                                                                                                                                                                                                                                                                                                                                                                                                                                                                                                                                                                                                                                                                                                                                                                                                                                                                                                                                                                                                                                                                                                                                                                                                                                                             |                                                                                                                                                                                                                                                                                                                                                                                                                                                                                                                                                                                                                                                                                                                                                                                                                                                                                                                                                                                                                                                                                                                                                                                                                                                                                                                                                                                                                                                                                                                                                                                                                                                                                                                                                                                                                                                                                                                                                                                                                                                                                                                           |   |     |       |                |       |       |      |        |       |      |       |          |       |       |        |       |      |

# Option I

| Mexican American, Puerto Rican, Cuban, Salvadoran, Domini Colombian, etc.   Black or African Am. – Print, for example, African American, Jamaican, Haitian, Nigerian, Ethiopian, Somali, etc.   Asian – Print, for example, Chinese, Filipino, Asian Indian, Vietnamese, Korean, Japanese, etc.   American Indian or Alaska Native – Print, for example, Nav. Nation, Blackfeet Tribe, Mayan, Aztec, Native Village of Barro Inupiat Traditional Government, Nome Eskimo Community, et Middle Eastern or North African – Print, for example, Leban Iranian, Egyptian, Syrian, Moroccan, Algerian, etc.   Middle Eastern or North African – Print, for example, Leban Iranian, Egyptian, Syrian, Moroccan, Algerian, etc.   Print for example, Leban Iranian, Egyptian, Syrian, Moroccan, Algerian, etc.                    | Black or African Am. – Print, for example, African American, Jamaican, Haitian, Nigerian, Ethiopian, Somali, etc.   Asian – Print, for example, Chinese, Filipino, Asian Indian, Vietnamese, Korean, Japanese, etc.   American Indian or Alaska Native – Print, for example, Nava Nation, Blackfeet Tribe, Mayan, Aztec, Native Village of Barros Inupiat Traditional Government, Nome Eskimo Community, etc.  Middle Eastern or North African – Print, for example, Leban Iranian, Egyptian, Syrian, Moroccan, Algerian, etc.   Native Hawaiian or Other Pacific Islander – Print, for examp Native Hawaiian, Samoan, Chamorro, Tongan, Fijian, Marshallese, etc.   Native Hawaiian, Samoan, Chamorro, Tongan, Fijian, Marshallese, etc.   Print, for examp Native Hawaiian, Samoan, Chamorro, Tongan, Fijian, Marshallese, etc.                                                                |   | Frei                |             |                           |                        | лел           | amp           | лe,           | aen    | riest i,     | mis                  | h, Ei            | iyii:       | si, i       | rana    | ш, г | UII |
|----------------------------------------------------------------------------------------------------------------------------------------------------------------------------------------------------------------------------------------------------------------------------------------------------------------------------------------------------------------------------------------------------------------------------------------------------------------------------------------------------------------------------------------------------------------------------------------------------------------------------------------------------------------------------------------------------------------------------------------------------------------------------------------------------------------------------|--------------------------------------------------------------------------------------------------------------------------------------------------------------------------------------------------------------------------------------------------------------------------------------------------------------------------------------------------------------------------------------------------------------------------------------------------------------------------------------------------------------------------------------------------------------------------------------------------------------------------------------------------------------------------------------------------------------------------------------------------------------------------------------------------------------------------------------------------------------------------------------------------|---|---------------------|-------------|---------------------------|------------------------|---------------|---------------|---------------|--------|--------------|----------------------|------------------|-------------|-------------|---------|------|-----|
| Mexican American, Puerto Rican, Cuban, Salvadoran, Domini Colombian, etc.   Black or African Am. – Print, for example, African American, Jamaican, Haitian, Nigerian, Ethiopian, Somali, etc.   Asian – Print, for example, Chinese, Filipino, Asian Indian, Vietnamese, Korean, Japanese, etc.   American Indian or Alaska Native – Print, for example, Nav. Nation, Blackfeet Tribe, Mayan, Aztec, Native Village of Barro Inupiat Traditional Government, Nome Eskimo Community, et   Middle Eastern or North African – Print, for example, Leban Iranian, Egyptian, Syrian, Moroccan, Algerian, etc.   Native Hawaiian or Other Pacific Islander – Print, for example, Native Hawaiian, Samoan, Chamorro, Tongan, Fijian, Marshallese, etc.   Native Hawaiian, Samoan, Chamorro, Tongan, Fijian, Marshallese, etc.   P | Mexican American, Puerto Rican, Cuban, Salvadoran, Domini Colombian, etc.   Black or African Am. – Print, for example, African American, Jamaican, Haitian, Nigerian, Ethiopian, Somali, etc.   Asian – Print, for example, Chinese, Filipino, Asian Indian, Vietnamese, Korean, Japanese, etc.   American Indian or Alaska Native – Print, for example, Nava Nation, Blackfeet Tribe, Mayan, Aztec, Native Village of Barron Inupiat Traditional Government, Nome Eskimo Community, etc.  Middle Eastern or North African – Print, for example, Leban Iranian, Egyptian, Syrian, Moroccan, Algerian, etc.   Native Hawaiian or Other Pacific Islander – Print, for example, Native Hawaiian, Samoan, Chamorro, Tongan, Fijian, Marshallese, etc.   Native Hawaiian, Samoan, Chamorro, Tongan, Fijian, Marshallese, etc.   Total Print, for example, Chamorro, Tongan, Fijian, Marshallese, etc. |   |                     |             |                           |                        |               |               |               |        |              |                      |                  |             |             |         |      | l   |
| Asian – Print, for example, Chinese, Filipino, Asian Indian, Vietnamese, Korean, Japanese, etc.   American Indian or Alaska Native – Print, for example, Naw Nation, Blackfeet Tribe, Mayan, Aztec, Native Village of Barro Inupiat Traditional Government, Nome Eskimo Community, et   Middle Eastern or North African – Print, for example, Leban Iranian, Egyptian, Syrian, Moroccan, Algerian, etc.   Native Hawaiian or Other Pacific Islander – Print, for example, Native Hawaiian, Samoan, Chamorro, Tongan, Fijian, Marshallese, etc.   P                                                                                                                                                                                                                                                                         | Asian – Print, for example, Chinese, Filipino, Asian Indian, Vietnamese, Korean, Japanese, etc.   American Indian or Alaska Native – Print, for example, Nave Nation, Blackfeet Tribe, Mayan, Aztec, Native Village of Barrow Inupiat Traditional Government, Nome Eskimo Community, etc.  Middle Eastern or North African – Print, for example, Leban Iranian, Egyptian, Syrian, Moroccan, Algerian, etc.   Native Hawaiian or Other Pacific Islander – Print, for example, Native Hawaiian, Samoan, Chamorro, Tongan, Fijian, Marshallese, etc.   □ Native Hawaiian, Samoan, Chamorro, Tongan, Fijian, Marshallese, etc.   □                                                                                                                                                                                                                                                                   |   | Mex                 | ocar        | An                        | nenic                  | an,           |               |               |        |              |                      |                  |             |             |         |      |     |
| American Indian or Alaska Native — Print, for example, Nav. Nation, Blackfeet Tribe, Mayan, Aztec, Native Village of Barro Inupiat Traditional Government, Nome Eskimo Community, et      Middle Eastern or North African — Print, for example, Leban Iranian, Egyptian, Syrian, Moroccan, Algerian, etc.      Native Hawaiian or Other Pacific Islander — Print, for example, Native Hawaiian, Samoan, Chamorro, Tongan, Fijian, Marshallese, etc.      ✓                                                                                                                                                                                                                                                                                                                                                                 | American Indian or Alaska Native — Print, for example, Navin Nation, Blackfeet Tribe, Mayan, Aztec, Native Village of Barrol Inupiat Traditional Government, Nome Eskimo Community, etc.      Middle Eastern or North African — Print, for example, Leban Iranian, Egyptian, Syrian, Moroccan, Algerian, etc.      Native Hawaiian or Other Pacific Islander — Print, for example, Native Hawaiian, Samoan, Chamorro, Tongan, Fijian, Marshallese, etc.      ✓                                                                                                                                                                                                                                                                                                                                                                                                                                   | D | Blac                | ck o        | r Af                      | rica                   | n A           | m. –<br>Vige  | Prii<br>rian, | nt, fo | r ex         | ami                  | ole, A           | Africali, e | an /        | Ame     | rica | n,  |
| American Indian or Alaska Native — Print, for example, Nav. Nation, Blackfeet Tribe, Mayan, Aztec, Native Village of Barro Inupiat Traditional Government, Nome Eskimo Community, et      Middle Eastern or North African — Print, for example, Leban Iranian, Egyptian, Syrian, Moroccan, Algerian, etc.      Native Hawaiian or Other Pacific Islander — Print, for example, Native Hawaiian, Samoan, Chamorro, Tongan, Fijian, Marshallese, etc.      ✓                                                                                                                                                                                                                                                                                                                                                                 | American Indian or Alaska Native — Print, for example, Navin Nation, Blackfeet Tribe, Mayan, Aztec, Native Village of Barrol Inupiat Traditional Government, Nome Eskimo Community, etc.      Middle Eastern or North African — Print, for example, Leban Iranian, Egyptian, Syrian, Moroccan, Algerian, etc.      Native Hawaiian or Other Pacific Islander — Print, for example, Native Hawaiian, Samoan, Chamorro, Tongan, Fijian, Marshallese, etc.      ✓                                                                                                                                                                                                                                                                                                                                                                                                                                   |   |                     |             |                           |                        |               |               |               |        |              |                      |                  |             |             |         |      | Ï   |
| Native Hawaiian or Other Pacific Islander – Print, for example, Native Hawaiian, Samoan, Chamorro, Tongan, Fijian, Marshallese, etc.     Native Hawaiian, Samoan, Chamorro, Tongan, Fijian, Marshallese, etc.                                                                                                                                                                                                                                                                                                                                                                                                                                                                                                                                                                                                              | Native Hawaiian, Samoan, Chamorro, Tongan, Fijian,  Native Hawaiian, Samoan, Chamorro, Tongan, Fijian,  Native Hawaiian, Samoan, Chamorro, Tongan, Fijian,                                                                                                                                                                                                                                                                                                                                                                                                                                                                                                                                                                                                                                                                                                                                       |   |                     |             |                           |                        |               |               |               |        |              |                      | pino,            | As          | ian         | Indi    | an,  |     |
| Iranian, Egyptian, Syrian, Moroccan, Algerian, etc.   Native Hawaiian or Other Pacific Islander — Print, for example Native Hawaiian, Samoan, Chamorro, Tongan, Fijian, Marshallese, etc.                                                                                                                                                                                                                                                                                                                                                                                                                                                                                                                                                                                                                                  | Iranian, Egyptian, Syrian, Moroccan, Algerian, etc.   Native Hawaiian or Other Pacific Islander – Print, for examp Native Hawaiian, Samoan, Chamorro, Tongan, Fijian, Marshallese, etc.                                                                                                                                                                                                                                                                                                                                                                                                                                                                                                                                                                                                                                                                                                          |   | Nati                | ion,        | Blac                      | kfee                   | t To          | ibe.          | May           | an.    | Azte         | c, A                 | Vativ            | e Vi        | lla ge      | eof     | Ban  | rov |
| Native Hawaiian, Samoan, Chamorro, Tongan, Fijian,<br>Marshallese, etc. 🔀                                                                                                                                                                                                                                                                                                                                                                                                                                                                                                                                                                                                                                                                                                                                                  | Native Hawaiian, Samoan, Chamorro, Tongan, Fijian,<br>Marshallese, etc. 戻                                                                                                                                                                                                                                                                                                                                                                                                                                                                                                                                                                                                                                                                                                                                                                                                                        |   |                     |             |                           |                        |               |               |               |        |              |                      |                  |             |             | 536     | lah  | ane |
| Native Hawaiian, Samoan, Chamorro, Tongan, Fijian,<br>Marshallese, etc. 🔀                                                                                                                                                                                                                                                                                                                                                                                                                                                                                                                                                                                                                                                                                                                                                  | Native Hawaiian, Samoan, Chamorro, Tongan, Fijian,<br>Marshallese, etc. 戻                                                                                                                                                                                                                                                                                                                                                                                                                                                                                                                                                                                                                                                                                                                                                                                                                        |   | Mid                 | dle<br>ian, | East<br>Egy               | pta                    | n, S          | Nort          | h A           | frica  | n –<br>can,  | Prir<br>Alg          | nt, for<br>eriar | 1, et       | amp<br>c. p | ile, i  | Lebe |     |
| Some other race, ethnicity, or origin – Print details.                                                                                                                                                                                                                                                                                                                                                                                                                                                                                                                                                                                                                                                                                                                                                                     | Some other race, ethnicity, or origin − Print details. ⊋                                                                                                                                                                                                                                                                                                                                                                                                                                                                                                                                                                                                                                                                                                                                                                                                                                         |   | Mid                 | dle<br>ian, | East<br>Egy               | ptia                   | n, S          | Nort<br>yriar | th A          | frica  | in –<br>can, | Prir<br>Alg          | nt, foi<br>eriar | 1, et       | amp         | ole, i  | Lews | Ī   |
| Some other race, ethnicity, or origin – Print details.                                                                                                                                                                                                                                                                                                                                                                                                                                                                                                                                                                                                                                                                                                                                                                     | Some other race, ethnicity, or origin – Print details.                                                                                                                                                                                                                                                                                                                                                                                                                                                                                                                                                                                                                                                                                                                                                                                                                                           |   | Nati<br>Nati        | ive l       | Egy<br>Haw                | ptia<br>alia<br>aliar  | n, S          | Oth           | n, M          | Paci   | fic I        | Alg                  | eriar            | n, ei       | rint,       | for     |      | пр  |
| Some state race, sumony, or origin 1 milectains.                                                                                                                                                                                                                                                                                                                                                                                                                                                                                                                                                                                                                                                                                                                                                                           |                                                                                                                                                                                                                                                                                                                                                                                                                                                                                                                                                                                                                                                                                                                                                                                                                                                                                                  |   | Nati<br>Nati        | ive l       | Egy<br>Haw                | ptia<br>alia<br>aliar  | n, S          | Oth           | n, M          | Paci   | fic I        | Alg                  | eriar            | n, ei       | rint,       | for     |      | тр  |
|                                                                                                                                                                                                                                                                                                                                                                                                                                                                                                                                                                                                                                                                                                                                                                                                                            |                                                                                                                                                                                                                                                                                                                                                                                                                                                                                                                                                                                                                                                                                                                                                                                                                                                                                                  |   | Nati<br>Nati<br>Mar | ive l       | Egy<br>Haw<br>law<br>lese | alia<br>aliar<br>aliar | n or<br>i, Sa | Oth           | n, M          | Paci   | fic I        | Alg<br>slam<br>o, To | der<br>onga      | - P         | rint,       | for in, | ехаг | тр  |
|                                                                                                                                                                                                                                                                                                                                                                                                                                                                                                                                                                                                                                                                                                                                                                                                                            |                                                                                                                                                                                                                                                                                                                                                                                                                                                                                                                                                                                                                                                                                                                                                                                                                                                                                                  |   | Nati<br>Nati<br>Mar | ive l       | Egy<br>Haw<br>law<br>lese | alia<br>aliar<br>aliar | n or<br>i, Sa | Oth           | n, M          | Paci   | fic I        | Alg<br>slam<br>o, To | der<br>onga      | - P         | rint,       | for in, | ехаг | mp  |
|                                                                                                                                                                                                                                                                                                                                                                                                                                                                                                                                                                                                                                                                                                                                                                                                                            |                                                                                                                                                                                                                                                                                                                                                                                                                                                                                                                                                                                                                                                                                                                                                                                                                                                                                                  |   | Nati<br>Nati<br>Mar | ive l       | Egy<br>Haw<br>law<br>lese | alia<br>aliar<br>aliar | n or<br>1, Sa | Oth           | n, M          | Paci   | fic I        | Alg<br>slam<br>o, To | der<br>onga      | - P         | rint,       | for in, | ехаг | mp  |
|                                                                                                                                                                                                                                                                                                                                                                                                                                                                                                                                                                                                                                                                                                                                                                                                                            |                                                                                                                                                                                                                                                                                                                                                                                                                                                                                                                                                                                                                                                                                                                                                                                                                                                                                                  |   | Nati<br>Nati<br>Mar | ive l       | Egy<br>Haw<br>law<br>lese | alia<br>aliar<br>aliar | n or<br>1, Sa | Oth           | n, M          | Paci   | fic I        | Alg<br>slam<br>o, To | der<br>onga      | - P         | rint,       | for in, | ехаг | mp  |
|                                                                                                                                                                                                                                                                                                                                                                                                                                                                                                                                                                                                                                                                                                                                                                                                                            |                                                                                                                                                                                                                                                                                                                                                                                                                                                                                                                                                                                                                                                                                                                                                                                                                                                                                                  |   | Nati<br>Nati<br>Mar | ive l       | Egy<br>Haw<br>law<br>lese | alia<br>aliar<br>aliar | n or<br>i, Sa | Oth           | n, M          | Paci   | fic I        | Alg<br>slam<br>o, To | der<br>onga      | - P         | rint,       | for in, | ехаг | mp  |

# Option W

|   | WHI    | TE – Provide de                       | etails b  | elow.             |          |                             |
|---|--------|---------------------------------------|-----------|-------------------|----------|-----------------------------|
|   |        | German                                |           | Irish             | D        | English                     |
|   |        | Italian                               | П         | Polish            |          | French                      |
|   | Print, | , for example, S                      | cottish   | , Norwegian, D    | Outch, e | tc. 📈                       |
|   |        |                                       |           |                   |          |                             |
|   | HISP   | ANIC, LATINO                          | OR S      | PANISH - Pro      | vide de  | tails below.                |
|   |        | Mexican or Mexican                    |           | Puerto<br>Rican   | П        | Cuban                       |
|   |        | American<br>Salvadoran                |           | Dominican         | П        | Colombian                   |
|   | Print, | , for example, G                      | auatem    | alan, Spaniard    | Ecuad    | lorian, etc. 🏻              |
|   |        |                                       |           |                   |          |                             |
| П | BLA    | CK OR AFRICA                          | AN AM     | . – Provide det   | ails bel | ow.                         |
|   |        | African<br>American                   |           | Jamaican          |          | Haitian                     |
|   | П      | American<br>Nigerian                  | П         | Ethiopian         |          | Somali                      |
|   | Print  | , for example, G                      | Shanais   |                   | an Bart  |                             |
|   | ASIA   | AN - Provide de<br>Chinese            | etails be | alow.<br>Filipino |          | Asian India                 |
|   |        | Vietnamese                            | П         | Korean            |          | Japanese                    |
|   | Print, | , for example, P                      | Pakistar  | ni, Cambodian,    | Hmong    | a, etc. 🗾                   |
|   | AME    | RICAN INDIAN                          | OR A      | LASKA NATIV       | E – Pro  | ovide details               |
|   |        | American<br>Indian                    | П         | Alaska<br>Native  | П        | Central or 8<br>American II |
|   |        | , for example, N<br>re Village of Bar |           | Nation, Blackfe   |          | , Mayan, Az                 |
|   |        |                                       |           |                   |          |                             |
|   | MIDE   | OLE EASTERN                           | OR N      | ORTH AFRICA       | N – Pro  | ovide details               |
|   |        | Lebanese                              | П         | Iranian           | П        | Egyptian                    |
|   |        | Syrian                                | П         | Moroccan          |          | Algerian                    |
|   | Print, | , for example, Is                     | sraeli, l | lragi, Tunisian,  | etc. 🗸   |                             |
|   |        |                                       |           |                   |          |                             |
|   |        | IVE HAWAIIAN                          | OR O      | THER PACIFIC      | ISLA     | NDER – Prov                 |
|   | П      | Native<br>Hawaiian                    | П         | Samoan            | П        | Chamorro                    |
|   |        | Tongan                                | 1         | Fijian            |          | Marshalles                  |
|   | Print, | , for example, F                      | 'alaua r  | n, Tahitian, Chu  | ukese,   | etc. д                      |
|   |        |                                       |           |                   |          |                             |

# **Appendix C. 2015 NCT Reinterview Questions**

| D1. What is your race, ethnicity, or origin? You can provide more than one.                                                                                                                                                                                                                              |
|----------------------------------------------------------------------------------------------------------------------------------------------------------------------------------------------------------------------------------------------------------------------------------------------------------|
|                                                                                                                                                                                                                                                                                                          |
| D2. What is <name's> race, ethnicity, or origin? You can provide more than one.</name's>                                                                                                                                                                                                                 |
|                                                                                                                                                                                                                                                                                                          |
| E1. Now, I am going to ask you a series of questions about race, ethnicity, and origin and would like you to respond to each one. You may say yes to as many as you wish. These questions may seem repetitive, but it is important that we ask them of each person to measure the quality of our census. |
|                                                                                                                                                                                                                                                                                                          |
| E2. Are you White?                                                                                                                                                                                                                                                                                       |
| "Yes<br>"No                                                                                                                                                                                                                                                                                              |
| 140                                                                                                                                                                                                                                                                                                      |
|                                                                                                                                                                                                                                                                                                          |
| E3. Are you Hispanic, Latino or Spanish? "Yes                                                                                                                                                                                                                                                            |
| "No                                                                                                                                                                                                                                                                                                      |
|                                                                                                                                                                                                                                                                                                          |
| E4. Are you Black or African American?                                                                                                                                                                                                                                                                   |
| "Yes                                                                                                                                                                                                                                                                                                     |
| "No                                                                                                                                                                                                                                                                                                      |
|                                                                                                                                                                                                                                                                                                          |
| E5. Are you Asian?                                                                                                                                                                                                                                                                                       |
| "Yes                                                                                                                                                                                                                                                                                                     |
| "No                                                                                                                                                                                                                                                                                                      |
|                                                                                                                                                                                                                                                                                                          |
| E6. Are you American Indian or Alaska Native?                                                                                                                                                                                                                                                            |
| "Yes                                                                                                                                                                                                                                                                                                     |
| "No                                                                                                                                                                                                                                                                                                      |
|                                                                                                                                                                                                                                                                                                          |
| E7. Are you Middle Eastern or North African?                                                                                                                                                                                                                                                             |
| "Yes                                                                                                                                                                                                                                                                                                     |
| "No                                                                                                                                                                                                                                                                                                      |
|                                                                                                                                                                                                                                                                                                          |
| E8. Are you Native Hawaiian or Other Pacific Islander?                                                                                                                                                                                                                                                   |
| "Yes                                                                                                                                                                                                                                                                                                     |
| "No                                                                                                                                                                                                                                                                                                      |
|                                                                                                                                                                                                                                                                                                          |
| E9. Are you Some other race, ethnicity, or origin that I haven't mentioned?                                                                                                                                                                                                                              |
| "Yes                                                                                                                                                                                                                                                                                                     |
| "No                                                                                                                                                                                                                                                                                                      |
|                                                                                                                                                                                                                                                                                                          |

| F1. Now I'm going to ask you some questions about <name>.</name>                                                                  |
|-----------------------------------------------------------------------------------------------------------------------------------|
| 11. Now I in going to ask you some questions about Name.                                                                          |
| F2. Is [he/she] White?                                                                                                            |
| "Yes                                                                                                                              |
|                                                                                                                                   |
| "No                                                                                                                               |
|                                                                                                                                   |
| F3. Is [he/she] Hispanic, Latino or Spanish?                                                                                      |
|                                                                                                                                   |
| "Yes                                                                                                                              |
| "No                                                                                                                               |
|                                                                                                                                   |
| F4. Is [he/she] Black or African American?                                                                                        |
| "Yes                                                                                                                              |
| " No                                                                                                                              |
|                                                                                                                                   |
| F5. Is [he/she] Asian?                                                                                                            |
| "Yes                                                                                                                              |
| " No                                                                                                                              |
|                                                                                                                                   |
| F6. Is [he/she] American Indian or Alaska Native?                                                                                 |
| "Yes                                                                                                                              |
| "No                                                                                                                               |
|                                                                                                                                   |
| F7. Is [he/she] Middle Eastern or North African?                                                                                  |
| "Yes                                                                                                                              |
| "No                                                                                                                               |
|                                                                                                                                   |
| F8. Is [he/she] Native Hawaiian or Other Pacific Islander?                                                                        |
| "Yes                                                                                                                              |
| "No                                                                                                                               |
|                                                                                                                                   |
| F9. Is [he/she] Some other race, ethnicity, or origin that I haven't mentioned?                                                   |
| "Yes                                                                                                                              |
| "No                                                                                                                               |
| 140                                                                                                                               |
| G1. Now, I just have a few more questions about you.                                                                              |
| G1. Now, I just have a few more questions about you.                                                                              |
| C2 If regnered ant reports White then ask                                                                                         |
| G2. If respondent reports White, then ask:  Earlier you said you were White. Please specify, for example, German, Irish, English, |
| Italian, Polish, French, etc.                                                                                                     |
| -,,,                                                                                                                              |
|                                                                                                                                   |

| G3. If respondent reports Hispanic, then ask: Earlier you said you were Hispanic, Latino or Spanish. Please specify, for example, Mexican or Mexican American, Puerto Rican, Cuban, Salvadoran, Dominican, Colombian, etc.                                                                                                                                                                                                          |
|-------------------------------------------------------------------------------------------------------------------------------------------------------------------------------------------------------------------------------------------------------------------------------------------------------------------------------------------------------------------------------------------------------------------------------------|
|                                                                                                                                                                                                                                                                                                                                                                                                                                     |
| G3A. If respondent reports Hispanic, Latino or Spanish origin and no race, then ask:  People who are Hispanic, Latino or Spanish may be of any race. In addition to <fill hispanic="" origin="" specific=""> do you consider yourself one or more of these groups, White, Black or African American, Asian, American Indian or Alaska Native, Middle Eastern or North African, or Native Hawaiian or Other Pacific Islander?</fill> |
| "Yes, White                                                                                                                                                                                                                                                                                                                                                                                                                         |
| "Yes, Black or African American                                                                                                                                                                                                                                                                                                                                                                                                     |
| "Yes, Asian                                                                                                                                                                                                                                                                                                                                                                                                                         |
| "Yes, American Indian or Alaska Native                                                                                                                                                                                                                                                                                                                                                                                              |
| "Yes, Middle Eastern or North African                                                                                                                                                                                                                                                                                                                                                                                               |
| "Yes, Native Hawaiian or Other Pacific Islander                                                                                                                                                                                                                                                                                                                                                                                     |
| " Hispanic (for example Mexican or Mexican American, Puerto Rican, Cuban, Salvadoran,<br>Dominican, Colombian, etc.) – Do not read aloud                                                                                                                                                                                                                                                                                            |
| "Other- Specify exactly what R said Do not read aloud                                                                                                                                                                                                                                                                                                                                                                               |
| "No/None of these – Specify exactly what R said Do not read aloud                                                                                                                                                                                                                                                                                                                                                                   |
|                                                                                                                                                                                                                                                                                                                                                                                                                                     |
| G4. If respondent reports Black or African American, then ask:  Earlier you said you were Black or African American. Please specify, for example, African American, Jamaican, Haitian, Nigerian, Ethiopian, Somali, etc.                                                                                                                                                                                                            |
|                                                                                                                                                                                                                                                                                                                                                                                                                                     |
| G5. If respondent reports Asian, then ask: Earlier you said you were Asian. Please specify, for example, Chinese, Filipino, Asian Indian, Vietnamese, Korean, Japanese etc.                                                                                                                                                                                                                                                         |
|                                                                                                                                                                                                                                                                                                                                                                                                                                     |
| G6. If respondent reports American Indian or Alaska Native, then ask:  Earlier you said you were American Indian or Alaska Native. Please specify, for example, Navajo Nation, Blackfeet Tribe, Mayan, Aztec, Native Village of Barrow Inupiat Traditional Government, Nome Eskimo Community, etc.                                                                                                                                  |
|                                                                                                                                                                                                                                                                                                                                                                                                                                     |
| G7. If respondent reports Middle Eastern or North African, then ask:  Earlier you said you were Middle Eastern or North African. Please specify, for example, Lebanese, Iranian, Egyptian, Syrian, Moroccan, Algerian, etc.                                                                                                                                                                                                         |
|                                                                                                                                                                                                                                                                                                                                                                                                                                     |

| G8. If respondent reports Native Hawaiian or Other Pacific Islander, then ask:  Earlier you said you were Native Hawaiian or Other Pacific Islander. Please specify, for example Native Hawaiian, Samoan, Chamorro, Tongan, Fijian, Marshallese etc.                                                                                                                                                                                                             |
|------------------------------------------------------------------------------------------------------------------------------------------------------------------------------------------------------------------------------------------------------------------------------------------------------------------------------------------------------------------------------------------------------------------------------------------------------------------|
|                                                                                                                                                                                                                                                                                                                                                                                                                                                                  |
| G9. If respondent reports Some other race, then ask:  Earlier you said you were Some other race, ethnicity, or origin. What is that group?                                                                                                                                                                                                                                                                                                                       |
|                                                                                                                                                                                                                                                                                                                                                                                                                                                                  |
| G10. If respondent reports biracial, multiracial, mixed, mestizo to question G9, then ask:  Can you be more specific?                                                                                                                                                                                                                                                                                                                                            |
| H1. Now, I just have a few more questions about <name>.</name>                                                                                                                                                                                                                                                                                                                                                                                                   |
|                                                                                                                                                                                                                                                                                                                                                                                                                                                                  |
| H2. If respondent reports White, then ask:  Earlier you said <name> was White. Please specify, for example, German, Irish, English, Italian, Polish, French, etc.</name>                                                                                                                                                                                                                                                                                         |
|                                                                                                                                                                                                                                                                                                                                                                                                                                                                  |
| H3. If respondent reports Hispanic, then ask:  Earlier you said <name> was Hispanic. Please specify, for example, Mexican or Mexican American, Puerto Rican, Cuban, Salvadoran, Dominican, Colombian, etc.</name>                                                                                                                                                                                                                                                |
|                                                                                                                                                                                                                                                                                                                                                                                                                                                                  |
| H3A. If respondent reports Hispanic, Latino or Spanish origin and no race, then ask:  People who are Hispanic, Latino or Spanish may be of any race. In addition to <fill hispanic="" origin="" specific=""> does <he she=""> consider <him her="">self one or more of these groups, White, Black or African American, Asian, American Indian or Alaska Native, Middle Eastern or North African, or Native Hawaiian or Other Pacific Islander?</him></he></fill> |
| "Yes, White                                                                                                                                                                                                                                                                                                                                                                                                                                                      |
| " Yes, Black or African American                                                                                                                                                                                                                                                                                                                                                                                                                                 |
| "Yes, Asian                                                                                                                                                                                                                                                                                                                                                                                                                                                      |
| " Yes, American Indian or Alaska Native                                                                                                                                                                                                                                                                                                                                                                                                                          |
| " Yes, Middle Eastern or North African                                                                                                                                                                                                                                                                                                                                                                                                                           |
| " Yes, Native Hawaiian or Other Pacific Islander                                                                                                                                                                                                                                                                                                                                                                                                                 |
| "Hispanic (for example Mexican or Mexican American, Puerto Rican, Cuban, Salvadoran, Dominican, Colombian, etc.) – Do not read aloud                                                                                                                                                                                                                                                                                                                             |
| "Other– Specify exactly what R said Do not read aloud                                                                                                                                                                                                                                                                                                                                                                                                            |
| "No/None of these – Specify exactly what R said Do not read aloud                                                                                                                                                                                                                                                                                                                                                                                                |

| H4. If respondent reports Black or African American, then ask:  Earlier you said <name> was Black or African American. Please specify, for example, African American, Jamaican, Haitian, Nigerian, Ethiopian, Somali, etc.</name>                              |
|----------------------------------------------------------------------------------------------------------------------------------------------------------------------------------------------------------------------------------------------------------------|
| H5. If respondent reports Asian, then ask: Earlier you said <name> was Asian. Please specify, for example, Chinese, Filipino, Asian</name>                                                                                                                     |
| Indian, Vietnamese, Korean, Japanese, etc.                                                                                                                                                                                                                     |
| H6. If respondent reports American Indian or Alaska Native, then ask:                                                                                                                                                                                          |
| Earlier you said <name> was American Indian or Alaska Native. Please specify, for example, Navajo Nation, Blackfeet Tribe, Mayan, Aztec, Native Village of Barrow Inupiat Traditional Government, Nome Eskimo Community, etc.</name>                           |
|                                                                                                                                                                                                                                                                |
| H7. If respondent reports Middle Eastern or North African, then ask:  Earlier you said <name> was Middle Eastern or North African. Please specify, for example, Lebanese, Iranian, Egyptian, Syrian, Moroccan, Algerian, etc.</name>                           |
|                                                                                                                                                                                                                                                                |
| H8. If respondent reports Native Hawaiian or Other Pacific Islander, then ask:  Earlier you said <name> was Native Hawaiian or Other Pacific Islander. Please specify, for example Native Hawaiian, Samoan, Chamorro, Tongan, Fijian, Marshallese, etc.</name> |
|                                                                                                                                                                                                                                                                |
| H9. If respondent reports Some other race, then ask:  Earlier you said <name> was Some other race, ethnicity, or origin. What is that group?</name>                                                                                                            |
|                                                                                                                                                                                                                                                                |
| H10. If respondent reports biracial, multiracial, mixed, mestizo to question H9, then ask:  Can you be more specific?                                                                                                                                          |
|                                                                                                                                                                                                                                                                |
| I1. Now I have some questions about how you view yourself and how you are perceived by other people.                                                                                                                                                           |
|                                                                                                                                                                                                                                                                |

| I2. Earlier you said you were as <fill>. [Does this answer/Do these answers] fit the way you think about yourself</fill> |
|--------------------------------------------------------------------------------------------------------------------------|
| " Always                                                                                                                 |
| "Sometimes                                                                                                               |
| " Never                                                                                                                  |
|                                                                                                                          |
| I3. Have you ever been perceived as another race, ethnicity, or origin you did not identify with?                        |
| "Yes <skip i4="" to=""></skip>                                                                                           |
| "No <end></end>                                                                                                          |
|                                                                                                                          |
| I4. What race, ethnicity, or origin is that?                                                                             |

### Appendix D. 2015 NCT Race, Ethnicity, or Origin Help Text

## (USE THIS HELP TEXT when a separate MENA category is NOT included)

### RACE, ETHNICITY, OR ORIGIN

In the 2015 National Content Test, an individual's response is based upon self-identification. People may choose one or more response categories to represent their identity or identities. The categories included in the questionnaire generally reflect social definitions recognized in this country, and do not attempt to define groups biologically, anthropologically, or genetically.

The major categories, detailed checkboxes, and examples are listed in order of population size, from largest to smallest. Detailed groups are employed as examples to represent the different geographic regions in each of the major categories.

### The following descriptions define each of the categories:

#### White

The category "White" includes all individuals who identify with one or more nationalities or ethnic groups originating in Europe, the Middle East, or North Africa. Examples of these groups include, but are not limited to, German, Irish, English, Italian, Lebanese, and Egyptian. The category also includes groups such as Polish, French, Iranian, Slavic, Cajun, Chaldean, etc. Individuals should report the person's White group or groups in the space provided.

### Hispanic, Latino, or Spanish

The category "Hispanic, Latino, or Spanish" includes all individuals who identify with one or more nationalities or ethnic groups originating in Mexico, Puerto Rico, Cuba, Central and South American, and other Spanish cultures. Examples of these groups include, but are not limited to, Mexican or Mexican American, Puerto Rican, Cuban, Salvadoran, Dominican, and Colombian. The category also includes groups such as Guatemalan, Honduran, Spaniard, Ecuadorian, Peruvian, Venezuelan, etc. Individuals should report the person's Hispanic, Latino, or Spanish group or groups in the space provided.

#### **Black or African American**

The category "Black or African American" includes all individuals who identify with one or more nationalities or ethnic groups originating in any of the black racial groups of Africa. Examples of these groups include, but are not limited to, African American, Jamaican, Haitian, Nigerian, Ethiopian, and Somali. The category also includes groups such as Ghanaian, South African, Barbadian, Kenyan, Liberian, Bahamian, etc. Individuals should report the person's Black or African American group or groups in the space provided.

#### Asian

The category "Asian" includes all individuals who identify with one or more nationalities or ethnic groups originating in the Far East, Southeast Asia, or the Indian subcontinent. Examples of these groups include, but are not limited to, Chinese, Filipino, Asian Indian, Vietnamese, Korean, and Japanese. The category also includes groups such as Pakistani, Cambodian, Hmong, Thai, Bengali, Mien, etc. Individuals should report the person's Asian group or groups in the space provided.

#### **American Indian or Alaska Native**

The category "American Indian or Alaska Native" includes all individuals who identify with any of the original peoples of North and South America (including Central America) and who maintain tribal

affiliation or community attachment. It includes people who identify as "American Indian" or "Alaska Native" and includes groups such as Navajo Nation, Blackfeet Tribe, Mayan, Aztec, Native Village of Barrow Inupiat Traditional Government, Nome Eskimo Community, etc. Individuals should report the person's American Indian or Alaska Native tribe or tribes in the space provided.

#### **Native Hawaiian or Other Pacific Islander**

The category "Native Hawaiian or Other Pacific Islander" includes all individuals who identify with one or more nationalities or ethnic groups originating in Hawaii, Guam, Samoa, or other Pacific Islands. Examples of these groups include, but are not limited to, Native Hawaiian, Samoan, Chamorro, Tongan, Fijian, and Marshallese. The category also includes groups such as Palauan, Tahitian, Chuukese, Pohnpeian, Saipanese, Yapese, etc. Individuals should report the person's Native Hawaiian or Other Pacific Islander group or groups in the space provided.

### Some other race, ethnicity, or origin

'Some other race, ethnicity, or origin' includes all other responses not included in the categories above.

## (USE THIS HELP TEXT when a separate MENA category IS included)

#### RACE, ETHNICITY, OR ORIGIN

In the 2015 National Content Test, an individual's response is based upon self-identification. People may choose one or more response categories to represent their identity or identities. The categories included in the questionnaire generally reflect social definitions recognized in this country, and do not attempt to define groups biologically, anthropologically, or genetically.

The major categories, detailed checkboxes, and examples are listed in order of population size, from largest to smallest. Detailed groups are employed as examples to represent the different geographic regions in each of the major categories.

### The following descriptions define each of the categories:

#### White

The category "White" includes all individuals who identify with one or more nationalities or ethnic groups originating in Europe. Examples of these groups include, but are not limited to, German, Irish, English, Italian, Polish, and French. The category also includes groups such as Scottish, Norwegian, Dutch, Slavic, Cajun, Roma, etc. Individuals should report the person's White group or groups in the space provided.

### Hispanic, Latino, or Spanish

The category "Hispanic, Latino, or Spanish" includes all individuals who identify with one or more nationalities or ethnic groups originating in Mexico, Puerto Rico, Cuba, Central and South American, and other Spanish cultures. Examples of these groups include, but are not limited to, Mexican or Mexican American, Puerto Rican, Cuban, Salvadoran, Dominican, and Colombian. The category also includes groups such as Guatemalan, Honduran, Spaniard, Ecuadorian, Peruvian, Venezuelan, etc. Individuals should report the person's Hispanic, Latino, or Spanish group or groups in the space provided.

#### **Black or African American**

The category "Black or African American" includes all individuals who identify with one or more nationalities or ethnic groups originating in any of the black racial groups of Africa. Examples of these groups include, but are not limited to, African American, Jamaican, Haitian, Nigerian, Ethiopian, and Somali. The category also includes groups such as Ghanaian, South African, Barbadian, Kenyan,

Liberian, Bahamian, etc. Individuals should report the person's Black or African American group or groups in the space provided.

#### **Asian**

The category "Asian" includes all individuals who identify with one or more nationalities or ethnic groups originating in the Far East, Southeast Asia, or the Indian subcontinent. Examples of these groups include, but are not limited to, Chinese, Filipino, Asian Indian, Vietnamese, Korean, and Japanese. The category also includes groups such as Pakistani, Cambodian, Hmong, Thai, Bengali, Mien, etc. Individuals should report the person's Asian group or groups in the space provided.

#### American Indian or Alaska Native

The category "American Indian or Alaska Native" includes all individuals who identify with any of the original peoples of North and South America (including Central America) and who maintain tribal affiliation or community attachment. It includes people who identify as "American Indian" or "Alaska Native" and includes groups such as Navajo Nation, Blackfeet Tribe, Mayan, Aztec, Native Village of Barrow Inupiat Traditional Government, Nome Eskimo Community, etc. Individuals should report the person's American Indian or Alaska Native tribe or tribes in the space provided.

#### Middle Eastern or North African

The category "Middle Eastern or North African" includes all individuals who identify with one or more nationalities or ethnic groups originating in the Middle East or North Africa. Examples of these groups include, but are not limited to, Lebanese, Iranian, Egyptian, Syrian, Moroccan, and Algerian. The category also includes groups such as Israeli, Iraqi, Tunisian, Chaldean, Assyrian, Kurdish, etc. Individuals should report the person's Middle Eastern or North African group or groups in the space provided.

### Native Hawaiian or Other Pacific Islander

The category "Native Hawaiian or Other Pacific Islander" includes all individuals who identify with one or more nationalities or ethnic groups originating in Hawaii, Guam, Samoa, or other Pacific Islands. Examples of these groups include, but are not limited to, Native Hawaiian, Samoan, Chamorro, Tongan, Fijian, and Marshallese. The category also includes groups such as Palauan, Tahitian, Chuukese, Pohnpeian, Saipanese, Yapese, etc. Individuals should report the person's Native Hawaiian or Other Pacific Islander group or groups in the space provided.

### Some other race, ethnicity, or origin

'Some other race, ethnicity, or origin' includes all other responses not included in the categories above.

## Appendix E. Race, Ethnicity, and Origin Code List

# **Code** Race or Ethnic Group

<u>001-199</u> <u>WHITE</u>

001 White (Checkbox)

002 English (Detailed Checkbox)

003 French (Detailed Checkbox)

004 German (Detailed Checkbox)

005 Irish (Detailed Checkbox)

006 Italian (Detailed Checkbox)

007 Polish (Detailed Checkbox)

008 White

<u>609-141</u> <u>EUROPEAN (EXCEPT SPANISH)</u>

009Albanian009Arberesh009Geg

009 Italo Albanian

009 Tosk

010 Alsatian

011 Andorran

012 Armenian

013Austrian014Tyrolean

015 Azerbaijani

015 Azeri

| 016                                                  | Basque                                                                                                                                                                            |
|------------------------------------------------------|-----------------------------------------------------------------------------------------------------------------------------------------------------------------------------------|
| 017                                                  | French Basque                                                                                                                                                                     |
| 018                                                  | Not Used                                                                                                                                                                          |
|                                                      |                                                                                                                                                                                   |
| 019                                                  | Belarusian                                                                                                                                                                        |
| 019                                                  | Byelorussian                                                                                                                                                                      |
|                                                      |                                                                                                                                                                                   |
| 020                                                  | Belgian                                                                                                                                                                           |
| 021                                                  | Flemish                                                                                                                                                                           |
| 021                                                  | Fleming                                                                                                                                                                           |
| 022                                                  | Walloon                                                                                                                                                                           |
|                                                      |                                                                                                                                                                                   |
| 023                                                  | Bosnian and Herzegovinian                                                                                                                                                         |
| 023                                                  | Bosniak                                                                                                                                                                           |
| 023                                                  | Bosnian                                                                                                                                                                           |
| 023                                                  | Herzegovinian                                                                                                                                                                     |
|                                                      |                                                                                                                                                                                   |
| 024                                                  | Bulgarian                                                                                                                                                                         |
| 024                                                  | Bulgar                                                                                                                                                                            |
| 024                                                  | Eastern Rumelian                                                                                                                                                                  |
|                                                      |                                                                                                                                                                                   |
|                                                      |                                                                                                                                                                                   |
| 025                                                  | British                                                                                                                                                                           |
| <b>025</b> 025                                       | <b>British</b><br>Briton                                                                                                                                                          |
|                                                      |                                                                                                                                                                                   |
|                                                      |                                                                                                                                                                                   |
| 025                                                  | Briton                                                                                                                                                                            |
| 025<br><b>026</b>                                    | British Islander                                                                                                                                                                  |
| 025<br><b>026</b><br>027                             | British Islander Channel Islander Falkland Islander Guernsey Islander                                                                                                             |
| 025<br>026<br>027<br>027<br>027<br>027               | British Islander Channel Islander Falkland Islander Guernsey Islander Jersey Islander                                                                                             |
| 025<br>026<br>027<br>027<br>027                      | British Islander Channel Islander Falkland Islander Guernsey Islander                                                                                                             |
| 025<br>026<br>027<br>027<br>027<br>027<br>028        | British Islander Channel Islander Falkland Islander Guernsey Islander Jersey Islander Gibraltarian                                                                                |
| 025<br>026<br>027<br>027<br>027<br>027<br>028<br>029 | British Islander Channel Islander Falkland Islander Guernsey Islander Jersey Islander Gibraltarian Carpatho Rusyn                                                                 |
| 025  026 027 027 027 027 028  029                    | British Islander Channel Islander Falkland Islander Guernsey Islander Jersey Islander Gibraltarian  Carpatho Rusyn Carpathian Ruthenian                                           |
| 025  026 027 027 027 027 028  029 030                | British Islander Channel Islander Falkland Islander Guernsey Islander Jersey Islander Gibraltarian  Carpatho Rusyn Carpathian Ruthenian Carpathian                                |
| 025  026 027 027 027 027 028  029 030 031            | British Islander Channel Islander Falkland Islander Guernsey Islander Jersey Islander Gibraltarian  Carpatho Rusyn Carpathian Ruthenian Carpathian Rusnak                         |
| 025  026 027 027 027 027 028  029 030 031 031        | British Islander Channel Islander Falkland Islander Guernsey Islander Jersey Islander Gibraltarian  Carpatho Rusyn Carpathian Ruthenian Carpathian Rusnak Rusyn                   |
| 025  026 027 027 027 027 028  029 030 031            | British Islander Channel Islander Falkland Islander Guernsey Islander Jersey Islander Gibraltarian  Carpatho Rusyn Carpathian Ruthenian Carpathian Rusnak                         |
| 025  026 027 027 027 027 028  029 030 031 031 032    | British Islander Channel Islander Falkland Islander Guernsey Islander Jersey Islander Gibraltarian  Carpatho Rusyn Carpathian Ruthenian Carpathian Rusnak Rusyn Ruthenian         |
| 025  026 027 027 027 027 028  029 030 031 031 032    | British Islander Channel Islander Falkland Islander Guernsey Islander Jersey Islander Gibraltarian  Carpatho Rusyn Carpathian Ruthenian Carpathian Rusnak Rusyn Ruthenian  Celtic |
| 025  026 027 027 027 027 028  029 030 031 031 032    | British Islander Channel Islander Falkland Islander Guernsey Islander Jersey Islander Gibraltarian  Carpatho Rusyn Carpathian Ruthenian Carpathian Rusnak Rusyn Ruthenian         |

| 034  | Cornish                |
|------|------------------------|
| 034  | Cornishman             |
|      |                        |
| 035  | Croatian               |
| 035  | Croat                  |
| 035  | Dalmatian              |
|      |                        |
| 036  | Cypriot                |
| 036  | Greek Cypriote         |
| 037  | Turkish Cypriote       |
|      |                        |
| 038  | Czech                  |
| 039  | Bohemian               |
| 040  | Moravian               |
|      |                        |
| 041  | Czechoslovakian        |
| 041  | Czechoslovak           |
|      |                        |
| 042  | Danish                 |
| 042  | Dane                   |
|      |                        |
| 043  | Dutch                  |
| 043  | Dutchman               |
| 043  | Hollander              |
|      |                        |
| 044  | Eastern European       |
| 044  | Other Eastern European |
|      |                        |
| 045  | English                |
| 046  | Estonian               |
| 046  | Liv                    |
| 046  | Livonian               |
| 040  | Livonian               |
| 047  | European               |
| 047  | Balkan                 |
| 047  | Baltic                 |
| 047  | Bucovina               |
| 047  | Cossack                |
| 047  | Frank                  |
| 048  | Bessarabian            |
| 0-10 |                        |

| 049 | Central European  |
|-----|-------------------|
| 050 | Not used          |
| 051 | Mediterranean     |
| 051 | Southern European |
| 052 | Northern European |
| 053 | Other European    |
| 054 | Silesian          |
| 055 | Faroe Islander    |
| 055 | Faroese           |
| 056 | Finnish           |
| 056 | Karelian          |
| 057 | Finno Ugrian      |
| 057 | Komi              |
| 057 | Mari              |
| 057 | Udmurt            |
| 058 | Mordvin           |
| 059 | French            |
| 059 | Acadian           |
| 059 | Franco            |
| 059 | French Acadian    |
| 059 | Huguenot          |
| 059 | Lorrainian        |
| 059 | Norman            |
| 059 | Provencal         |
| 060 | Breton            |
| 061 | Corsican          |
| 062 | Occitan           |
| 063 | Frisian           |
| 064 | Georgian CIS      |
| 064 | Adzharian         |
| 064 | Georgian Russian  |
| 064 | Georgian Soviet   |
| 064 | Gruziia           |

| 065         | German              |
|-------------|---------------------|
| 065         | Deutsch             |
| 065         | East German         |
| 065         | Lubecker            |
| 065         | Sudeten             |
| 065         | West German         |
| 065         | Westphalian         |
| 066         | Bavarian            |
| 067         | Hamburger           |
| 068         | Hessian             |
| 069         | Pomeranian          |
| 070         | Prussian            |
| 071         | Saxon               |
| 072         | Germanic            |
| v. <b>-</b> | 00111101110         |
| 072         | Gothic              |
| 072         | Teutonic            |
| 073         | Greek               |
| 074         | Cretan              |
| 074         | Cycladic Islander   |
| 074         | Dodecanese Islander |
| 074         | Peloponnesian       |
|             |                     |
| 075         | Hungarian           |
| 075         | Szekler             |
| 076         | Magyar              |
| 077         | Icelandic           |
| 077         | Icelander           |
|             |                     |
| 078         | Irish               |
| 078         | Dubliner            |
| 078         | Hibernian           |
| 078         | Ulster Scot         |
| 079         | Italian             |
| 079         | Bolognese           |
| 079         | Campanian           |
| 079         | Friuli              |
| 079         |                     |
| 017         | Ligurian            |

| 079                                                                                                   |                                                                                          |
|-------------------------------------------------------------------------------------------------------|------------------------------------------------------------------------------------------|
|                                                                                                       | Piedmontese                                                                              |
| 079                                                                                                   | Roman                                                                                    |
| 079                                                                                                   | Sammarinese                                                                              |
| 079                                                                                                   | Umbrian                                                                                  |
| 080                                                                                                   | Abruzzo                                                                                  |
| 081                                                                                                   | Amalfi                                                                                   |
| 082                                                                                                   | Apulia                                                                                   |
| 083                                                                                                   | Calabrian                                                                                |
| 084                                                                                                   | Ladin                                                                                    |
| 085                                                                                                   | Lombard                                                                                  |
| 086                                                                                                   | Neapolitan                                                                               |
| 087                                                                                                   | San Marino                                                                               |
| 088                                                                                                   | Sardinian                                                                                |
| 089                                                                                                   | Sicilian                                                                                 |
| 090                                                                                                   | Tuscan                                                                                   |
| 091                                                                                                   | Venetian                                                                                 |
|                                                                                                       |                                                                                          |
| 092                                                                                                   | Kosovan                                                                                  |
| 093                                                                                                   | Lapp                                                                                     |
| 093                                                                                                   | Laplander                                                                                |
|                                                                                                       |                                                                                          |
| 093                                                                                                   | Sami                                                                                     |
| 093<br>093                                                                                            | Sami<br>Samelat                                                                          |
| 093                                                                                                   | Samelat                                                                                  |
| 093<br><b>094</b>                                                                                     | Samelat  Latvian                                                                         |
| 093                                                                                                   | Samelat                                                                                  |
| 093<br><b>094</b>                                                                                     | Samelat  Latvian                                                                         |
| 093<br><b>094</b><br>094                                                                              | Samelat  Latvian  Lettish                                                                |
| <ul><li>093</li><li>094</li><li>094</li><li>095</li></ul>                                             | Samelat  Latvian Lettish  Liechtensteiner                                                |
| <ul><li>093</li><li>094</li><li>094</li><li>095</li><li>096</li></ul>                                 | Samelat  Latvian Lettish  Liechtensteiner  Lithuanian                                    |
| <ul> <li>093</li> <li>094</li> <li>094</li> <li>095</li> <li>096</li> <li>097</li> </ul>              | Samelat  Latvian Lettish  Liechtensteiner  Lithuanian  Luxembourger                      |
| <ul> <li>093</li> <li>094</li> <li>095</li> <li>096</li> <li>097</li> <li>098</li> </ul>              | Samelat  Latvian Lettish  Liechtensteiner  Lithuanian  Luxembourger  Macedonian          |
| <ul> <li>093</li> <li>094</li> <li>095</li> <li>096</li> <li>097</li> <li>098</li> <li>099</li> </ul> | Samelat  Latvian Lettish  Liechtensteiner  Lithuanian  Luxembourger  Macedonian  Maltese |
| <ul> <li>093</li> <li>094</li> <li>095</li> <li>096</li> <li>097</li> <li>098</li> <li>099</li> </ul> | Samelat  Latvian Lettish  Liechtensteiner  Lithuanian  Luxembourger  Macedonian  Maltese |

102 Monegasque 102 Monacan 103 Montenegrin 104 **North Caucasian** 104 Abkhazian 104 Adyge 104 Avar 104 Balkar 104 Chechen 104 Darghinian 104 Ingush 104 Kabardinian 104 Kumyk 104 Lezgian 104 Circassian 104 Ossetian 105 Northern Irelander 105 North Irish 105 Orangeman 105 Ulsterman 106 Norwegian 106 Jan Meyen Islander 106 Svalbard Islander 107 **Polish** 107 Gorale 107 Pole 108 Kashubian 109 Portuguese 109 Lusitanian 109 Luso 110 Azores Islander 111 Madeiran 112 Roma 112 Boyash

| 112                                           | Cale                                                                                                               |
|-----------------------------------------------|--------------------------------------------------------------------------------------------------------------------|
| 112                                           | Churara                                                                                                            |
| 112                                           | Gitanos                                                                                                            |
| 112                                           | Gypsy                                                                                                              |
| 112                                           | Kalderash                                                                                                          |
| 112                                           | Luri                                                                                                               |
| 112                                           | Machwaya                                                                                                           |
| 112                                           | Manouche                                                                                                           |
| 112                                           | Romani                                                                                                             |
| 112                                           | Romanichal                                                                                                         |
| 112                                           | Senti                                                                                                              |
| 112                                           | Xoraxaya                                                                                                           |
| 113                                           | Romanian                                                                                                           |
| 113                                           | Transylvanian                                                                                                      |
| 114                                           | Vlach                                                                                                              |
| 114                                           | Wallachian                                                                                                         |
| 115                                           | Scandinavian                                                                                                       |
| 115                                           | Fenno-Scandinavian                                                                                                 |
|                                               |                                                                                                                    |
| 116                                           | Nordic                                                                                                             |
| 116<br>117                                    | Nordic<br>Viking                                                                                                   |
|                                               |                                                                                                                    |
| 117<br>118                                    | Viking  Scotch Irish                                                                                               |
| 117                                           | Viking                                                                                                             |
| <ul><li>117</li><li>118</li><li>119</li></ul> | Viking  Scotch Irish  Scottish                                                                                     |
| 117 118 119 119                               | Viking  Scotch Irish  Scottish Orkney Islander                                                                     |
| 117 118 119 119                               | Viking  Scotch Irish  Scottish Orkney Islander Pict                                                                |
| 117 118 119 119 119 119                       | Viking  Scotch Irish  Scottish Orkney Islander Pict Scot                                                           |
| 117 118 119 119 119 119 119                   | Viking  Scotch Irish  Scottish Orkney Islander Pict Scot Scotch                                                    |
| 117 118 119 119 119 119 119 119               | Viking  Scotch Irish  Scottish Orkney Islander Pict Scot Scotch Scots                                              |
| 117  118  119  119  119  119  119  119        | Viking  Scotch Irish  Scottish Orkney Islander Pict Scot Scotch Scots Scottie                                      |
| 117  118  119  119  119  119  119  119        | Scotch Irish  Scottish Orkney Islander Pict Scot Scotch Scotcs Scottie Shetland Islander                           |
| 117  118  119  119  119  119  119  119        | Viking  Scotch Irish  Scottish Orkney Islander Pict Scot Scotch Scots Scottie Shetland Islander  Serbian           |
| 117  118  119  119  119  119  119  119        | Viking  Scotch Irish  Scottish Orkney Islander Pict Scot Scotch Scots Scottie Shetland Islander  Serbian  Siberian |

| 123 | Slavonian                   |
|-----|-----------------------------|
| 124 | Sorb                        |
| 124 | Wend                        |
|     |                             |
| 125 | Slovakian                   |
| 125 | Slovak                      |
|     | 222.1                       |
| 126 | Slovenian                   |
| 126 | Slovenski                   |
| 126 | Slovene                     |
| 126 | Windish                     |
|     |                             |
| 127 | Soviet Union                |
| 127 | Soviet Cinon                |
| 128 | Swedish                     |
| 128 | Aland Islander              |
| 128 | Swede                       |
| 120 | Swede                       |
| 129 | Swiss                       |
| 129 | Romansh                     |
| 129 | Suisse Romande              |
| 130 | Suisse Komande<br>Suisse    |
| 131 | Switzer                     |
| 131 | Switzei                     |
| 122 | D. materia                  |
| 132 | Russian                     |
| 132 | Nivkh                       |
| 133 | Т-4                         |
| 133 | <b>Tatar</b> Crimean Tatar  |
| 133 | Kazan Tatar                 |
| 133 |                             |
|     | Nogay Tatar<br>Polish Tatar |
| 133 |                             |
| 133 | Volga Tatar                 |
|     |                             |
| 134 | Turkish                     |
| 134 | Hatay                       |
| 134 | Turk                        |
| 135 | Ukrainian                   |
| 135 | Boyko                       |
| 135 | Husel                       |
| 133 | 114501                      |

| 136                                                                                           | Lemko                                                                                                                                     |
|-----------------------------------------------------------------------------------------------|-------------------------------------------------------------------------------------------------------------------------------------------|
| 137                                                                                           | Volga                                                                                                                                     |
| 137                                                                                           | Black German                                                                                                                              |
| 137                                                                                           | Black Sea German                                                                                                                          |
| 137                                                                                           | Volga German                                                                                                                              |
| 137                                                                                           | Volhynian German                                                                                                                          |
| 138                                                                                           | German From Russia                                                                                                                        |
| 139                                                                                           | Welsh                                                                                                                                     |
| 139                                                                                           | Cymric                                                                                                                                    |
| 139                                                                                           | Welch                                                                                                                                     |
| 140                                                                                           | Western European                                                                                                                          |
| 140                                                                                           | Other Western European                                                                                                                    |
| 141                                                                                           | Yugoslavian                                                                                                                               |
| 141                                                                                           | Yugoslav                                                                                                                                  |
|                                                                                               |                                                                                                                                           |
| 142-181, 195                                                                                  | MIDDLE EAST AND NORTH AFRICA                                                                                                              |
|                                                                                               |                                                                                                                                           |
| 142                                                                                           | Middle East or North African (Checkbox)                                                                                                   |
| 142<br>143                                                                                    | Middle East or North African (Checkbox)  Algerian (Checkbox)                                                                              |
|                                                                                               |                                                                                                                                           |
| 143                                                                                           | Algerian (Checkbox)                                                                                                                       |
| 143<br>144                                                                                    | Algerian (Checkbox) Egyptian (Checkbox)                                                                                                   |
| <ul><li>143</li><li>144</li><li>145</li></ul>                                                 | Algerian (Checkbox)  Egyptian (Checkbox)  Iranian (Checkbox)                                                                              |
| <ul><li>143</li><li>144</li><li>145</li><li>146</li></ul>                                     | Algerian (Checkbox)  Egyptian (Checkbox)  Iranian (Checkbox)  Lebanese (Checkbox)                                                         |
| <ul><li>143</li><li>144</li><li>145</li><li>146</li><li>147</li></ul>                         | Algerian (Checkbox)  Egyptian (Checkbox)  Iranian (Checkbox)  Lebanese (Checkbox)  Moroccan (Checkbox)                                    |
| <ul><li>143</li><li>144</li><li>145</li><li>146</li><li>147</li><li>148</li></ul>             | Algerian (Checkbox)  Egyptian (Checkbox)  Iranian (Checkbox)  Lebanese (Checkbox)  Moroccan (Checkbox)  Syrian (Checkbox)                 |
| <ul><li>143</li><li>144</li><li>145</li><li>146</li><li>147</li><li>148</li><li>149</li></ul> | Algerian (Checkbox)  Egyptian (Checkbox)  Iranian (Checkbox)  Lebanese (Checkbox)  Moroccan (Checkbox)  Syrian (Checkbox)  Algerian       |
| 143 144 145 146 147 148 149                                                                   | Algerian (Checkbox)  Egyptian (Checkbox)  Iranian (Checkbox)  Lebanese (Checkbox)  Moroccan (Checkbox)  Syrian (Checkbox)  Algerian  Arab |

| 151 | Assyrian                  |
|-----|---------------------------|
| 152 | Bahraini                  |
| 153 | Bedouin                   |
| 154 | Berber                    |
| 154 | Amazigh                   |
| 154 | Kabyle                    |
| 154 | Tuareg                    |
| 155 | Chaldean                  |
| 155 | Chaldo                    |
| 156 | Egyptian                  |
| 157 | Copt                      |
| 158 | Emirati                   |
| 158 | United Arab Emirates      |
| 130 | Officed 7 frag Elimitates |
| 159 | Iranian                   |
| 159 | Persian                   |
| 160 | Iraqi                     |
| 161 | Israeli                   |
| 162 | Jordanian                 |
| 163 | Kurdish                   |
| 163 | Kurd                      |
| 164 | Kuwaiti                   |
| 165 | Lebanese                  |
| 165 | Phoenician                |
| 166 | Libyan                    |
| 167 | Middle Eastern            |
|     |                           |

| 168                                           | Moroccan                                                                                        |
|-----------------------------------------------|-------------------------------------------------------------------------------------------------|
| 168                                           | Moor                                                                                            |
|                                               |                                                                                                 |
| 169                                           | North African                                                                                   |
|                                               |                                                                                                 |
| 170                                           | Omani                                                                                           |
| 170                                           | Kuria Muria Islander                                                                            |
|                                               |                                                                                                 |
| 171                                           | Other Arab                                                                                      |
|                                               |                                                                                                 |
| 172                                           | Other Middle Eastern                                                                            |
| 172                                           | Jerusalem                                                                                       |
| 172                                           | Near Easterner                                                                                  |
| 195                                           | Druze                                                                                           |
|                                               |                                                                                                 |
| 173                                           | Other North African                                                                             |
| 173                                           | Maghreb                                                                                         |
|                                               |                                                                                                 |
| 174                                           | Palestinian                                                                                     |
|                                               |                                                                                                 |
|                                               |                                                                                                 |
| 175                                           | Qatari                                                                                          |
| 175                                           | Qatari                                                                                          |
| 175<br>176                                    | Qatari<br>Saudi Arabian                                                                         |
|                                               | _                                                                                               |
| 176                                           | Saudi Arabian                                                                                   |
| 176                                           | Saudi Arabian                                                                                   |
| <b>176</b><br>176                             | <b>Saudi Arabian</b><br>Saudi                                                                   |
| 176<br>176<br>177                             | Saudi Arabian<br>Saudi<br>Syriac                                                                |
| 176<br>176<br>177<br>177                      | Saudi Arabian<br>Saudi<br>Syriac<br>Aramean                                                     |
| 176<br>176<br>177<br>177                      | Saudi Arabian<br>Saudi<br>Syriac<br>Aramean                                                     |
| 176<br>176<br>177<br>177<br>177               | Saudi Arabian<br>Saudi<br>Syriac<br>Aramean<br>Suryoyo                                          |
| 176<br>176<br>177<br>177<br>177               | Saudi Arabian<br>Saudi<br>Syriac<br>Aramean<br>Suryoyo                                          |
| 176<br>176<br>177<br>177<br>177               | Saudi Arabian<br>Saudi<br>Syriac<br>Aramean<br>Suryoyo                                          |
| 176<br>176<br>177<br>177<br>177<br>178        | Saudi Arabian Saudi  Syriac Aramean Suryoyo  Syrian Latakian                                    |
| 176<br>176<br>177<br>177<br>177<br>178        | Saudi Arabian Saudi  Syriac Aramean Suryoyo  Syrian Latakian                                    |
| 176<br>177<br>177<br>177<br>178<br>178        | Saudi Arabian Saudi  Syriac Aramean Suryoyo  Syrian Latakian  Tunisian                          |
| 176<br>177<br>177<br>177<br>178<br>178<br>179 | Saudi Arabian Saudi  Syriac Aramean Suryoyo  Syrian Latakian  Tunisian  Western Saharan         |
| 176<br>177<br>177<br>177<br>178<br>178<br>179 | Saudi Arabian Saudi  Syriac Aramean Suryoyo  Syrian Latakian  Tunisian  Western Saharan         |
| 176 177 177 177 178 178 179 180 180           | Saudi Arabian Saudi  Syriac Aramean Suryoyo  Syrian Latakian  Tunisian  Western Saharan Sahrawi |

182-185 NORTH AMERICA

182 Cajun

183 Canadian

184 French Canadian

185 Pensylvanian German

185 Amish 185 Mennonite

185 Pennsylvania Dutch

<u>186-194</u> <u>OTHER WHITE RESPONSES</u>

**186** Afrikaner 186 Boer

187 Australian

188 Caucasian

189 Greenlander

190 New Zealander

191-194 Other White Responses

191 Other White
192 Anglo
192 Anglosaxon

193 Appalachian194 Not Used

(195) (see Druze under Other Middle Eastern)

196-199 Not Used

200-299 HISPANIC OR LATINO

200 Hispanic (Checkbox)

201 Mexican (Detailed Checkbox) 202 Puerto Rican (Detailed Checkbox) 203 **Cuban (Detailed Checkbox)** 204 Salvadoran (Detailed Checkbox) 205 **Dominican (Detailed Checkbox)** 206 Colombian (Detailed Checkbox) 207 Yes, another Hispanic, Latino, or Spanish origin (Detailed Checkbox) No, not of Hispanic, Latino, or Spanish origin (Detailed Checkbox) 208 209 Not Used **MEXICAN** 210-219 210 Mexican 210 Mex Mexicana 210 Mexicano 210 **Mexican American** 211 211 American Chicano American Mexican 211 American Mexicana 211 American Mexicano 211 American Mexico 211 211 Chicano American Mex Am 211 Mex American 211 Mexam 211 Mexican Am 211 211 Mexican Amer Mexican USA 211 Mexicana American 211 Mexicana Americana 211 Mexicano American 211 Mexicano Americano 211 Mexico American 211

Not used

Chicano 213 Chicana 213 La Raza 214 **Mexican Geography** 215 215 Aguascalientes 215 Baja California 215 Campeche 215 Chiapas 215 Chihuahua Coahuila 215 215 Colima Distrito Federal 215 215 Durango 215 Guanajuato 215 Guerrero 215 Hidalgo 215 Jalisco 215 Matamoros 215 Mexico 215 Michoacan 215 Morelos 215 Nayarit 215 Nayvarit 215 Nuevo Leon 215 Oaxaca 215 Puebla 215 Queretaro 215 Quintana Roo 215 San Luis Potosi 215 Sinaloa 215 Sonora Tabasco 215 215 Tamaulipas 215 Tlaxcala 215 Tlaxkala 215 Veracruz 215 Yucatan 215 Zacateco 215 Zacatecas

## 216-219 Not Used

## 220-228 **CENTRAL AMERICAN** 220 Costa Rican 220 Costa Rica 220 Costarrican 220 Costarricense 220 Costarriquena 220 Costarriqueno 220 Costarriqueno 220 Nicoya 221 Guatemalan 221 Chapin 221 Chapina 221 Guatemala 221 Guatemalteca 221 Guatemalteco 221 Zacapa 222 Honduran 222 **Bay Islands** 222 Honduras 222 Hondurena 222 Hondureno 223 Nicaraguan 223 Managua 223 Nicaragua 223 Nicaraguena 223 Nicaragueno 223 Nicaraguense 224 Panamanian 224 Panama 224 Panamena Panameno 224 225 Salvadoran 225 El Salvador 225 El Salvadorean 225 El Salvadorian 225 Salvador 225 Salvadorean 225 Salvadorena 225 Salvadoreno

| 225     | Salvadorian      |
|---------|------------------|
| 225     | San Salvador     |
|         |                  |
| 226     | Central American |
| 226     | America Central  |
| 226     | Central America  |
| 226     | Centroamericana  |
| 226     | Centroamericano  |
| 227     | Not Used         |
|         |                  |
| 228     | Canal Zone       |
| 228     | Zonian           |
| 229     | Not Used         |
| 22)     | 1101 0300        |
| 230-240 | SOUTH AMERICAN   |
| 250-240 | BOUTH AMERICAN   |
| 230     | Argentinean      |
| 230     | Argentina        |
| 230     | Argentine        |
| 230     | Argentinian      |
| 230     | Argentino        |
|         | C                |
| 231     | Bolivian         |
| 231     | Bolivia          |
| 231     | Boliviana        |
| 231     | Boliviano        |
|         |                  |
| 232     | Chilean          |
| 232     | Arauca           |
| 232     | Arauco           |
| 232     | Chile            |
| 232     | Chilena          |
| 232     | Chileno          |
| 233     | Not Used         |
|         |                  |
| 234     | Colombian        |
| 234     | Antiochio        |
| 234     | Bogota           |
| 234     | Colombia         |
| 234     | Colombiana       |
| 234     | Colombiano       |
| 234     | Medellin         |
| 201     |                  |
| 235     | Ecuadorian       |
| 235     | Ecuador          |
| 200     |                  |

| 235     | Ecuadoran          |
|---------|--------------------|
| 235     | Ecuatoriana        |
| 235     | Ecuatoriano        |
| 235     | Galapagos Islander |
| 235     | Guayaquil          |
| 236     | Paraguayan         |
| 236     | Paraguay           |
| 236     | Paraguaya          |
| 236     | Paraguayana        |
| 236     | Paraguayano        |
| 236     | Paraguayo          |
| 237     | Peruvian           |
| 237     | Peru               |
| 237     | Peruana            |
| 237     | Peruano            |
| 238     | Uruguayan          |
| 238     | Montevideo         |
| 238     | Uruguay            |
| 238     | Uruguaya           |
| 238     | Uruguayo           |
| 239     | Venezuelan         |
| 239     | Caracas            |
| 239     | Venezolana         |
| 239     | Venezolano         |
| 239     | Venezuela          |
| 240     | South American     |
| 240     | America Del Sur    |
| 240     | South America      |
| 240     | Sudamerica         |
| 240     | Sudamericana       |
| 240     | Sudamericano       |
| 241-246 | CARIBBEAN          |
| 241     | Caribbean Hispanio |
| 241     | Caribeno           |
| 241     | Caribena           |
| 242     | Caribbean Indian   |
| 242     | Carib              |

| 242                                                         | Taino                                                                                                                                                  |
|-------------------------------------------------------------|--------------------------------------------------------------------------------------------------------------------------------------------------------|
| 242                                                         | Other Caribbean Indian                                                                                                                                 |
|                                                             |                                                                                                                                                        |
| 243                                                         | Cuban                                                                                                                                                  |
| 243                                                         | Cuba                                                                                                                                                   |
| 243                                                         | Cubana                                                                                                                                                 |
| 243                                                         | Cubano                                                                                                                                                 |
| 243                                                         | Guajira                                                                                                                                                |
| 243                                                         | Guajira                                                                                                                                                |
| 243                                                         | Guajiro                                                                                                                                                |
| 243                                                         | Guantanamo                                                                                                                                             |
|                                                             |                                                                                                                                                        |
| 244                                                         | Dominican                                                                                                                                              |
| 244                                                         | D R                                                                                                                                                    |
| 244                                                         | Dom                                                                                                                                                    |
| 244                                                         | Dominican Republic                                                                                                                                     |
| 244                                                         | Dominicana                                                                                                                                             |
| 244                                                         | Dominicano                                                                                                                                             |
| 244                                                         | DR                                                                                                                                                     |
| 244                                                         | Espanola Island                                                                                                                                        |
| 244                                                         | Hispaniola                                                                                                                                             |
| 244                                                         | Republica Dominicana                                                                                                                                   |
| 244                                                         | Santo Domingo                                                                                                                                          |
| 245                                                         | D 4 . D!                                                                                                                                               |
| <b>245</b> 245                                              | Puerto Rican<br>Boricua                                                                                                                                |
| 243                                                         | Doneua                                                                                                                                                 |
| 245                                                         | Dominguana                                                                                                                                             |
| 245<br>245                                                  | Boringuena                                                                                                                                             |
| 245                                                         | Borinqueno                                                                                                                                             |
| 245<br>245                                                  | Borinqueno<br>Guayama                                                                                                                                  |
| 245<br>245<br>245                                           | Borinqueno<br>Guayama<br>Mayaguez                                                                                                                      |
| 245<br>245<br>245<br>245                                    | Borinqueno<br>Guayama<br>Mayaguez<br>New York Puerto Rican                                                                                             |
| 245<br>245<br>245<br>245<br>245                             | Borinqueno<br>Guayama<br>Mayaguez<br>New York Puerto Rican<br>P R                                                                                      |
| 245<br>245<br>245<br>245<br>245<br>245                      | Borinqueno Guayama Mayaguez New York Puerto Rican P R Puerto Rico                                                                                      |
| 245<br>245<br>245<br>245<br>245<br>245<br>245               | Borinqueno Guayama Mayaguez New York Puerto Rican P R Puerto Rico Puertorriquena                                                                       |
| 245<br>245<br>245<br>245<br>245<br>245                      | Borinqueno Guayama Mayaguez New York Puerto Rican P R Puerto Rico                                                                                      |
| 245<br>245<br>245<br>245<br>245<br>245<br>245               | Borinqueno Guayama Mayaguez New York Puerto Rican P R Puerto Rico Puertorriquena                                                                       |
| 245<br>245<br>245<br>245<br>245<br>245<br>245<br>245<br>245 | Borinqueno Guayama Mayaguez New York Puerto Rican P R Puerto Rico Puertorriquena Puertorriqueno                                                        |
| 245 245 245 245 245 245 245 245 245 245                     | Borinqueno Guayama Mayaguez New York Puerto Rican P R Puerto Rico Puertorriquena Puertorriqueno  Not Used  EUROPEAN (SPANIARD)                         |
| 245 245 245 245 245 245 245 245 245 245                     | Borinqueno Guayama Mayaguez New York Puerto Rican P R Puerto Rico Puertorriquena Puertorriqueno  Not Used  EUROPEAN (SPANIARD)  Spaniard               |
| 245 245 245 245 245 245 245 245 245 245                     | Borinqueno Guayama Mayaguez New York Puerto Rican P R Puerto Rico Puertorriquena Puertorriqueno  Not Used  EUROPEAN (SPANIARD)  Spaniard Espana        |
| 245 245 245 245 245 245 245 245 245 245                     | Borinqueno Guayama Mayaguez New York Puerto Rican P R Puerto Rico Puertorriquena Puertorriqueno  Not Used  EUROPEAN (SPANIARD)  Spaniard Espana Espano |
| 245 245 245 245 245 245 245 245 245 245                     | Borinqueno Guayama Mayaguez New York Puerto Rican P R Puerto Rico Puertorriquena Puertorriqueno  Not Used  EUROPEAN (SPANIARD)  Spaniard Espana        |

| 247                                                                | Iberan                                                                                                                                                   |
|--------------------------------------------------------------------|----------------------------------------------------------------------------------------------------------------------------------------------------------|
| 247                                                                | Iberian                                                                                                                                                  |
| 247                                                                | Ibero                                                                                                                                                    |
| 247                                                                | Navarra                                                                                                                                                  |
| 247                                                                | 1 100 / 002100                                                                                                                                           |
| 247                                                                | Spain                                                                                                                                                    |
| 248                                                                | Andalusian                                                                                                                                               |
| 248                                                                | Malaga                                                                                                                                                   |
|                                                                    |                                                                                                                                                          |
| 249                                                                | Asturian                                                                                                                                                 |
| 250                                                                | Castillian                                                                                                                                               |
| 250                                                                | Castellana                                                                                                                                               |
| 250                                                                | Castellano                                                                                                                                               |
| 250                                                                | Castile                                                                                                                                                  |
| 250                                                                | Castilian                                                                                                                                                |
| 230                                                                | Custinan                                                                                                                                                 |
| 251                                                                | Catalan                                                                                                                                                  |
| 251                                                                | Catalana                                                                                                                                                 |
| 251                                                                | Catalonia                                                                                                                                                |
| 251                                                                | Catalonian                                                                                                                                               |
| 231                                                                | Catalollian                                                                                                                                              |
|                                                                    |                                                                                                                                                          |
| 252                                                                | <b>Balearic Islander</b>                                                                                                                                 |
| <b>252</b> 252                                                     | Balearic Islander<br>Majorca                                                                                                                             |
|                                                                    |                                                                                                                                                          |
| 252                                                                | Majorca                                                                                                                                                  |
| 252<br>252                                                         | Majorca<br>Majorcan                                                                                                                                      |
| 252<br>252<br>252<br>252                                           | Majorca<br>Majorcan<br>Mallorca<br>Mallorcan                                                                                                             |
| 252<br>252<br>252<br>252<br>252<br>252                             | Majorca<br>Majorcan<br>Mallorca<br>Mallorquin                                                                                                            |
| 252<br>252<br>252<br>252<br>252<br>252<br>252                      | Majorca<br>Majorcan<br>Mallorca<br>Mallorquin<br>Mallorquina                                                                                             |
| 252<br>252<br>252<br>252<br>252<br>252                             | Majorca<br>Majorcan<br>Mallorca<br>Mallorquin                                                                                                            |
| 252<br>252<br>252<br>252<br>252<br>252<br>252                      | Majorca<br>Majorcan<br>Mallorca<br>Mallorquin<br>Mallorquina                                                                                             |
| 252<br>252<br>252<br>252<br>252<br>252<br>252<br>252               | Majorca Majorcan Mallorca Mallorcan Mallorquin Mallorquina Minorcan                                                                                      |
| 252<br>252<br>252<br>252<br>252<br>252<br>252<br>252<br>253        | Majorca Majorcan Mallorca Mallorcan Mallorquin Mallorquina Minorcan                                                                                      |
| 252<br>252<br>252<br>252<br>252<br>252<br>252<br>252<br>253        | Majorca Majorcan Mallorca Mallorcan Mallorquin Mallorquina Minorcan  Gallego Galicia                                                                     |
| 252<br>252<br>252<br>252<br>252<br>252<br>252<br>252<br>253<br>253 | Majorca Majorcan Mallorcan Mallorquin Mallorquina Minorcan  Gallego Galicia Galician Gallega                                                             |
| 252<br>252<br>252<br>252<br>252<br>252<br>252<br>253<br>253<br>253 | Majorca Majorcan Mallorca Mallorcan Mallorquin Mallorquina Minorcan  Gallego Galicia Galician Gallega                                                    |
| 252<br>252<br>252<br>252<br>252<br>252<br>252<br>252<br>253<br>253 | Majorca Majorcan Mallorca Mallorcan Mallorquin Mallorquina Minorcan  Gallego Galicia Galician Gallega  VALENCIAN Valenciana                              |
| 252<br>252<br>252<br>252<br>252<br>252<br>252<br>253<br>253<br>253 | Majorca Majorcan Mallorca Mallorcan Mallorquin Mallorquina Minorcan  Gallego Galicia Galician Gallega                                                    |
| 252<br>252<br>252<br>252<br>252<br>252<br>252<br>252<br>253<br>253 | Majorca Majorcan Mallorca Mallorcan Mallorquin Mallorquina Minorcan  Gallego Galicia Galician Gallega  VALENCIAN Valenciana                              |
| 252<br>252<br>252<br>252<br>252<br>252<br>252<br>252               | Majorca Majorcan Mallorcan Mallorcan Mallorquin Mallorquina Minorcan  Gallego Galicia Galician Gallega  VALENCIAN Valenciana Valenciano  Canarian        |
| 252<br>252<br>252<br>252<br>252<br>252<br>252<br>253<br>253        | Majorca Majorcan Mallorca Mallorcan Mallorquin Mallorquina Minorcan  Gallego Galicia Galician Gallega  VALENCIAN Valenciana Valenciano  Canarian Canaria |
| 252<br>252<br>252<br>252<br>252<br>252<br>252<br>252               | Majorca Majorcan Mallorcan Mallorcan Mallorquin Mallorquina Minorcan  Gallego Galicia Galician Gallega  VALENCIAN Valenciana Valenciano  Canarian        |

| 256                                                                    | SPANISH BASQUE                                                                                                                                              |
|------------------------------------------------------------------------|-------------------------------------------------------------------------------------------------------------------------------------------------------------|
| 256                                                                    | Basque Spanish                                                                                                                                              |
| 256                                                                    | Vasca                                                                                                                                                       |
| 256                                                                    | Vasco                                                                                                                                                       |
| 230                                                                    | Vasco                                                                                                                                                       |
| 257-259                                                                | Not Used                                                                                                                                                    |
| 260-261                                                                | AFRO DESCENDENT                                                                                                                                             |
| 260                                                                    | Afro Latino                                                                                                                                                 |
| 260                                                                    | African Latina                                                                                                                                              |
| 260                                                                    | African Latino                                                                                                                                              |
| 260                                                                    | Africano Latino                                                                                                                                             |
| 260                                                                    | Afrolatino                                                                                                                                                  |
| 260                                                                    | Latina Africana                                                                                                                                             |
| 260                                                                    | Latinegra                                                                                                                                                   |
| 260                                                                    | Latinegro                                                                                                                                                   |
| 260                                                                    | Latino Africano                                                                                                                                             |
|                                                                        |                                                                                                                                                             |
| 261                                                                    | Garifuna                                                                                                                                                    |
| 261                                                                    | Garifunas                                                                                                                                                   |
|                                                                        |                                                                                                                                                             |
| 262-269                                                                | N. 4 Tl J                                                                                                                                                   |
| 202-209                                                                | Not Used                                                                                                                                                    |
| 270-284                                                                | OTHER SPANISH/HISPANIC                                                                                                                                      |
|                                                                        |                                                                                                                                                             |
| 270-284                                                                | OTHER SPANISH/HISPANIC                                                                                                                                      |
| 270-284<br>270                                                         | OTHER SPANISH/HISPANIC  Latin American                                                                                                                      |
| <b>270-284 270</b> 270                                                 | OTHER SPANISH/HISPANIC  Latin American America Latina                                                                                                       |
| 270-284  270 270 270                                                   | OTHER SPANISH/HISPANIC  Latin American America Latina Latinoamericana                                                                                       |
| 270-284  270 270 270                                                   | OTHER SPANISH/HISPANIC  Latin American America Latina Latinoamericana                                                                                       |
| 270-284  270 270 270 270 270                                           | OTHER SPANISH/HISPANIC  Latin American America Latina Latinoamericana Latinoamericano                                                                       |
| 270-284  270 270 270 270 270 271                                       | OTHER SPANISH/HISPANIC  Latin American America Latina Latinoamericana Latinoamericano  Latin                                                                |
| 270-284  270 270 270 270 270 271 272                                   | OTHER SPANISH/HISPANIC  Latin American America Latina Latinoamericana Latinoamericano  Latin  Latino                                                        |
| 270-284  270 270 270 270 270 271 272                                   | OTHER SPANISH/HISPANIC  Latin American America Latina Latinoamericana Latinoamericano  Latin  Latino                                                        |
| 270-284  270 270 270 270 270 271  272 272                              | OTHER SPANISH/HISPANIC  Latin American America Latina Latinoamericana Latinoamericano  Latin  Latino Latino Latina                                          |
| 270-284  270 270 270 270 270 271  272 272 273                          | OTHER SPANISH/HISPANIC  Latin American America Latina Latinoamericana Latinoamericano  Latin  Latino Latino Latina  Hispanic                                |
| 270-284  270 270 270 270 270 271  272 272 273 273                      | OTHER SPANISH/HISPANIC  Latin American America Latina Latinoamericana Latinoamericano  Latin  Latino Latina  Hispanic Ispano                                |
| 270-284  270 270 270 270 270 271  272 272  273 273 273                 | OTHER SPANISH/HISPANIC  Latin American America Latina Latinoamericana Latinoamericano  Latin  Latin  Hispanic Ispano Espanic                                |
| 270-284  270 270 270 270 270 271  272 272  273 273 273 273             | OTHER SPANISH/HISPANIC  Latin American America Latina Latinoamericana Latinoamericano  Latin  Latino Latina  Hispanic Ispano Espanic Hispana                |
| 270-284  270 270 270 270 270 271  272 272  273 273 273 273 273 273     | OTHER SPANISH/HISPANIC  Latin American America Latina Latinoamericana Latinoamericano  Latin  Latin  Hispanic Ispano Espanic Hispana Hispano                |
| 270-284  270 270 270 270 270 271  272 272  273 273 273 273 273 273     | OTHER SPANISH/HISPANIC  Latin American America Latina Latinoamericana Latinoamericano  Latin  Latin  Hispanic Ispano Espanic Hispana Hispano                |
| 270-284  270 270 270 270 270 271  272 272  273 273 273 273 273 273 273 | OTHER SPANISH/HISPANIC  Latin American America Latina Latinoamericana Latinoamericano  Latin  Latino Latina  Hispanic Ispano Espanic Hispana Hispano Spanic |

274 Span 274 Spano

Californio 275

276 Tejano 276 Tejana

Nuevo Mexicano 277 277 Nueva Mexicana

278 **Spanish American** 

279-280 **Not Used** 

281 Mestizo 281 Mestiza

Other Hispanic, Not Elsewhere Classified 282-284

282 Other Hispanic 282 Antioquiano 282 Cholo 282 Criolla 282 Criollo 282 Islena

Isleno

Jabao

283

282

284 Trigueno

285 **Hispanic Afro-Latino (Edit-generated)** 

286-299 **Not Used** 

<u>300-399</u> **BLACK OR AFRICAN AMERICAN** 

**300** Black or African American (Checkbox)

301 African American (Detailed Checkbox)

302 **Ethiopian (Detailed Checkbox)** 

303 **Haitian (Detailed Checkbox)**  304 Jamaican (Detailed Checkbox) 305 Nigerian (Detailed Checkbox) 306 Somali (Detailed Checkbox) 307 **Black Afro-Latino (Edit-generated)** 308-310 Not Used 311-319 **MAJOR U.S. TERMS** 311 **African American** 312 **Afro-American** 312 Afro 313 **Black** 314 Negro 315 Nigritian 315 Nigician Nigiritia 315 Nigritic 315 316 Black ethnic group, not elsewhere classified 316 Colored Fulasha (Black Jews) 316 Geechee 316 316 Gullah 316 Rasta 316 Rastafarian Bilalian 316 317-319 **Not Used** 320-379 NATIONALITIES/REGIONAL TERMS - SUB-SAHARAN AFRICA 320 African 320 Africa 320 East African 320 Eastern African 320 East Africa West African 320

| 320 | West Africa                                                    |
|-----|----------------------------------------------------------------|
| 320 | Western African                                                |
| 320 | Western Amean                                                  |
| 321 | Angolan                                                        |
| 321 | Angola                                                         |
| 321 | Cabinda                                                        |
|     |                                                                |
| 322 | Motswana (Botswana)                                            |
| 322 | Batswana                                                       |
| 322 | Bechuana                                                       |
| 322 | Bechuanaland                                                   |
| 322 | Botswanaland                                                   |
| 322 | Tswana                                                         |
| 322 | Tswanna                                                        |
| 322 | Setswana                                                       |
| 322 | Botswana                                                       |
|     |                                                                |
| 323 | Beninese (formerly Dahomey)                                    |
| 323 | Beninois                                                       |
| 323 | Benin                                                          |
| 323 | Dahoman                                                        |
| 323 | Dahomean                                                       |
| 323 | Dahomeyan                                                      |
| 323 | Fon                                                            |
|     |                                                                |
| 324 | Burkinabe (Burkina Faso; formerly the Republic of Upper Volta) |
| 324 | Burkina                                                        |
| 324 | Burkina Faso                                                   |
| 324 | Burkinabe                                                      |
| 324 | Mossi                                                          |
| 324 | Upper Volta                                                    |
| 324 | Volta                                                          |
| 225 | D. P.                                                          |
| 325 | Burundian                                                      |
| 325 | Burundi                                                        |
| 325 | Urundi                                                         |
| 326 | Central African (Central African Republic)                     |
| 326 | Ubangi Shari                                                   |
| 326 | Central African Republic                                       |
|     | 1                                                              |
| 327 | Chadian                                                        |
| 327 | Chad                                                           |
| 327 | Sara                                                           |

| 328 | Congolese (Democratic Republic of the Congo [formerly Zaire]) |
|-----|---------------------------------------------------------------|
| 328 | Belgian Congo                                                 |
| 328 | Middle Congo                                                  |
| 328 | Congolese                                                     |
| 328 | Congo                                                         |
| 328 | Kinshasa                                                      |
| 328 | Zaire                                                         |
| 328 | DR Congo                                                      |
| 328 | DRC                                                           |
| 328 | DROC                                                          |
| 328 | East Congo                                                    |
| 329 | Ivoirian                                                      |
| 329 | Ivorian                                                       |
| 329 | Cote d'Ivorien (Ivory Coast)                                  |
| 329 | Ivory Coast                                                   |
| 330 | Equatorial Guinean                                            |
| 330 | Annobon Islander                                              |
| 330 | Bioko Islander                                                |
| 330 | Corsico Islander                                              |
| 330 | Elobeis Islander                                              |
| 330 | Fernando Po Islander                                          |
| 330 | Rio Muni                                                      |
| 331 | Eritrean                                                      |
| 331 | Eritrea                                                       |
| 332 | Ethiopian                                                     |
| 332 | Abyssinia                                                     |
| 332 | Abyssinian                                                    |
| 332 | Amhara                                                        |
| 332 | Amharic                                                       |
| 332 | Ethiopia                                                      |
| 332 | Habesma                                                       |
| 332 | Oromo                                                         |
| 333 | Gabonese                                                      |
| 333 | Gabon                                                         |
| 333 | Gaboon                                                        |
| 333 | Gabun                                                         |
| 334 | Gambian                                                       |
| 334 | Gambia                                                        |
| 334 | Jola                                                          |

| 335 | Ghanaian                   |
|-----|----------------------------|
| 335 | Akan                       |
| 335 | Ashanti                    |
| 335 | Fanti                      |
| 335 | Ghana                      |
| 335 | Ghanese                    |
| 335 | Gold Coast                 |
| 335 | Twi                        |
|     |                            |
| 336 | Guinean                    |
| 336 | Guinea                     |
|     |                            |
| 337 | Bisseau-Guinean            |
| 337 | Guinea Bissau              |
| 337 | Guinea-Bissaun             |
| 337 | Guinean Criolo             |
| 337 | Upper Guinean Crioulo      |
| 337 | Papel                      |
|     |                            |
| 338 | Kenyan                     |
| 338 | Kenya                      |
| 338 | Kikuyu                     |
| 338 | Kisii                      |
| 338 | Masai                      |
| 339 | Liberian                   |
| 339 |                            |
| 339 | Kpelle<br>Americo-Liberian |
| 339 | Liberia                    |
| 339 | Liberia                    |
| 340 | Malagasy                   |
| 340 | Madagasy                   |
| 340 | Madagascan                 |
| 340 | Madagascar                 |
|     | 8                          |
| 341 | Malawian                   |
| 341 | Malawi                     |
|     |                            |
| 342 | Malian                     |
| 342 | Mali                       |
|     |                            |
| 343 | Mozambican                 |
| 343 | Mozambique                 |
|     |                            |
| 344 | Namibian                   |

## 345 Nigerien (Niger) 345 Niger Nigerian (Nigeria) 346 346 Edo 346 Anang 346 Annang 346 Bini 346 Birom 346 Bwatiye 346 Efik 346 Esan 346 Etsako 346 Gira 346 Haoussa 346 Hausa 346 Holma 346 Hona 346 Ibibio 346 Itsekiri 346 Poll 346 Kona 346 Lama 346 Nigeria 346 Nupe 346 Pai 346 Ron Tiv 346 346 Tur 346 Urhobo 347 Yoruba 348 Igbo 348 Ibo 349 Rwandan 349 Rwanda Senegalese 350 350 Dakar 350 Senegal 350 Diola 350 Ouolof 350 Wolof

Serer

Serere

350

| 351 | Sierra Leonean           |
|-----|--------------------------|
| 351 | Sierra Leone             |
| 351 | Krio                     |
| 351 | Temme                    |
| 351 | Temne                    |
| 351 | Saro                     |
|     |                          |
| 352 | Somali                   |
| 352 | Somalian                 |
| 352 | Somali Republic          |
| 352 | Somalia                  |
|     |                          |
| 353 | South African            |
| 353 | Natalian                 |
| 353 | Natal                    |
| 353 | North Sotho              |
| 353 | Orange Free State        |
| 353 | Pretoria                 |
| 353 | Republic of South Africa |
| 353 | Transkei                 |
| 353 | Transvaal                |
| 353 | Union of South Africa    |
| 353 | Xhosa                    |
| 353 | South Africa             |
| 353 | Zulu                     |
|     |                          |
| 354 | South Sudanese           |
| 354 | South Sudan              |
| 354 | Dinka                    |
| 354 | Nuer                     |
|     |                          |
| 355 | Swazi                    |
| 355 | Swaziland                |
|     |                          |
| 356 | Togolese                 |
| 356 | Togoland                 |
| 356 | Togolander               |
|     |                          |
| 357 | Ugandan                  |
| 357 | Acholi                   |
| 357 | Baganda                  |
| 357 | Lugbara                  |
| 357 | Uganda                   |
|     |                          |

| 358     | Tanzanian                                                  |
|---------|------------------------------------------------------------|
| 358     | Tanganyika                                                 |
| 358     | Tanganyikan                                                |
| 358     | Zanzibar Islander                                          |
| 358     | Tanzania                                                   |
| 330     | Tunzana                                                    |
| 359     | Zambian                                                    |
| 359     | Zambia                                                     |
| 359     | Bemba                                                      |
|         |                                                            |
| 360     | Zimbabwean                                                 |
| 360     | Shona                                                      |
| 360     | Rhodesia                                                   |
| 360     | Rhodesian                                                  |
| 360     | Southern Rhodesian                                         |
| 360     | Zimbabwe                                                   |
|         |                                                            |
| 361-362 | Other Sub-Saharan African (Generic/Multiple Country Terms) |
| 361     | Bambara                                                    |
| 361     | Bantu                                                      |
| 361     | Bassa                                                      |
| 361     | Burji                                                      |
| 361     | Cushite                                                    |
| 361     | Ewe                                                        |
| 361     | Fang                                                       |
| 361     | Hutu                                                       |
| 361     | Kushite                                                    |
| 361     | Lala                                                       |
| 361     | Mada                                                       |
| 361     | Mande                                                      |
| 361     | Manjack                                                    |
| 361     | Malinke                                                    |
| 361     | Mandinga                                                   |
| 361     | Mandingo                                                   |
| 361     | Mandinka                                                   |
| 361     | Ndebele                                                    |
| 361     | Ngoni                                                      |
| 361     | Nilotic                                                    |
| 361     | Nubian                                                     |
| 361     | Sesotho                                                    |
| 361     | Sotho                                                      |
| 361     | Watusi                                                     |
| 361     | Congolese (Republic of Congo)                              |
| 361     | Congo Brazzaville                                          |
| 361     | Mosotho (Lesotho)                                          |
|         |                                                            |

| 361            | Basotho                                      |
|----------------|----------------------------------------------|
| 361            | Basuto                                       |
| 361            | Basutoland                                   |
| 361            | Lesothoan                                    |
| 361            | Lesotho                                      |
| 361            | Djiboutian                                   |
| 361            | Afars and Issas                              |
| 361            | Jibuti                                       |
| 361            | Djibouti                                     |
| 361            | Seychelloi                                   |
| 361            | Seychelles                                   |
| 361            | Sao Tomean                                   |
| 361            | Sao Tome                                     |
| 362            | Fulani                                       |
| 362            | Fula                                         |
| 362            | Fulbe                                        |
| 362            | Peuhl                                        |
| 362            | Peul                                         |
| 362            | Pulaar                                       |
| 362            | Pulani                                       |
|                |                                              |
| 363            | Cameroonian                                  |
| 363            | Bamileke                                     |
| 363            | Cameroon                                     |
| 363            | Cameroun                                     |
| 363            | Fako                                         |
| 363            | Cameroon Highlanders                         |
|                |                                              |
| 364-379        | Not Used                                     |
|                |                                              |
| <u>380-396</u> | NATIONALITIES/REGIONAL TERMS - THE CARIBBEAN |
|                |                                              |
| 380            | Antiguan and Barbudan                        |
| 380            | Antigua                                      |
| 380            | Barbuda                                      |
|                |                                              |
| 381            | Bahamian                                     |
| 381            | Eleutheran                                   |
| 381            | Nassau                                       |
| 381            | Bahamas                                      |
|                |                                              |
| 382            | Barbadian                                    |
| 382            | Barbados                                     |
| 202            | D ' ( 11 ' 1 C D 1 1' )                      |

Bajan (collequial for Barbadian)

| 383 | Dominica Islander          |
|-----|----------------------------|
| 383 | Dominica                   |
|     |                            |
| 384 | Grenadian                  |
| 384 | Grenada                    |
| 384 | Grenada Islander           |
| 301 | Grenada Islander           |
| 385 | Haitian                    |
| 385 | Haiti                      |
| 303 |                            |
| 386 | Jamaican                   |
| 386 | Jamaica                    |
| 500 | b unitare u                |
| 387 | Kittian and Nevisian       |
| 387 | Kittian                    |
| 387 | Nevisian                   |
|     | 1 (0 ) 151011              |
| 388 | St. Lucian                 |
| 388 | St. Lucia                  |
| 388 | St. Lucian Islander        |
|     |                            |
| 389 | Trinidadian and Tobagonian |
| 389 | Tobago                     |
| 389 | Trinidad                   |
| 389 | Trinidadian                |
| 389 | Trinidano                  |
| 389 | Tobagonian                 |
|     |                            |
| 390 | Vincent-Grenadine Islander |
| 390 | Vincentian                 |
|     |                            |
| 391 | Virgin Islander            |
| 391 | U.S. Virgin Islander       |
| 391 | St. John Islander          |
| 392 | St. Thomas Islander        |
| 393 | St. Croix Islander         |
| 393 | Crucian                    |
| 393 | Cruzan                     |
| 394 | British Virgin Islander    |
| 394 | British VI                 |
| 571 | DIMUII 11                  |
| 395 | West Indian (West Indies)  |
| 395 | Dutch West Indian          |
| 395 | British West Indian        |
| 395 | French West Indian         |
| 575 | 11011011 (1000 Indian      |

396 Other Caribbean 396 Lesser Antilles 396 Martinique 396 Martinican 396 Montserratian 396 Montserrat Islander 396 Curacaoan 396 Curacao 396 Turks and Caicos Islander 396 **Grand Turk** 396 **Turks and Caicos** 396 Anguillan 396 Anguilla 397-399 **Not Used** 400-499 **ASIAN** 400 Asian (Checkbox) 401 **Chinese (Detailed Checkbox)** 402 Filipino (Detailed Checkbox) 403 Asian Indian (Detailed Checkbox) 404 **Vietnamese (Detailed Checkbox)** 405 **Korean (Detailed Checkbox)** 406 Japanese (Detailed Checkbox) 407 Other Asian (Detailed Checkbox) 408 Asian 409 **Not Used** 410-415 **CENTRAL ASIAN** 410 **Central Asian** 411 Kazakh

**Kyrgyz** 

Tajik 413 414 Turkmen 415 Uzbek 415 Karakalpak 416-425, 468-469 **EAST ASIAN** 469 **East Asian** 416 Chinese 416 Cantonese Fuzhou 416 417 Hakka Hunan 417 Mandarin 417 417 Shanghai 417 Teochew 417 Uyghur 418 Han 419 Hong Kong 420 Macanese 420 Macau 468 **Hmong** 421 Japanese 421 Iwo Jiman 422 Okinawan 423 Korean Mongolian 424 425 Taiwanese **SOUTH ASIAN** 426-436 426 **South Asian** 427 Afghan 427 Hazara

| 420                                                             | Asian Indian                                                                                                                         |
|-----------------------------------------------------------------|--------------------------------------------------------------------------------------------------------------------------------------|
| 428                                                             |                                                                                                                                      |
| 428                                                             | Bihari<br>East Indian                                                                                                                |
| 428                                                             |                                                                                                                                      |
| 428                                                             | Goan                                                                                                                                 |
| 428                                                             | Gujarati                                                                                                                             |
| 428                                                             | Hindi                                                                                                                                |
| 428                                                             | Hindustani                                                                                                                           |
| 428                                                             | Ravidassia                                                                                                                           |
| 428                                                             | Singh                                                                                                                                |
| 428                                                             | Telugu                                                                                                                               |
| 429                                                             | Bangladeshi                                                                                                                          |
| 430                                                             | Bengali                                                                                                                              |
| 430                                                             | Kashmiri                                                                                                                             |
| 430                                                             | Punjabi                                                                                                                              |
|                                                                 |                                                                                                                                      |
| 431                                                             | Bhutanese                                                                                                                            |
| 432                                                             | Maldivian                                                                                                                            |
| 433                                                             | Nepalese                                                                                                                             |
|                                                                 |                                                                                                                                      |
| 434                                                             | Pakistani                                                                                                                            |
| 434<br>435                                                      | Pakistani<br>Sindhi                                                                                                                  |
|                                                                 |                                                                                                                                      |
| 435                                                             | Sindhi                                                                                                                               |
| 435<br>436                                                      | Sindhi<br>Sri Lankan                                                                                                                 |
| <b>435 436</b> 436                                              | Sindhi Sri Lankan Ceylonese                                                                                                          |
| <b>435 436</b> 436 436                                          | Sindhi Sri Lankan Ceylonese Sinhalese                                                                                                |
| <b>435 436</b> 436 436 436                                      | Sindhi  Sri Lankan Ceylonese Sinhalese Tamil                                                                                         |
| <b>435 436</b> 436 436 436 436 <b>437-449</b>                   | Sindhi  Sri Lankan Ceylonese Sinhalese Tamil  SOUTHEAST ASIAN                                                                        |
| <b>435 436</b> 436 436 436 437 <b>437</b> -449                  | Sindhi  Sri Lankan Ceylonese Sinhalese Tamil  SOUTHEAST ASIAN  Southeast Asian                                                       |
| 435<br>436<br>436<br>436<br>436<br>437-449<br>437               | Sindhi  Sri Lankan Ceylonese Sinhalese Tamil  SOUTHEAST ASIAN  Southeast Asian  Bruneian East Timorese                               |
| <b>435 436</b> 436 436 436 436 <b>437-449 437 438</b> 438       | Sindhi  Sri Lankan Ceylonese Sinhalese Tamil  SOUTHEAST ASIAN  Southeast Asian  Bruneian                                             |
| 435 436 436 436 436 437 437 438 438                             | Sindhi  Sri Lankan Ceylonese Sinhalese Tamil  SOUTHEAST ASIAN  Southeast Asian  Bruneian East Timorese  Burmese                      |
| 435 436 436 436 436 437 437 438 438 439 439                     | Sindhi  Sri Lankan Ceylonese Sinhalese Tamil  SOUTHEAST ASIAN  Southeast Asian  Bruneian East Timorese  Burmese Arakanese            |
| 435  436  436  436  436  437  437  438  438  439  439  439      | Sindhi  Sri Lankan Ceylonese Sinhalese Tamil  SOUTHEAST ASIAN  Southeast Asian  Bruneian East Timorese  Burmese Arakanese Chin Karen |
| 435  436  436  436  436  437  437  438  438  439  439  439  439 | Sindhi  Sri Lankan Ceylonese Sinhalese Tamil  SOUTHEAST ASIAN  Southeast Asian  Bruneian East Timorese  Burmese Arakanese Chin       |

| 452            | Bukharian     |
|----------------|---------------|
| 451            | Asiatic       |
| 450            | Other Asian   |
| <u>450-467</u> | OTHER ASIAN   |
| 449            | Montagnard    |
| 448            | Saigon        |
| 448            | Khmer Krom    |
| 448            | Jarai         |
| 448            | Champa        |
| 448            | Vietnamese    |
| 447            | Thai          |
| 446            | Singaporean   |
| 445            | Iu Mien       |
| 445            | Mien          |
| 444            | Malaysian     |
| 443            | Lao           |
| 443            | Khmu          |
| 443            | Laotian       |
| 442            | Javanese      |
| 442            | Balinese      |
| 442            | Indonesian    |
|                | J             |
| 441            | Visayan       |
| 441            | Tagalog       |
| 441            | Ilocano       |
| 441            | Filipino      |
| 440            | Bunong        |
| 440            | Cambodian     |
| 439            | Zomi          |
| 439            | Sizang        |
| 439            | Shan          |
| 439            | Rakhine State |
|                |               |

| 453                  | Buryat                                      |
|----------------------|---------------------------------------------|
| 454                  | Cham                                        |
| 455                  | Indo-Chinese                                |
| 456                  | Kalmyk                                      |
| 457                  | Khmer                                       |
| 458                  | Kuki                                        |
| 459                  | Lahu                                        |
| 460                  | Malay                                       |
| 461                  | Mizo                                        |
| 462                  | Pamiri                                      |
| 463                  | Pashtun                                     |
| 464                  | Sikh                                        |
| 465                  | Tai Dam                                     |
| 466                  | Tibetan                                     |
| 467                  | Urdu                                        |
| (468)                | (see Hmong under East Asian)                |
| (469)                | (see East Asian under East Asian)           |
| 470-499              | Not Used                                    |
| 500-599, A01-<br>Z99 | AMERICAN INDIAN OR ALASKA NATIVE            |
| 500                  | American Indian or Alaska Native (Checkbox) |
| 501                  | American Indian (Detailed Checkbox)         |
| 502                  | Alaska Native (Detailed Checkbox)           |

## 504-599 **Not Used** A01-M43, T01-**AMERICAN INDIAN TRIBES** Abenaki (A01-A04) Abenaki Nation of Missisquoi A01 Koasek (Cowasuck) Traditional Band of the Sovereign Abenaki Nation A02 Algonquian (A05-A08) Algonquian A05 **Apache (A09-A23)** Apache A09 Fort Sill Apache (Chiricahua) A11 Jicarilla Apache Nation A12 Lipan Apache A13 Mescalero Apache Tribe of the Mescalero Reservation, New Mexico A14 Apache Tribe of Oklahoma A15 Tonto Apache Tribe of Arizona A16 San Carlos Apache Tribe of the San Carlos Reservation A17 White Mountain Apache Tribe of the Fort Apache Reservation, Arizona A18 Arapaho (A24-A33) Arapaho A24 Northern Arapaho A25 Southern Arapaho A26 Arapaho Tribe of the Wind River Reservation, Wyoming A27 Assiniboine (A34-A37) Assiniboine A34 Assiniboine Sioux (A38-A44) Assiniboine Sioux A38 Fort Peck Assiniboine and Sioux Tribes of the Fort Peck Indian Reservation A39 Fort Peck Assiniboine A40 Fort Peck Sioux A41 Blackfeet (A45-A50) Blackfeet Tribe of the Blackfeet Indian Reservation of Montana

**Central or South American Indian (Detailed Checkbox)** 

503

A45

| A 5 1 | Brotherton (A51-A52) Brotherton                            |
|-------|------------------------------------------------------------|
| A51   | Distriction                                                |
|       | Burt Lake (A53-A55)                                        |
| A53   | Burt Lake Chippewa                                         |
| A54   | Burt Lake Band of Ottawa and Chippewa Indians              |
| A55   | Burt Lake Ottawa                                           |
| 1133  |                                                            |
|       | Caddo (A56-A60)                                            |
| A56   | Caddo                                                      |
| A57   | Caddo Nation of Oklahoma                                   |
| A58   | Caddo Adais Indians                                        |
|       |                                                            |
|       | Cahuilla (A61-A74)                                         |
| A61   | Agua Caliente Band of Cahuilla Indians                     |
| A62   | Augustine Band of Cahuilla Indians                         |
| A63   | Cabazon Band of Mission Indians                            |
| A64   | Cahuilla                                                   |
| A65   | Los Coyotes Band of Cahuilla and Cupeno Indians            |
| A66   | Morongo Band of Cahuilla Mission Indians                   |
| A67   | Santa Rosa Band of Cahuilla Indians                        |
| A68   | Torres-Martinez Desert Cahuilla Indians                    |
| A69   | Ramona Band or Village of Cahuilla                         |
|       |                                                            |
|       | California Tribes (A75-B03)                                |
| A75   | Cahto Indian Tribe of the Laytonville Rancheria            |
| A76   | Chimariko                                                  |
| A79   | Kawaiisu                                                   |
| A80   | Kern River Paiute Council                                  |
| A81   | Mattole                                                    |
| A82   | Red Wood                                                   |
| A83   | Santa Rosa Indian Community                                |
| A84   | Takelma                                                    |
| A85   | Wappo                                                      |
| A86   | Yana                                                       |
| A87   | Yuki                                                       |
| A88   | Bear River Band of Rohnerville Rancheria                   |
| A89   | California Valley Miwok Tribe                              |
| A90   | Redding Rancheria, California                              |
| A92   | Cher-Ae Heights Indian Community of the Trinidad Rancheria |
|       | Catawha (R04 R06)                                          |
| D04   | Catawba (B04-B06) Catawba Indian Nation                    |
| B04   | Catawda Iliufali Natioli                                   |

| Chehalis (B11-B13)  B11 Confederated Tribes of the Chehalis Reservation, Washington  Chemakuan (B14-B18)  B14 Chemakuan  B15 Hoh Indian Tribe of the Hoh Reservation, Washington  Chemchuevi (B19-B20)  Chemchuevi (B19-B20)  Chemchuevi (B19-B20)  Cherokee (B21-B39)  Cherokee (B21-B39)  Cherokee (B21-B39)  Cherokee Tribe of Northeast Alabama  B23 Cherokee Alabama  Cherokee Tribe of Northeast Alabama  B24 Cher-O-Creek Intratribal Indians  B25 Eastern Band of Cherokees  B26 Echota Cherokee Tribe of Alabama  B27 Georgia Eastern Cherokee  B28 Northern Cherokee Nation of Missouri and Arkansas  B29 Tuscola  B30 United Keetoowah Band of Cherokee  B31 Cherokee Nation of Oklahoma (Western Cherokee)  B32 Southeastern Cherokee Council  B33 Sac River Band of the Chickamauga-Cherokee  White River Band of the Chickamauga-Cherokee  B34 White River Band of the Chickamauga-Cherokee  B35 Four Winds Cherokee  B36 Cherokee of Georgia  Piedmont American Indian Association-Lower Eastern Cherokee Nation SC (PAIA)  B37  B38 United Cherokee Ani-Yun-Wiya Nation  Cheyenne (B40-B45)  Cheyenne  Northern Cheyenne Tribe of the Northern Cheyenne Reservation, Montana  B41  B42 Southern Cheyenne  Cheyenne Arapaho (B46-B48)  Cheyenne And Arapaho Tribes, Oklahoma                                                                                                                                                                                            |     | Cayuse (B07-B10)                                                             |
|----------------------------------------------------------------------------------------------------------------------------------------------------------------------------------------------------------------------------------------------------------------------------------------------------------------------------------------------------------------------------------------------------------------------------------------------------------------------------------------------------------------------------------------------------------------------------------------------------------------------------------------------------------------------------------------------------------------------------------------------------------------------------------------------------------------------------------------------------------------------------------------------------------------------------------------------------------------------------------------------------------------------------------------------------------------------------------------------------------------------------------------------------------------------------------------------------------------------------------------------------------------------------------------------------------------------------------------------------------------------------------------------------------------------------------------------------------------------------------------|-----|------------------------------------------------------------------------------|
| Chemakuan (B14-B18)  Chemakuan (B14-B18)  B14 Chemakuan  B15 Hoh Indian Tribe of the Hoh Reservation, Washington  Chemehuevi (B19-B20)  Chemehuevi (B19-B20)  Chemehuevi Indian Tribe  Cherokee (B21-B39)  B21 Cherokee Alabama  Cherokee Alabama  Cherokee Alabama  Cherokee Alabama  Cherokee Intriatribal Indians  B24 Cher-O-Creek Intratribal Indians  B25 Eastern Band of Cherokees  B26 Echota Cherokee Tribe of Alabama  B27 Georgia Eastern Cherokee  B28 Northern Cherokee Nation of Missouri and Arkansas  B29 Tuscola  B30 United Keetoowah Band of Cherokee  B31 Cherokee Nation of Oklahoma (Western Cherokee)  B32 Southeastern Cherokee Council  B33 Sac River Band of the Chickamauga-Cherokee  B34 White River Band of the Chickamauga-Cherokee  B35 Four Winds Cherokee  B36 Cherokee of Georgia  Piedmont American Indian Association-Lower Eastern Cherokee Nation SC (PAIA)  B37  B38 United Cherokee Ani-Yun-Wiya Nation  Cherokee Bear Clan of South Carolina  Cheyenne  Northern Cheyenne  Northern Cheyenne  Northern Cheyenne  Northern Cheyenne  Northern Cheyenne  Cheyenne (B40-B45)  Cheyenne  Cheyenne (B40-B48)                                                                                                                                                                                                                                                                                                                                       | B07 | Cayuse                                                                       |
| Chemakuan (B14-B18)  Chemakuan (B14-B18)  B14 Chemakuan  B15 Hoh Indian Tribe of the Hoh Reservation, Washington  Chemehuevi (B19-B20)  Chemehuevi (B19-B20)  Chemehuevi Indian Tribe  Cherokee (B21-B39)  B21 Cherokee Alabama  Cherokee Alabama  Cherokee Alabama  Cherokee Alabama  Cherokee Intriatribal Indians  B24 Cher-O-Creek Intratribal Indians  B25 Eastern Band of Cherokees  B26 Echota Cherokee Tribe of Alabama  B27 Georgia Eastern Cherokee  B28 Northern Cherokee Nation of Missouri and Arkansas  B29 Tuscola  B30 United Keetoowah Band of Cherokee  B31 Cherokee Nation of Oklahoma (Western Cherokee)  B32 Southeastern Cherokee Council  B33 Sac River Band of the Chickamauga-Cherokee  B34 White River Band of the Chickamauga-Cherokee  B35 Four Winds Cherokee  B36 Cherokee of Georgia  Piedmont American Indian Association-Lower Eastern Cherokee Nation SC (PAIA)  B37  B38 United Cherokee Ani-Yun-Wiya Nation  Cherokee Bear Clan of South Carolina  Cheyenne  Northern Cheyenne  Northern Cheyenne  Northern Cheyenne  Northern Cheyenne  Northern Cheyenne  Cheyenne (B40-B45)  Cheyenne  Cheyenne (B40-B48)                                                                                                                                                                                                                                                                                                                                       |     |                                                                              |
| Chemakuan (B14-B18)  B14 Chemakuan  B15 Hoh Indian Tribe of the Hoh Reservation, Washington  Quileute Tribe of the Quileute Reservation, Washington  Chemehuevi (B19-B20)  Cherokee (B21-B39)  Cherokee (B21-B39)  Cherokee Alabama  B22 Cherokee Alabama  B23 Cherokee Tribe of Northeast Alabama  B24 Cher-O-Creek Intratribal Indians  B25 Eastern Band of Cherokees  B26 Eschota Cherokee Tribe of Alabama  B27 Georgia Eastern Cherokee  B28 Northern Cherokee Nation of Missouri and Arkansas  B29 Tuscola  United Keetoowah Band of Cherokee  B30 United Keetoowah Band of Cherokee  B31 Cherokee Nation of Oklahoma (Western Cherokee)  B32 Southeastern Cherokee Council  B33 Sac River Band of the Chickamauga-Cherokee  B34 White River Band of the Chickamauga-Cherokee  B35 Four Winds Cherokee  B36 Cherokee of Georgia  Piedmont American Indian Association-Lower Eastern Cherokee Nation SC (PAIA)  B37  B38 United Cherokee Ani-Yun-Wiya Nation  Cheyenne (B40-B45)  Cheyenne (B40-B45)  Cheyenne  Northern Cheyenne Tribe of the Northern Cheyenne Reservation, Montana  B41  B42 Southern Cheyenne |     | Chehalis (B11-B13)                                                           |
| B14 Chemakuan B15 Hoh Indian Tribe of the Hoh Reservation, Washington Quileute Tribe of the Quileute Reservation, Washington  Chemehuevi (B19-B20) B19 Chemehuevi Indian Tribe  Cherokee (B21-B39) B21 Cherokee B22 Cherokee Alabama B23 Cherokee Tribe of Northeast Alabama B24 Cher-O-Creek Intratribal Indians B25 Eastern Band of Cherokees B26 Echota Cherokee Tribe of Alabama B27 Georgia Eastern Cherokee B28 Northern Cherokee Nation of Missouri and Arkansas B29 Tuscola B30 United Keetoowah Band of Cherokee B31 Cherokee Nation of Oklahoma (Western Cherokee) B32 Southeastern Cherokee Council B33 Sac River Band of the Chickamauga-Cherokee B34 White River Band of the Chickamauga-Cherokee B35 Four Winds Cherokee B36 Cherokee of Georgia Piedmont American Indian Association-Lower Eastern Cherokee Nation SC (PAIA) B37 B38 United Cherokee Ani-Yun-Wiya Nation Cheyenne (B40-B45) B40 Cheyenne Northern Cheyenne Tribe of the Northern Cheyenne Reservation, Montana B41 B42 Southern Cheyenne Cheyenne-Arapaho (B46-B48)                                                                                                                                                                                                                                                                                                                                                                                                                                     | B11 | Confederated Tribes of the Chehalis Reservation, Washington                  |
| B15 Hoh Indian Tribe of the Hoh Reservation, Washington  Chemehuevi (B19-B20)  Chemehuevi Indian Tribe  Cherokee (B21-B39)  Cherokee (B21-B39)  B21 Cherokee Alabama  B22 Cherokee Alabama  B23 Cherokee Tribe of Northeast Alabama  Cherokee Tribe of Northeast Alabama  Cherokee Tribe of Alabama  B24 Cher-O-Creek Intratribal Indians  B25 Eastern Band of Cherokees  B26 Echota Cherokee Tribe of Alabama  B27 Georgia Eastern Cherokee  B28 Northern Cherokee Nation of Missouri and Arkansas  B29 Tuscola  B30 United Keetoowah Band of Cherokee  B31 Cherokee Nation of Oklahoma (Western Cherokee)  B32 Southeastern Cherokee Council  B33 Sac River Band of the Chickamauga-Cherokee  B34 White River Band of the Chickamauga-Cherokee  B35 Four Winds Cherokee  Cherokee of Georgia  Piedmont American Indian Association-Lower Eastern Cherokee Nation SC (PAIA)  B37  B38 United Cherokee Ani-Yun-Wiya Nation  Cheyenne (B40-B45)  Cheyenne  Northern Cheyenne Tribe of the Northern Cheyenne Reservation, Montana  B41  B42 Southern Cheyenne  Cheyenne Arapaho (B46-B48)                                                                                                                                                                                                                                                                                                                                                                                                |     | Chemakuan (B14-B18)                                                          |
| Chemehuevi (B19-B20)  Chemehuevi Indian Tribe  Cherokee (B21-B39)  Cherokee (B21-B39)  Cherokee Alabama  Cherokee Tribe of Northeast Alabama  Cherokee Tribe of Alabama  Cherokee Tribe of Alabama  Ceorgia Eastern Cherokee  Rasa Northern Cherokee Nation of Missouri and Arkansas  Cherokee Nation of Oklahoma (Western Cherokee)  Southeastern Cherokee Council  Sasa Sac River Band of the Chickamauga-Cherokee  White River Band of the Chickamauga-Cherokee  Sasa Four Winds Cherokee  Cherokee of Georgia  Piedmont American Indian Association-Lower Eastern Cherokee Nation SC (PAIA)  B37  B38 United Cherokee Ani-Yun-Wiya Nation  Cheyenne (B40-B45)  Cheyenne  Northern Cheyenne Tribe of the Northern Cheyenne Reservation, Montana  Cheyenne Tribe of the Northern Cheyenne Reservation, Montana  Cheyenne-Arapaho (B46-B48)                                                                                                                                                                                                                                                                                                                                                                                                                                                                                       | B14 | Chemakuan                                                                    |
| Chemehuevi (B19-B20) Chemehuevi Indian Tribe  Cherokee (B21-B39) B21 Cherokee B22 Cherokee Alabama B23 Cherokee Tribe of Northeast Alabama B24 Cher-O-Creek Intratribal Indians B25 Eastern Band of Cherokees B26 Echota Cherokee Tribe of Alabama B27 Georgia Eastern Cherokee B28 Northern Cherokee Nation of Missouri and Arkansas B29 Tuscola B30 United Keetoowah Band of Cherokee B31 Cherokee Nation of Oklahoma (Western Cherokee) B32 Southeastern Cherokee Council B33 Sae River Band of the Chickamauga-Cherokee B34 White River Band of the Chickamauga-Cherokee B35 Four Winds Cherokee B36 Cherokee of Georgia Piedmont American Indian Association-Lower Eastern Cherokee Nation SC (PAIA) B37 B38 United Cherokee Ani-Yun-Wiya Nation Cherokee Bear Clan of South Carolina  Cheyenne (B40-B45) Cheyenne Northern Cheyenne Tribe of the Northern Cheyenne Reservation, Montana B41 B42 Southern Cheyenne Cheyenne (B46-B48)                                                                                                                                                                                                                                                                                                                                                                                                                                                                                                                                             | B15 | Hoh Indian Tribe of the Hoh Reservation, Washington                          |
| Cherokee (B21-B39)  Cherokee (B21-B39)  Cherokee Alabama  B22 Cherokee Alabama  B23 Cherokee Tribe of Northeast Alabama  Chero-Creek Intratribal Indians  B24 Cher-O-Creek Intratribal Indians  B25 Eastern Band of Cherokees  B26 Echota Cherokee Tribe of Alabama  B27 Georgia Eastern Cherokee  B28 Northern Cherokee Nation of Missouri and Arkansas  B29 Tuscola  B30 United Keetoowah Band of Cherokee  B31 Cherokee Nation of Oklahoma (Western Cherokee)  B32 Southeastern Cherokee Council  B33 Sac River Band of the Chickamauga-Cherokee  B34 White River Band of the Chickamauga-Cherokee  B35 Four Winds Cherokee  B36 Cherokee of Georgia  Piedmont American Indian Association-Lower Eastern Cherokee Nation SC (PAIA)  B37  B38 United Cherokee Ani-Yun-Wiya Nation  Cheyenne (B40-B45)  Cheyenne (B40-B45)  Cheyenne Tribe of the Northern Cheyenne Reservation, Montana  B41  B42 Southern Cheyenne  Cheyenne Tribe of the Northern Cheyenne Reservation, Montana                                                                                                                                                                                                                                                                                                                                                                                                                                                                                                    | B16 | Quileute Tribe of the Quileute Reservation, Washington                       |
| Cherokee (B21-B39)  B21 Cherokee B22 Cherokee Alabama Cherokee Tribe of Northeast Alabama B24 Cher-O-Creek Intratribal Indians B25 Eastern Band of Cherokees B26 Echota Cherokee Tribe of Alabama B27 Georgia Eastern Cherokee B28 Northern Cherokee Nation of Missouri and Arkansas B29 Tuscola B30 United Keetoowah Band of Cherokee Cherokee Nation of Oklahoma (Western Cherokee) B31 Cherokee Nation of Oklahoma (Western Cherokee) B32 Southeastern Cherokee Council B33 Sac River Band of the Chickamauga-Cherokee B34 White River Band of the Chickamauga-Cherokee B35 Four Winds Cherokee Cherokee of Georgia Piedmont American Indian Association-Lower Eastern Cherokee Nation SC (PAIA) B37 B38 United Cherokee Ani-Yun-Wiya Nation Cherokee Bear Clan of South Carolina Cheyenne (B40-B45) Cheyenne Northern Cheyenne Tribe of the Northern Cheyenne Reservation, Montana B41 B42 Southern Cheyenne Cheyenne Arapaho (B46-B48)                                                                                                                                                                                                                                                                                                                                                                                                                                |     | Chemehuevi (B19-B20)                                                         |
| B21 Cherokee B22 Cherokee Alabama B23 Cherokee Tribe of Northeast Alabama B24 Cher-O-Creek Intratribal Indians B25 Eastern Band of Cherokees B26 Echota Cherokee Tribe of Alabama B27 Georgia Eastern Cherokee B28 Northern Cherokee Nation of Missouri and Arkansas B29 Tuscola B30 United Keetoowah Band of Cherokee B31 Cherokee Nation of Oklahoma (Western Cherokee) B32 Southeastern Cherokee Council B33 Sac River Band of the Chickamauga-Cherokee B34 White River Band of the Chickamauga-Cherokee B35 Four Winds Cherokee B36 Cherokee of Georgia B37 Piedmont American Indian Association-Lower Eastern Cherokee Nation SC (PAIA) B37 B38 United Cherokee Ani-Yun-Wiya Nation Cheyenne (B40-B45) Cheyenne (B40-B45) Cheyenne Tribe of the Northern Cheyenne Reservation, Montana B41 B42 Southern Cheyenne Cheyenne (B46-B48)                                                                                                                                                                                                                                                                                                                                                                                                                                                                                                                                                                                                                                               | B19 | Chemehuevi Indian Tribe                                                      |
| Cherokee Alabama Cherokee Tribe of Northeast Alabama Chero-O-Creek Intratribal Indians Eastern Band of Cherokees Eastern Band of Cherokees Echota Cherokee Tribe of Alabama Georgia Eastern Cherokee B28 Northern Cherokee Nation of Missouri and Arkansas B29 Tuscola B30 United Keetoowah Band of Cherokee B31 Cherokee Nation of Oklahoma (Western Cherokee) B32 Southeastern Cherokee Council B33 Sac River Band of the Chickamauga-Cherokee B34 White River Band of the Chickamauga-Cherokee B35 Four Winds Cherokee B36 Cherokee of Georgia Piedmont American Indian Association-Lower Eastern Cherokee Nation SC (PAIA) B37 B38 United Cherokee Ani-Yun-Wiya Nation Cherokee Bear Clan of South Carolina  Cheyenne (B40-B45) Cheyenne Northern Cheyenne Tribe of the Northern Cheyenne Reservation, Montana B41 B42 Southern Cheyenne  Cheyenne-Arapaho (B46-B48)                                                                                                                                                                                                                                                                                                                                                                                                                                                                                                                                                                                                               |     | Cherokee (B21-B39)                                                           |
| B22 Cherokee Alabama B23 Cherokee Tribe of Northeast Alabama B24 Cher-O-Creek Intratribal Indians B25 Eastern Band of Cherokees B26 Echota Cherokee Tribe of Alabama B27 Georgia Eastern Cherokee B28 Northern Cherokee Nation of Missouri and Arkansas B29 Tuscola B30 United Keetoowah Band of Cherokee B31 Cherokee Nation of Oklahoma (Western Cherokee) B32 Southeastern Cherokee Council B33 Sac River Band of the Chickamauga-Cherokee B34 White River Band of the Chickamauga-Cherokee B35 Four Winds Cherokee B36 Cherokee of Georgia B37 Piedmont American Indian Association-Lower Eastern Cherokee Nation SC (PAIA) B37 B38 United Cherokee Ani-Yun-Wiya Nation Cherokee Bear Clan of South Carolina  Cheyenne (B40-B45) Cheyenne (Sauthern Cheyenne Tribe of the Northern Cheyenne Reservation, Montana B41 B42 Southern Cheyenne Cheyenne (Cheyenne Cheyenne Cheyenne Cherokee) Cheyenne Cheyenne                                                                                                                                                                                                                                                                                                                                                                                                                                                                                                                                                                        | B21 |                                                                              |
| B23 Cherokee Tribe of Northeast Alabama B24 Cher-O-Creek Intratribal Indians B25 Eastern Band of Cherokees B26 Echota Cherokee Tribe of Alabama B27 Georgia Eastern Cherokee B28 Northern Cherokee Nation of Missouri and Arkansas B29 Tuscola B30 United Keetoowah Band of Cherokee B31 Cherokee Nation of Oklahoma (Western Cherokee) B32 Southeastern Cherokee Council B33 Sac River Band of the Chickamauga-Cherokee B34 White River Band of the Chickamauga-Cherokee B35 Four Winds Cherokee B36 Cherokee of Georgia B37 Piedmont American Indian Association-Lower Eastern Cherokee Nation SC (PAIA) B37 B38 United Cherokee Ani-Yun-Wiya Nation Cherokee Bear Clan of South Carolina  Cheyenne (B40-B45) Cheyenne Northern Cheyenne Tribe of the Northern Cheyenne Reservation, Montana B41 B42 Southern Cheyenne Cheyenne (Cheyenne Cheyenne (Cheyenne Cheyenne (Cheyenne) Cheyenne (Cheyenne) Cheyenne Cheyenne                                                                                                                                                                                                                                                                                                                                                                                                                                                                                                                                                               |     | Cherokee Alabama                                                             |
| B24 Cher-O-Creek Intratribal Indians B25 Eastern Band of Cherokees B26 Echota Cherokee Tribe of Alabama B27 Georgia Eastern Cherokee B28 Northern Cherokee Nation of Missouri and Arkansas B29 Tuscola B30 United Keetoowah Band of Cherokee B31 Cherokee Nation of Oklahoma (Western Cherokee) B32 Southeastern Cherokee Council B33 Sac River Band of the Chickamauga-Cherokee B34 White River Band of the Chickamauga-Cherokee B35 Four Winds Cherokee B36 Cherokee of Georgia Piedmont American Indian Association-Lower Eastern Cherokee Nation SC (PAIA) B37 B38 United Cherokee Ani-Yun-Wiya Nation Cherokee Bear Clan of South Carolina  Cheyenne (B40-B45) Cheyenne Northern Cheyenne Tribe of the Northern Cheyenne Reservation, Montana B41 B42 Southern Cheyenne                                                                                                                                                                                                                                                                                                                                                                                                                                                                                                                                                                             |     | Cherokee Tribe of Northeast Alabama                                          |
| B25 Eastern Band of Cherokees B26 Echota Cherokee Tribe of Alabama B27 Georgia Eastern Cherokee B28 Northern Cherokee Nation of Missouri and Arkansas B29 Tuscola B30 United Keetoowah Band of Cherokee B31 Cherokee Nation of Oklahoma (Western Cherokee) B32 Southeastern Cherokee Council B33 Sac River Band of the Chickamauga-Cherokee B34 White River Band of the Chickamauga-Cherokee B35 Four Winds Cherokee B36 Cherokee of Georgia Piedmont American Indian Association-Lower Eastern Cherokee Nation SC (PAIA) B37 B38 United Cherokee Ani-Yun-Wiya Nation Cherokee Bear Clan of South Carolina  Cheyenne (B40-B45) B40 Cheyenne Northern Cheyenne Tribe of the Northern Cheyenne Reservation, Montana B41 B42 Southern Cheyenne  Cheyenne (B46-B48)                                                                                                                                                                                                                                                                                                                                                                                                                                                                                                                                                                                                                                                                                                                        |     | Cher-O-Creek Intratribal Indians                                             |
| B26 Echota Cherokee Tribe of Alabama B27 Georgia Eastern Cherokee B28 Northern Cherokee Nation of Missouri and Arkansas B29 Tuscola B30 United Keetoowah Band of Cherokee B31 Cherokee Nation of Oklahoma (Western Cherokee) B32 Southeastern Cherokee Council B33 Sac River Band of the Chickamauga-Cherokee B34 White River Band of the Chickamauga-Cherokee B35 Four Winds Cherokee B36 Cherokee of Georgia Piedmont American Indian Association-Lower Eastern Cherokee Nation SC (PAIA) B37 B38 United Cherokee Ani-Yun-Wiya Nation Cherokee Bear Clan of South Carolina  Cheyenne (B40-B45) B40 Cheyenne Northern Cheyenne Tribe of the Northern Cheyenne Reservation, Montana B41 B42 Southern Cheyenne Cheyenne (B46-B48)                                                                                                                                                                                                                                                                                                                                                                                                                                                                                                                                                                                                                                                                                                                                                       |     | Eastern Band of Cherokees                                                    |
| B27 Georgia Eastern Cherokee B28 Northern Cherokee Nation of Missouri and Arkansas B29 Tuscola B30 United Keetoowah Band of Cherokee B31 Cherokee Nation of Oklahoma (Western Cherokee) B32 Southeastern Cherokee Council B33 Sac River Band of the Chickamauga-Cherokee B34 White River Band of the Chickamauga-Cherokee B35 Four Winds Cherokee B36 Cherokee of Georgia Piedmont American Indian Association-Lower Eastern Cherokee Nation SC (PAIA) B37 B38 United Cherokee Ani-Yun-Wiya Nation Cherokee Bear Clan of South Carolina  Cheyenne (B40-B45) Cheyenne Northern Cheyenne Tribe of the Northern Cheyenne Reservation, Montana B41 B42 Southern Cheyenne Cheyenne (B46-B48)                                                                                                                                                                                                                                                                                                                                                                                                                                                                                                                                                                                                                                                                                                                                                                                                |     | Echota Cherokee Tribe of Alabama                                             |
| B28 Northern Cherokee Nation of Missouri and Arkansas B29 Tuscola B30 United Keetoowah Band of Cherokee B31 Cherokee Nation of Oklahoma (Western Cherokee) B32 Southeastern Cherokee Council B33 Sac River Band of the Chickamauga-Cherokee B34 White River Band of the Chickamauga-Cherokee B35 Four Winds Cherokee B36 Cherokee of Georgia Piedmont American Indian Association-Lower Eastern Cherokee Nation SC (PAIA) B37 B38 United Cherokee Ani-Yun-Wiya Nation Cherokee Bear Clan of South Carolina  Cheyenne (B40-B45) Cheyenne Northern Cheyenne Tribe of the Northern Cheyenne Reservation, Montana B41 B42 Southern Cheyenne Cheyenne (B46-B48)                                                                                                                                                                                                                                                                                                                                                                                                                                                                                                                                                                                                                                                                                                                                                                                                                             |     | Georgia Eastern Cherokee                                                     |
| B29 Tuscola B30 United Keetoowah Band of Cherokee B31 Cherokee Nation of Oklahoma (Western Cherokee) B32 Southeastern Cherokee Council B33 Sac River Band of the Chickamauga-Cherokee B34 White River Band of the Chickamauga-Cherokee B35 Four Winds Cherokee B36 Cherokee of Georgia Piedmont American Indian Association-Lower Eastern Cherokee Nation SC (PAIA) B37 B38 United Cherokee Ani-Yun-Wiya Nation B39 Cherokee Bear Clan of South Carolina  Cheyenne (B40-B45) Cheyenne Northern Cheyenne Tribe of the Northern Cheyenne Reservation, Montana B41 B42 Southern Cheyenne  Cheyenne (Cheyenne)  Cheyenne (Cheyenne)                                                                                                                                                                                                                                                                                                                                                                                                                                                                                                                                                                                                                                                                                                                                                                                                                                                        |     | Northern Cherokee Nation of Missouri and Arkansas                            |
| B30 United Keetoowah Band of Cherokee B31 Cherokee Nation of Oklahoma (Western Cherokee) B32 Southeastern Cherokee Council B33 Sac River Band of the Chickamauga-Cherokee B34 White River Band of the Chickamauga-Cherokee B35 Four Winds Cherokee B36 Cherokee of Georgia Piedmont American Indian Association-Lower Eastern Cherokee Nation SC (PAIA) B37 B38 United Cherokee Ani-Yun-Wiya Nation Cherokee Bear Clan of South Carolina  Cheyenne (B40-B45) B40 Cheyenne Northern Cheyenne Tribe of the Northern Cheyenne Reservation, Montana B41 B42 Southern Cheyenne Cheyenne (Cheyenne)                                                                                                                                                                                                                                                                                                                                                                                                                                                                                                                                                                                                                                                                                                                                                                                                                                                                                          |     | Tuscola                                                                      |
| B31 Cherokee Nation of Oklahoma (Western Cherokee) B32 Southeastern Cherokee Council B33 Sac River Band of the Chickamauga-Cherokee B34 White River Band of the Chickamauga-Cherokee B35 Four Winds Cherokee B36 Cherokee of Georgia Piedmont American Indian Association-Lower Eastern Cherokee Nation SC (PAIA) B37 B38 United Cherokee Ani-Yun-Wiya Nation B39 Cherokee Bear Clan of South Carolina  Cheyenne (B40-B45) Cheyenne Northern Cheyenne Tribe of the Northern Cheyenne Reservation, Montana B41 B42 Southern Cheyenne  Cheyenne (B46-B48)                                                                                                                                                                                                                                                                                                                                                                                                                                                                                                                                                                                                                                                                                                                                                                                                                                                                                                                                |     | United Keetoowah Band of Cherokee                                            |
| B32 Southeastern Cherokee Council B33 Sac River Band of the Chickamauga-Cherokee B34 White River Band of the Chickamauga-Cherokee B35 Four Winds Cherokee B36 Cherokee of Georgia B37 Piedmont American Indian Association-Lower Eastern Cherokee Nation SC (PAIA) B37 B38 United Cherokee Ani-Yun-Wiya Nation Cherokee Bear Clan of South Carolina  Cheyenne (B40-B45) B40 Cheyenne Northern Cheyenne Tribe of the Northern Cheyenne Reservation, Montana B41 B42 Southern Cheyenne Cheyenne (B46-B48)                                                                                                                                                                                                                                                                                                                                                                                                                                                                                                                                                                                                                                                                                                                                                                                                                                                                                                                                                                                |     | Cherokee Nation of Oklahoma (Western Cherokee)                               |
| B33 Sac River Band of the Chickamauga-Cherokee B34 White River Band of the Chickamauga-Cherokee B35 Four Winds Cherokee B36 Cherokee of Georgia Piedmont American Indian Association-Lower Eastern Cherokee Nation SC (PAIA) B37 B38 United Cherokee Ani-Yun-Wiya Nation B39 Cherokee Bear Clan of South Carolina  Cheyenne (B40-B45) B40 Cheyenne Northern Cheyenne Tribe of the Northern Cheyenne Reservation, Montana B41 B42 Southern Cheyenne  Cheyenne-Arapaho (B46-B48)                                                                                                                                                                                                                                                                                                                                                                                                                                                                                                                                                                                                                                                                                                                                                                                                                                                                                                                                                                                                         |     | Southeastern Cherokee Council                                                |
| B34 White River Band of the Chickamauga-Cherokee B35 Four Winds Cherokee B36 Cherokee of Georgia Piedmont American Indian Association-Lower Eastern Cherokee Nation SC (PAIA) B37 B38 United Cherokee Ani-Yun-Wiya Nation B39 Cherokee Bear Clan of South Carolina  Cheyenne (B40-B45) B40 Cheyenne Northern Cheyenne Tribe of the Northern Cheyenne Reservation, Montana B41 B42 Southern Cheyenne  Cheyenne-Arapaho (B46-B48)                                                                                                                                                                                                                                                                                                                                                                                                                                                                                                                                                                                                                                                                                                                                                                                                                                                                                                                                                                                                                                                        |     | Sac River Band of the Chickamauga-Cherokee                                   |
| B35 Four Winds Cherokee B36 Cherokee of Georgia Piedmont American Indian Association-Lower Eastern Cherokee Nation SC (PAIA) B37 B38 United Cherokee Ani-Yun-Wiya Nation Cherokee Bear Clan of South Carolina  Cheyenne (B40-B45) B40 Cheyenne Northern Cheyenne Tribe of the Northern Cheyenne Reservation, Montana B41 B42 Southern Cheyenne  Cheyenne-Arapaho (B46-B48)                                                                                                                                                                                                                                                                                                                                                                                                                                                                                                                                                                                                                                                                                                                                                                                                                                                                                                                                                                                                                                                                                                             |     | White River Band of the Chickamauga-Cherokee                                 |
| Piedmont American Indian Association-Lower Eastern Cherokee Nation SC (PAIA)  B37  B38 United Cherokee Ani-Yun-Wiya Nation  Cherokee Bear Clan of South Carolina  Cheyenne (B40-B45)  Cheyenne Northern Cheyenne Tribe of the Northern Cheyenne Reservation, Montana  B41  B42 Southern Cheyenne  Cheyenne-Arapaho (B46-B48)                                                                                                                                                                                                                                                                                                                                                                                                                                                                                                                                                                                                                                                                                                                                                                                                                                                                                                                                                                                                                                                                                                                                                           |     | Four Winds Cherokee                                                          |
| B37 B38 United Cherokee Ani-Yun-Wiya Nation Cherokee Bear Clan of South Carolina  Cheyenne (B40-B45)  Cheyenne Northern Cheyenne Tribe of the Northern Cheyenne Reservation, Montana  B41 B42 Southern Cheyenne  Cheyenne-Arapaho (B46-B48)                                                                                                                                                                                                                                                                                                                                                                                                                                                                                                                                                                                                                                                                                                                                                                                                                                                                                                                                                                                                                                                                                                                                                                                                                                            | B36 | Cherokee of Georgia                                                          |
| B38 United Cherokee Ani-Yun-Wiya Nation B39 Cherokee Bear Clan of South Carolina  Cheyenne (B40-B45)  B40 Cheyenne Northern Cheyenne Tribe of the Northern Cheyenne Reservation, Montana  B41 B42 Southern Cheyenne  Cheyenne-Arapaho (B46-B48)                                                                                                                                                                                                                                                                                                                                                                                                                                                                                                                                                                                                                                                                                                                                                                                                                                                                                                                                                                                                                                                                                                                                                                                                                                        |     | Piedmont American Indian Association-Lower Eastern Cherokee Nation SC (PAIA) |
| Cheyenne (B40-B45)  B40 Cheyenne Tribe of the Northern Cheyenne Reservation, Montana  B41  B42 Southern Cheyenne  Cheyenne (B46-B48)                                                                                                                                                                                                                                                                                                                                                                                                                                                                                                                                                                                                                                                                                                                                                                                                                                                                                                                                                                                                                                                                                                                                                                                                                                                                                                                                                   | B37 |                                                                              |
| Cheyenne (B40-B45)  B40 Cheyenne Northern Cheyenne Tribe of the Northern Cheyenne Reservation, Montana  B41  B42 Southern Cheyenne  Cheyenne-Arapaho (B46-B48)                                                                                                                                                                                                                                                                                                                                                                                                                                                                                                                                                                                                                                                                                                                                                                                                                                                                                                                                                                                                                                                                                                                                                                                                                                                                                                                         | B38 | United Cherokee Ani-Yun-Wiya Nation                                          |
| B40 Cheyenne Northern Cheyenne Tribe of the Northern Cheyenne Reservation, Montana B41 B42 Southern Cheyenne Cheyenne-Arapaho (B46-B48)                                                                                                                                                                                                                                                                                                                                                                                                                                                                                                                                                                                                                                                                                                                                                                                                                                                                                                                                                                                                                                                                                                                                                                                                                                                                                                                                                | B39 | Cherokee Bear Clan of South Carolina                                         |
| Northern Cheyenne Tribe of the Northern Cheyenne Reservation, Montana  B41  B42  Southern Cheyenne  Cheyenne-Arapaho (B46-B48)                                                                                                                                                                                                                                                                                                                                                                                                                                                                                                                                                                                                                                                                                                                                                                                                                                                                                                                                                                                                                                                                                                                                                                                                                                                                                                                                                         |     | Cheyenne (B40-B45)                                                           |
| B41 B42 Southern Cheyenne  Cheyenne-Arapaho (B46-B48)                                                                                                                                                                                                                                                                                                                                                                                                                                                                                                                                                                                                                                                                                                                                                                                                                                                                                                                                                                                                                                                                                                                                                                                                                                                                                                                                                                                                                                  | B40 | Cheyenne                                                                     |
| Southern Cheyenne  Cheyenne-Arapaho (B46-B48)                                                                                                                                                                                                                                                                                                                                                                                                                                                                                                                                                                                                                                                                                                                                                                                                                                                                                                                                                                                                                                                                                                                                                                                                                                                                                                                                                                                                                                          |     | Northern Cheyenne Tribe of the Northern Cheyenne Reservation, Montana        |
| Cheyenne-Arapaho (B46-B48)                                                                                                                                                                                                                                                                                                                                                                                                                                                                                                                                                                                                                                                                                                                                                                                                                                                                                                                                                                                                                                                                                                                                                                                                                                                                                                                                                                                                                                                             | B41 |                                                                              |
| G1                                                                                                                                                                                                                                                                                                                                                                                                                                                                                                                                                                                                                                                                                                                                                                                                                                                                                                                                                                                                                                                                                                                                                                                                                                                                                                                                                                                                                                                                                     | B42 | Southern Cheyenne                                                            |
| B46 Cheyenne and Arapaho Tribes, Oklahoma                                                                                                                                                                                                                                                                                                                                                                                                                                                                                                                                                                                                                                                                                                                                                                                                                                                                                                                                                                                                                                                                                                                                                                                                                                                                                                                                                                                                                                              |     | Cheyenne-Arapaho (B46-B48)                                                   |
|                                                                                                                                                                                                                                                                                                                                                                                                                                                                                                                                                                                                                                                                                                                                                                                                                                                                                                                                                                                                                                                                                                                                                                                                                                                                                                                                                                                                                                                                                        | B46 | Cheyenne and Arapaho Tribes, Oklahoma                                        |

|       | Chickahominy (B49-B52)                                   |
|-------|----------------------------------------------------------|
| B49   | Chickahominy Indian Tribe                                |
| B50   | Chickahominy Eastern Band                                |
|       |                                                          |
|       | Chickasaw (B53-B56)                                      |
| B53   | Chickasaw Nation                                         |
| B54   | Chaloklowa Chickasaw                                     |
|       | Chinook (B57-B66)                                        |
| D.5.7 | Chinook (B37-B00) Chinook                                |
| B57   | Clatsop                                                  |
| B58   | Columbia River Chinook                                   |
| B59   | Kathlamet                                                |
| B60   |                                                          |
| B61   | Upper Chinook<br>Wakiakum Chinook                        |
| B62   |                                                          |
| B63   | Willapa Chinook<br>Wishram                               |
| B64   | WISHFAIH                                                 |
|       | Chippewa (B67-C01)                                       |
| B67   | Bad River Band of the Lake Superior Tribe                |
| B68   | Bay Mills Indian Community                               |
| B69   | Bois Forte Band of Chippewa                              |
| B71   | Chippewa                                                 |
| B72   | Fond du Lac                                              |
| B73   | Grand Portage                                            |
| B74   | Grand Traverse Band of Ottawa and Chippewa Indians       |
| B75   | Keweenaw Bay Indian Community                            |
| B76   | Lac Court Oreilles Band of Lake Superior Chippewa        |
| B77   | Lac du Flambeau                                          |
| B78   | Lac Vieux Desert Band of Lake Superior Chippewa Indians  |
| B79   | Lake Superior Chippewa                                   |
| B80   | Leech Lake                                               |
| B81   | Little Shell Tribe of Chippewa Indians of Montana        |
| B82   | Mille Lacs                                               |
| B83   | Minnesota Chippewa                                       |
| B85   | Red Cliff Band of Lake Superior Chippewa                 |
| B86   | Red Lake Band of Chippewa Indians                        |
| B87   | Saginaw Chippewa Indian Tribe                            |
| B88   | St. Croix Chippewa                                       |
| B89   | Sault Ste. Marie Tribe of Chippewa Indians               |
| B90   | Sokaogon Chippewa Community                              |
| B91   | Turtle Mountain Band of Chippewa Indians of North Dakota |
| B92   | White Earth                                              |
| B93   | Swan Creek Black River Confederate Tribe                 |
|       |                                                          |

|     | Chippewa Cree (C02-C04)                                        |
|-----|----------------------------------------------------------------|
| C02 | Chippewa-Cree Indians of the Rocky Boy's Reservation           |
|     | Chitimacha (C05-C07)                                           |
| C05 | Chitimacha Tribe of Louisiana                                  |
| C06 | Pointe Au-Chien Indian Tribe                                   |
|     | Choctaw (C08-C16)                                              |
| C08 | Choctaw                                                        |
| C09 | Clifton Choctaw                                                |
| C10 | Jena Band of Choctaw                                           |
| C11 | Mississippi Band of Choctaw Indians                            |
| C12 | MOWA Band of Choctaw Indians                                   |
| C13 | Choctaw Nation of Oklahoma                                     |
|     | Choctaw-Apache (C17-C19)                                       |
| C17 | Choctaw-Apache Community of Ebarb                              |
|     | Chumash (C20-C24)                                              |
| C20 | Chumash                                                        |
| C21 | Santa Ynez Band of Chumash Mission Indians                     |
| C22 | San Luis Rey Mission Indian                                    |
|     | Clear Lake (C25)                                               |
| C25 | Clear Lake                                                     |
|     | Coeur D'Alene (C26-C28)                                        |
| C26 | Coeur D'Alene Tribe                                            |
|     | Coharie (C29-C31)                                              |
| C29 | Coharie Indian Tribe                                           |
|     | Colorado River Indian (C32-C34)                                |
| C32 | Colorado River Indian Tribes                                   |
|     | Colville (C35-C38)                                             |
| C35 | Confederated Tribes of the Colville Reservation                |
|     | Comanche (C39-C43)                                             |
| C39 | Comanche Nation, Oklahoma                                      |
|     | Coos, Lower Umpqua, and Siuslaw (C44-C45)                      |
| C44 | Confederated Tribes of Coos, Lower Umpqua, and Siuslaw Indians |

|     | Coos (C46)                                      |
|-----|-------------------------------------------------|
| C46 | Coos                                            |
|     |                                                 |
|     | Coquille (C47-C48)                              |
| C47 | Coquille Indian Tribe                           |
|     |                                                 |
|     | Costanoan (C49-C51)                             |
| C49 | Costanoan                                       |
|     | Coushatta (C52-C55)                             |
| C52 | Alabama-Coushatta Tribe of Texas                |
| C52 | Coushatta                                       |
| C53 | Cousnatta                                       |
|     | Cowlitz (C56-C58)                               |
| C56 | Cowlitz Indian Tribe                            |
|     |                                                 |
|     | Cree (C59-C63)                                  |
| C59 | Cree                                            |
|     |                                                 |
|     | Creek (C64-C80)                                 |
| C64 | Alabama Creek                                   |
| C65 | Alabama Quassarte Tribal Town                   |
| C66 | Muscogee (Creek) Nation                         |
| C67 | Eastern Creek                                   |
| C68 | Eastern Muscogee                                |
| C69 | Kialegee Tribal Town                            |
| C70 | Lower Muscogee Creek Tama Tribal Town           |
| C71 | MaChis Lower Creek Indian Tribe                 |
| C72 | Poarch Band of Creek Indians                    |
| C73 | Principal Creek Indian Nation                   |
| C74 | Lower Creek Muscogee Tribe East, Star Clan      |
| C75 | Thlopthlocco Tribal Town                        |
| C76 | Tuckabachee                                     |
|     | Cuantan (C91 C92)                               |
| C01 | Croatan (C81-C82)<br>Croatan                    |
| C81 | Cioatan                                         |
|     | Crow (C83-C86)                                  |
| C83 | Crow Tribe of Montana                           |
|     |                                                 |
|     | Cumberland (C87-C88)                            |
| C87 | Cumberland County Association for Indian People |
|     | a (000 000)                                     |
|     | Cupeno (C89-C92)                                |
| C89 | Agua Caliente                                   |
|     |                                                 |

| C90        | Cupeno                                                                     |
|------------|----------------------------------------------------------------------------|
|            | Delaware (C93-D04)                                                         |
| C93        | Delaware (Lenni-Lenape)                                                    |
| C94        | Delaware Tribe of Indians, Oklahoma                                        |
| C96        | Munsee                                                                     |
| C97        | Delaware Nation                                                            |
| C98        | Ramapough Lenape Nation (Ramapough Mountain)                               |
| C99        | New Jersey Sand Hill Band of Indians, Inc                                  |
| D01        | Allegheny Lenape                                                           |
|            |                                                                            |
|            | Diegueno (Kumeyaay) (D05-D19)                                              |
| D05        | Barona Group of Capitan Grande Band                                        |
| D06        | Campo Band of Diegueno Mission Indians                                     |
| D07        | Capitan Grande Band of Diegueno Mission Indians                            |
| D08        | Ewiiaapaayp Band of Kumeyaay Indians                                       |
| D09        | Diegueno (Kumeyaay)                                                        |
| D10        | La Posta Band of Diegueno Mission Indians                                  |
| D11        | Manzanita Band of Diegueno Mission Indians                                 |
| D12        | Mesa Grande Band of Diegueno Mission Indians                               |
| D13        | San Pasqual Band of Diegueno Mission Indians                               |
| D14        | Iipay Nation of Santa Ysabel                                               |
| D15        | Sycuan Band of the Kumeyaay Nation                                         |
| D16        | Viejas (Baron Long) Group of Capitan Grande Band                           |
|            | Inaja Band of Diegueno Mission Indians of the Inaja and Cosmit Reservation |
| D17        |                                                                            |
| D18        | Jamul Indian Village                                                       |
|            | Eastern Tribes (D20-D41)                                                   |
| D20        | Attacapa                                                                   |
|            | Biloxi                                                                     |
| D21<br>D22 | Georgetown                                                                 |
| D23        | Moor Indian                                                                |
| D24        | Nansemond Indian Tribe                                                     |
| D25        | Natchez Indian Tribe of South Carolina (Kusso-Natchez; Edisto)             |
| D26        | Nausu Waiwash                                                              |
| D28        | Golden Hill Paugussett                                                     |
| D29        | Pocomoke Acohonock                                                         |
| D30        | Southeastern Indians                                                       |
| D31        | Susquehanock                                                               |
| D32        | Biloxi-Chitimacha-Choctaw Confederation                                    |
| D33        | Tunica Biloxi Indian Tribe of Louisiana                                    |
| D34        | Waccamaw Siouan Indian Tribe                                               |
| D35        | Beaver Creek Indians                                                       |
| D36        | Wicomico                                                                   |
| _ 0 0      |                                                                            |

| D27 | Meherrin Indian Tribe                                             |
|-----|-------------------------------------------------------------------|
| D37 | Santee Indian Organization                                        |
| D38 | Santee Indian Nation of South Carolina                            |
| D39 | Pee Dee Indian Tribe of South Carolina                            |
| D40 |                                                                   |
| D41 | Pee Dee Indian Nation of Upper South Carolina                     |
|     | Esselen (D42-D43)                                                 |
| D42 | Esselen                                                           |
|     | F. (P.H. (D44)                                                    |
|     | Fort Belknap (D44)                                                |
| D44 | Fort Belknap Indian Community of the Fort Belknap Reservation     |
|     | Three Affiliated Tribes of North Dakota (D45-D48)                 |
| D45 | Three Affiliated Tribes of Ft. Berthold Reservation, North Dakota |
| D46 | Mandan                                                            |
| D47 | Hidatsa                                                           |
| D48 | Arikara (Sahnish)                                                 |
|     |                                                                   |
|     | Fort McDowell (D49-D50)                                           |
| D49 | Fort McDowell Yavapai Nation                                      |
|     | Fort Hall (D51-D54)                                               |
| D51 | Shoshone-Bannock Tribes of the Fort Hall Reservation              |
| D51 | Lemhi-Shoshone                                                    |
| _   | Bannock                                                           |
| D53 | Bulliock                                                          |
|     | Gabrieleno (D55)                                                  |
| D55 | Gabrieleno                                                        |
|     | Fernandeno Tataviam Band of Mission Indians (D56-D56)             |
| Dec | Fernandeno Tataviam Band of Mission Indians                       |
| D56 | Ternandeno Tataviani Band of Mission fidians                      |
|     | Grand Ronde (D57-D57)                                             |
| D57 | Confederated Tribes of the Grand Ronde Community of Oregon        |
|     |                                                                   |
|     | Guilford (D58-D59)                                                |
| D58 | Guilford Native American Association                              |
|     | Gros Ventres (D60-D63)                                            |
| D60 | Atsina                                                            |
|     | Gros Ventres                                                      |
| D61 | Gros venues                                                       |
|     | Haliwa-Saponi (D64-D67)                                           |
| D64 | Haliwa-Saponi Indian Tribe                                        |
|     |                                                                   |

|                                                      | Ho-Chunk Nation (D68-D69)                                                                                                                                                                                                                                                                |
|------------------------------------------------------|------------------------------------------------------------------------------------------------------------------------------------------------------------------------------------------------------------------------------------------------------------------------------------------|
| D68                                                  | Ho-Chunk Nation                                                                                                                                                                                                                                                                          |
|                                                      |                                                                                                                                                                                                                                                                                          |
|                                                      | Hoopa (D70-D73)                                                                                                                                                                                                                                                                          |
| D70                                                  | Hoopa Valley Tribe                                                                                                                                                                                                                                                                       |
| D71                                                  | Trinity                                                                                                                                                                                                                                                                                  |
| D72                                                  | Whilkut                                                                                                                                                                                                                                                                                  |
|                                                      |                                                                                                                                                                                                                                                                                          |
|                                                      | Hopi (D74-D75)                                                                                                                                                                                                                                                                           |
| D74                                                  | Hopi Tribe of Arizona                                                                                                                                                                                                                                                                    |
| D75                                                  | Arizona Tewa                                                                                                                                                                                                                                                                             |
|                                                      | Hoopa Extension (D76-D77)                                                                                                                                                                                                                                                                |
| D76                                                  | Hoopa Extension                                                                                                                                                                                                                                                                          |
| D/0                                                  | 1100pu Extension                                                                                                                                                                                                                                                                         |
|                                                      | Houma (D78-D86)                                                                                                                                                                                                                                                                          |
| D78                                                  | United Houma Nation                                                                                                                                                                                                                                                                      |
|                                                      |                                                                                                                                                                                                                                                                                          |
|                                                      | Iowa (D87-D90)                                                                                                                                                                                                                                                                           |
| D87                                                  | Iowa                                                                                                                                                                                                                                                                                     |
| D88                                                  | Iowa Tribe of Kansas and Nebraska                                                                                                                                                                                                                                                        |
| D89                                                  | Iowa Tribe of Oklahoma                                                                                                                                                                                                                                                                   |
|                                                      |                                                                                                                                                                                                                                                                                          |
|                                                      | Sappony (Indians of Person County) (D91-D92)                                                                                                                                                                                                                                             |
| D91                                                  | Sappony (Indians of Person County) (D91-D92)<br>Sappony                                                                                                                                                                                                                                  |
| D91                                                  |                                                                                                                                                                                                                                                                                          |
| D91                                                  |                                                                                                                                                                                                                                                                                          |
| D91<br>D93                                           | Sappony                                                                                                                                                                                                                                                                                  |
|                                                      | Sappony  Iroquois (D93-E09)                                                                                                                                                                                                                                                              |
| D93                                                  | Sappony  Iroquois (D93-E09) Cayuga Nation                                                                                                                                                                                                                                                |
| D93<br>D94                                           | Sappony  Iroquois (D93-E09) Cayuga Nation Iroquois                                                                                                                                                                                                                                       |
| D93<br>D94<br>D95                                    | Sappony  Iroquois (D93-E09) Cayuga Nation Iroquois Mohawk                                                                                                                                                                                                                                |
| D93<br>D94<br>D95<br>D96                             | Sappony  Iroquois (D93-E09) Cayuga Nation Iroquois Mohawk Oneida                                                                                                                                                                                                                         |
| D93<br>D94<br>D95<br>D96<br>D97                      | Sappony  Iroquois (D93-E09) Cayuga Nation Iroquois Mohawk Oneida Onondaga Nation                                                                                                                                                                                                         |
| D93<br>D94<br>D95<br>D96<br>D97<br>D98               | Sappony  Iroquois (D93-E09) Cayuga Nation Iroquois Mohawk Oneida Onondaga Nation Seneca                                                                                                                                                                                                  |
| D93<br>D94<br>D95<br>D96<br>D97<br>D98<br>D99        | Sappony  Iroquois (D93-E09) Cayuga Nation Iroquois Mohawk Oneida Onondaga Nation Seneca Seneca Nation Seneca Nation Seneca-Cayuga Tribe of Oklahoma Tonawanda Band of Seneca Indians                                                                                                     |
| D93<br>D94<br>D95<br>D96<br>D97<br>D98<br>D99<br>E01 | Sappony  Iroquois (D93-E09) Cayuga Nation Iroquois Mohawk Oneida Onondaga Nation Seneca Seneca Nation Seneca Tribe of Oklahoma                                                                                                                                                           |
| D93 D94 D95 D96 D97 D98 D99 E01 E02                  | Iroquois (D93-E09) Cayuga Nation Iroquois Mohawk Oneida Onondaga Nation Seneca Seneca Nation Seneca-Cayuga Tribe of Oklahoma Tonawanda Band of Seneca Indians Tuscarora Nation Wyandotte Nation, Oklahoma                                                                                |
| D93 D94 D95 D96 D97 D98 D99 E01 E02 E03              | Iroquois (D93-E09) Cayuga Nation Iroquois Mohawk Oneida Onondaga Nation Seneca Seneca Nation Seneca Nation Seneca-Cayuga Tribe of Oklahoma Tonawanda Band of Seneca Indians Tuscarora Nation                                                                                             |
| D93 D94 D95 D96 D97 D98 D99 E01 E02 E03 E04          | Iroquois (D93-E09) Cayuga Nation Iroquois Mohawk Oneida Onondaga Nation Seneca Seneca Nation Seneca-Cayuga Tribe of Oklahoma Tonawanda Band of Seneca Indians Tuscarora Nation Wyandotte Nation, Oklahoma Oneida Nation of New York                                                      |
| D93 D94 D95 D96 D97 D98 D99 E01 E02 E03 E04 E05      | Iroquois (D93-E09) Cayuga Nation Iroquois Mohawk Oneida Onondaga Nation Seneca Seneca Nation Seneca-Cayuga Tribe of Oklahoma Tonawanda Band of Seneca Indians Tuscarora Nation Wyandotte Nation, Oklahoma Oneida Nation of New York  Juaneno (Acjachemem) (E10-E12)                      |
| D93 D94 D95 D96 D97 D98 D99 E01 E02 E03 E04          | Iroquois (D93-E09) Cayuga Nation Iroquois Mohawk Oneida Onondaga Nation Seneca Seneca Nation Seneca-Cayuga Tribe of Oklahoma Tonawanda Band of Seneca Indians Tuscarora Nation Wyandotte Nation, Oklahoma Oneida Nation of New York                                                      |
| D93 D94 D95 D96 D97 D98 D99 E01 E02 E03 E04 E05      | Iroquois (D93-E09) Cayuga Nation Iroquois Mohawk Oneida Onondaga Nation Seneca Seneca Nation Seneca-Cayuga Tribe of Oklahoma Tonawanda Band of Seneca Indians Tuscarora Nation Wyandotte Nation, Oklahoma Oneida Nation of New York  Juaneno (Acjachemem) (E10-E12) Juaneno (Acjachemem) |
| D93 D94 D95 D96 D97 D98 D99 E01 E02 E03 E04 E05      | Iroquois (D93-E09) Cayuga Nation Iroquois Mohawk Oneida Onondaga Nation Seneca Seneca Nation Seneca-Cayuga Tribe of Oklahoma Tonawanda Band of Seneca Indians Tuscarora Nation Wyandotte Nation, Oklahoma Oneida Nation of New York  Juaneno (Acjachemem) (E10-E12)                      |

|                   | Karuk (E17-E20)                                                          |
|-------------------|--------------------------------------------------------------------------|
| E17               | Karuk Tribe of California                                                |
|                   |                                                                          |
|                   | Kaw (E21-E23)                                                            |
| E21               | Kaw Nation                                                               |
|                   | Kickapoo (E24-E29)                                                       |
| E24               | Kickapoo (E24-E25)                                                       |
| E24<br>E25        | Kickapoo Tribe of Oklahoma                                               |
| E25<br>E26        | Kickapoo Traditional Tribe of Texas                                      |
|                   | Kickapoo Tribe of Indians in Kansas                                      |
| E27               | Nickapoo Trioc of Indians in Kansas                                      |
|                   | Kiowa (E30-E36)                                                          |
| E30               | Kiowa                                                                    |
| E31               | Kiowa Indian Tribe of Oklahoma                                           |
|                   | S'Klallam (E37-E43)                                                      |
| E27               | Jamestown S'Klallam Tribe of Washington                                  |
| E37               | Klallam                                                                  |
| E38               | Lower Elwha Tribal Community of the Lower Elwha Reservation, Washington  |
| E20               | Lower Living Thour Community of the Lower Living Reservation, washington |
| E39<br>E40        | Port Gamble S'Klallam Tribe                                              |
| L40               | 1 of Sundo S Thuman The                                                  |
|                   | Klamath (E44-E47)                                                        |
| E44               | Klamath Indian Tribe of Oregon                                           |
|                   | Konkow (E48-E49)                                                         |
| E40               | Konkow                                                                   |
| E48               | KOIKOW                                                                   |
|                   | Kootenai (E50-E52)                                                       |
| E50               | Kootenai                                                                 |
| E51               | Kootenai Tribe of Idaho                                                  |
|                   | Lassik (E53-E58)                                                         |
| E52               | Lassik (E33-E36)                                                         |
| E53               | Lassik                                                                   |
|                   | Long Island (E59-E65)                                                    |
| E50               | Matinecock                                                               |
| E59               | Watthecock                                                               |
| E60               | Montauk                                                                  |
|                   |                                                                          |
| E60               | Montauk                                                                  |
| E60<br>E61        | Montauk<br>Poospatuck<br>Setauket                                        |
| E60<br>E61<br>E62 | Montauk Poospatuck Setauket  Luiseno (E66-E77)                           |
| E60<br>E61        | Montauk<br>Poospatuck<br>Setauket                                        |

| E68 | Pala Band of Luiseno Mission Indians              |
|-----|---------------------------------------------------|
| E69 | Pauma Band of Luiseno Mission Indians             |
| E70 | Pechanga Band of Luiseno Mission Indians          |
| E71 | Soboba Band of Luiseno Indians                    |
| E72 | Twenty-Nine Palms Band of Luiseno Mission Indians |
| E73 | Temecula                                          |
| E74 | Rincon Band of Luiseno Mission Indians            |
|     | <b>Lumbee</b> (E78-E83)                           |
| E78 | Lumbee Indian Tribe                               |
|     | Lummi (E84-E85)                                   |
| E84 | Lummi Tribe                                       |
|     | Maidu (E86-E94)                                   |
| E86 | United Auburn Indian Community                    |
| E87 | Mooretown Rancheria of Maidu Indians              |
| E88 | Maidu                                             |
| E89 | Mountain Maidu                                    |
| E90 | Nisenen (Nishinam)                                |
| E91 | Mechoopda Indian Tribe of Chico Rancheria         |
| E92 | Berry Creek Rancheria of Maidu Indians            |
| E93 | Enterprise Rancheria of Maidu Indians             |
| E94 | Greenville Rancheria of Maidu Indians             |
|     | Makah (E95-E99)                                   |
| E95 | Makah Indian Tribe                                |
|     | Maliseet (F01-F08)                                |
| F01 | Maliseet                                          |
| F02 | Houlton Band of Maliseet Indians                  |
|     | Mattaponi (F09-F10)                               |
| F09 | Mattaponi Indian Tribe                            |
| F10 | Upper Mattaponi Tribe                             |
|     | Menominee (F11-F14)                               |
| F11 | Menominee Indian Tribe                            |
|     | Metrolina (F15-F16)                               |
| F15 | Metrolina Native American Association             |
|     | Miami (F17-F23)                                   |
| F17 | Illinois Miami                                    |
| F18 | Indiana Miami                                     |
|     |                                                   |

| F19                         | Miami                                                                                                                                                                                                                                                                          |
|-----------------------------|--------------------------------------------------------------------------------------------------------------------------------------------------------------------------------------------------------------------------------------------------------------------------------|
| F20                         | Miami Tribe of Oklahoma                                                                                                                                                                                                                                                        |
| 120                         |                                                                                                                                                                                                                                                                                |
|                             | Miccosukee (F24-F26)                                                                                                                                                                                                                                                           |
| F24                         | Miccosukee Tribe of Indians of Florida                                                                                                                                                                                                                                         |
|                             |                                                                                                                                                                                                                                                                                |
|                             | Micmac (F27-F30)                                                                                                                                                                                                                                                               |
| F27                         | Aroostook Band of Micmac Indians                                                                                                                                                                                                                                               |
| F28                         | Micmac                                                                                                                                                                                                                                                                         |
|                             | Mission Indians (F31-F33)                                                                                                                                                                                                                                                      |
| F2.1                        | Mission Indians  Mission Indians                                                                                                                                                                                                                                               |
| F31                         | Cahuilla Band of Mission Indians                                                                                                                                                                                                                                               |
| F32                         | Canadia Band of Mission Indians                                                                                                                                                                                                                                                |
|                             | Miwok/Me-Wuk (F34-F41)                                                                                                                                                                                                                                                         |
| F34                         | Ione Band of Miwok Indians                                                                                                                                                                                                                                                     |
| F35                         | Shingle Springs Band of Miwok Indians                                                                                                                                                                                                                                          |
| F36                         | Miwok/Me-Wuk                                                                                                                                                                                                                                                                   |
| F37                         | Jackson Rancheria of Me-Wuk Indians of California                                                                                                                                                                                                                              |
| F38                         | Tuolumne Band of Me-Wuk Indians of California                                                                                                                                                                                                                                  |
| F39                         | Buena Vista Rancheria of Me-Wuk Indians of California                                                                                                                                                                                                                          |
| F40                         | Chicken Ranch Rancheria of Me-Wuk Indians                                                                                                                                                                                                                                      |
|                             |                                                                                                                                                                                                                                                                                |
|                             | Modes (E42 E45)                                                                                                                                                                                                                                                                |
| E42                         | Modoc (F42-F45)                                                                                                                                                                                                                                                                |
| F42                         | Modoc                                                                                                                                                                                                                                                                          |
| F42<br>F43                  | · · · · · · · · · · · · · · · · · · ·                                                                                                                                                                                                                                          |
|                             | Modoc                                                                                                                                                                                                                                                                          |
|                             | Modoc Tribe of Oklahoma                                                                                                                                                                                                                                                        |
| F43                         | Modoc Modoc Tribe of Oklahoma  Mohegan (F46-F47) Mohegan Indian Tribe                                                                                                                                                                                                          |
| F43                         | Modoc Modoc Tribe of Oklahoma  Mohegan (F46-F47) Mohegan Indian Tribe  Monacan (F48-F48)                                                                                                                                                                                       |
| F43                         | Modoc Modoc Tribe of Oklahoma  Mohegan (F46-F47) Mohegan Indian Tribe                                                                                                                                                                                                          |
| F43                         | Modoc Modoc Tribe of Oklahoma  Mohegan (F46-F47) Mohegan Indian Tribe  Monacan (F48-F48) Monacan Indian Nation                                                                                                                                                                 |
| F43 F46 F48                 | Modoc Modoc Tribe of Oklahoma  Mohegan (F46-F47) Mohegan Indian Tribe  Monacan (F48-F48) Monacan Indian Nation  Mono (F49-F52)                                                                                                                                                 |
| F43 F46 F48 F49             | Modoc Modoc Tribe of Oklahoma  Mohegan (F46-F47) Mohegan Indian Tribe  Monacan (F48-F48) Monacan Indian Nation  Mono (F49-F52) Mono                                                                                                                                            |
| F43 F46 F48 F49 F50         | Modoc Modoc Tribe of Oklahoma  Mohegan (F46-F47) Mohegan Indian Tribe  Monacan (F48-F48) Monacan Indian Nation  Mono (F49-F52) Mono North Fork Rancheria of Mono Indians                                                                                                       |
| F43 F46 F48 F49 F50 F51     | Modoc Modoc Tribe of Oklahoma  Mohegan (F46-F47) Mohegan Indian Tribe  Monacan (F48-F48) Monacan Indian Nation  Mono (F49-F52) Mono                                                                                                                                            |
| F43 F46 F48 F49 F50         | Modoc Modoc Tribe of Oklahoma  Mohegan (F46-F47) Mohegan Indian Tribe  Monacan (F48-F48) Monacan Indian Nation  Mono (F49-F52) Mono North Fork Rancheria of Mono Indians Cold Springs Rancheria of Mono Indians                                                                |
| F43 F46 F48 F49 F50 F51     | Modoc Modoc Tribe of Oklahoma  Mohegan (F46-F47) Mohegan Indian Tribe  Monacan (F48-F48) Monacan Indian Nation  Mono (F49-F52) Mono North Fork Rancheria of Mono Indians Cold Springs Rancheria of Mono Indians                                                                |
| F43 F46 F48 F49 F50 F51     | Modoc Tribe of Oklahoma  Mohegan (F46-F47) Mohegan Indian Tribe  Monacan (F48-F48) Monacan Indian Nation  Mono (F49-F52) Mono North Fork Rancheria of Mono Indians Cold Springs Rancheria of Mono Indians Big Sandy Band of Western Mono Indians                               |
| F43 F46 F48 F49 F50 F51 F52 | Modoc Tribe of Oklahoma  Mohegan (F46-F47) Mohegan Indian Tribe  Monacan (F48-F48) Monacan Indian Nation  Mono (F49-F52) Mono North Fork Rancheria of Mono Indians Cold Springs Rancheria of Mono Indians Big Sandy Band of Western Mono Indians Nanticoke (F53-F55) Nanticoke |
| F43 F46 F48 F49 F50 F51 F52 | Modoc Tribe of Oklahoma  Mohegan (F46-F47) Mohegan Indian Tribe  Monacan (F48-F48) Monacan Indian Nation  Mono (F49-F52) Mono North Fork Rancheria of Mono Indians Cold Springs Rancheria of Mono Indians Big Sandy Band of Western Mono Indians Nanticoke (F53-F55)           |

|              | Narragansett (F57-F63)                 |
|--------------|----------------------------------------|
| F57          | Narragansett Indian Tribe              |
|              |                                        |
|              | Navajo (F64-F70)                       |
| F64          | Navajo Nation                          |
|              |                                        |
|              | Nez Perce (F71-F74)                    |
| F71          | Nez Perce Tribe of Idaho (Nimiipuu)    |
|              |                                        |
|              | <b>Nipmuc</b> ( <b>F75-F76</b> )       |
| F75          | Hassanamisco Band of the Nipmuc Nation |
| F76          | Chaubunagungamaug Nipmuck              |
| D27          | Nipmuc                                 |
|              |                                        |
|              | Nomlaki (F77-F79)                      |
| F77          | Nomlaki                                |
| F78          | Paskenta Band of Nomlaki Indians       |
|              | Northwest Tables (E90 E04)             |
| <b>T</b> 0.0 | Northwest Tribes (F80-F94) Alsea       |
| F80          | Celilo                                 |
| F81          | Columbia                               |
| F82          |                                        |
| F83          | Kalapuya<br>Molalla                    |
| F84          | Talakamish                             |
| F85          | Tenino                                 |
| F86          | Tillamook                              |
| F87          | Wenatchee                              |
| F88          | wenatchee                              |
|              | Omaha (F95-F98)                        |
| F95          | Omaha Tribe of Nebraska                |
| 175          |                                        |
|              | Oneida Tribe (F99)                     |
| F99          | Oneida Tribe of Indians of Wisconsin   |
|              |                                        |
|              | Oregon Athabascan (G01-G03)            |
| G01          | Oregon Athabascan                      |
|              |                                        |
|              | Osage (G04-G09)                        |
| G04          | Osage Tribe, Oklahoma                  |
|              | 0. 1. (010.014)                        |
|              | Otoe-Missouria (G10-G14)               |
| G10          | Otoe-Missouria Tribe of Indians        |

|     | Ottawa (G15-G22)                                                           |
|-----|----------------------------------------------------------------------------|
| G15 | Little River Band of Ottawa Indians of Michigan                            |
| G16 | Ottawa Tribe of Oklahoma                                                   |
| G17 | Ottawa                                                                     |
| G18 | Little Traverse Bay Bands of Odawa Indians                                 |
| G19 | Grand River Band of Ottawa Indians                                         |
|     |                                                                            |
|     | Paiute (G23-G49)                                                           |
| G23 | Big Pine Paiute Tribe of the Owens Valley                                  |
| G24 | Bridgeport Paiute Indian Colony                                            |
| G25 | Burns Paiute Tribe                                                         |
| G26 | Cedarville Rancheria                                                       |
| G27 | Fort Bidwell Indian Community                                              |
| G28 | Fort Independence Indian Community                                         |
| G29 | Kaibab Band of Paiute Indians of the Kaibab Indian Reservation             |
| G30 | Las Vegas Tribe of Paiute Indians of the Las Vegas Indian Colony           |
| G32 | Lovelock Paiute Tribe of the Lovelock Indian Colony, Nevada                |
| G33 | Malheur Paiute                                                             |
|     | Moapa Band of Paiute Indians of the Moapa River Indian Reservation, Nevada |
| G34 |                                                                            |
| G35 | Northern Paiute                                                            |
| G37 | Paiute                                                                     |
| G38 | Pyramid Lake Paiute Tribe of the Pyramid Lake Reservation, Nevada          |
| G39 | San Juan Southern Paiute Tribe of Arizona                                  |
| G40 | Paiute Indian Tribe of Utah (Southern Paiute)                              |
| G41 | Summit Lake Paiute Tribe of Nevada                                         |
|     | Utu Utu Gwaitu Paiute Tribe of the Benton Paiute Reservation, California   |
| G42 |                                                                            |
| G43 | Walker River Paiute Tribe of the Walker River Reservation, Nevada          |
|     | Yerington Paiute Tribe of the Yerington Colony and Campbell Ranch, Nevada  |
| G44 |                                                                            |
| G45 | Yahooskin Band of Snake                                                    |
| G47 | Susanville Indian Rancheria, California                                    |
| G48 | Winnemucca Indian Colony of Nevada                                         |
|     | Pamunkey (G50-G52)                                                         |
| C50 | Pamunkey Indian Tribe                                                      |
| G50 | Tulldlikey likidali Tilbe                                                  |
|     | Passamaquoddy (G53-G60)                                                    |
| G53 | Indian Township                                                            |
| G54 | Passamaquoddy Tribe of Maine                                               |
| G55 | Pleasant Point Passamaquoddy                                               |
|     |                                                                            |
|     | Pawnee (G61-G67)                                                           |
| G61 | Pawnee Nation of Oklahoma                                                  |
|     |                                                                            |

| G62          | Pawnee                                                                           |
|--------------|----------------------------------------------------------------------------------|
|              | Penobscot (G68-G71)                                                              |
| G68          | Penobscot Tribe of Maine                                                         |
| 000          | Tenoesest Tribe of Maine                                                         |
|              | Peoria (G72-G76)                                                                 |
| G72          | Peoria Tribe of Indians of Oklahoma                                              |
| G73          | Peoria                                                                           |
|              |                                                                                  |
|              | Pequot (G77-G83)                                                                 |
| G77          | Mashantucket Pequot Tribe of Connecticut                                         |
| G78          | Pequot                                                                           |
| G79          | Paucatuck Eastern Pequot                                                         |
| G80          | Eastern Pequot                                                                   |
|              | P' (C04 C01)                                                                     |
| <b>~</b> 0.4 | Pima (G84-G91)  Cila Divar Indian Community of the Cila Divar Indian December in |
| G84          | Gila River Indian Community of the Gila River Indian Reservation<br>Pima         |
| G85          |                                                                                  |
| G86          | Salt River Pima-Maricopa Indian Community                                        |
| G87          | Peeposh                                                                          |
|              | Piscataway (G92-G95)                                                             |
| G92          | Piscataway                                                                       |
|              |                                                                                  |
|              | Pit River (G96-G98)                                                              |
| G96          | Pit River Tribe of California                                                    |
| G97          | Alturas Indian Rancheria                                                         |
|              | Doma (C00 III4)                                                                  |
| <b>G</b> 00  | Pomo (G99-H14)  Pig Velley Pend of Pema Indiana of the Pig Velley Pengharia      |
| G99          | Big Valley Band of Pomo Indians of the Big Valley Rancheria<br>Central Pomo      |
| H01          | Dry Creek Rancheria of Pomo Indians                                              |
| H02          | Eastern Pomo                                                                     |
| H03          | Kashia Band of Pomo Indians of the Stewarts Point Rancheria                      |
| H04<br>H05   | Northern Pomo                                                                    |
| H06          | Pomo                                                                             |
| H07          | Scotts Valley Band of Pomo Indians of California                                 |
| H08          | Stonyford                                                                        |
| H09          | Elem Indian Colony of the Sulphur Bank Rancheria                                 |
| H10          | Sherwood Valley Rancheria of Pomo Indians of California                          |
| H11          | Guidiville Rancheria of California                                               |
| H12          | Lytton Rancheria of California                                                   |
| H13          | Cloverdale Rancheria of Pomo Indians of California                               |
| H14          | Coyote Valley Band of Pomo Indians of California                                 |
| H66          | Hopland Band of Pomo Indians                                                     |
| 1100         | 1                                                                                |

|      | Manchester Band of Pomo Indians of the Manchester-Point Arena Rancheria                                                                                                                                                                                                                                                                                                                                                                                                                                                                                                                                                                                                                                                                                                                                                                                                                                                                                                                                                                                                                                                                                                                                                                                                                                                                                                                                                                                                                                                                                                                                                                                                                                                                                                                                                                                                                                                                                                                                                                                                                                                        |
|------|--------------------------------------------------------------------------------------------------------------------------------------------------------------------------------------------------------------------------------------------------------------------------------------------------------------------------------------------------------------------------------------------------------------------------------------------------------------------------------------------------------------------------------------------------------------------------------------------------------------------------------------------------------------------------------------------------------------------------------------------------------------------------------------------------------------------------------------------------------------------------------------------------------------------------------------------------------------------------------------------------------------------------------------------------------------------------------------------------------------------------------------------------------------------------------------------------------------------------------------------------------------------------------------------------------------------------------------------------------------------------------------------------------------------------------------------------------------------------------------------------------------------------------------------------------------------------------------------------------------------------------------------------------------------------------------------------------------------------------------------------------------------------------------------------------------------------------------------------------------------------------------------------------------------------------------------------------------------------------------------------------------------------------------------------------------------------------------------------------------------------------|
| H67  |                                                                                                                                                                                                                                                                                                                                                                                                                                                                                                                                                                                                                                                                                                                                                                                                                                                                                                                                                                                                                                                                                                                                                                                                                                                                                                                                                                                                                                                                                                                                                                                                                                                                                                                                                                                                                                                                                                                                                                                                                                                                                                                                |
| H68  | Middletown Rancheria of Pomo Indians                                                                                                                                                                                                                                                                                                                                                                                                                                                                                                                                                                                                                                                                                                                                                                                                                                                                                                                                                                                                                                                                                                                                                                                                                                                                                                                                                                                                                                                                                                                                                                                                                                                                                                                                                                                                                                                                                                                                                                                                                                                                                           |
| H69  | Pinoleville Pomo Nation                                                                                                                                                                                                                                                                                                                                                                                                                                                                                                                                                                                                                                                                                                                                                                                                                                                                                                                                                                                                                                                                                                                                                                                                                                                                                                                                                                                                                                                                                                                                                                                                                                                                                                                                                                                                                                                                                                                                                                                                                                                                                                        |
| H93  | Potter Valley Tribe                                                                                                                                                                                                                                                                                                                                                                                                                                                                                                                                                                                                                                                                                                                                                                                                                                                                                                                                                                                                                                                                                                                                                                                                                                                                                                                                                                                                                                                                                                                                                                                                                                                                                                                                                                                                                                                                                                                                                                                                                                                                                                            |
| H94  | Redwood Valley Rancheria of Pomo Indians                                                                                                                                                                                                                                                                                                                                                                                                                                                                                                                                                                                                                                                                                                                                                                                                                                                                                                                                                                                                                                                                                                                                                                                                                                                                                                                                                                                                                                                                                                                                                                                                                                                                                                                                                                                                                                                                                                                                                                                                                                                                                       |
| H95  | Robinson Rancheria of Pomo Indians                                                                                                                                                                                                                                                                                                                                                                                                                                                                                                                                                                                                                                                                                                                                                                                                                                                                                                                                                                                                                                                                                                                                                                                                                                                                                                                                                                                                                                                                                                                                                                                                                                                                                                                                                                                                                                                                                                                                                                                                                                                                                             |
|      | Habematolel Pomo of Upper Lake (Upper Lake Band of Pomo Indians of Upper Lake                                                                                                                                                                                                                                                                                                                                                                                                                                                                                                                                                                                                                                                                                                                                                                                                                                                                                                                                                                                                                                                                                                                                                                                                                                                                                                                                                                                                                                                                                                                                                                                                                                                                                                                                                                                                                                                                                                                                                                                                                                                  |
| H96  | Rancheria)                                                                                                                                                                                                                                                                                                                                                                                                                                                                                                                                                                                                                                                                                                                                                                                                                                                                                                                                                                                                                                                                                                                                                                                                                                                                                                                                                                                                                                                                                                                                                                                                                                                                                                                                                                                                                                                                                                                                                                                                                                                                                                                     |
| H97  | Federated Indians of Graton Rancheria                                                                                                                                                                                                                                                                                                                                                                                                                                                                                                                                                                                                                                                                                                                                                                                                                                                                                                                                                                                                                                                                                                                                                                                                                                                                                                                                                                                                                                                                                                                                                                                                                                                                                                                                                                                                                                                                                                                                                                                                                                                                                          |
| H98  | Lower Lake Rancheria Koi Nation                                                                                                                                                                                                                                                                                                                                                                                                                                                                                                                                                                                                                                                                                                                                                                                                                                                                                                                                                                                                                                                                                                                                                                                                                                                                                                                                                                                                                                                                                                                                                                                                                                                                                                                                                                                                                                                                                                                                                                                                                                                                                                |
|      | Ponca (H15-H20)                                                                                                                                                                                                                                                                                                                                                                                                                                                                                                                                                                                                                                                                                                                                                                                                                                                                                                                                                                                                                                                                                                                                                                                                                                                                                                                                                                                                                                                                                                                                                                                                                                                                                                                                                                                                                                                                                                                                                                                                                                                                                                                |
| H15  | Ponca Tribe of Nebraska                                                                                                                                                                                                                                                                                                                                                                                                                                                                                                                                                                                                                                                                                                                                                                                                                                                                                                                                                                                                                                                                                                                                                                                                                                                                                                                                                                                                                                                                                                                                                                                                                                                                                                                                                                                                                                                                                                                                                                                                                                                                                                        |
| H16  | Ponca Tribe of Indians of Oklahoma                                                                                                                                                                                                                                                                                                                                                                                                                                                                                                                                                                                                                                                                                                                                                                                                                                                                                                                                                                                                                                                                                                                                                                                                                                                                                                                                                                                                                                                                                                                                                                                                                                                                                                                                                                                                                                                                                                                                                                                                                                                                                             |
| H17  | Ponca                                                                                                                                                                                                                                                                                                                                                                                                                                                                                                                                                                                                                                                                                                                                                                                                                                                                                                                                                                                                                                                                                                                                                                                                                                                                                                                                                                                                                                                                                                                                                                                                                                                                                                                                                                                                                                                                                                                                                                                                                                                                                                                          |
| 1117 |                                                                                                                                                                                                                                                                                                                                                                                                                                                                                                                                                                                                                                                                                                                                                                                                                                                                                                                                                                                                                                                                                                                                                                                                                                                                                                                                                                                                                                                                                                                                                                                                                                                                                                                                                                                                                                                                                                                                                                                                                                                                                                                                |
|      | Potawatomi (H21-H33)                                                                                                                                                                                                                                                                                                                                                                                                                                                                                                                                                                                                                                                                                                                                                                                                                                                                                                                                                                                                                                                                                                                                                                                                                                                                                                                                                                                                                                                                                                                                                                                                                                                                                                                                                                                                                                                                                                                                                                                                                                                                                                           |
| H21  | Citizen Potawatomi Nation, Oklahoma                                                                                                                                                                                                                                                                                                                                                                                                                                                                                                                                                                                                                                                                                                                                                                                                                                                                                                                                                                                                                                                                                                                                                                                                                                                                                                                                                                                                                                                                                                                                                                                                                                                                                                                                                                                                                                                                                                                                                                                                                                                                                            |
| H22  | Forest County Potawatomi Community, Wisconsin                                                                                                                                                                                                                                                                                                                                                                                                                                                                                                                                                                                                                                                                                                                                                                                                                                                                                                                                                                                                                                                                                                                                                                                                                                                                                                                                                                                                                                                                                                                                                                                                                                                                                                                                                                                                                                                                                                                                                                                                                                                                                  |
| H23  | Hannahville Potawatomi Indian Tribe, Michigan                                                                                                                                                                                                                                                                                                                                                                                                                                                                                                                                                                                                                                                                                                                                                                                                                                                                                                                                                                                                                                                                                                                                                                                                                                                                                                                                                                                                                                                                                                                                                                                                                                                                                                                                                                                                                                                                                                                                                                                                                                                                                  |
| H24  | Nottawaseppi Huron Band of the Potawatomi, Michigan                                                                                                                                                                                                                                                                                                                                                                                                                                                                                                                                                                                                                                                                                                                                                                                                                                                                                                                                                                                                                                                                                                                                                                                                                                                                                                                                                                                                                                                                                                                                                                                                                                                                                                                                                                                                                                                                                                                                                                                                                                                                            |
| H25  | Pokagon Band of Potawatomi Indians                                                                                                                                                                                                                                                                                                                                                                                                                                                                                                                                                                                                                                                                                                                                                                                                                                                                                                                                                                                                                                                                                                                                                                                                                                                                                                                                                                                                                                                                                                                                                                                                                                                                                                                                                                                                                                                                                                                                                                                                                                                                                             |
| H26  | Potawatomi                                                                                                                                                                                                                                                                                                                                                                                                                                                                                                                                                                                                                                                                                                                                                                                                                                                                                                                                                                                                                                                                                                                                                                                                                                                                                                                                                                                                                                                                                                                                                                                                                                                                                                                                                                                                                                                                                                                                                                                                                                                                                                                     |
| H27  | Prairie Band of Potawatomi Nation, Kansas                                                                                                                                                                                                                                                                                                                                                                                                                                                                                                                                                                                                                                                                                                                                                                                                                                                                                                                                                                                                                                                                                                                                                                                                                                                                                                                                                                                                                                                                                                                                                                                                                                                                                                                                                                                                                                                                                                                                                                                                                                                                                      |
| H28  | Wisconsin Potawatomi                                                                                                                                                                                                                                                                                                                                                                                                                                                                                                                                                                                                                                                                                                                                                                                                                                                                                                                                                                                                                                                                                                                                                                                                                                                                                                                                                                                                                                                                                                                                                                                                                                                                                                                                                                                                                                                                                                                                                                                                                                                                                                           |
| H29  | Match-e-be-nash-she-wish Band of Pottawatomi Indians                                                                                                                                                                                                                                                                                                                                                                                                                                                                                                                                                                                                                                                                                                                                                                                                                                                                                                                                                                                                                                                                                                                                                                                                                                                                                                                                                                                                                                                                                                                                                                                                                                                                                                                                                                                                                                                                                                                                                                                                                                                                           |
|      | Powhatan (H34-H37)                                                                                                                                                                                                                                                                                                                                                                                                                                                                                                                                                                                                                                                                                                                                                                                                                                                                                                                                                                                                                                                                                                                                                                                                                                                                                                                                                                                                                                                                                                                                                                                                                                                                                                                                                                                                                                                                                                                                                                                                                                                                                                             |
| H34  | Powhatan                                                                                                                                                                                                                                                                                                                                                                                                                                                                                                                                                                                                                                                                                                                                                                                                                                                                                                                                                                                                                                                                                                                                                                                                                                                                                                                                                                                                                                                                                                                                                                                                                                                                                                                                                                                                                                                                                                                                                                                                                                                                                                                       |
|      |                                                                                                                                                                                                                                                                                                                                                                                                                                                                                                                                                                                                                                                                                                                                                                                                                                                                                                                                                                                                                                                                                                                                                                                                                                                                                                                                                                                                                                                                                                                                                                                                                                                                                                                                                                                                                                                                                                                                                                                                                                                                                                                                |
|      | Pueblo (H38-H69)                                                                                                                                                                                                                                                                                                                                                                                                                                                                                                                                                                                                                                                                                                                                                                                                                                                                                                                                                                                                                                                                                                                                                                                                                                                                                                                                                                                                                                                                                                                                                                                                                                                                                                                                                                                                                                                                                                                                                                                                                                                                                                               |
| H38  | Pueblo of Acoma                                                                                                                                                                                                                                                                                                                                                                                                                                                                                                                                                                                                                                                                                                                                                                                                                                                                                                                                                                                                                                                                                                                                                                                                                                                                                                                                                                                                                                                                                                                                                                                                                                                                                                                                                                                                                                                                                                                                                                                                                                                                                                                |
| H40  | Pueblo of Cochiti                                                                                                                                                                                                                                                                                                                                                                                                                                                                                                                                                                                                                                                                                                                                                                                                                                                                                                                                                                                                                                                                                                                                                                                                                                                                                                                                                                                                                                                                                                                                                                                                                                                                                                                                                                                                                                                                                                                                                                                                                                                                                                              |
| H42  | Pueblo of Isleta                                                                                                                                                                                                                                                                                                                                                                                                                                                                                                                                                                                                                                                                                                                                                                                                                                                                                                                                                                                                                                                                                                                                                                                                                                                                                                                                                                                                                                                                                                                                                                                                                                                                                                                                                                                                                                                                                                                                                                                                                                                                                                               |
| H43  | Pueblo of Jemez                                                                                                                                                                                                                                                                                                                                                                                                                                                                                                                                                                                                                                                                                                                                                                                                                                                                                                                                                                                                                                                                                                                                                                                                                                                                                                                                                                                                                                                                                                                                                                                                                                                                                                                                                                                                                                                                                                                                                                                                                                                                                                                |
| H45  | Pueblo of Laguna                                                                                                                                                                                                                                                                                                                                                                                                                                                                                                                                                                                                                                                                                                                                                                                                                                                                                                                                                                                                                                                                                                                                                                                                                                                                                                                                                                                                                                                                                                                                                                                                                                                                                                                                                                                                                                                                                                                                                                                                                                                                                                               |
| H46  | Pueblo of Nambe                                                                                                                                                                                                                                                                                                                                                                                                                                                                                                                                                                                                                                                                                                                                                                                                                                                                                                                                                                                                                                                                                                                                                                                                                                                                                                                                                                                                                                                                                                                                                                                                                                                                                                                                                                                                                                                                                                                                                                                                                                                                                                                |
| H47  | Pueblo of Picuris                                                                                                                                                                                                                                                                                                                                                                                                                                                                                                                                                                                                                                                                                                                                                                                                                                                                                                                                                                                                                                                                                                                                                                                                                                                                                                                                                                                                                                                                                                                                                                                                                                                                                                                                                                                                                                                                                                                                                                                                                                                                                                              |
| H48  | Piro Manso Tiwa Tribe                                                                                                                                                                                                                                                                                                                                                                                                                                                                                                                                                                                                                                                                                                                                                                                                                                                                                                                                                                                                                                                                                                                                                                                                                                                                                                                                                                                                                                                                                                                                                                                                                                                                                                                                                                                                                                                                                                                                                                                                                                                                                                          |
| H49  | Pueblo of Pojoaque                                                                                                                                                                                                                                                                                                                                                                                                                                                                                                                                                                                                                                                                                                                                                                                                                                                                                                                                                                                                                                                                                                                                                                                                                                                                                                                                                                                                                                                                                                                                                                                                                                                                                                                                                                                                                                                                                                                                                                                                                                                                                                             |
| H50  | Pueblo Pu |
| H51  | Pueblo of San Felipe                                                                                                                                                                                                                                                                                                                                                                                                                                                                                                                                                                                                                                                                                                                                                                                                                                                                                                                                                                                                                                                                                                                                                                                                                                                                                                                                                                                                                                                                                                                                                                                                                                                                                                                                                                                                                                                                                                                                                                                                                                                                                                           |
| H52  | Pueblo of San Ildefonso Oblay Optimach Naw Marian                                                                                                                                                                                                                                                                                                                                                                                                                                                                                                                                                                                                                                                                                                                                                                                                                                                                                                                                                                                                                                                                                                                                                                                                                                                                                                                                                                                                                                                                                                                                                                                                                                                                                                                                                                                                                                                                                                                                                                                                                                                                              |
| H53  | Ohkay Owingeh, New Mexico                                                                                                                                                                                                                                                                                                                                                                                                                                                                                                                                                                                                                                                                                                                                                                                                                                                                                                                                                                                                                                                                                                                                                                                                                                                                                                                                                                                                                                                                                                                                                                                                                                                                                                                                                                                                                                                                                                                                                                                                                                                                                                      |

San Juan H55 Pueblo of Sandia H56 Pueblo of Santa Ana H57 Pueblo of Santa Clara H58 Pueblo of Santo Domingo H59 Pueblo of Taos H60 Pueblo of Tesuque H61 Ysleta Del Sur Pueblo of Texas H63 Pueblo of Zia H64 Zuni Tribe of the Zuni Reservation H65 Puget Sound Salish (H70-H98) Marietta Band of Nooksack H70 Duwamish H71 Kikiallus H72 Lower Skagit H73 Muckleshoot Indian Tribe H74 Nisqually Indian Tribe H75 Nooksack Indian Tribe H76 **Puget Sound Salish** H78 Puyallup Tribe H79 Samish Indian Tribe H80 Sauk-Suiattle Indian Tribe H81 Skokomish Indian Tribe of the Skokomish Indian Reservation, Washington H82 Skykomish H83 Snohomish H84 Snoqualmie Tribe H85 Squaxin Island Tribe of the Squaxin Island Reservation, Washington H86 Steilacoom H87 Stillaguamish H88 The Suquamish Tribe H89 Swinomish Indian Tribal Community H90 **Tulalip Tribes** H91 Upper Skagit Indian Tribe H92 Quapaw (H99) Quapaw Tribe of Indians, Oklahoma H99 Quinault (J01-J04) J01 Quinault Tribe Rappahannock (J05-J06) Rappahannock Indian Tribe J05

|            | Reno-Sparks (J07-J13)                                          |
|------------|----------------------------------------------------------------|
| J07        | Reno-Sparks Indian Colony, Nevada                              |
|            |                                                                |
|            | Round Valley (J14-J18)                                         |
| J14        | Round Valley Indian Tribes                                     |
|            |                                                                |
|            | Sac and Fox (J19-J27)                                          |
| J19        | Sac and Fox Tribe of the Mississippi in Iowa                   |
| J20        | Sac and Fox Nation of Missouri in Kansas and Nebraska          |
| J21        | Sac and Fox Nation, Oklahoma                                   |
| J22        | Sac and Fox                                                    |
|            | Salinan (J28-J30)                                              |
| J28        | Salinan (320 330)                                              |
| J20        | Suman                                                          |
|            | Salish (J31-J34)                                               |
| J31        | Salish                                                         |
| 331        |                                                                |
|            | Salish and Kootenai (J35-J37)                                  |
| J35        | Confederated Salish and Kootenai Tribes of the Flathead Nation |
|            |                                                                |
|            | Saponi (J38)                                                   |
| J38        | Saponi                                                         |
|            |                                                                |
|            | Schaghticoke (J39-J46)                                         |
| J39        | Schaghticoke                                                   |
|            | Seminole (J47-J57)                                             |
| 147        | Big Cypress Reservation                                        |
| J47        | Brighton Reservation                                           |
| J48        | Seminole Tribe of Florida                                      |
| J49        | Hollywood Reservation (Dania)                                  |
| J50<br>J51 | Seminole Nation of Oklahoma                                    |
| J52        | Seminole                                                       |
| J54        | Tampa Reservation                                              |
| J34        | Tumpu Reservation                                              |
|            | Serrano (J58-J61)                                              |
| J58        | San Manuel Band of Serrano Mission Indians                     |
| J59        | Serrano                                                        |
| -          |                                                                |
|            | Shasta (J62-J65)                                               |
| J62        | Shasta                                                         |
| J63        | Quartz Valley Indian Reservation                               |
|            |                                                                |

|     | Shawnee (J66-J73)                                                  |
|-----|--------------------------------------------------------------------|
| J66 | Absentee Shawnee Tribe of Indians of Oklahoma                      |
| J67 | Eastern Shawnee                                                    |
| J68 | Shawnee                                                            |
| J69 | Piqua Shawnee Tribe                                                |
| J70 | Shawnee Tribe, Oklahoma                                            |
| J71 | Shawnee Nation United Remnant Band                                 |
| J72 | East of the River Shawnee                                          |
|     | Shinnecock (J74-J77)                                               |
| J74 | Shinnecock                                                         |
|     | Shoalwater Bay (J78-J80)                                           |
| J78 | Shoalwater Bay Tribe of the Shoalwater Bay Reservation, Washington |
|     | Shoshone (J81-J92)                                                 |
| J81 | Duckwater Shoshone Tribe                                           |
| J82 | Ely Shoshone Tribe                                                 |
| J83 | Confederated Tribes of the Goshute Reservation                     |
| J85 | Shoshone                                                           |
| J86 | Skull Valley Band of Goshute Indians of Utah                       |
| J88 | Death Valley Timbi-Sha Shoshone                                    |
| J89 | Northwestern Band of Shoshone Nation of Utah (Washakie)            |
| J90 | Eastern Shoshone (Wind River)                                      |
| J91 | Yomba Shoshone Tribe of the Yomba Reservation, Nevada              |
|     | Te-Moak Tribes of Western Shoshone Indians of Nevada (J93-J99)     |
| J93 | Te-Moak Tribes of Western Shoshone Indians of Nevada               |
| J94 | Battle Mountain Band                                               |
| J95 | Elko Band                                                          |
| J96 | South Fork Band                                                    |
| J97 | Wells Band                                                         |
|     | Paiute-Shoshone (K01-K09)                                          |
| K01 | Shoshone-Paiute Tribes of the Duck Valley Reservation              |
| K02 | Paiute-Shoshone Tribe of the Fallon Reservation and Colony, Nevada |
| K03 | Fort McDermitt Paiute and Shoshone Tribe of Nevada and Oregon      |
| K04 | Shoshone Paiute                                                    |
| K05 | Bishop Paiute Tribe                                                |
| K06 | Lone Pine                                                          |
|     | Siletz (K10-K16)                                                   |
| K10 | Confederated Tribes of Siletz Indians of Oregon                    |

|            | Sioux (K17-K53)                                                            |
|------------|----------------------------------------------------------------------------|
| K17        | Brule Sioux                                                                |
|            | Cheyenne River Sioux Tribe of the Cheyenne River Reservation, South Dakota |
| K18        | •                                                                          |
| K19        | Crow Creek Sioux Tribe of the Crow Creek Reservation, South Dakota         |
| K20        | Dakota Sioux                                                               |
| K20<br>K21 | Flandreau Santee Sioux Tribe of South Dakota                               |
| K21        | Lower Brule Sioux Tribe of the Lower Brule Reservation, South Dakota       |
| K24        |                                                                            |
| K25        | Lower Sioux Indian Community in the State of Minnesota                     |
| K26        | Mdewakanton Sioux                                                          |
| K28        | Oglala Sioux Tribe of the Pine Ridge Reservation, South Dakota             |
| K30        | Pipestone Sioux                                                            |
|            | Prairie Island Indian Community                                            |
| K31        | Shakopee Mdewakanton Sioux Community (Prior Lake)                          |
| K32        | Rosebud Sioux Tribe of the Rosebud Indian Reservation, South Dakota        |
| K33        | Santee Sioux Nation, Nebraska                                              |
| K35        | Sioux                                                                      |
| K36        |                                                                            |
| 1705       | Sisseton-Wahpeton Oyate of the Lake Traverse Reservation, South Dakota     |
| K37        | Spirit Lake Tribe                                                          |
| K39        | Standing Rock Sioux Tribe                                                  |
| K40        | Teton Sioux                                                                |
| K41        | Upper Sioux Community                                                      |
| K43        | Wahpekute Sioux                                                            |
| K44        | Wazhaza Sioux                                                              |
| K46        | Yankton Sioux Tribe of South Dakota                                        |
| K47        | Yanktonai Sioux  Yanktonai Sioux                                           |
| K48        | i anktonai Sioux                                                           |
|            | Siuslaw (K54-K58)                                                          |
| K54        | Siuslaw                                                                    |
| K34        |                                                                            |
|            | Spokane (K59-K66)                                                          |
| K59        | Spokane Tribe                                                              |
|            |                                                                            |
|            | Stockbridge-Munsee (K67-K76)                                               |
| K67        | Stockbridge-Munsee Community                                               |
|            |                                                                            |
|            | Ak-Chin (K77)                                                              |
| K77        | Ak-Chin Indian Community of the Maricopa Indian Reservation                |
|            | T.L OIO II (V70 VOC                                                        |
|            | Tohono O'Odham (K78-K86)                                                   |
| K78        | Gila Bend                                                                  |
| K79        | San Xavier                                                                 |
| K80        | Sells                                                                      |

| K81 | Tohono O'Odham Nation of Arizona                           |
|-----|------------------------------------------------------------|
|     | Tolowa (K87-K89)                                           |
| K87 | Tolowa                                                     |
| K88 | Big Lagoon Rancheria                                       |
| K89 | Elk Valley Rancheria                                       |
| A91 | Smith River Rancheria                                      |
|     | Tonkawa (K90-K93)                                          |
| K90 | Tonkawa Tribe of Indians of Oklahoma                       |
|     | Tygh (K94-K96)                                             |
| K94 | Tygh                                                       |
|     | Umatilla (K97)                                             |
| K97 | Confederated Tribes of the Umatilla Indian Reservation     |
|     | Umpqua (L01-L06)                                           |
| L01 | Cow Creek Band of Umpqua Indians of Oregon                 |
| L02 | Umpqua                                                     |
|     | Ute (L07-L14)                                              |
| L07 | Ute Indian Tribe of the Uintah and Ouray Reservation, Utah |
| L08 | Ute Mountain Ute Tribe                                     |
| L09 | Ute                                                        |
| L10 | Southern Ute Indian Tribe of the Southern Ute Reservation  |
|     | Wailaki (L15-L18)                                          |
| L15 | Wailaki                                                    |
|     | Walla Walla (L19-L21)                                      |
| L19 | Walla Walla                                                |
|     | Wampanoag (L22-L32)                                        |
| L22 | Wampanoag Tribe of Gay Head (Aquinnah)                     |
| L23 | Mashpee Wampanoag Tribe                                    |
| L24 | Wampanoag                                                  |
| L25 | Seaconeke Wampanoag                                        |
| L26 | Pocasset Wampanoag                                         |
| L27 | Herring Pond Wampanoag Tribe                               |
| L28 | Pokanoket (Royal House of Pokanoket)                       |
| L29 | Ponkapoag                                                  |
| L30 | Chappaquiddick Tribe of the Wampanoag Indian Nation        |
| L31 | Assonet Band of the Wampanoag Nation                       |

| Warm Springs (L33-L33)                               |             |
|------------------------------------------------------|-------------|
| L33 Confederated Tribes of Warm Springs              |             |
| L33 Comeditated Tribes of Warm Springs               |             |
| Wascopum (L34-L37)                                   |             |
| L34 Wascopum                                         |             |
|                                                      |             |
| Washoe (L38-L46)                                     |             |
| L38 Alpine                                           |             |
| L41 Washoe Tribe of Nevada and California            |             |
|                                                      |             |
| Wichita and Affiliated Tribes, Oklahoma (L47-        | L51)        |
| L47 Wichita                                          |             |
| L48 Keechi                                           |             |
| L49 Waco                                             |             |
| L50 Tawakonie                                        |             |
|                                                      |             |
| Wind River (L52-L55)                                 |             |
| L52 Wind River                                       |             |
|                                                      |             |
| Winnebago (L56-L65)                                  |             |
| L56 Winnebago Tribe of Nebraska                      |             |
| L57 Winnebago                                        |             |
|                                                      |             |
| Wintun (L66-L70)                                     |             |
| L66 Wintun                                           |             |
| L67 Cachil Dehe Band of Wintun Indians of the Colust | a Rancheria |
| L68 Cortina Indian Rancheria of Wintun Indians       |             |
| L69 Rumsey Indian Rancheria of Wintun Indians        |             |
|                                                      |             |
| Wintun-Wailaki (L71-L71)                             |             |
| L71 Grindstone Indian Rancheria of Wintun-Wailaki In | ndians      |
|                                                      |             |
| Wiyot (L72-L78)                                      |             |
| L72 Wiyot Tribe, California                          |             |
| L74 Blue Lake Rancheria                              |             |
|                                                      |             |
| Yakama (L79-L84)                                     |             |
| L79 Confederated Tribes and Bands of the Yakama Na   | tion        |
|                                                      |             |
| Yakama Cowlitz (L85-L91)                             |             |
| ** 1                                                 |             |
| L85 Yakama Cowlitz                                   |             |
|                                                      |             |
| Yaqui (L92)                                          |             |
|                                                      |             |

Yavapai Apache (M01-M6) Yavapai Apache Nation of the Camp Verde Indian Reservation M01 **Yokuts (M07-M15)** Picayune Rancheria of Chukchansi Indians M07 Tachi M08 Tule River Indian Tribe M09 Yokuts M10 Table Mountain Rancheria M11 Yuchi (M16-M21) Yuchi M16 Tla M17 Tla Wilano M18 Ani-stohini/Unami M19 Yuman (M22-M33) Cocopah Tribe of Arizona M22 Havasupai Tribe of the Havasupai Reservation M23 Hualapai Indian Tribe of the Hualapai Indian Reservation M24 Maricopa M25 Fort Mojave Indian Tribe of Arizona, California, and Nevada M26 Quechan Tribe of the Fort Yuma Indian Reservation M27 Yavapai-Prescott Tribe of the Yavapai Reservation M28 Yurok (M34-M40) Resighini Rancheria M34 Yurok Tribe M35 Not Used M39 Not Used M40 **Tribe Not Specified** American Indian M41 Native American M41 Tribal responses, not elsewhere classified M42 **ALASKA NATIVE** M44-R99 Alaska Native Not Specified (M44-M51)

# Alaska Native Not Specified (M44-M5 M44 Alaska Indian M47 Alaska Native

Alaskan Athabascan (M52-N27)

M52 Ahtna, Inc. Corporation

M53 Alaskan Athabascan

M54 Alatna Village M55 Alexander

M56 Allakaket Village

M57 Alanvik

M58 Anvik Village
M59 Arctic Village
M60 Beaver Village
M61 Birch Creek Tribe

M62 Native Village of Cantwell

M63 Chalkyitsik Village

M64 Chickaloon Native Village
 M65 Cheesh-Na Tribe (Chistochina)
 M66 Native Village of Chitina
 M67 Circle Native Community

M68 Cook Inlet M70 Copper River

M71 Village of Dot Lake

M72 Doyon

M73 Native Village of Eagle M74 Eklutna Native Village

M75 Evansville Village (Bettles Field)
M76 Native Village of Fort Yukon
M77 Native Village of Gakona

M78 Galena Village (Louden Village)

M79 Organized Village of Grayling (Holikachuk)

M80 Gulkana Village
M81 Healy Lake Village
M82 Holy Cross Village
M83 Hughes Village
M84 Huslia Village
M85 Village of Iliamna
M86 Village of Kaltag

M87 Native Village of Kluti Kaah (Copper Center)

M88 Knik Tribe

M89 Koyukuk Native Village M90 Lake Minchumina M91 Lime Village

M92 McGrath Native Village

M93 Manley Village Council (Manley Hot Springs)

M94 Mentasta Traditional Council
 M95 Native Village of Minto
 M96 Nenana Native Association

M97 Nikolai Village

M98 Ninilchik Village Traditional Council

Nondalton Village M99 Northway Village N01 Nulato Village N02 Pedro Bay Village N03 Rampart Village N04 Native Village of Ruby N05 Village of Salamatoff N06 Seldovia Village Tribe N07 Slana

N08

Shageluk Native Village N09 Native Village of Stevens N10 Village of Stony River N11

Takotna Village N12

Native Village of Tanacross N13 Native Village of Tanana N15

Tanana Chiefs N16

Native Village of Tazlina N17

Telida Village N18

Native Village of Tetlin N19

Tok N20

Native Village of Tyonek N21

Village of Venetie N22

Wiseman N23

Kenaitze Indian Tribe N24

#### Tlingit-Haida (N28-N55)

**Angoon Community Association** N28

Central Council of the Tlingit and Haida Indian Tribes N29

Chilkat Indian Village (Klukwan) N30 Chilkoot Indian Association (Haines) N31

Craig Community Association N32 **Douglas Indian Association** N33

Haida N34

Hoonah Indian Association N35

Hydaburg Cooperative Association N36

Organized Village of Kake N37 Organized Village of Kasaan N38 Ketchikan Indian Corporation N40 Klawock Cooperative Association N41

Pelican N43

Petersburg Indian Association N44 Organized Village of Saxman N45

Sitka Tribe of Alaska N46 Tenakee Springs N47

Tlingit N48

Wrangell Cooperative Association N49 Yakutat Tlingit Tribe N50 Sealaska Corporation (Southeast Alaska) N60 Skagway Village N65 Tsimshian (N56-N66) Metlakatla Indian Community, Annette Island Reserve N56 Tsimshian N57 Inupiat (N67-P29) American Eskimo N67 Eskimo N68 Greenland Eskimo N69 Inuit N75 Native Village of Ambler N79 Village of Anaktuvuk Pass N81 Inupiat Community of the Arctic Slope N82 **Arctic Slope Corporation** N83 Atgasuk Village (Atkasook) N84 Native Village of Barrow Inupiat Traditional Government N85 Bering Straits Inupiat N86 Native Village of Brevig Mission N87 Native Village of Buckland N88 Chinik Eskimo Community (Golovin) N89 Native Village of Council N90 Native Village of Deering N91 Native Village of Elim N92 Native Village of Diomede (Inalik) N94 Inupiat (Inupiaq) N96 Kaktovik Village (Barter Island) N97 Kawerak N98 Native Village of Kiana N99 Native Village of Kivalina P01 Native Village of Kobuk P02 Native Village of Kotzebue P03 Native Village of Koyuk P04 Nana Inupiat P07 Native Village of Noatak P08 Nome Eskimo Community P09 Noorvik Native Community P10 Native Village of Nuiqsut (Nooiksut) P11 Native Village of Point Hope P12 Native Village of Point Lay P13

Native Village of Selawik

Native Village of Shaktoolik

P14

P15

| P16 | Native Village of Shishmaref                          |
|-----|-------------------------------------------------------|
| P17 | Native Village of Shungnak                            |
| P18 | Village of Solomon                                    |
| P19 | Native Village of Teller                              |
| P20 | Native Village of Unalakleet                          |
| P21 | Village of Wainwright                                 |
| P22 | Native Village of Wales                               |
| P23 | Native Village of White Mountain                      |
| P25 | Native Village of Mary's Igloo                        |
| P26 | King Island Native Community                          |
| P36 | Chevak Native Village                                 |
| P37 | Native Village of Mekoryuk                            |
| 137 |                                                       |
|     | Yup'ik (P30-R10)                                      |
| P30 | Native Village of Gambell                             |
| P31 | Native Village of Savoonga                            |
| P32 | Siberian Yupik                                        |
| P38 | Akiachak Native Community                             |
| P39 | Akiak Native Community                                |
| P40 | Village of Alakanuk                                   |
| P41 | Native Village of Aleknagik                           |
| P42 | Yupiit of Andreafski                                  |
| P43 | Village of Aniak                                      |
| P44 | Village of Atmautluak                                 |
| P45 | Orutsararmiut Native Village (Bethel)                 |
| P46 | Village of Bill Moore's Slough                        |
| P47 | Bristol Bay                                           |
| P48 | Calista                                               |
| P49 | Village of Chefornak                                  |
| P50 | Native Village of Hamilton                            |
| P51 | Native Village of Chuathbaluk                         |
| P52 | Village of Clark's Point                              |
| P53 | Village of Crooked Creek                              |
| P54 | Curyung Tribal Council (Native Village of Dillingham) |
| P55 | Native Village of Eek                                 |
| P56 | Native Village of Ekuk                                |
| P57 | Ekwok Village                                         |
| P58 | Emmonak Village                                       |
| P59 | Native Village of Goodnews Bay                        |
| P60 | Native Village of Hooper Bay (Naparagamiut)           |
| P61 | Iqurmuit Traditional Council                          |
| P62 | Village of Kalskag                                    |
| P63 | Native Village of Kasigluk                            |
| P64 | Native Village of Kipnuk                              |
| P65 | New Koliganek Village Council                         |
|     |                                                       |

Native Village of Kongiganak P66 Village of Kotlik P67 Organized Village of Kwethluk P68 Native Village of Kwigillingok P69 Levelock Village P70 Village of Lower Kalskag P71 Manokotak Village P72 Native Village of Marshall (Fortuna Ledge) P73 Village of Ohogamiut P74 Asa'carsarmiut Tribe P75 Naknek Native Village P76 Native Village of Napaimute P77 Native Village of Napakiak P78 Native Village of Napaskiak P79 Newhalen Village P80 New Stuyahok Village P81 Newtok Village P82 Native Village of Nightmute P83 Native Village of Nunapitchuk P84 Oscarville Traditional Village P85 Pilot Station Traditional Village P86 Native Village of Pitka's Point P87 Platinum Traditional Village P88 Portage Creek Village (Ohgsenakale) P89 Native Village of Kwinhagak P90 Village of Red Devil P91 Native Village of Saint Michael P92 Native Village of Scammon Bay P93 Native Village of Nunam Iqua (Sheldon's Point) P94 Village of Sleetmute P95 **Stebbins Community Association** P96 Traditional Village of Togiak P97 Nunakauyarmiut Tribe (Toksook Bay) P98 **Tuluksak Native Community** P99 Native Village of Tuntutuliak R01 Native Village of Tununak R02 Twin Hills Village R03 Yup'ik (Yup'ik Eskimo) R<sub>0</sub>4 Native Village of Georgetown R06 Algaaciq Native Village (St. Mary's) R07 Umkumiute Native Village R08

#### **Aleut R11-R99**

Chuloonawick Native Village

R11 Aleut

R09

R11 American Aleut

R16 Alutiiq

R17 Native Village of Afognak R23 Native Village of Tatitlek

R24 Ugashik Village R28 Bristol Bay Aleut

R29 Chignik Bay Tribal Council (Native Village of Chignik)

R30 Chignik Lake Village

R31 Egegik Village
R32 Igiugig Village
R33 Ivanoff Bay Village
R34 King Salmon Tribe
R35 Kokhanok Village

R36 Native Village of Perryville R37 Native Village of Pilot Point R38 Native Village of Port Heiden

R43 Native Village of Chanega (Chenega)

R44 Chugach Aleut R45 Chugach Corporation

R46 Native Village of Nanwalek (English Bay)

R47 Native Village of Port Graham R51 Native Village of Eyak (Cordova)

R55 Native Village of Akhiok R56 Agdaagux Tribe of King Cove R57 Native Village of Karluk R58 Native Village of Kanatak

R59 Kodiak R60 Koniag Aleut

R61 Native Village of Larsen Bay

R62 Village of Old Harbor
R63 Native Village of Ouzinkie
R64 Native Village of Port Lions
R65 Lesnoi Village (Woody Island)

R66 Sun'aq Tribe of Kodiak

R67 Sugpiaq

R75 Native Village of Akutan

R76 Aleut Corporation
R79 Native Village of Atka
R80 Native Village of Belkofski

R81 Native Village of Chignik Lagoon

R82 King Cove

R83 Native Village of False Pass
R84 Native Village of Nelson Lagoon
R85 Native Village of Nikolski
R86 Pauloff Harbor Village

Qagan Tayagungin Tribe of Sand Point Village R87 Qawalangin Tribe of Unalaska R88 Saint George Island R89 Saint Paul Island R90 South Naknek Village R92 Unangan (Unalaska) R93 Native Village of Unga R95 Kaguyak Village R96 Not Used R99

#### **CANADIAN AND LATIN AMERICAN INDIAN**

#### Canadian and French American Indian (T01-V23)

T01 Canadian Indian
T02 French Canadian/French American Indian
T03 Abenaki Canadian

T04 Acadia Band T05 Ache Dene Koe T06 Ahousaht

T07 Alderville First Nation T08 Alexandria Band

T09 Algonquins of Barriere Lake T10 Batchewana First Nation T11 Beardys and Okemasis Band

T12 Beausoleil
T13 Beecher Bay
T14 Beothuk

T15 Bella Coola (Nuxalk Nation)

T16 Big Cove T17 Big Grassy

T18 Bigstone Cree Nation T19 Bonaparte Band

T20 Boston Bar First Nation

T21 Bridge River

T22 Brokenhead Ojibway Nation

T23 Buffalo Point Band

T24 Caldwell

T25 Campbell River Band T26 Cape Mudge Band

T27 Carcross/Tagish First Nation

T28 Caribou

T29 Carrier Nation

T30 Carry the Kettle Band

T31 Cheam Band

T32 Chemainus First Nation

T33 Chilcotin Nation

T34 Chippewa/Ojibwe Canadian

T35 Chippewa of Sarnia
T36 Chippewa of the Thames

T37 Clayoquot

T38 Cold Lake First Nations

T39 Coldwater Band
T40 Comox Band
T41 Coquitlam Band
T42 Cote First Nation

T43 Couchiching First Nation

T44 Cowessess Band

T45 Cowichan
T46 Cree Canadian

T47 Cross Lake First Nation
T48 Curve Lake Band

T49 Dene Canadian

T50 Dene Band Nwt (Nw Terr.)

T51 Ditidaht Band

T52 Dogrib

T53 Eagle Lake Band T54 Eastern Cree

T55 Ebb and Flow Band

T56 English River First Nation

T57 Eskasoni
T58 Esquimalt
T59 Fisher River
T60 Five Nations

T61 Fort Alexander Band T62 Garden River Nation

T63 Gibson Band T64 Gitksan

T65 Gitlakdamix Band

T66 Grassy Narrows First Nation

T67 Gull Bay Band
T68 Gwichya Gwich'in
T69 Heiltsuk Band
T70 Hesquiaht Band
T71 Hiawatha First Nation

T72 Hope Band (Chawathill Nation)

T73 Huron

T74 Huron of Lorretteville
T75 Innu (Montagnais)
T76 Interior Salish

T77 James Bay Cree

T78 James Smith Cree Nation
T79 Kahkewistahaw First Nation

T80 Kamloops Band
T81 Kanaka Bar
T82 Kanesatake Band
T83 Kaska Dena

T84 Keeseekoose Band T85 Kincolith Band T86 Kingsclear Band

T87 Kitamaat

T88 Kitigan Zibi Anishinabeg
T89 Klahoose First Nation

T90 Kwakiutl
T91 Kyuquot Band
T92 Lakahahmen Band
T93 Lake Manitoba Band
T94 Lake St. Martin Band
T95 Lennox Island Band
T96 Liard River First Nation

T97 Lillooet

T98 Little Shuswap Band
T99 Long Plain First Nation
U01 Lower Nicola Indian Band
U02 Malahat First Nation
U03 Matachewan Band
U04 Mcleod Lake

U05 Metis

U06 Millbrook First Nation
U07 Mississaugas of the Credit
U08 Mohawk Bay of Quinte
U09 Mohawk Canadian
U10 Mohawk Kahnawake
U11 Mohican Canadian
U12 Musqueam Band

U13 Namgis First Nation (Nimpkish)

U14 Nanaimo (Snuneymuxw) U15 Nanoose First Nation

U16 Naskapi

U17 Nation Huronne Wendat U18 Nipissing First Nation

U19 North Thompson Band (Simpcw First Nation)

U20 N'Quatqua (Anderson Lake)
U21 Nuu-chah-nulth (Nootka)

U22 Odanak

U23 Ohiaht Band

U24 Oneida Nation of the Thames U25 Opaskwayak Cree Nation

U26 Osoyoos Band

U27 Pacheedaht First Nation

U28 Pauquachin
U29 Peepeekisis
U30 Peguis
U31 Penelakut
U32 Penticton
U33 Pine Creek
U34 Plains Cree

U35 Rainy River First Nations

U36 Red Earth Band

U37 Restigouche (Listugaj First Nation)

U38 Roseau River U39 Saddle Lake

U40 Sakimay First Nations
U41 Sandy Bay Band
U42 Sarcee (Sarci)

U43 Saugeen

U44 Saulteau First Nations

U45 Saulteaux U46 Seabird Island

U47 Sechelt

U48 Seine River First Nation

U49 Serpent River U50 Seton Lake

U51 Shoal Lake Cree Nation

U52 Shuswap
U53 Similkameen
U54 Siksika Canadian
U55 Six Nation Canadian

U56 Six Nations of the Grand River

U57 Skawahlook First Nation
U58 Skeetchestn Indian Band
U59 Skookum Chuck Band

U60 Skowkale U61 Skuppah

U62 Skwah First Nation
U63 Skway First Nation
U64 Songhees First Nation
U65 Soowahlie First Nation
U66 Spuzzum First Nation
U67 Squamish Nation

Stanjikoming First Nation U68 Sto:lo Nation U69 Stone U70 Sucker Creek First Nation U71 Swampy Cree U72 Tahltan U73 Taku River Tlingit U74 Tete De Boule (Attikamek) U75 Thompson U76 Tobacco Plains Band U77 **Tobique First Nation** U78 **Toquaht** U79 **Tsartlip** U80 **Tsawout First Nation** U81 Tseycum U82 Uchucklesaht U83 Ucluelet First Nation U84 **Vuntut Gwitchin First Nation** U85 Wabauskang First Nation U86 Walpole Island U87 Wasauksing First Nation U88 Waywayseecappo First Nation U89 West Bay Band U90 White Bear Band U91 Whitefish Lake Band U92 Wikwemikong U93 Wolf Lake Band U94 Woodland Cree First Nation U95 Woodstock First Nation U96 Xaxli'p First Nation (Fountain Band) U97 Canadian Indian, not elsewhere classified U98 **Central American Indian (V24-V83)** Central American Indian V24 Cakchiquel V25 Choco V27 Not used V28 Guaymi V29 Kanjobal V30 Kekchi V31 Kuna Indian V32 Lenca V33 Maya Central American V34

Miskito

Pipil

V35

V36

V37 Quiche V38 Rama V39 Sumo

Belize Indian V40 Costa Rica Indian V41 Dominican Indian V42 El Salvador Indian V43 Guatemala Indian V44 Honduras Indian V45 Nicaragua Indian V46 Panama Indian V47 Puerto Rican Indian V48

#### Mexican American Indian (V84-W66)

V84 Mexican American Indian

Amuzgo V85 Auraca V86 Aztec V87 Chatino V88 Chinantec V89 Chocho V90 Concho V91 Cora V92 Couhimi V93 Cuicatec V94 Huastec V95 Huave V96 Huichol V97 Ixcatec V98 Lacandon V99 Lagunero W01 Maya W02 Mazahua W03 Mazatec W04 Mixe W05 Mixtec W06 Nahuatl W07 Olmec W08 Opata W09 Otomi W10

W13 Tarahumara (Raramuri) W14 Tarasco (Purepecha)

Seri

Popoluca

W15 Tepehua

W11

W12

W16 Tequistlatec
W17 Tlapanec
W18 Tojolabal
W19 Toltec

W20 Triqui (Trique)

W21 Tzeltal
W22 Tzotzil
W25 Zapotec
W26 Zoque

W27 Mexican American Indian, not elsewhere classified

#### South American Indian (W67-X24)

W67 South American Indian

W68 Ache Indian W69 Amazon Indian W70 Andean Indian

W71 Mapuche (Araucanian)

W72 Arawak
W73 Aymara
W74 Canela
W75 Guarani
W76 Inca

W77 Maya South American

W78 Quechua
W79 Quichua
W81 Tehuelche
W82 Tupi
W83 Zaporo

W84 Argentinean Indian
W85 Bolivian Indian
W86 Brazilian Indian
W87 Chilean Indian
W88 Colombian Indian
W89 Ecuadorian Indian

W90 Guyanese South American Indian

W91 Paraguayan Indian W92 Peruvian Indian W94 Uruguayan Indian W95 Venezuelan Indian

W96 South American Indian, not elsewhere classified

#### Spanish American Indian (X25)

X25 Spanish American Indian

#### 600-699 NATIVE HAWAIIAN AND OTHER PACIFIC ISLANDER

Native Hawaiian and Other Pacific Islander (Checkbox)

Native Hawaiian (Detailed Checkbox)

602 Samoan (Detailed Checkbox)

603 Chamorro (Detailed Checkbox)

Tongan (Detailed Checkbox)

605 Fijian (Detailed Checkbox)

606 Marshallese (Detailed Checkbox)

607 Other Pacific Islander (Detailed Checkbox)

608-610 Not Used

<u>611-630</u> <u>POLYNESIAN</u>

611 Cook Islander

**Easter Islander** Rapa Nuian

**613 French Polynesian** 613 Marquesas Islander

Tuamotuan

614 Maori

615Native Hawaiian615Kanaka Maoli615Hawaiian

616 Niuean

Part Hawaiian

618 Rotuman

619 Samoan

American Samoan

| 620            | Tahitian              |
|----------------|-----------------------|
| 621            | Tongan                |
| 622            | Tokelauan             |
| 623            | Tuvaluan              |
| 623            | Ellis Islander        |
| 624            | Wallisian and Futunan |
| 624            | Futunan               |
| 624            | Wallisian             |
| 624            | Wallis Islander       |
| 625-630        | Not Used              |
| <u>631-660</u> | MICRONESIAN           |
| 631            | Caroline Islander     |
| 632            | Chamorro              |
| 632            | Chamoru               |
| 633            | Chuukese              |
| 633            | Polowatese            |
| 633            | Nomoi                 |
| 634            | Guamanian             |
| 635            | I-Kiribati            |
| 635            | Gilbertese            |
| 635            | Banaba                |
| 635            | Tarawa                |
| 636            | Kosraean              |
| 637            | Marshallese           |
| 637            | Ailinglaplap          |
| 637            | Arno                  |
| 637            | Jaluit                |
| 637            | Majuro                |
| 638            | Bikinian              |
| 639            | Ejit                  |
| 640            | Kili                  |
| 641            | Mili                  |

Enewetak Islander 642 643 Ujelang 644 Ebeye Kwajalein Islander 645 646 Nauruan 647 Northern Mariana Islander 647 Rotanese Tinian Islander 647 648 Palauan 649 Pohnpeian Kolonia 649 Mokilese/Mortlockese 649 650 Saipanese 651 Yapese 651 Ulithian 651 Woleai 651 Reweleya Colonia 651 Not Used 652-660 <u>661-670</u> **MELANESIAN** 661 Fijian 662 Papua New Guinean 663 **Solomon Islander** 663 Kukumu 664 Ni-Vanuatu New Hebrides Islander 664 665 **New Caledonian** 665 Kanak 666-670 Not Used

# 671-677 OTHER NATIVE HAWAIIAN OR PACIFIC ISLANDER 671 Polynesian

672 Micronesian

Federated States of Micronesia Islander

673 Melanesian

674 Pacific Islander

675 Other Polynesian
675 Norfolk Islander
675 Pitcairn Islander
675 Nukuoran
675 Kapingmarangi
675 Kirinese

676 Other Micronesian

**Other Melanesian**Toga Islander

678-699 Not Used

## **SOME OTHER RACE, ETHNICITY, OR ORIGIN**

700 Some Other Race, Ethnicity, or Origin (Checkbox)

**701 Aborigines** 701 Aborigine

**702** Aruban 702 Aruba

702 Aruba Islander

703Belizean703Belice703Belicean703Belician703Belise703Belisean703Belisean703Belize

703 Belize Islander703 British Hondoruan

| <b>704</b> 704 | <b>Bermudan</b><br>Bermuda |
|----------------|----------------------------|
| 705            | Brazilian                  |
| 705            | Brasilian                  |
| 705            | Brazil                     |
| 706            | Cabo Verdean               |
| 706            | Brava                      |
| 706            | Bravo                      |
| 706            | Cabo Verde                 |
| 706            | Cape Verde                 |
| 706            | Cape Verdean               |
| 706            | Cabo Verde Islander        |
| 706            | Cabo Verdian               |
| 706            | Cape Verde Islander        |
| 706            | Cape Verdian               |
| 707            | Comorian                   |
| 707            | Comoros                    |
| 708            | Guyanese                   |
| 708            | Guyana                     |
|                | •                          |
| 709            | Irani                      |
| 709            | Parsee                     |
| 709            | Parsi                      |
| 710            | Mauritanian                |
| 710            | Mauritania                 |
| /10            | Tradituma                  |
| 711            | Sudanese                   |
| 711            | Sudan                      |
| 711            | Bari                       |
| 712            | Surinamese                 |
| 712            | Suriname                   |
| 712            | Suriname Indian            |
| 712            | Surinamer                  |
| 712            | Surinamese Indian          |
| 712            | Dutch Guiana               |
| 713            | Turkic                     |
| 713            | Yakut                      |
|                | Bashkir                    |
| 713            | Dasiikii                   |

| 713                                                                   | Chuvash                                                                                                                               |
|-----------------------------------------------------------------------|---------------------------------------------------------------------------------------------------------------------------------------|
| 713                                                                   | Gagauz                                                                                                                                |
| 713                                                                   | Karachay                                                                                                                              |
| 713                                                                   | Harachay                                                                                                                              |
| F1.4                                                                  | A                                                                                                                                     |
| 714                                                                   | Amerasian                                                                                                                             |
|                                                                       |                                                                                                                                       |
| 715                                                                   | Eurasian                                                                                                                              |
|                                                                       |                                                                                                                                       |
| 716                                                                   | Brown                                                                                                                                 |
| 716                                                                   | Castano                                                                                                                               |
| 716                                                                   | Moreno                                                                                                                                |
| 716                                                                   | Chocolate                                                                                                                             |
| 716                                                                   | Light Brown                                                                                                                           |
|                                                                       |                                                                                                                                       |
| 717                                                                   | Coffee                                                                                                                                |
|                                                                       |                                                                                                                                       |
| 718                                                                   | Indian                                                                                                                                |
| 718                                                                   | Indio                                                                                                                                 |
| /10                                                                   | maio                                                                                                                                  |
| -10                                                                   | Biracial                                                                                                                              |
| 719                                                                   | Diraciai                                                                                                                              |
|                                                                       |                                                                                                                                       |
| 720                                                                   | Creole                                                                                                                                |
|                                                                       |                                                                                                                                       |
|                                                                       |                                                                                                                                       |
| 721                                                                   | Half-Breed                                                                                                                            |
| 721                                                                   | Half-Breed                                                                                                                            |
| 721<br>722                                                            | Half-Breed Interracial                                                                                                                |
|                                                                       |                                                                                                                                       |
| 722                                                                   |                                                                                                                                       |
| 722<br>723                                                            | Interracial                                                                                                                           |
| <b>722 723</b> 723                                                    | Interracial  Mixed Blend                                                                                                              |
| <b>722 723</b> 723 723                                                | Interracial  Mixed Blend Heinz                                                                                                        |
| <b>722 723</b> 723 723 723 723                                        | Interracial  Mixed Blend Heinz Melanges                                                                                               |
| <b>722 723</b> 723 723 723 723 723                                    | Interracial  Mixed Blend Heinz Melanges Mixture                                                                                       |
| <b>722 723</b> 723 723 723 723 723 723                                | Interracial  Mixed Blend Heinz Melanges Mixture Mutt                                                                                  |
| <b>722 723</b> 723 723 723 723 723 723 723 723                        | Interracial  Mixed Blend Heinz Melanges Mixture Mutt Wesort                                                                           |
| <b>722 723</b> 723 723 723 723 723 723 723 723 723                    | Interracial  Mixed Blend Heinz Melanges Mixture Mutt Wesort Melungeon                                                                 |
| <b>722 723</b> 723 723 723 723 723 723 723 723                        | Interracial  Mixed Blend Heinz Melanges Mixture Mutt Wesort                                                                           |
| <b>722 723</b> 723 723 723 723 723 723 723 723 723                    | Interracial  Mixed Blend Heinz Melanges Mixture Mutt Wesort Melungeon                                                                 |
| <b>722 723</b> 723 723 723 723 723 723 723 723 723                    | Interracial  Mixed Blend Heinz Melanges Mixture Mutt Wesort Melungeon Combination  Multicultural                                      |
| <b>722 723</b> 723 723 723 723 723 723 723 723 723 723                | Interracial  Mixed Blend Heinz Melanges Mixture Mutt Wesort Melungeon Combination                                                     |
| 722 723 723 723 723 723 723 723 723 723                               | Interracial  Mixed Blend Heinz Melanges Mixture Mutt Wesort Melungeon Combination  Multicultural                                      |
| <b>722 723</b> 723 723 723 723 723 723 723 723 723 724 724            | Interracial  Mixed Blend Heinz Melanges Mixture Mutt Wesort Melungeon Combination  Multicultural Bicultural                           |
| <b>722 723</b> 723 723 723 723 723 723 723 723 723 <b>724</b> 724 724 | Interracial  Mixed Blend Heinz Melanges Mixture Mutt Wesort Melungeon Combination  Multicultural Bicultural Multiethnic               |
| <b>722 723</b> 723 723 723 723 723 723 723 723 723 724 724 724 724    | Interracial  Mixed Blend Heinz Melanges Mixture Mutt Wesort Melungeon Combination  Multicultural Bicultural Multiethnic Multinational |
| 722 723 723 723 723 723 723 723 723 723                               | Interracial  Mixed Blend Heinz Melanges Mixture Mutt Wesort Melungeon Combination  Multicultural Bicultural Multiethnic Multinational |
| <b>722 723</b> 723 723 723 723 723 723 723 723 723 724 724 724 724    | Interracial  Mixed Blend Heinz Melanges Mixture Mutt Wesort Melungeon Combination  Multicultural Bicultural Multiethnic Multinational |

| 725                                    | Multi                                                                                    |
|----------------------------------------|------------------------------------------------------------------------------------------|
| 725                                    | Multicolor                                                                               |
| 725                                    | Octoroon                                                                                 |
| 725                                    | Quadroon                                                                                 |
|                                        | Rainbow                                                                                  |
| 725                                    |                                                                                          |
| 725                                    | Triracial                                                                                |
|                                        |                                                                                          |
| 726                                    | Mulatto                                                                                  |
| 726                                    | Mulato                                                                                   |
|                                        |                                                                                          |
| 727                                    | Other Race                                                                               |
| 727                                    | Alguna otra raza                                                                         |
| 727                                    | Alguna otra                                                                              |
| 727                                    | Alguna                                                                                   |
| 727                                    | Other                                                                                    |
|                                        | Otra                                                                                     |
| 727                                    | Otro                                                                                     |
| 727                                    | 040                                                                                      |
| 727                                    | Some other race                                                                          |
| 727                                    | Two or more races                                                                        |
|                                        |                                                                                          |
| 728                                    | Caribbean                                                                                |
|                                        |                                                                                          |
|                                        |                                                                                          |
| 729                                    | Cavman Islander                                                                          |
| 729                                    | Cayman Islander                                                                          |
|                                        | •                                                                                        |
| 729<br>730                             | Cayman Islander  North American                                                          |
| 730                                    | North American                                                                           |
| 730<br>731                             | North American<br>Georgia                                                                |
| 730                                    | North American                                                                           |
| 730<br>731                             | North American  Georgia  Georgian                                                        |
| 730<br>731                             | North American<br>Georgia                                                                |
| <b>730 731</b> 731                     | North American  Georgia  Georgian                                                        |
| <b>730 731</b> 731                     | North American  Georgia  Georgian                                                        |
| 730<br>731<br>731<br>732               | North American  Georgia  Georgian  Indigenous                                            |
| 730<br>731<br>731<br>732<br>733        | North American  Georgia  Georgian  Indigenous                                            |
| 730<br>731<br>731<br>732               | North American  Georgia Georgian  Indigenous  Alaska                                     |
| 730<br>731<br>731<br>732<br>733<br>734 | North American  Georgia Georgian  Indigenous  Alaska  Dakota                             |
| 730<br>731<br>731<br>732<br>733        | North American  Georgia Georgian  Indigenous  Alaska                                     |
| 730<br>731<br>731<br>732<br>733<br>734 | North American  Georgia Georgian  Indigenous  Alaska  Dakota  Hawaii                     |
| 730<br>731<br>731<br>732<br>733<br>734 | North American  Georgia Georgian  Indigenous  Alaska  Dakota                             |
| 730<br>731<br>731<br>732<br>733<br>734 | North American  Georgia Georgian  Indigenous  Alaska  Dakota  Hawaii  Illinois           |
| 730<br>731<br>731<br>732<br>733<br>734 | North American  Georgia Georgian  Indigenous  Alaska  Dakota  Hawaii                     |
| 730 731 731 732 733 734 735 736        | North American  Georgia Georgian  Indigenous  Alaska  Dakota  Hawaii  Illinois           |
| 730 731 731 732 733 734 735 736        | North American  Georgia Georgian  Indigenous  Alaska  Dakota  Hawaii  Illinois           |
| 730 731 731 732 733 734 735 736 737    | North American  Georgia Georgian  Indigenous  Alaska  Dakota  Hawaii  Illinois  Not Used |
| 730 731 731 732 733 734 735 736 737    | North American  Georgia Georgian  Indigenous  Alaska  Dakota  Hawaii  Illinois  Not Used |

740 Mississippi

741 Pennsylvania

742 Aryan

743 Guyanese Indian

744 Indo Fijian

745-799 Not Used

#### **<u>800-899</u> <u>Edit Generated Codes (Not Used by Coders)</u>**

White American

801 Middle Eastern or North African American

Hispanic, Latino, or Spanish American

803 Black American

804 Asian American

Not Used

806 Pacific Islander American

807 Some Other Race, Ethnicity, or Origin American

808-899 Not Used

### 900-999 UNCODEABLE AND OTHER RESPONSES

900-993 Not Used

994 U.S.

994 Estados Unidos

994 EE UU 994 US 994 USA

994 U.S. of America

994 Alabama 994 Arizona 994 Arkansas

California 994 Colorado 994 Connecticut 994 District of Columbia 994 DC 994 Washington DC 994 Florida 994 Idaho 994 Indiana 994 Kentucky 994 Louisiana 994 Maine 994 Maryland 994 Massachusetts 994 Minnesota 994 Missouri 994 Montana 994 Nebraska 994 Nevada 994 New Hampshire 994 New Jersey 994 New Mexico 994 New York 994 North Carolina 994 North Dakota 994 Ohio 994 Oklahoma 994 Oregon 994 Rhode Island 994 South Carolina 994 South Dakota 994 Tennessee 994 Texas 994 Texan 994 Utah 994 Vermont 994 Virginia 994 Washington 994 West Virginia 994 Wisconsin 994 Wyoming 994

#### 995 American

| 996 | Uncodeable  |
|-----|-------------|
| 996 | Adopted     |
| 996 | Do not know |
| 996 | Nacido      |
| 996 | None        |
| 996 | Refused     |
| 996 | Unknown     |
|     |             |

### 997 Deferred

# 998 Religious Responses998 Adventist

998 Agnostic 998 Apostolic 998 Ashkenazi 998 Athiest 998 Bahai 998 **Baptist** 998 Brethren 998 Buddhist 998 Catholic 998 Christian

998 Christian Scientist998 Congregationalist

998 Episcopal 998 Evangelist 998 Hebrew 998 Hindu 998 Islam

998 Jehovahs Witness

998Jewish998Judeo998Judiasm

998 Latter Day Saint

998 Lutheran 998 Methodist 998 Morman 998 Muslim 998 Orthodox 998 Pentecostal 998 Presbyterian 998 Protestant 998 Quaker

998 Roman Catholic

998 Semitic

| 998 | Seventh Day Adventist |
|-----|-----------------------|
| 998 | Unitarian             |
| 998 | Zoroastrian           |
| 999 | Not Used              |

### Appendix F. Census Tract-Level Allocation of 2015 NCT Sample for Six Race/Ethnic Group Strata

## Designing and Mapping a Diverse Sample of Race and Ethnic Groups for the 2015 National Content Test

Nicholas Jones and Derek Breese (Population Division), Michael Bentley, Sarah Konya, and Kelly Mathews (Decennial Statistical Studies Division), U.S. Census Bureau

Lakewood, CO

Presented at the Annual Meeting of the Population Association of America Washington, DC March 31 - April 2, 2016

#### Distribution of 2015 NCT Sample Tracts The table below displays the estimated number of

census tracts, housing units, population, and race/ethnic group percentages in each of the six race/ethnic strata, using 2009-2013 5-Year ACS data.

|                            | MENA<br>Stretum | AIAN      | Aster(NHP)<br>Streture | Disch<br>Statum | Hapanic<br>Stratum | All Other<br>Stretum |
|----------------------------|-----------------|-----------|------------------------|-----------------|--------------------|----------------------|
| Number of<br>Traots        | We              | (65       | 0,386                  | 13,600          | 100                | 45,208               |
| Number of<br>Housing Units | 1,01007         | 189.00    | 10.000,000             | U placines      | 8390.307           | 75,000,000           |
| Population                 | 3,112719        | \$196,001 | 30,000,014             | 4(0),67         | 21,04,075          | 18,9654              |
| MENA %                     | 19.1            | 0.3       | 2.2                    | 1.5             | 11                 | 0.9                  |
| AIAN %                     | 1:0             | 26.5      | 13                     | 1.1             | 14                 | 12                   |
| Asian / NHPI %             | 54.2            | 2.9       | 36.4                   | 2.6             | 3.3                | 3.4                  |
| Black %                    | 9.4             | 8.9       | 2.0                    | 53.5            | 7.1                | 5.7                  |
| Hispanio %                 | 15.5            | 27        | 25.0                   | 38.1            | 72.5               | 8.9                  |

Source: Jones, N., Bentley, M., Konya, S., and Pratt, B. (20)

### **Illustrating Sampling Strata**

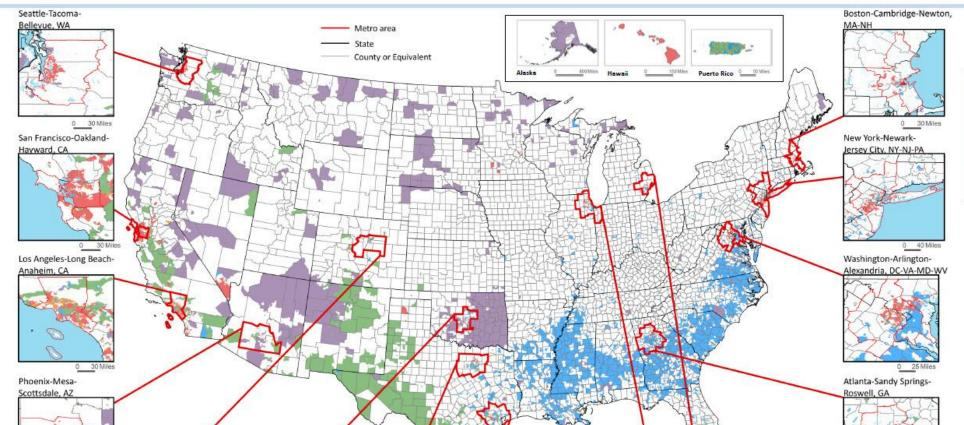
The use of a multi-strata oversample of key population groups enables us to gain a broader and deeper universe of diverse population groups across the country. The large map of the United States, to the left, illustrates how the sample was allocated for each of the six race/ethnic strata across the country. A series of smaller inset maps provide a close-up of the sample for selected metro areas

The tracts shaded in orange illustrate the Middle Eastern or North African stratum. The tracts shaded in purple illustrate the American Indian or Alaska Native stratum. The tracts shaded in red illustrate the Asian/Native Hawaiian or Other Pacific Islander stratum. The tracts shaded in blue illustrate the Black or African American stratum. The tracts shaded in green illustrate the Hispanic or Latino stratum. The All Other Groups stratum is shaded in white.

This diverse sample yields critical data to evaluate the 2015 NCT's key research questions. These data will inform Census Bureau recommendations on the collection and classification of race/ethnicity data for the 2020 Census.

### Next Steps for Research

This poster illuminates how the 2015 NCT sampling strategy enabled Census Bureau researchers to obtain a diverse, nationally representative sample for this critical research. The 2015 NCT provides a wealth of data to make informed recommendations for the race/ethnicity question(s) on the 2020 Census. This will enable the Census Bureau to provide the most accurate and relevant data possible about our changing and diversifying nation.



Middle Eastern or North African (MENA) Stratum: Tracts where the percentage of people in the tract who identify as MENA was 10 percent or more.

American Indian or Alaska Native (AIAN) Stratum: Tracts where the percentage of people in the tract who identify as AIAN was 10 percent or more.

Asian / Native Hawaiian or Other Pacific Islander (NHPI) Stratum: Tracts where the percentage of people in the tract who identify as Asian or NHPI was 15 percent or more

Black or African American Stratum: Tracts where the percentage of people in the tract who identify as Black or African American was 25 percent or more.

Hispanic or Latino Stratum: Tracts where the percentage of people in the tract who identify as Hispanic or Latino was 45 percent or more.

All Other Groups Stratum: The remaining tracts that do not fall into one of the previous strata.

U.S. CENSUS BUREAU

Denver-Aurora-Dallas-Fort Worth-Houston-The Woodlands-Chicago-Naperville-Detroit-Warren-Miami-Fort Lauderdale-Sugar Land Elgin, IL-IN-W Dearborn, MI Arlington, TX

250 Miles

United States" U.S. Department of Commerce

Introduction

for Internet and self-response.

racial/ethnic diversity.

2015 NCT Sample

the following criteria:

During 2015, the U.S. Census Bureau undertook a

units to test census questionnaire content and to

comprehensive national study of 1.2 million housing

obtain nationwide measurements of response rates

One of the objectives of the 2015 National Content Test (NCT) research was to test alternative versions of race and ethnic questions to improve question design and data quality for the 2020 Census. The goal for this research is to develop ways to produce more accurate

and relevant data, which reflect our nation's changing

U.S. Census Bureau researchers developed a complex sampling strategy to ensure the 2015 NCT accurately reflected the nation as a whole. This poster showcases

Households were stratified into one of six race/ethnic strata, based on race, ancestry, and Hispanic origin

The sample selection was done sequentially, based on

data from 2010 Census data and 2009-2013 5-Year

Designing and Mapping a Diverse

the dynamics of the design for the six different

explains how the NCT sample was produced.

American Community Survey (ACS) data.

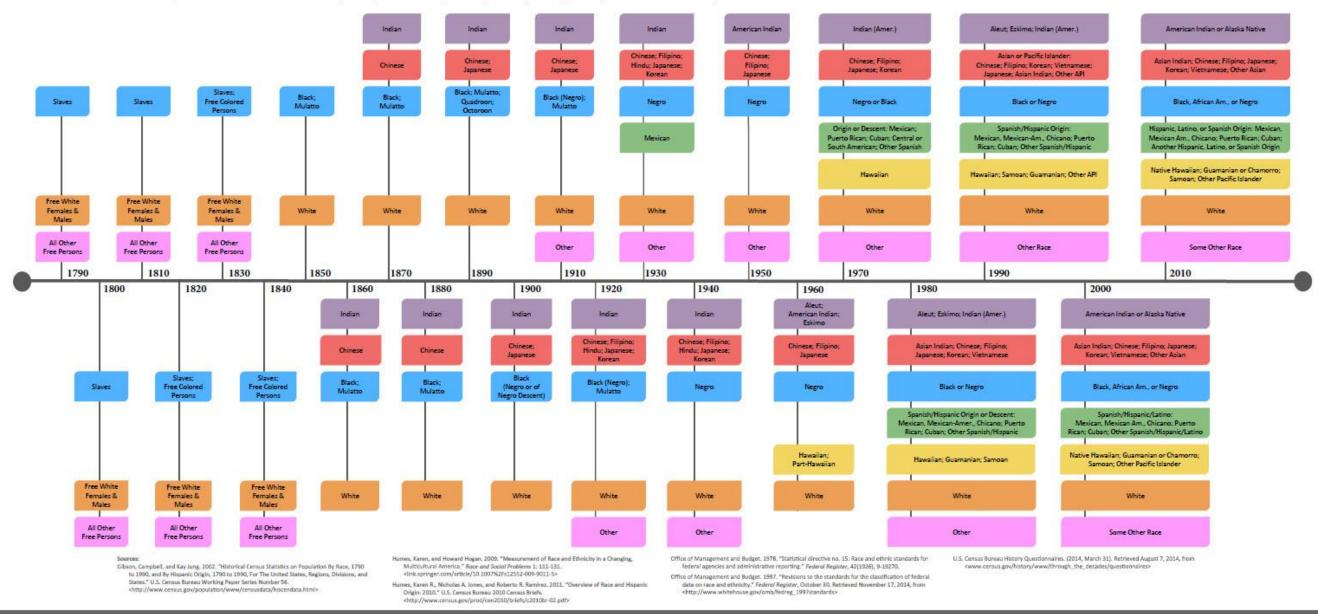
race/ethnic strata employed in the research and

This poster is released to inform interested parties of ongoing research and to encourage discussion of work in progress. Any views expressed are those of the authors and not necessarily those of the U.S. Census Bureau.

# Measuring Race and Ethnicity Across the Decades: 1790–2010 Mapped to 1997 U.S. Office of Management and Budget Classification Standards

This is an infographic timeline capturing one aspect of the operationalization of the U.S. Census Bureau race and ethnic variables in decennial Censuses from 1790 to 2010. In order to understand the history of how race and ethnicity has been conceptualized and operationalized, the authors relied on historical Census documents. The authors also relied on Humes and Hogan (2009) which detailed the social, political, and economic influences on how the U.S. Census Bureau collected race and ethnic data throughout our history.

U.S. Census Bureau history was researched in order to understand the relationship between this history and the present time, i.e., the "2010 Census Race and Hispanic Origin Alternative Questionnaire Experiment"; current mid-decade testing including the 2015 Census Test, the 2015 National Content Test, and the 2016 American Community Survey Content Test; and the possibility of design changes for race and ethnicity in the 2020 Census.



# **Appendix H. Additional Question Format Tables**

Table H1. Race/Ethnicity Group Distribution by Question Format for All Modes

| Alone or in<br>Combination<br>Groups | Separate<br>Question | Combined Question with<br>Write-In Response Areas | Combined Question with<br>Detailed Checkboxes |
|--------------------------------------|----------------------|---------------------------------------------------|-----------------------------------------------|
| White                                | 76.8%(0.60)          | 71.3%(0.71)                                       | 74.1%(0.61)                                   |
| Hispanic                             | 12.4%(0.26)          | 14.1%(0.28)                                       | 13.0%(0.29)                                   |
| Black                                | 10.3%(0.51)          | 11.0%(0.55)                                       | 9.6%(0.47)                                    |
| Asian                                | 6.7%(0.19)           | 6.4%(0.20)                                        | 6.9%(0.17)                                    |
| AIAN                                 | 4.0%(0.07)           | 3.9%(0.06)                                        | 3.7%(0.06)                                    |
| MENA                                 | 0.9%(0.03)           | 0.8%(0.04)                                        | 1.0%(0.04)                                    |
| NHPI                                 | 0.4%(0.02)           | 0.4%(0.02)                                        | 0.3%(0.02)                                    |
| SOR                                  | 10.0%(0.19)          | 1.3%(0.03)                                        | 1.0%(0.03)                                    |
| Invalid                              | 0.5%(0.02)           | 0.3%(0.02)                                        | 0.3%(0.02)                                    |
| Missing                              | 1.1%(0.04)           | 0.8%(0.02)                                        | 0.7%(0.03)                                    |

Source: 2015 National Content Test data. Note: Estimates are weighted with standard errors in parentheses.

Table H2. Race/Ethnicity Group Distribution by Question Format for TQA

| Alone or in<br>Combination<br>Groups | Separate<br>Question | Combined Question with<br>Write-In Response Areas | Combined Question with<br>Detailed Checkboxes |
|--------------------------------------|----------------------|---------------------------------------------------|-----------------------------------------------|
| White                                | 78.8%(0.82)          | 73.7%(0.92)                                       | 74.5%(0.92)                                   |
| Hispanic                             | 10.9%(0.29)          | 11.7%(0.39)                                       | 11.3%(0.38)                                   |
| Black                                | 14.1%(0.77)          | 13.9%(0.79)                                       | 13.4%(0.76)                                   |
| Asian                                | 2.3%(0.16)           | 2.6%(0.18)                                        | 2.4%(0.17)                                    |
| AIAN                                 | 5.5%(0.23)           | 5.5%(0.23)                                        | 5.5%(0.20)                                    |
| MENA                                 | 0.6%(0.08)           | 0.5%(0.07)                                        | 0.5%(0.06)                                    |
| NHPI                                 | 0.3%(0.04)           | 0.2%(0.04)                                        | 0.2%(0.04)                                    |
| SOR                                  | 10.3%(0.29)          | 1.6%(0.11)                                        | 1.6%(0.12)                                    |
| Invalid                              | 0.2%(0.05)           | 0.3%(0.05)                                        | 0.2%(0.05)                                    |
| Missing                              | 0.8%(0.18)           | 0.5%(0.06)                                        | 0.7%(0.10)                                    |

Table H3. Race/Ethnicity Group Distribution by Question Format for Paper

| Alone or in<br>Combination<br>Groups | Separate<br>Question | Combined Question with<br>Write-In Response Areas | Combined Question with Detailed Checkboxes |
|--------------------------------------|----------------------|---------------------------------------------------|--------------------------------------------|
| White                                | 68.0%(0.83)          | 64.0%(0.76)                                       | 66.1%(0.82)                                |
| Hispanic                             | 17.7%(0.30)          | 17.4%(0.27)                                       | 20.6%(0.46)                                |
| Black                                | 16.4%(0.72)          | 15.7%(0.66)                                       | 16.0%(0.74)                                |
| Asian                                | 5.1%(0.25)           | 4.8%(0.18)                                        | 4.9%(0.29)                                 |
| AIAN                                 | 2.8%(0.11)           | 2.2%(0.07)                                        | 3.2%(0.17)                                 |
| MENA                                 | 0.7%(0.07)           | 0.6%(0.05)                                        | 0.9%(0.11)                                 |
| NHPI                                 | 0.4%(0.05)           | 0.4%(0.03)                                        | 0.4%(0.05)                                 |
| SOR                                  | 8.7%(0.20)           | 0.9%(0.04)                                        | 0.8%(0.09)                                 |
| Invalid                              | 0.3%(0.04)           | 0.4%(0.03)                                        | 0.3%(0.05)                                 |
| Missing                              | 1.9%(0.09)           | 0.8%(0.04)                                        | 0.8%(0.08)                                 |

Source: 2015 National Content Test data. Note: Estimates are weighted with standard errors in parentheses.

Table H4. Race/Ethnicity Group Distribution for Separate Questions Question Format by Device Type

| Alone or in<br>Combination<br>Groups | Mobile Phone | Other        | Tablet       |
|--------------------------------------|--------------|--------------|--------------|
| White                                | 71.6% (0.91) | 79.6% (0.41) | 78.4% (0.62) |
| Hispanic                             | 18.5% (0.60) | 10.3% (0.23) | 11.9% (0.47) |
| Black                                | 13.4% (0.67) | 7.6% (0.33)  | 8.9% (0.45)  |
| Asian                                | 5.3% (0.34)  | 8.1% (0.16)  | 6.6% (0.32)  |
| AIAN                                 | 4.9% (0.29)  | 4.1% (0.09)  | 4.0% (0.23)  |
| MENA                                 | 1.0 % (0.13) | 0.9% (0.04)  | 0.9% (0.11)  |
| NHPI                                 | 0.6% (0.10)  | 0.3% (0.02)  | 0.4% (0.06)  |
| SOR                                  | 14.8% (0.56) | 9.6% (0.22)  | 10.4% (0.42) |
| Invalid                              | 0.5% (0.08)  | 0.6% (0.03)  | 0.6% (0.08)  |
| Missing                              | 1.3% (0.16)  | 0.9% (0.05)  | 0.9% (0.12)  |

Source: 2015 National Content Test data and 2015 National Content Test Paradata. Note: Estimates are weighted with standard errors in parentheses.

Table H5. Race/Ethnicity Group Distribution for Combined Question with Write-In Areas Question Format by Device Type

| Alone or in<br>Combination<br>Groups | Mobile Phone | Other        | Tablet       |
|--------------------------------------|--------------|--------------|--------------|
| White                                | 66.0% (0.98) | 76.4% (0.45) | 74.8% (0.71) |
| Hispanic                             | 20.2% (0.63) | 11.5% (0.23) | 13.1% (0.45) |
| Black                                | 12.1% (0.67) | 7.4% (0.32)  | 8.8% (0.48)  |
| Asian                                | 5.5% (0.37)  | 8.2% (0.18)  | 6.6% (0.32)  |
| AIAN                                 | 4.9% (0.25)  | 4.6% (0.09)  | 4.4% (0.23)  |
| MENA                                 | 0.8% (0.09)  | 1.1% (0.05)  | 0.7% (0.10)  |
| NHPI                                 | 0.6% (0.08)  | 0.3% (0.02)  | 0.3% (0.05)  |
| SOR                                  | 1.7% (0.14)  | 1.4% (0.05)  | 1.4% (0.14)  |
| Invalid                              | 0.4% (0.08)  | 0.3% (0.03)  | 0.2% (0.05)  |
| Missing                              | 1.1% (0.14)  | 0.7% (0.04)  | 0.6% (0.08)  |

Source: 2015 National Content Test data and 2015 National Content Test Paradata. Note: Estimates are weighted with standard errors in parentheses.

Table H6. Race/Ethnicity Group Distribution for Combined Question with Detailed Checkboxes Question Format by Device Type

| Alone or in<br>Combination<br>Groups | Mobile Phone | Other        | Tablet       |
|--------------------------------------|--------------|--------------|--------------|
| White                                | 64.2% (1.06) | 76.4% (0.46) | 74.8% (0.76) |
| Hispanic                             | 21.1% (0.65) | 11.2% (0.23) | 12.1% (0.46) |
| Black                                | 13.6% (0.72) | 7.6% (0.31)  | 8.9% (0.53)  |
| Asian                                | 5.6% (0.34)  | 8.1% (0.15)  | 7.3% (0.37)  |
| AIAN                                 | 4.3% (0.26)  | 3.6% (0.08)  | 3.2% (0.19)  |
| MENA                                 | 1.1% (0.16)  | 1.1% (0.04)  | 1.0% (0.12)  |
| NHPI                                 | 0.5% (0.08)  | 0.3% (0.02)  | 0.3% (0.06)  |
| SOR                                  | 1.0% (0.12)  | 1.0% (0.04)  | 0.8% (0.10)  |
| Invalid                              | 0.3% (0.07)  | 0.3% (0.03)  | 0.1% (0.04)  |
| Missing                              | 0.9% (0.13)  | 0.7% (0.04)  | 0.7% (0.11)  |

Source: 2015 National Content Test data and 2015 National Content Test Paradata. Note: Estimates are weighted with standard errors in parentheses.

Table H7. Distribution of Hispanic Responses and Non-Hispanic Responses by Question Format for All Modes

|                   |          | Hispanic |          |        |         |        | Not    | Hispanic | ;      |        |           |         |         |
|-------------------|----------|----------|----------|--------|---------|--------|--------|----------|--------|--------|-----------|---------|---------|
|                   | Hispanic | Hispanic | Hispanic | White  | Black   | Asian  | AIAN   | MENA     | NHPI   | SOR    | Multiple  | Invalid | Missing |
|                   | alone    | + SOR    | + Other  | alone  | alone   | alone  | alone  | alone    | alone  | alone  | Responses |         |         |
|                   |          | alone    | Major    |        |         |        |        |          |        |        |           |         |         |
|                   |          |          | Group(s) |        |         |        |        |          |        |        |           |         |         |
| Separate          | 1.2%     | 4.2%     | 7.1%     | 64.5%  | 8.6%    | 5.3%   | 0.4%   | 0.3%     | 0.1%   | 0.2%   | 6.6%      | 0.5%    | 1.1%    |
| Question          | (0.07)   | (0.16)   | (0.08)   | (0.59) | (0.49)  | (0.16) | (0.02) | (0.02)   | (0.01) | (0.01) | (0.08)    | (0.02)  | (0.04)  |
| Combined          |          |          |          |        |         |        |        |          |        |        |           |         |         |
| Ouestion with     | 10.8%    | 0.1%     | 3.2%     | 63.0%  | 9.6%    | 5.2%   | 0.4%   | 0.2%     | 0.1%   | 0.2%   | 6.0%      | 0.3%    | 0.8%    |
| Write-In Response | (0.33)   | (0.01)   | (0.07)   | (0.61) | (0.54)  | (0.16) | (0.02) | (0.01)   | (0.01) | (0.01) | (0.08)    | (0.02)  | (0.02)  |
| Areas             | (0.00)   | (0.0-)   | (0.0.)   | (3132) | (0.0.1) | (0120) | (010_) | (****)   | (010-) | (===)  | (0.00)    | (***=)  | (010_)  |
| Combined          |          |          |          |        |         |        |        |          |        |        |           |         |         |
| Question with     | 9.3%     | 0.1%     | 3.5%     | 65.5%  | 8.0%    | 5.5%   | 0.4%   | 0.3%     | 0.1%   | 0.1%   | 6.1%      | 0.3%    | 0.7%    |
| Detailed          | (0.30)   | (0.01)   | (0.06)   | (0.57) | (0.43)  | (0.14) | (0.02) | (0.02)   | (0.01) | (0.01) | (0.08)    | (0.02)  | (0.03)  |
| Checkboxes        |          |          |          |        |         |        |        |          |        |        |           |         |         |

Table H8. Distribution of Hispanic Responses and Non-Hispanic Responses by Question Format for TOA

|                                                         | 1                 | Hispanic Not Hispanic      |                                          |                 |                 |                |                |                |                |                |                       |                |                |
|---------------------------------------------------------|-------------------|----------------------------|------------------------------------------|-----------------|-----------------|----------------|----------------|----------------|----------------|----------------|-----------------------|----------------|----------------|
|                                                         | Hispanic<br>alone | Hispanic<br>+ SOR<br>alone | Hispanic<br>+ Other<br>Major<br>Group(s) | White alone     | Black<br>alone  | Asian<br>alone | AIAN<br>alone  | MENA<br>alone  | NHPI<br>alone  | SOR<br>alone   | Multiple<br>Responses | Invalid        | Missing        |
| Separate<br>Question                                    | 0.4%<br>(0.05)    | 2.9%<br>(0.15)             | 7.6%<br>(0.24)                           | 65.2%<br>(0.90) | 12.5%<br>(0.74) | 1.9%<br>(0.14) | 0.6%<br>(0.06) | 0.2%<br>(0.06) | 0.1%<br>(0.03) | 0.2%<br>(0.04) | 7.4%<br>(0.24)        | 0.2%<br>(0.05) | 0.8%<br>(0.18) |
| Combined<br>Question with<br>Write-In<br>Response Areas | 8.9%<br>(0.37)    | 0.0%<br>(0.02)             | 2.8%<br>(0.14)                           | 64.6%<br>(0.98) | 12.7%<br>(0.77) | 2.1%<br>(0.16) | 0.6%<br>(0.07) | 0.1%<br>(0.04) | 0.1%<br>(0.02) | 0.1%<br>(0.03) | 7.1%<br>(0.24)        | 0.3%<br>(0.05) | 0.5%<br>(0.06) |
| Combined Question with Detailed Checkboxes              | 8.6%<br>(0.37)    | 0.0%<br>(0.02)             | 2.6%<br>(0.14)                           | 65.7%<br>(0.92) | 12.2%<br>(0.74) | 2.0%<br>(0.14) | 0.6%<br>(0.06) | 0.1%<br>(0.03) | 0.1%<br>(0.02) | 0.1%<br>(0.02) | 7.0%<br>(0.24)        | 0.2%<br>(0.05) | 0.7%<br>(0.10) |

Table H9. Distribution of Hispanic Responses and Non-Hispanic Responses by Question Format for Paper

|                                                         |                   | Hispanic                   |                                          |                 |                 |                | Not            | Hispanic       |                |                |                       |                |                |
|---------------------------------------------------------|-------------------|----------------------------|------------------------------------------|-----------------|-----------------|----------------|----------------|----------------|----------------|----------------|-----------------------|----------------|----------------|
|                                                         | Hispanic<br>alone | Hispanic<br>+ SOR<br>alone | Hispanic<br>+ Other<br>Major<br>Group(s) | White<br>alone  | Black<br>alone  | Asian<br>alone | AIAN<br>alone  | MENA<br>alone  | NHPI<br>alone  | SOR<br>alone   | Multiple<br>Responses | Invalid        | Missing        |
| Separate<br>Question                                    | 5.0%<br>(0.21)    | 3.8%<br>(0.17)             | 8.9%<br>(0.25)                           | 56.6%<br>(0.70) | 14.3%<br>(0.71) | 3.9%<br>(0.21) | 0.6%<br>(0.04) | 0.2%<br>(0.04) | 0.1%<br>(0.02) | 0.2%<br>(0.02) | 4.3%<br>(0.14)        | 0.3%<br>(0.04) | 1.9%<br>(0.09) |
| Combined<br>Question with<br>Write-In<br>Response Areas | 14.7%<br>(0.29)   | 0.1%<br>(0.01)             | 2.6%<br>(0.08)                           | 58.5%<br>(0.67) | 14.1%<br>(0.65) | 3.9%<br>(0.15) | 0.6%<br>(0.03) | 0.2%<br>(0.03) | 0.2%<br>(0.02) | 0.2%<br>(0.02) | 3.7%<br>(0.10)        | 0.4%<br>(0.03) | 0.8%<br>(0.04) |
| Combined Question with Detailed Checkboxes              | 13.5%<br>(0.46)   | 0.1%<br>(0.03)             | 7.0%<br>(0.23)                           | 55.3%<br>(0.80) | 12.5%<br>(0.65) | 3.6%<br>(0.23) | 0.5%<br>(0.06) | 0.4%<br>(0.07) | 0.1%<br>(0.03) | 0.1%<br>(0.02) | 5.7%<br>(0.22)        | 0.3%<br>(0.05) | 0.8%<br>(0.08) |

Table H10. Distribution of Hispanic Responses and Non-Hispanic Responses by Question Format for Device Type Other

|                                                |                   | Hispanic                   |                                          |                |                |                | Not           | Hispanic      |               |              |                       |         |         |
|------------------------------------------------|-------------------|----------------------------|------------------------------------------|----------------|----------------|----------------|---------------|---------------|---------------|--------------|-----------------------|---------|---------|
|                                                | Hispanic<br>alone | Hispanic<br>+ SOR<br>alone | Hispanic<br>+ Other<br>Major<br>Group(s) | White<br>alone | Black<br>alone | Asian<br>alone | AIAN<br>alone | MENA<br>alone | NHPI<br>alone | SOR<br>alone | Multiple<br>Responses | Invalid | Missing |
| Separate                                       | 0.3%              | 3.8%                       | 6.2%                                     | 67.5%          | 6.2%           | 6.5%           | 0.3%          | 0.3%          | 0.1%          | 0.2%         | 7.1%                  | 0.6%    | 0.9%    |
| Question                                       | (0.02)            | (0.16)                     | (0.11)                                   | (0.45)         | (0.31)         | (0.14)         | (0.02)        | (0.02)        | (0.01)        | (0.02)       | (0.11)                | (0.03)  | (0.05)  |
| Combined Question with Write-In Response Areas | 7.9%              | 0.1%                       | 3.5%                                     | 66.5%          | 6.1%           | 6.7%           | 0.3%          | 0.3%          | 0.1%          | 0.1%         | 7.3%                  | 0.3%    | 0.7%    |
|                                                | (0.25)            | (0.01)                     | (0.08)                                   | (0.41)         | (0.30)         | (0.15)         | (0.02)        | (0.02)        | (0.01)        | (0.02)       | (0.11)                | (0.03)  | (0.04)  |
| Combined Question with Detailed Checkboxes     | 7.9%              | 0.1%                       | 3.2%                                     | 68.1%          | 6.3%           | 6.6%           | 0.3%          | 0.3%          | 0.1%          | 0.1%         | 6.0%                  | 0.3%    | 0.7%    |
|                                                | (0.24)            | (0.01)                     | (0.08)                                   | (0.41)         | (0.29)         | (0.13)         | (0.02)        | (0.02)        | (0.01)        | (0.01)       | (0.10)                | (0.03)  | (0.04)  |

Source: 2015 National Content Test data and 2015 National Content Test Paradata. Note: Estimates are weighted with standard errors in parentheses.

Table H11. Distribution of Hispanic Responses and Non-Hispanic Responses by Question Format for Device Type Tablet

|                                                         |                   | Hispanic                   |                                          |                 |                |                | Not            | Hispanic       |                |                |                       |                |                |
|---------------------------------------------------------|-------------------|----------------------------|------------------------------------------|-----------------|----------------|----------------|----------------|----------------|----------------|----------------|-----------------------|----------------|----------------|
|                                                         | Hispanic<br>alone | Hispanic<br>+ SOR<br>alone | Hispanic<br>+ Other<br>Major<br>Group(s) | White<br>alone  | Black<br>alone | Asian<br>alone | AIAN<br>alone  | MENA<br>alone  | NHPI<br>alone  | SOR<br>alone   | Multiple<br>Responses | Invalid        | Missing        |
| Separate<br>Question                                    | 0.4%<br>(0.07)    | 5.1%<br>(0.33)             | 6.4%<br>(0.29)                           | 66.7%<br>(0.65) | 7.4%<br>(0.42) | 5.2%<br>(0.27) | 0.3%<br>(0.04) | 0.3%<br>(0.06) | 0.1%<br>(0.02) | 0.2%<br>(0.04) | 6.5%<br>(0.26)        | 0.6%<br>(0.08) | 0.9%<br>(0.12) |
| Combined<br>Question with<br>Write-In<br>Response Areas | 9.7%<br>(0.43)    | 0.1%<br>(0.03)             | 3.4%<br>(0.20)                           | 66.0%<br>(0.67) | 7.5%<br>(0.46) | 5.4%<br>(0.28) | 0.3%<br>(0.05) | 0.2%<br>(0.05) | 0.1%<br>(0.03) | 0.1%<br>(0.03) | 6.5%<br>(0.28)        | 0.2%<br>(0.05) | 0.6%<br>(0.08) |
| Combined Question with Detailed Checkboxes              | 9.1%<br>(0.43)    | 0.1%<br>(0.03)             | 2.9%<br>(0.18)                           | 67.7%<br>(0.73) | 7.5%<br>(0.49) | 5.8%<br>(0.32) | 0.3%<br>(0.05) | 0.3%<br>(0.05) | 0.1%<br>(0.02) | 0.1%<br>(0.03) | 5.3%<br>(0.25)        | 0.1%<br>(0.04) | 0.7%<br>(0.11) |

Source: 2015 National Content Test data and 2015 National Content Test Paradata. Note: Estimates are weighted with standard errors in parentheses.

Table H12. Distribution of Hispanic Responses and Non-Hispanic Responses by Question Format for Device Type Smartphone

|                                                         |                   | Hispanic                   |                                          |                 | oc vice i       | J I            |                | Hispanic       |                |                |                       |                |                |
|---------------------------------------------------------|-------------------|----------------------------|------------------------------------------|-----------------|-----------------|----------------|----------------|----------------|----------------|----------------|-----------------------|----------------|----------------|
|                                                         | Hispanic<br>alone | Hispanic<br>+ SOR<br>alone | Hispanic<br>+ Other<br>Major<br>Group(s) | White<br>alone  | Black<br>alone  | Asian<br>alone | AIAN<br>alone  | MENA<br>alone  | NHPI<br>alone  | SOR<br>alone   | Multiple<br>Responses | Invalid        | Missing        |
| Separate<br>Question                                    | 0.8%<br>(0.09)    | 8.4%<br>(0.49)             | 9.3%<br>(0.35)                           | 56.7%<br>(0.91) | 10.3%<br>(0.61) | 3.7%<br>(0.27) | 0.5%<br>(0.06) | 0.3%<br>(0.06) | 0.1%<br>(0.05) | 0.2%<br>(0.05) | 7.9%<br>(0.33)        | 0.5%<br>(0.08) | 1.3%<br>(0.16) |
| Combined<br>Question with<br>Write-In<br>Response Areas | 16.1%<br>(0.64)   | 0.0%<br>(0.02)             | 4.0%<br>(0.23)                           | 55.6%<br>(0.91) | 10.0%<br>(0.63) | 4.1%<br>(0.32) | 0.6%<br>(0.08) | 0.2%<br>(0.04) | 0.2%<br>(0.05) | 0.2%<br>(0.04) | 7.4%<br>(0.30)        | 0.4%<br>(0.08) | 1.1%<br>(0.14) |
| Combined Question with Detailed Checkboyes              | 16.5%<br>(0.67)   | 0.1%<br>(0.05)             | 4.4%<br>(0.23)                           | 54.6%<br>(0.92) | 11.1%<br>(0.68) | 4.1%<br>(0.28) | 0.6%<br>(0.08) | 0.4%<br>(0.11) | 0.2%<br>(0.04) | 0.1%<br>(0.04) | 6.6%<br>(0.32)        | 0.3%<br>(0.07) | 0.9%<br>(0.13) |

Source: 2015 National Content Test data and 2015 National Content Test Paradata. Note: Estimates are weighted with standard errors in parentheses.

Table H13. Race Distribution for Hispanic Respondents by Question Format for All Modes

|                         | White alone | Black<br>alone | Asian<br>alone | AIAN<br>alone | MENA<br>alone | NHPI<br>alone | SOR<br>alone | Two or<br>More | Invalid | No Other Major<br>Categories<br>Reported* |
|-------------------------|-------------|----------------|----------------|---------------|---------------|---------------|--------------|----------------|---------|-------------------------------------------|
| Separate                | 18.2%       | 1.5%           | 0.6%           | 1.0%          | 0.1%          | 0.1%          | 33.6%        | 35.5%          | 1.0%    | 8.4%                                      |
| Question                | (0.44)      | (0.09)         | (0.06)         | (0.08)        | (0.02)        | (0.02)        | (0.68)       | (0.72)         | (0.09)  | (0.40)                                    |
| Combined Question with  | 15.7%       | 1.3%           | 0.6%           | 1.0%          | 0.1%          | 0.1%          | 0.4%         | 4.0%           | 0.8%    | 76.0%                                     |
| Write-In Response Areas | (0.66)      | (0.07)         | (0.05)         | (0.07)        | (0.02)        | (0.01)        | (0.04)       | (0.18)         | (0.05)  | (0.82)                                    |
| Combined Question with  | 19.3%       | 1.8%           | 0.9%           | 0.8%          | 0.1%          | 0.1%          | 0.6%         | 4.5%           | 0.6%    | 71.4%                                     |
| Detailed Checkboxes     | (0.66)      | (0.10)         | (0.07)         | (0.07)        | (0.02)        | (0.01)        | (0.08)       | (0.20)         | (0.05)  | (0.81)                                    |

\*Includes responses of Hispanic when no other major category (White, Black, Asian, AIAN, MENA, NHPI, or SOR) is reported Source: 2015 National Content Test data. Note: Estimates are weighted with standard errors in parentheses.

Table H14. Race Distribution for Hispanic Respondents by Question Format for TQA

|                         | White alone | Black<br>alone | Asian<br>alone | AIAN<br>alone | MENA<br>alone | NHPI<br>alone | SOR<br>alone | Two or<br>More | Invalid | No Other Major<br>Categories<br>Reported* |
|-------------------------|-------------|----------------|----------------|---------------|---------------|---------------|--------------|----------------|---------|-------------------------------------------|
| Separate                | 16.0%       | 1.6%           | 0.3%           | 1.2%          | 0.0%          | 0.0%          | 26.5%        | 51.0%          | 0.8%    | 2.5%                                      |
| Question                | (1.07)      | (0.29)         | (0.10)         | (0.24)        | (N/A)         | (0.02)        | (1.19)       | (1.42)         | (0.15)  | (0.46)                                    |
| Combined Question with  | 18.5%       | 1.3%           | 0.3%           | 1.4%          | 0.0%          | 0.1%          | 0.3%         | 2.5%           | 0.3%    | 75.3%                                     |
| Write-In Response Areas | (1.06)      | (0.22)         | (0.10)         | (0.29)        | (0.01)        | (0.09)        | (0.13)       | (0.33)         | (0.09)  | (1.25)                                    |
| Combined Question with  | 17.0%       | 1.0%           | 0.4%           | 1.0%          | 0.1%          | 0.0%          | 0.3%         | 3.5%           | 0.4%    | 76.3%                                     |
| Detailed Checkboxes     | (1.07)      | (0.20)         | (0.13)         | (0.19)        | (0.04)        | (0.02)        | (0.17)       | (0.58)         | (0.18)  | (1.29)                                    |

<sup>\*</sup>Includes responses of Hispanic when no other major category (White, Black, Asian, AIAN, MENA, NHPI, or SOR) is reported

Table H15. Race Distribution for Hispanic Respondents by Question Format for Paper

|                         | White alone | Black<br>alone | Asian<br>alone | AIAN<br>alone | MENA<br>alone | NHPI<br>alone | SOR<br>alone | Two or<br>More | Invalid | No Other Major<br>Categories<br>Reported* |
|-------------------------|-------------|----------------|----------------|---------------|---------------|---------------|--------------|----------------|---------|-------------------------------------------|
| Separate                | 23.1%       | 1.7%           | 0.6%           | 1.0%          | 0.1%          | 0.1%          | 21.7%        | 23.4%          | 0.8%    | 27.4%                                     |
| Question                | (0.89)      | (0.18)         | (0.13)         | (0.15)        | (0.05)        | (0.04)        | (0.85)       | (0.89)         | (0.13)  | (0.96)                                    |
| Combined Question with  | 10.5%       | 1.2%           | 0.5%           | 0.5%          | 0.0%          | 0.1%          | 0.3%         | 2.3%           | 0.8%    | 83.7%                                     |
| Write-In Response Areas | (0.48)      | (0.10)         | (0.06)         | (0.07)        | (0.02)        | (0.02)        | (0.05)       | (0.16)         | (0.08)  | (0.54)                                    |
| Combined Question with  | 25.1%       | 3.2%           | 1.2%           | 0.8%          | 0.3%          | 0.1%          | 0.4%         | 3.2%           | 0.9%    | 64.8%                                     |
| Detailed Checkboxes     | (1.00)      | (0.29)         | (0.17)         | (0.22)        | (0.11)        | (0.04)        | (0.12)       | (0.30)         | (0.18)  | (1.19)                                    |

<sup>\*</sup>Includes responses of Hispanic when no other major category (White, Black, Asian, AIAN, MENA, NHPI, or SOR) is reported Source: 2015 National Content Test data. Note: Estimates are weighted with standard errors in parentheses.

Table H16. Race Distribution for Hispanic Respondents by Question Format for Device Type Other

|                                            | White alone | Black<br>alone | Asian<br>alone | AIAN<br>alone | MENA<br>alone | NHPI<br>alone | SOR<br>alone | Two or<br>More | Invalid | No Other Major<br>Categories<br>Reported* |
|--------------------------------------------|-------------|----------------|----------------|---------------|---------------|---------------|--------------|----------------|---------|-------------------------------------------|
| Separate                                   | 16.4%       | 1.2%           | 0.7%           | 0.9%          | 0.1%          | 0.1%          | 36.8%        | 41.1%          | 1.0%    | 1.8%                                      |
| Question                                   | (0.48)      | (0.11)         | (0.09)         | (0.09)        | (0.02)        | (0.04)        | (0.88)       | (0.73)         | (0.11)  | (0.16)                                    |
| Combined Question with                     | 21.4%       | 1.3%           | 0.7%           | 1.4%          | 0.1%          | 0.1%          | 0.6%         | 5.9%           | 0.7%    | 67.8%                                     |
| Write-In Response Areas                    | (0.80)      | (0.10)         | (0.08)         | (0.14)        | (0.04)        | (0.01)        | (0.08)       | (0.29)         | (0.09)  | (0.97)                                    |
| Combined Question with Detailed Checkboxes | 20.0%       | 1.5%           | 0.8%           | 0.8%          | 0.0%          | 0.1%          | 0.7%         | 5.2%           | 0.6%    | 70.3%                                     |
|                                            | (0.75)      | (0.13)         | (0.09)         | (0.08)        | (0.01)        | (0.02)        | (0.10)       | (0.28)         | (0.06)  | (0.92)                                    |

<sup>\*</sup>Includes responses of Hispanic when no other major category (White, Black, Asian, AIAN, MENA, NHPI, or SOR) is reported Source: 2015 National Content Test data and 2015 National Content Test Paradata. Note: Estimates are weighted with standard errors in parentheses.

Table H17. Race Distribution for Hispanic Respondents by Question Format for Device Type Tablet

|                                                      | White<br>alone  | Black<br>alone | Asian<br>alone | AIAN<br>alone  | MENA<br>alone  | NHPI<br>alone  | SOR<br>alone    | Two or<br>More  | Invalid        | No Other Major<br>Categories<br>Reported* |
|------------------------------------------------------|-----------------|----------------|----------------|----------------|----------------|----------------|-----------------|-----------------|----------------|-------------------------------------------|
| Separate<br>Question                                 | 16.7%<br>(1.09) | 1.1%<br>(0.23) | 0.3%<br>(0.10) | 1.0%<br>(0.32) | 0.0%<br>(0.02) | 0.2%<br>(0.11) | 43.0%<br>(1.79) | 34.5%<br>(1.52) | 1.5%<br>(0.41) | 1.8%<br>(0.43)                            |
| Combined Question<br>with Write-In<br>Response Areas | 16.9%<br>(1.21) | 1.7%<br>(0.30) | 1.2%<br>(0.25) | 0.9%<br>(0.23) | 0.1%<br>(0.06) | 0.2%<br>(0.14) | 0.7%<br>(0.26)  | 4.6%<br>(0.57)  | 0.7%<br>(0.21) | 72.9%<br>(1.50)                           |
| Combined Question<br>with Detailed<br>Checkboxes     | 15.6%<br>(1.20) | 2.2%<br>(0.48) | 1.1%<br>(0.28) | 1.2%<br>(0.32) | 0.1%<br>(0.14) | 0.1%<br>(0.05) | 0.7%<br>(0.22)  | 3.8%<br>(0.48)  | 0.9%<br>(0.19) | 74.4%<br>(1.48)                           |

<sup>\*</sup>Includes responses of Hispanic when no other major category (White, Black, Asian, AIAN, MENA, NHPI, or SOR) is reported Source: 2015 National Content Test data and 2015 National Content Test Paradata. Note: Estimates are weighted with standard errors in parentheses. Estimates in red have a cell count of 10 or fewer.

Table H18. Race Distribution for Hispanic Respondents by Question Format for Device Type Phone

|                                                      | White<br>alone  | Black<br>alone | Asian<br>alone | AIAN<br>alone  | MENA<br>alone  | NHPI<br>alone  | SOR<br>alone    | Two or More     | Invalid        | No Other Major<br>Categories<br>Reported* |
|------------------------------------------------------|-----------------|----------------|----------------|----------------|----------------|----------------|-----------------|-----------------|----------------|-------------------------------------------|
| Separate<br>Question                                 | 17.3%<br>(1.10) | 2.5%<br>(0.47) | 0.5%<br>(0.11) | 1.7%<br>(0.30) | 0.0%<br>(0.02) | 0.1%<br>(0.03) | 45.4%<br>(1.68) | 28.3%<br>(1.43) | 1.6%<br>(0.28) | 2.8%<br>(0.37)                            |
| Combined Question<br>with Write-In<br>Response Areas | 12.2%<br>(0.95) | 1.4%<br>(0.22) | 0.7%<br>(0.19) | 0.9%<br>(0.17) | 0.1%<br>(0.06) | 0.1%<br>(0.04) | 0.2%<br>(0.09)  | 4.6%<br>(0.49)  | 1.1%<br>(0.21) | 78.6%<br>(1.26)                           |
| Combined Question<br>with Detailed<br>Checkboxes     | 13.3%<br>(0.98) | 1.9%<br>(0.30) | 0.8%<br>(0.17) | 0.7%<br>(0.16) | 0.0%<br>(0.04) | 0.0%<br>(0.01) | 0.6%<br>(0.25)  | 4.1%<br>(0.47)  | 0.6%<br>(0.16) | 77.9%<br>(1.27)                           |

<sup>\*</sup>Includes responses of Hispanic when no other major category (White, Black, Asian, AIAN, MENA, NHPI, or SOR) is reported Source: 2015 National Content Test data and 2015 National Content Test Paradata. Note: Estimates are weighted with standard errors in parentheses. Estimates in red have a cell count of 10 or fewer.

Table H19. Reporting Patterns of the Hispanic Reinterview Population by Self-Response Question Format for All Modes

|                                                                       | Separate Question | Combined Question with<br>Write-In Response<br>Areas | Combined Question<br>with Detailed<br>Checkboxes |
|-----------------------------------------------------------------------|-------------------|------------------------------------------------------|--------------------------------------------------|
| Identified as Hispanic ONLY                                           | 7.6% (0.81)       | 72.8% (1.25)                                         | 71.9% (1.43)                                     |
| Identified as Hispanic AND White                                      | 15.6% (1.14)      | 14.4% (0.92)                                         | 14.8% (1.12)                                     |
| Identified as Hispanic AND Black                                      | 0.9% (0.23)       | 1.0% (0.23)                                          | 0.9% (0.29)                                      |
| Identified as Hispanic AND SOR                                        | 29.8% (1.39)      | 0.1% (0.03)                                          | 1.0% (0.39)                                      |
| Identified as Hispanic AND another group(s) (e.g., Asian, AIAN, etc.) | 36.4% (1.61)      | 5.1% (0.63)                                          | 6.3% (0.76)                                      |
| Did NOT identify as Hispanic                                          | 8.9% (0.89)       | 6.1% (0.84)                                          | 4.5% (0.64)                                      |
| Missing                                                               | 0.3% (0.25)       | 0.3% (0.15)                                          | 0.3% (0.27)                                      |
| Invalid                                                               | 0.5% (0.29)       | 0.3% (0.15)                                          | 0.2% (0.11)                                      |

Source: 2015 National Content Test data. Note: Estimates are weighted with standard errors in parentheses. Estimates in red have a cell count of 10 or fewer.

Table H20. Reporting Patterns of the Hispanic Reinterview Population by Self-Response Question Format for TQA

|                                                                       | Separate Question | Combined Question with<br>Write-In Response<br>Areas | Combined Question<br>with Detailed<br>Checkboxes |
|-----------------------------------------------------------------------|-------------------|------------------------------------------------------|--------------------------------------------------|
| Identified as Hispanic ONLY                                           | 3.6% (1.81)       | 74.0% (3.60)                                         | 73.8% (4.21)                                     |
| Identified as Hispanic AND White                                      | 17.0% (3.72)      | 16.5% (3.00)                                         | 16.5% (3.34)                                     |
| Identified as Hispanic AND Black                                      | 0.7% (0.66)       | 0.3% (0.27)                                          | 0.0% (0.02)                                      |
| Identified as Hispanic AND SOR                                        | 24.1% (3.02)      | 0.0% (N/A)                                           | 0.0% (N/A)                                       |
| Identified as Hispanic AND another group(s) (e.g., Asian, AIAN, etc.) | 44.8% (5.03)      | 2.6% (1.69)                                          | 5.5% (1.91)                                      |
| Did NOT identify as Hispanic                                          | 9.8% (3.15)       | 6.6% (2.00)                                          | 3.4% (1.40)                                      |
| Missing                                                               | 0.0% (N/A)        | 0.0% (N/A)                                           | 0.2% (0.18)                                      |
| Invalid                                                               | 0.0% (N/A)        | 0.0% (N/A)                                           | 0.5% (0.47)                                      |

Table H21. Reporting Patterns of the Hispanic Reinterview Population by Self-Response Question Format for Paper

|                                                                       | Separate Question | Combined Question with<br>Write-In Response<br>Areas | Combined Question<br>with Detailed<br>Checkboxes |
|-----------------------------------------------------------------------|-------------------|------------------------------------------------------|--------------------------------------------------|
| Identified as Hispanic ONLY                                           | 24.3% (3.02)      | 80.0% (2.03)                                         | 81.9% (3.52)                                     |
| Identified as Hispanic AND White                                      | 20.2% (2.87)      | 11.2% (1.64)                                         | 9.4% (2.66)                                      |
| Identified as Hispanic AND Black                                      | 1.0% (0.59)       | 0.7% (0.34)                                          | 0.5% (0.34)                                      |
| Identified as Hispanic AND SOR                                        | 20.4% (2.93)      | 0.0% (N/A)                                           | 0.0% (N/A)                                       |
| Identified as Hispanic AND another group(s) (e.g., Asian, AIAN, etc.) | 21.8% (3.22)      | 2.9% (0.87)                                          | 3.8% (1.62)                                      |
| Did NOT identify as Hispanic                                          | 9.2% (2.15)       | 4.4% (0.93)                                          | 4.3% (1.82)                                      |
| Missing                                                               | 1.1% (0.98)       | 0.5% (0.33)                                          | 0.1% (0.07)                                      |
| Invalid                                                               | 1.9% (1.10)       | 0.3% (0.20)                                          | 0.0% (N/A)                                       |

Source: 2015 National Content Test data. Note: Estimates are weighted with standard errors in parentheses. Estimates in red have a cell count of 10 or fewer.

Table H22. Reporting of Hispanic Ethnicity in the Survey Question Formats for All Modes

| In which category was the Hispanic response provided? | Separate<br>Question | Combined Question with<br>Write-In Response Areas | Combined Question with<br>Detailed Checkboxes |
|-------------------------------------------------------|----------------------|---------------------------------------------------|-----------------------------------------------|
| Hispanic Category Only                                | 35.5%(0.43)          | 91.4%(0.34)                                       | 92.8%(0.31)                                   |
|                                                       |                      |                                                   |                                               |
| Hispanic Category and Race Category                   | 61.0%(0.44)          | 3.4%(0.14)                                        | 2.7%(0.14)                                    |
| Hispanic and White                                    | 25.8%(0.47)          | 2.9%(0.13)                                        | 2.1%(0.13)                                    |
| Hispanic and SOR                                      | 31.9%(0.57)          | 0.2%(0.03)                                        | 0.2%(0.03)                                    |
| Hispanic and another race category                    | 2.5%(0.12)           | 0.3%(0.03)                                        | 0.3%(0.05)                                    |
| Hispanic and multiple race categories                 | 0.9%(0.07)           | 0.1%(0.01)                                        | 0.0%(0.01)                                    |
|                                                       |                      |                                                   |                                               |
| Race Category Only                                    | 3.5%(0.15)           | 5.2%(0.25)                                        | 4.5%(0.24)                                    |
| White only                                            | 2.4%(0.13)           | 4.1%(0.23)                                        | 3.3%(0.21)                                    |
| SOR only                                              | 0.8%(0.06)           | 0.7%(0.05)                                        | 0.9%(0.07)                                    |
| Another race category only                            | 0.2%(0.03)           | 0.3%(0.03)                                        | 0.3%(0.04)                                    |
| Multiple race categories only                         | 0.0%(0.01)           | 0.0%(0.01)                                        | 0.0%(0.02)                                    |

Table H23. Reporting of Hispanic Ethnicity in the Survey Question Formats for TQA

| In which category was the Hispanic response provided? | Separate<br>Question | Combined Question with<br>Write-In Response Areas | Combined Question with<br>Detailed Checkboxes |
|-------------------------------------------------------|----------------------|---------------------------------------------------|-----------------------------------------------|
| Hispanic Category Only                                | 26.6%(1.17)          | 86.6%(0.86)                                       | 88.4%(0.88)                                   |
|                                                       |                      |                                                   |                                               |
| Hispanic Category and Race Category                   | 69.5%(1.20)          | 4.8%(0.48)                                        | 4.6%(0.47)                                    |
| Hispanic and White                                    | 41.5%(1.28)          | 4.5%(0.47)                                        | 4.4%(0.46)                                    |
| Hispanic and SOR                                      | 25.2%(1.15)          | 0.1%(0.03)                                        | 0.0%(0.02)                                    |
| Hispanic and another race category                    | 2.3%(0.38)           | 0.3%(0.09)                                        | 0.2%(0.09)                                    |
| Hispanic and multiple race categories                 | 0.4%(0.11)           | 0.0%(0.02)                                        | 0.0%(0.03)                                    |
|                                                       |                      |                                                   |                                               |
| Race Category Only                                    | 4.0%(0.46)           | 8.6%(0.67)                                        | 7.0%(0.67)                                    |
| White only                                            | 3.2%(0.45)           | 7.7%(0.65)                                        | 5.9%(0.64)                                    |
| SOR only                                              | 0.5%(0.12)           | 0.5%(0.12)                                        | 0.6%(0.16)                                    |
| Another race category only                            | 0.3%(0.09)           | 0.5%(0.13)                                        | 0.4%(0.11)                                    |
| Multiple race categories only                         | 0.0%(N/A)            | 0.0%(0.01)                                        | 0.0%(0.02)                                    |

Table H24. Reporting of Hispanic Ethnicity in the Survey Question Formats for Paper

| In which category was the Hispanic response provided? | Separate<br>Question | Combined Question with<br>Write-In Response Areas | Combined Question with<br>Detailed Checkboxes |
|-------------------------------------------------------|----------------------|---------------------------------------------------|-----------------------------------------------|
| Hispanic Category Only                                | 57.3%(0.88)          | 96.0%(0.18)                                       | 96.5%(0.36)                                   |
|                                                       |                      |                                                   |                                               |
| Hispanic Category and Race Category                   | 41.2%(0.87)          | 2.3%(0.14)                                        | 2.5%(0.30)                                    |
| Hispanic and White                                    | 19.5%(0.76)          | 1.7%(0.11)                                        | 1.8%(0.25)                                    |
| Hispanic and SOR                                      | 18.1%(0.75)          | 0.4%(0.06)                                        | 0.3%(0.12)                                    |
| Hispanic and another race category                    | 2.7%(0.26)           | 0.2%(0.03)                                        | 0.4%(0.12)                                    |
| Hispanic and multiple race categories                 | 0.9%(0.14)           | 0.1%(0.03)                                        | 0.1%(0.04)                                    |
|                                                       |                      |                                                   |                                               |
| Race Category Only                                    | 1.5%(0.17)           | 1.7%(0.12)                                        | 0.9%(0.19)                                    |
| White only                                            | 0.7%(0.11)           | 1.0%(0.10)                                        | 0.5%(0.14)                                    |
| SOR only                                              | 0.6%(0.09)           | 0.4%(0.06)                                        | 0.4%(0.14)                                    |
| Another race category only                            | 0.2%(0.05)           | 0.2%(0.04)                                        | 0.0%(0.02)                                    |
| Multiple race categories only                         | 0.0%(0.02)           | 0.0%(0.01)                                        | 0.0%(0.02)                                    |

Table H25. Pattern of Nonresponse by Question Format for All Modes

| What percentage                                         |                |                     |                      | Race/          | Race/Ethnicity Question |                      | <b>Both Questions</b> |                     |                      |
|---------------------------------------------------------|----------------|---------------------|----------------------|----------------|-------------------------|----------------------|-----------------------|---------------------|----------------------|
| of respondents provide?                                 | No<br>Response | Invalid<br>Response | No Valid<br>Response | No<br>Response | Invalid<br>Response     | No Valid<br>Response | No<br>Response        | Invalid<br>Response | No Valid<br>Response |
| Separate<br>Questions                                   | 2.1%<br>(0.10) | 0.1%<br>(0.01)      | 2.2%<br>(0.10)       | 2.2%<br>(0.09) | 0.6%<br>(0.03)          | 2.8%<br>(0.09)       | 0.8%<br>(0.04)        | 0.0%<br>(0.01)      | 0.8%<br>(0.04)       |
| Combined<br>Question with<br>Write-In<br>Response Areas | N/A            | N/A                 | N/A                  | 0.8%<br>(0.02) | 0.3%<br>(0.02)          | 1.1%<br>(0.03)       | N/A                   | N/A                 | N/A                  |
| Combined Question with Detailed Checkboxes              | N/A            | N/A                 | N/A                  | 0.7%<br>(0.03) | 0.3%<br>(0.02)          | 1.0%<br>(0.04)       | N/A                   | N/A                 | N/A                  |

Table H26. Pattern of Nonresponse by Question Format for TQA

| What percentage                                         | Hispanic Origin Question |                     |                      | Race/          | Ethnicity Qu        | estion               | Both Questions |                     |                      |
|---------------------------------------------------------|--------------------------|---------------------|----------------------|----------------|---------------------|----------------------|----------------|---------------------|----------------------|
| of respondents provide?                                 | No<br>Response           | Invalid<br>Response | No Valid<br>Response | No<br>Response | Invalid<br>Response | No Valid<br>Response | No<br>Response | Invalid<br>Response | No Valid<br>Response |
| Separate<br>Questions                                   | 0.7%<br>(0.17)           | 0.1%<br>(0.02)      | 0.8%<br>(0.17)       | 1.1%<br>(0.18) | 0.3%<br>(0.05)      | 1.4%<br>(0.19)       | 0.6%<br>(0.17) | 0.0%<br>(0.01)      | 0.6%<br>(0.17)       |
| Combined<br>Question with<br>Write-In<br>Response Areas | N/A                      | N/A                 | N/A                  | 0.5%<br>(0.06) | 0.3%<br>(0.05)      | 0.8%<br>(0.09)       | N/A            | N/A                 | N/A                  |
| Combined Question with Detailed Checkboxes              | N/A                      | N/A                 | N/A                  | 0.7%<br>(0.10) | 0.2%<br>(0.05)      | 0.9%<br>(0.11)       | N/A            | N/A                 | N/A                  |

Table H27. Pattern of Nonresponse by Question Format for Paper

| What percentage                                         | ge Hispanic Origin Question |                     |                      | Race/          | Race/Ethnicity Question |                      |                | <b>Both Questions</b> |                      |  |
|---------------------------------------------------------|-----------------------------|---------------------|----------------------|----------------|-------------------------|----------------------|----------------|-----------------------|----------------------|--|
| of respondents provide?                                 | No<br>Response              | Invalid<br>Response | No Valid<br>Response | No<br>Response | Invalid<br>Response     | No Valid<br>Response | No<br>Response | Invalid<br>Response   | No Valid<br>Response |  |
| Separate<br>Questions                                   | 7.8%<br>(0.25)              | 0.2%<br>(0.03)      | 8.0%<br>(0.25)       | 6.8%<br>(0.22) | 0.4%<br>(0.04)          | 7.2%<br>(0.23)       | 0.8%<br>(0.06) | 0.0%<br>(0.01)        | 1.0%<br>(0.06)       |  |
| Combined<br>Question with<br>Write-In<br>Response Areas | N/A                         | N/A                 | N/A                  | 0.8%<br>(0.04) | 0.4%<br>(0.03)          | 1.2%<br>(0.05)       | N/A            | N/A                   | N/A                  |  |
| Combined<br>Question with<br>Detailed<br>Checkboxes     | N/A                         | N/A                 | N/A                  | 0.8%<br>(0.08) | 0.3%<br>(0.05)          | 1.2%<br>(0.11)       | N/A            | N/A                   | N/A                  |  |

Table H28. Pattern of Nonresponse by Question Format for Device Type Other

| What percentage                                | Hispanic Origin Question |                     |                      | Race/          | Race/Ethnicity Question |                      |                | Both Questions      |                      |  |
|------------------------------------------------|--------------------------|---------------------|----------------------|----------------|-------------------------|----------------------|----------------|---------------------|----------------------|--|
| of respondents provide?                        | No<br>Response           | Invalid<br>Response | No Valid<br>Response | No<br>Response | Invalid<br>Response     | No Valid<br>Response | No<br>Response | Invalid<br>Response | No Valid<br>Response |  |
| Separate<br>Questions                          | 0.8%<br>(0.05)           | 0.1%<br>(0.01)      | 0.9%<br>(0.05)       | 1.1%<br>(0.06) | 0.7%<br>(0.03)          | 1.9%<br>(0.06)       | 0.7%<br>(0.05) | 0.0%<br>(0.01)      | 0.8%<br>(0.05)       |  |
| Combined Question with Write-In Response Areas | N/A                      | N/A                 | N/A                  | 0.7%<br>(0.04) | 0.3%<br>(0.03)          | 1.0%<br>(0.05)       | N/A            | N/A                 | N/A                  |  |
| Combined Question with Detailed Checkboxes     | N/A                      | N/A                 | N/A                  | 0.7%<br>(0.04) | 0.3%<br>(0.03)          | 1.0%<br>(0.05)       | N/A            | N/A                 | N/A                  |  |

Source: 2015 National Content Test data and 2015 National Content Test Paradata. Note: Estimates are weighted with standard errors in parentheses.

Table H29. Pattern of Nonresponse by Question Format for Device Type Tablet

| What percentage                                | centage Hispanic Origin Question |                     |                      | Race/          | Race/Ethnicity Question |                      |                | <b>Both Questions</b> |                      |  |
|------------------------------------------------|----------------------------------|---------------------|----------------------|----------------|-------------------------|----------------------|----------------|-----------------------|----------------------|--|
| of respondents provide?                        | No<br>Response                   | Invalid<br>Response | No Valid<br>Response | No<br>Response | Invalid<br>Response     | No Valid<br>Response | No<br>Response | Invalid<br>Response   | No Valid<br>Response |  |
| Separate<br>Questions                          | 0.8%<br>(0.11)                   | 0.1%<br>(0.03)      | 0.9%<br>(0.11)       | 1.1%<br>(0.13) | 0.8%<br>(0.09)          | 1.9%<br>(0.16)       | 0.7%<br>(0.10) | 0.0%<br>(0.02)        | 0.7%<br>(0.10)       |  |
| Combined Question with Write-In Response Areas | N/A                              | N/A                 | N/A                  | 0.6%<br>(0.08) | 0.2%<br>(0.05)          | 0.8%<br>(0.10)       | N/A            | N/A                   | N/A                  |  |
| Combined Question with Detailed Checkboxes     | N/A                              | N/A                 | N/A                  | 0.7%<br>(0.11) | 0.1%<br>(0.04)          | 0.8%<br>(0.11)       | N/A            | N/A                   | N/A                  |  |

Source: 2015 National Content Test data and 2015 National Content Test Paradata. Note: Estimates are weighted with standard errors in parentheses.

Table H30. Pattern of Nonresponse by Question Format for Device Type Smartphone

| What percentage                                         |                |                     |                      | Race/          | Race/Ethnicity Question |                      | <b>Both Questions</b> |                     |                      |
|---------------------------------------------------------|----------------|---------------------|----------------------|----------------|-------------------------|----------------------|-----------------------|---------------------|----------------------|
| of respondents provide?                                 | No<br>Response | Invalid<br>Response | No Valid<br>Response | No<br>Response | Invalid<br>Response     | No Valid<br>Response | No<br>Response        | Invalid<br>Response | No Valid<br>Response |
| Separate<br>Questions                                   | 1.2%<br>(0.15) | 0.2%<br>(0.05)      | 1.4%<br>(0.16)       | 1.9%<br>(0.17) | 0.7%<br>(0.10)          | 2.6%<br>(0.20)       | 1.1%<br>(0.15)        | 0.1%<br>(0.02)      | 1.2%<br>(0.15)       |
| Combined<br>Question with<br>Write-In<br>Response Areas | N/A            | N/A                 | N/A                  | 1.1%<br>(0.14) | 0.4%<br>(0.08)          | 1.5%<br>(0.16)       | N/A                   | N/A                 | N/A                  |
| Combined Question with Detailed Checkboxes              | N/A            | N/A                 | N/A                  | 0.9%<br>(0.13) | 0.3%<br>(0.07)          | 1.2%<br>(0.15)       | N/A                   | N/A                 | N/A                  |

Source: 2015 National Content Test data and 2015 National Content Test Paradata. Note: Estimates are weighted with standard errors in parentheses.

Table H31. Detailed Reporting for Major Race/Ethnicity Groups by Question Format for All Modes

(Percentage providing detailed responses)

| Alone or in<br>Combination<br>Groups | Separate<br>Question | Combined Question<br>with Write-In<br>Response Areas | Combined Question with Detailed Checkboxes |
|--------------------------------------|----------------------|------------------------------------------------------|--------------------------------------------|
| White                                | 71.0%(0.47)          | 75.3%(0.53)                                          | 89.5%(0.30)                                |
| Hispanic*                            | 95.4%(0.18)          | 84.2%(0.27)                                          | 94.7%(0.22)                                |
| Black                                | 68.4%(0.52)          | 69.6%(0.59)                                          | 93.9%(0.25)                                |
| Asian*                               | 97.7%(0.18)          | 94.9%(0.21)                                          | 98.9%(0.12)                                |
| AIAN                                 | 69.4%(0.65)          | 66.8%(0.69)                                          | 69.0%(0.80)                                |
| MENA                                 | 89.9%(1.00)          | 91.1%(0.83)                                          | 93.9%(0.75)                                |
| NHPI*                                | 84.3%(1.82)          | 80.5%(1.61)                                          | 88.9%(1.58)                                |
| SOR                                  | 68.4%(0.56)          | 90.3%(0.73)                                          | 91.7%(0.86)                                |

<sup>\*</sup>These are the only groups with dedicated detailed checkboxes in the Separate Questions format

Source: 2015 National Content Test data. Note: Estimates are weighted with standard errors in parentheses.

Table H32. Detailed Reporting for Major Race/Ethnicity Groups by Question Format for TQA (Percentage providing detailed responses)

| Alone or in<br>Combination<br>Groups | Separate<br>Question | Combined Question<br>with Write-In<br>Response Areas | Combined Question with Detailed Checkboxes |  |  |
|--------------------------------------|----------------------|------------------------------------------------------|--------------------------------------------|--|--|
| White                                | 74.5%(0.60)          | 82.7%(0.58)                                          | 84.3%(0.49)                                |  |  |
| Hispanic*                            | 94.0%(0.55)          | 90.2%(0.75)                                          | 92.4%(0.66)                                |  |  |
| Black                                | 79.4%(0.96)          | 85.9%(0.80)                                          | 89.9%(0.76)                                |  |  |
| Asian*                               | 95.8%(1.03)          | 95.4%(1.45)                                          | 96.7%(0.86)                                |  |  |
| AIAN                                 | 57.4%(1.92)          | 56.6%(1.85)                                          | 57.0%(1.88)                                |  |  |
| MENA                                 | 83.0%(4.25)          | 95.9%(1.44)                                          | 92.2%(2.63)                                |  |  |
| NHPI*                                | 70.9%(6.82)          | 76.3%(6.89)                                          | 86.4%(5.17)                                |  |  |
| SOR                                  | 81.0%(1.11)          | 94.3%(1.73)                                          | 93.4%(1.55)                                |  |  |

\*These are the only groups with dedicated detailed checkboxes in the Separate Questions format

Table H33. Detailed Reporting for Major Race/Ethnicity Groups by Device Type

| Alone or in Combination<br>Groups | Mobile Phone | Tablet       | Other        |
|-----------------------------------|--------------|--------------|--------------|
| White                             | 73.9% (0.46) | 84.6% (0.37) | 85.6% (0.18) |
| Hispanic                          | 94.4% (0.34) | 94.2% (0.36) | 93.5% (0.18) |
| Black                             | 78.6% (0.81) | 82.7% (0.80) | 85.7% (0.31) |
| Asian                             | 97.4% (0.38) | 98.0% (0.34) | 98.3% (0.10) |
| AIAN                              | 70.5% (1.52) | 71.0% (1.44) | 70.6% (0.51) |
| MENA                              | 88.2% (2.05) | 93.9% (1.24) | 92.8% (0.56) |
| NHPI                              | 82.3% (3.53) | 90.7% (2.36) | 85.9% (1.26) |
| SOR                               | 63.7% (1.48) | 69.9% (1.41) | 73.5% (0.55) |

Source: 2015 National Content Test data and 2015 National Content Test Paradata. Note: Estimates are weighted with standard errors in parentheses.

Table H34. Reporting of "Larger" Detailed Groups and "Smaller" Detailed Groups by Question Format for All Modes

(Percentage providing detailed responses)

|           | Separate<br>Question         |                               | Combined Question with<br>Write-In<br>Response Areas |                               | Combined Question with<br>Detailed Checkboxes |                               |
|-----------|------------------------------|-------------------------------|------------------------------------------------------|-------------------------------|-----------------------------------------------|-------------------------------|
|           | Larger<br>Detailed<br>Groups | Smaller<br>Detailed<br>Groups | Larger<br>Detailed<br>Groups                         | Smaller<br>Detailed<br>Groups | Larger<br>Detailed<br>Groups                  | Smaller<br>Detailed<br>Groups |
| White     | 54.5%(0.46)                  | 30.3%(0.30)                   | 62.3%(0.49)                                          | 29.9%(0.44)                   | 80.5%(0.26)                                   | 25.7%(0.35)                   |
| Hispanic* | 84.0%(0.31)                  | 13.1%(0.30)                   | 72.3%(0.31)                                          | 14.6%(0.33)                   | 82.3%(0.51)                                   | 15.4%(0.45)                   |
| Black     | 60.0%(0.51)                  | 9.3%(0.31)                    | 61.7%(0.48)                                          | 8.7%(0.29)                    | 89.0%(0.32)                                   | 6.3%(0.27)                    |
| Asian*    | 85.6%(0.51)                  | 13.0%(0.49)                   | 82.5%(0.48)                                          | 13.7%(0.44)                   | 86.9%(0.53)                                   | 13.9%(0.55)                   |
| AIAN      | 9.4%(0.46)                   | 61.9%(0.71)                   | 5.9%(0.32)                                           | 62.5%(0.74)                   | 6.8%(0.42)                                    | 64.2%(0.78)                   |
| MENA      | 61.3%(1.88)                  | 30.2%(1.82)                   | 62.1%(1.58)                                          | 29.9%(1.35)                   | 67.1%(1.55)                                   | 28.1%(1.51)                   |
| NHPI*     | 76.3%(2.35)                  | 9.8%(1.66)                    | 71.4%(2.13)                                          | 10.1%(1.46)                   | 82.5%(1.94)                                   | 7.9%(1.46)                    |
| SOR       | N/A                          | 68.4%(0.56)                   | N/A                                                  | 90.3%(0.73)                   | N/A                                           | 91.7%(0.86)                   |

\*These are the only groups with dedicated detailed checkboxes in the Separate Questions format.

Source: 2015 National Content Test data. Note: Estimates are weighted with standard errors in parentheses.

Table H35. Reporting of "Larger" Detailed Groups and "Smaller" Detailed Groups by Question Format for TQA

(Percentage providing detailed responses)

|           | Separate<br>Question         |                               | Combined Question with<br>Write-In<br>Response Areas |                               | Combined Question with<br>Detailed Checkboxes |                               |
|-----------|------------------------------|-------------------------------|------------------------------------------------------|-------------------------------|-----------------------------------------------|-------------------------------|
|           | Larger<br>Detailed<br>Groups | Smaller<br>Detailed<br>Groups | Larger<br>Detailed<br>Groups                         | Smaller<br>Detailed<br>Groups | Larger<br>Detailed<br>Groups                  | Smaller<br>Detailed<br>Groups |
| White     | 57.9%(0.58)                  | 28.9%(0.53)                   | 65.5%(0.63)                                          | 32.6%(0.62)                   | 67.7%(0.56)                                   | 31.4%(0.56)                   |
| Hispanic* | 83.0%(0.99)                  | 12.2%(0.89)                   | 78.5%(1.11)                                          | 14.8%(0.88)                   | 81.5%(1.04)                                   | 13.5%(0.85)                   |
| Black     | 70.6%(0.99)                  | 9.3%(0.67)                    | 75.1%(0.99)                                          | 11.0%(0.78)                   | 82.5%(0.95)                                   | 8.1%(0.59)                    |
| Asian*    | 84.3%(2.03)                  | 12.6%(1.96)                   | 83.3%(2.63)                                          | 13.9%(2.38)                   | 82.0%(2.48)                                   | 17.0%(2.47)                   |
| AIAN      | 5.6%(0.84)                   | 53.2%(1.94)                   | 3.9%(0.71)                                           | 54.0%(1.85)                   | 4.9%(0.86)                                    | 53.8%(1.85)                   |
| MENA      | 58.2%(7.47)                  | 32.7%(7.66)                   | 60.5%(6.96)                                          | 35.4%(6.94)                   | 67.2%(5.58)                                   | 25.9%(5.12)                   |
| NHPI*     | 57.9%(8.66)                  | 13.0%(7.49)                   | 60.9%(7.86)                                          | 18.8%(6.54)                   | 82.8%(5.45)                                   | 3.6%(3.36)                    |
| SOR       | N/A                          | 81.0%(1.11)                   | N/A                                                  | 94.3%(1.73)                   | N/A                                           | 93.4%(1.55)                   |

<sup>\*</sup>These are the only groups with dedicated detailed checkboxes in the Separate Questions format.

Source: 2015 National Content Test data. Note: Estimates are weighted with standard errors in parentheses.

Table H36. Reporting of "Larger" Detailed Groups and "Smaller" Detailed Groups by Question Format for Paper

(Percentage providing detailed responses)

|           | Separate<br>Question         |                               | Combined Question with<br>Write-In<br>Response Areas |                               | Combined Question with<br>Detailed Checkboxes |                               |
|-----------|------------------------------|-------------------------------|------------------------------------------------------|-------------------------------|-----------------------------------------------|-------------------------------|
|           | Larger<br>Detailed<br>Groups | Smaller<br>Detailed<br>Groups | Larger<br>Detailed<br>Groups                         | Smaller<br>Detailed<br>Groups | Larger<br>Detailed<br>Groups                  | Smaller<br>Detailed<br>Groups |
| White     | 36.8%(0.52)                  | 15.6%(0.31)                   | 37.3%(0.37)                                          | 15.4%(0.24)                   | 52.8%(0.80)                                   | 15.8%(0.56)                   |
| Hispanic* | 85.8%(0.56)                  | 9.5%(0.45)                    | 66.9%(0.46)                                          | 9.9%(0.33)                    | 85.0%(0.89)                                   | 10.5%(0.71)                   |
| Black     | 49.1%(0.96)                  | 6.6%(0.46)                    | 48.3%(0.60)                                          | 5.4%(0.28)                    | 82.7%(0.97)                                   | 4.4%(0.46)                    |
| Asian*    | 84.6%(1.40)                  | 12.7%(1.19)                   | 73.1%(1.10)                                          | 14.5%(0.98)                   | 85.4%(1.84)                                   | 14.7%(1.80)                   |
| AIAN      | 14.5%(1.48)                  | 51.1%(2.02)                   | 9.7%(0.93)                                           | 62.1%(1.66)                   | 8.3%(1.63)                                    | 47.5%(2.52)                   |
| MENA      | 55.1%(5.12)                  | 31.1%(5.01)                   | 57.9%(3.10)                                          | 30.7%(2.89)                   | 71.8%(5.08)                                   | 21.1%(4.39)                   |
| NHPI*     | 80.4%(5.02)                  | 5.1%(1.99)                    | 67.2%(3.83)                                          | 11.6%(3.24)                   | 75.8%(6.36)                                   | 8.3%(3.75)                    |
| SOR       | N/A                          | 68.1%(1.17)                   | N/A                                                  | 83.6%(1.86)                   | N/A                                           | 87.1%(3.38)                   |

<sup>\*</sup>These are the only groups with dedicated detailed checkboxes in the Separate Questions format.

### Table H37. Reporting of Detailed Groups by Question Format for All Modes

(Note, the percentages in each category do not add to the total. This is because the detailed groups are tallies of the number of *responses* rather than the number of *respondents*. Respondents reporting several groups are counted several times. For example, a respondent reporting "German, Irish, and African American" would be included in the "German," "Irish," and "African American" percentages.)

|                                                                                                                                                                                                                                                                                                                                                                                                                                                                                                                                                                                                                                                                                                                                                                                                                                                                                                                                                                                                                                                                                                                                                                                                                                                                                                                                                                                                                                                                                                                                                                                                                                                                                                                                                                                                                                    |                                          | Separate<br>(with Dedicated | •           |                        | Question with sponse Areas | Combined Question      |             |
|------------------------------------------------------------------------------------------------------------------------------------------------------------------------------------------------------------------------------------------------------------------------------------------------------------------------------------------------------------------------------------------------------------------------------------------------------------------------------------------------------------------------------------------------------------------------------------------------------------------------------------------------------------------------------------------------------------------------------------------------------------------------------------------------------------------------------------------------------------------------------------------------------------------------------------------------------------------------------------------------------------------------------------------------------------------------------------------------------------------------------------------------------------------------------------------------------------------------------------------------------------------------------------------------------------------------------------------------------------------------------------------------------------------------------------------------------------------------------------------------------------------------------------------------------------------------------------------------------------------------------------------------------------------------------------------------------------------------------------------------------------------------------------------------------------------------------------|------------------------------------------|-----------------------------|-------------|------------------------|----------------------------|------------------------|-------------|
| N/A   24.4%(0.27)   N/A   28.7%(0.38)   38.5%(0.34)   N/A                                                                                                                                                                                                                                                                                                                                                                                                                                                                                                                                                                                                                                                                                                                                                                                                                                                                                                                                                                                                                                                                                                                                                                                                                                                                                                                                                                                                                                                                                                                                                                                                                                                                                                                                                                          |                                          | Group has<br>Dedicated      | Must Use    | Group has<br>Dedicated | Must Use<br>Write-In       | Group has<br>Dedicated | Must Use    |
| Irish         N/A         20.0%(0.27)         N/A         23.2%(0.31)         32.8%(0.25)         N/A           English         N/A         20.5%(0.16)         N/A         24.9%(0.16)         38.0%(0.21)         N/A           Italian         N/A         8.0%(0.26)         N/A         8.5%(0.26)         11.1%(0.29)         N/A           Polish         N/A         4.9%(0.14)         N/A         5.6%(0.26)         11.1%(0.29)         N/A           Polish         N/A         4.9%(0.14)         N/A         5.6%(0.16)         7.5%(0.19)         N/A           Actional         N/A         4.9%(0.14)         N/A         5.6%(0.13)         N/A           Additional "White" detailed responses         N/A         30.3%(0.30)         N/A         29.9%(0.44)         N/A         25.7%(0.35)           HISPANIC Detailed Groups:         N/A         N/A         N/A         50.5%(0.59)         5.66%(0.73)         N/A           Mexican or Mexican American         59.2%(0.89)         N/A         N/A         10.0%(0.42)         11.5%(0.38)         N/A           Cuban         5.0%(0.22)         N/A         N/A         44.9%(0.20)         1.7         N/A           Salvadoran         N/A         3.5%(0.17)         <                                                                                                                                                                                                                                                                                                                                                                                                                                                                                                                                                                           | White Detailed Groups:                   |                             |             |                        |                            |                        |             |
| English                                                                                                                                                                                                                                                                                                                                                                                                                                                                                                                                                                                                                                                                                                                                                                                                                                                                                                                                                                                                                                                                                                                                                                                                                                                                                                                                                                                                                                                                                                                                                                                                                                                                                                                                                                                                                            | German                                   | N/A                         | 24.4%(0.27) | N/A                    | 28.7%(0.38)                | 38.5%(0.34)            | N/A         |
| Halian                                                                                                                                                                                                                                                                                                                                                                                                                                                                                                                                                                                                                                                                                                                                                                                                                                                                                                                                                                                                                                                                                                                                                                                                                                                                                                                                                                                                                                                                                                                                                                                                                                                                                                                                                                                                                             | Irish                                    | N/A                         | 20.0%(0.27) | N/A                    | 23.2%(0.31)                | 32.8%(0.25)            | N/A         |
| Polish                                                                                                                                                                                                                                                                                                                                                                                                                                                                                                                                                                                                                                                                                                                                                                                                                                                                                                                                                                                                                                                                                                                                                                                                                                                                                                                                                                                                                                                                                                                                                                                                                                                                                                                                                                                                                             | English                                  | N/A                         | 20.5%(0.16) | N/A                    | 24.9%(0.16)                | 38.0%(0.21)            | N/A         |
| N/A   4.7%(0.10)                                                                                                                                                                                                                                                                                                                                                                                                                                                                                                                                                                                                                                                                                                                                                                                                                                                                                                                                                                                                                                                                                                                                                                                                                                                                                                                                                                                                                                                                                                                                                                                                                                                                                                                                                                                                                   | Italian                                  | N/A                         | 8.0%(0.26)  | N/A                    | 8.5%(0.26)                 | 11.1%(0.29)            | N/A         |
| Additional "White" detailed responses         N/A         30.3%(0.30)         N/A         29.9%(0.44)         N/A         25.7%(0.35)           HISPANIC Detailed Groups:         Mexican or Mexican American         59.2%(0.89)         N/A         N/A         50.5%(0.59)         56.6%(0.73)         N/A           Puerto Rican         12.3%(0.63)         N/A         N/A         10.0%(0.42)         11.5%(0.38)         N/A           Cuban         5.0%(0.22)         N/A         N/A         4.4%(0.20)         4.9%(0.27)         N/A           Salvadoran         N/A         2.9%(0.14)         N/A         3.1%(0.14)         3.5%(0.17)         N/A           Dominican         N/A         3.5%(0.17)         N/A         3.4%(0.14)         3.5%(0.17)         N/A           Colombian         N/A         3.3%(0.20)         N/A         2.4%(0.12)         3.7%(0.16)         N/A           Additional "Hispanic" detailed responses         N/A         13.1%(0.30)         N/A         14.6%(0.33)         N/A         15.4%(0.45)           Black Detailed Groups:           African American         N/A         5.5.0%(0.51)         N/A         56.7%(0.44)         83.3%(0.37)                                                                                                                                                                                                                                                                                                                                                                                                                                                                                                                                                                                                                          | Polish                                   | N/A                         | 4.9%(0.14)  | N/A                    | 5.6%(0.16)                 | 7.5%(0.19)             | N/A         |
| HISPANIC Detailed Groups:                                                                                                                                                                                                                                                                                                                                                                                                                                                                                                                                                                                                                                                                                                                                                                                                                                                                                                                                                                                                                                                                                                                                                                                                                                                                                                                                                                                                                                                                                                                                                                                                                                                                                                                                                                                                          | French                                   | N/A                         | 4.7%(0.10)  | N/A                    | 5.8%(0.13)                 | 7.8%(0.14)             | N/A         |
| Mexican or Mexican American         59.2%(0.89)         N/A         N/A         50.5%(0.59)         56.6%(0.73)         N/A           Puerto Rican         12.3%(0.63)         N/A         N/A         10.0%(0.42)         11.5%(0.38)         N/A           Cuban         5.0%(0.22)         N/A         N/A         4.4%(0.20)         4.9%(0.27)         N/A           Salvadoran         N/A         2.9%(0.14)         N/A         3.1%(0.14)         3.5%(0.17)         N/A           Dominican         N/A         3.5%(0.17)         N/A         3.4%(0.16)         4.6%(0.24)         N/A           Additional "Hispanic" detailed responses         N/A         13.1%(0.30)         N/A         14.6%(0.33)         N/A         15.4%(0.45)           Black Detailed Groups:         N/A         55.0%(0.51)         N/A         56.7%(0.44)         83.3%(0.37)         N/A           Jamaican         N/A         55.0%(0.51)         N/A         56.7%(0.44)         83.3%(0.37)         N/A           Haitian         N/A         1.5%(0.12)         N/A         1.6%(0.13)         1.8%(0.15)         N/A           Nigerian         N/A         0.6%(0.09)         N/A         0.6%(0.09)         N/A         0.6%(0.07)         0.8%(0.12)         N/A                                                                                                                                                                                                                                                                                                                                                                                                                                                                                                                                                            | Additional "White" detailed responses    | N/A                         | 30.3%(0.30) | N/A                    | 29.9%(0.44)                | N/A                    | 25.7%(0.35) |
| Puerto Rican         12.3%(0.63)         N/A         N/A         10.0%(0.42)         11.5%(0.38)         N/A           Cuban         5.0%(0.22)         N/A         N/A         4.4%(0.20)         4.9%(0.27)         N/A           Salvadoran         N/A         2.9%(0.14)         N/A         3.1%(0.14)         3.5%(0.17)         N/A           Dominican         N/A         3.5%(0.17)         N/A         3.4%(0.16)         4.6%(0.24)         N/A           Additional "Hispanic" detailed responses         N/A         13.1%(0.30)         N/A         2.4%(0.12)         3.7%(0.16)         N/A           Black Detailed Groups:         N/A         13.1%(0.30)         N/A         14.6%(0.33)         N/A         15.4%(0.45)           Haitian         N/A         55.0%(0.51)         N/A         56.7%(0.44)         83.3%(0.37)         N/A           A Haitian         N/A         2.1%(0.14)         N/A         2.3%(0.12)         3.0%(0.16)         N/A           Nigerian         N/A         0.8%(0.09)         N/A         0.6%(0.07)         0.8%(0.12)         N/A           Somali         N/A         0.6%(0.09)         N/A         0.6%(0.07)         0.8%(0.12)         N/A           Additional "Black" detailed responses                                                                                                                                                                                                                                                                                                                                                                                                                                                                                                                                                                    | HISPANIC Detailed Groups:                |                             |             |                        |                            |                        |             |
| Cuban         5.0%(0.22)         N/A         N/A         4.4%(0.20)         4.9%(0.27)         N/A           Salvadoran         N/A         2.9%(0.14)         N/A         3.1%(0.14)         3.5%(0.17)         N/A           Dominican         N/A         3.5%(0.17)         N/A         3.4%(0.16)         4.6%(0.24)         N/A           Colombian         N/A         3.0%(0.20)         N/A         2.4%(0.12)         3.7%(0.16)         N/A           Additional "Hispanie" detailed responses         N/A         13.1%(0.30)         N/A         14.6%(0.33)         N/A         15.4%(0.45)           Black Detailed Groups:         USA           African American         N/A         55.0%(0.51)         N/A         56.7%(0.44)         83.3%(0.37)         N/A           Jamaican         N/A         55.0%(0.51)         N/A         56.7%(0.44)         83.3%(0.37)         N/A           Haitian         N/A         2.1%(0.14)         N/A         2.3%(0.12)         3.0%(0.16)         N/A           Nigerian         N/A         0.8%(0.09)         N/A         0.8%(0.08)         1.4%(0.14)         N/A           Ethiopian         N/A         0.6%(0.09)         N/A         0.6%(0.07)         0.8%(0.12)         N                                                                                                                                                                                                                                                                                                                                                                                                                                                                                                                                                                                 | Mexican or Mexican American              | 59.2%(0.89)                 | N/A         | N/A                    | 50.5%(0.59)                | 56.6%(0.73)            | N/A         |
| Salvadoran         N/A         2.9%(0.14)         N/A         3.1%(0.14)         3.5%(0.17)         N/A           Dominican         N/A         3.5%(0.17)         N/A         3.4%(0.16)         4.6%(0.24)         N/A           Colombian         N/A         3.0%(0.20)         N/A         2.4%(0.12)         3.7%(0.16)         N/A           Additional "Hispanic" detailed responses         N/A         13.1%(0.30)         N/A         14.6%(0.33)         N/A         15.4%(0.45)           Black Detailed Groups:         *** The Colombian**         *** The Colombian** <th< td=""><td>Puerto Rican</td><td>12.3%(0.63)</td><td>N/A</td><td>N/A</td><td>10.0%(0.42)</td><td>11.5%(0.38)</td><td>N/A</td></th<>                                                                                                                                                                                                                                                                                                                                                                                                                                                               | Puerto Rican                             | 12.3%(0.63)                 | N/A         | N/A                    | 10.0%(0.42)                | 11.5%(0.38)            | N/A         |
| Dominican         N/A         3.5%(0.17)         N/A         3.4%(0.16)         4.6%(0.24)         N/A           Colombian         N/A         3.0%(0.20)         N/A         2.4%(0.12)         3.7%(0.16)         N/A           Additional "Hispanic" detailed responses         N/A         13.1%(0.30)         N/A         14.6%(0.33)         N/A         15.4%(0.45)           Black Detailed Groups:         USA           African American         N/A         55.0%(0.51)         N/A         56.7%(0.44)         83.3%(0.37)         N/A           Jamaican         N/A         2.1%(0.14)         N/A         2.3%(0.12)         3.0%(0.16)         N/A           Haitian         N/A         1.5%(0.12)         N/A         1.6%(0.13)         1.8%(0.15)         N/A           Nigerian         N/A         0.8%(0.09)         N/A         0.8%(0.08)         1.4%(0.14)         N/A           Ethiopian         N/A         0.6%(0.09)         N/A         0.6%(0.07)         0.8%(0.12)         N/A           Somali         N/A         0.2%(0.04)         N/A         0.2%(0.05)         0.3%(0.06)         N/A           Additional "Black" detailed responses         N/A         9.3%(0.31)         N/A         1.7%(0.43)         2.49                                                                                                                                                                                                                                                                                                                                                                                                                                                                                                                                                                        | Cuban                                    | 5.0%(0.22)                  | N/A         | N/A                    | 4.4%(0.20)                 | 4.9%(0.27)             | N/A         |
| Colombian         N/A         3.0%(0.20)         N/A         2.4%(0.12)         3.7%(0.16)         N/A           Additional "Hispanic" detailed responses         N/A         13.1%(0.30)         N/A         14.6%(0.33)         N/A         15.4%(0.45)           Black Detailed Groups:         US           African American         N/A         55.0%(0.51)         N/A         56.7%(0.44)         83.3%(0.37)         N/A           Jamaican         N/A         2.1%(0.14)         N/A         2.3%(0.12)         3.0%(0.16)         N/A           Haitian         N/A         1.5%(0.12)         N/A         1.6%(0.13)         1.8%(0.15)         N/A           Nigerian         N/A         0.8%(0.09)         N/A         0.6%(0.09)         1.4%(0.14)         N/A           Ethiopian         N/A         0.6%(0.09)         N/A         0.6%(0.07)         0.8%(0.12)         N/A           Somali         N/A         0.2%(0.04)         N/A         0.2%(0.05)         0.3%(0.06)         N/A           Additional "Black" detailed responses         N/A         9.3%(0.31)         N/A         8.7%(0.29)         N/A         6.3%(0.27)           Asian Detailed Groups:         US         US         US                                                                                                                                                                                                                                                                                                                                                                                                                                                                                                                                                                                                      | Salvadoran                               | N/A                         | 2.9%(0.14)  | N/A                    | 3.1%(0.14)                 | 3.5%(0.17)             | N/A         |
| Additional "Hispanic" detailed responses         N/A         13.1%(0.30)         N/A         14.6%(0.33)         N/A         15.4%(0.45)           Black Detailed Groups:         Hispanic" detailed Groups:           African American         N/A         55.0%(0.51)         N/A         56.7%(0.44)         83.3%(0.37)         N/A           Jamaican         N/A         2.1%(0.14)         N/A         2.3%(0.12)         3.0%(0.16)         N/A           Haitian         N/A         1.5%(0.12)         N/A         1.6%(0.13)         1.8%(0.15)         N/A           Nigerian         N/A         0.8%(0.09)         N/A         0.8%(0.08)         1.4%(0.14)         N/A           Ethiopian         N/A         0.6%(0.09)         N/A         0.6%(0.07)         0.8%(0.12)         N/A           Somali         N/A         0.2%(0.04)         N/A         0.2%(0.05)         0.3%(0.06)         N/A           Additional "Black" detailed responses         N/A         9.3%(0.31)         N/A         8.7%(0.29)         N/A         6.3%(0.27)           Asian Detailed Groups:         Chinese         24.3%(0.48)         N/A         N/A         19.7%(0.43)         24.9%(0.48)         N/A           Filipino         21.3%(0.52) <t< td=""><td>Dominican</td><td>N/A</td><td>3.5%(0.17)</td><td>N/A</td><td>3.4%(0.16)</td><td>4.6%(0.24)</td><td>N/A</td></t<>                                                                                                                                                                                                                                                                                                                                                                                                                                          | Dominican                                | N/A                         | 3.5%(0.17)  | N/A                    | 3.4%(0.16)                 | 4.6%(0.24)             | N/A         |
| Black Detailed Groups:         Strican American         N/A         55.0%(0.51)         N/A         56.7%(0.44)         83.3%(0.37)         N/A           Jamaican         N/A         2.1%(0.14)         N/A         2.3%(0.12)         3.0%(0.16)         N/A           Haitian         N/A         1.5%(0.12)         N/A         1.6%(0.13)         1.8%(0.15)         N/A           Nigerian         N/A         0.8%(0.09)         N/A         0.8%(0.08)         1.4%(0.14)         N/A           Ethiopian         N/A         0.6%(0.09)         N/A         0.6%(0.07)         0.8%(0.12)         N/A           Somali         N/A         0.2%(0.04)         N/A         0.2%(0.05)         0.3%(0.06)         N/A           Additional "Black" detailed responses         N/A         9.3%(0.31)         N/A         8.7%(0.29)         N/A         6.3%(0.27)           Asian Detailed Groups:         Chinese         24.3%(0.48)         N/A         N/A         21.7%(0.43)         24.9%(0.48)         N/A           Filipino         21.3%(0.52)         N/A         N/A         19.7%(0.42)         20.5%(0.51)         N/A           Asian Indian         17.5%(0.51)         N/A         N/A         19.7%(0.44)         19.5%(0.56)         N/A                                                                                                                                                                                                                                                                                                                                                                                                                                                                                                                                                              | Colombian                                | N/A                         | 3.0%(0.20)  | N/A                    | 2.4%(0.12)                 | 3.7%(0.16)             | N/A         |
| African American         N/A         55.0%(0.51)         N/A         56.7%(0.44)         83.3%(0.37)         N/A           Jamaican         N/A         2.1%(0.14)         N/A         2.3%(0.12)         3.0%(0.16)         N/A           Haitian         N/A         1.5%(0.12)         N/A         1.6%(0.13)         1.8%(0.15)         N/A           Nigerian         N/A         0.8%(0.09)         N/A         0.8%(0.08)         1.4%(0.14)         N/A           Ethiopian         N/A         0.6%(0.09)         N/A         0.6%(0.07)         0.8%(0.12)         N/A           Somali         N/A         0.2%(0.04)         N/A         0.2%(0.05)         0.3%(0.06)         N/A           Additional "Black" detailed responses         N/A         9.3%(0.31)         N/A         8.7%(0.29)         N/A         6.3%(0.27)           Asian Detailed Groups:         24.3%(0.48)         N/A         N/A         19.7%(0.43)         24.9%(0.48)         N/A           Filipino         21.3%(0.52)         N/A         N/A         19.7%(0.42)         20.5%(0.51)         N/A           Asian Indian         17.5%(0.51)         N/A         N/A         16.6%(0.44)         19.5%(0.56)         N/A           Vietnamese         8.4%(0.36)                                                                                                                                                                                                                                                                                                                                                                                                                                                                                                                                                                     | Additional "Hispanic" detailed responses | N/A                         | 13.1%(0.30) | N/A                    | 14.6%(0.33)                | N/A                    | 15.4%(0.45) |
| Jamaican         N/A         2.1%(0.14)         N/A         2.3%(0.12)         3.0%(0.16)         N/A           Haitian         N/A         1.5%(0.12)         N/A         1.6%(0.13)         1.8%(0.15)         N/A           Nigerian         N/A         0.8%(0.09)         N/A         0.8%(0.08)         1.4%(0.14)         N/A           Ethiopian         N/A         0.6%(0.09)         N/A         0.6%(0.07)         0.8%(0.12)         N/A           Somali         N/A         0.2%(0.04)         N/A         0.2%(0.05)         0.3%(0.06)         N/A           Additional "Black" detailed responses         N/A         9.3%(0.31)         N/A         8.7%(0.29)         N/A         6.3%(0.27)           Asian Detailed Groups:         24.3%(0.48)         N/A         N/A         21.7%(0.43)         24.9%(0.48)         N/A           Filipino         21.3%(0.52)         N/A         N/A         19.7%(0.42)         20.5%(0.51)         N/A           Asian Indian         17.5%(0.51)         N/A         N/A         19.7%(0.42)         20.5%(0.51)         N/A           Vietnamese         8.4%(0.36)         N/A         N/A         9.8%(0.38)         8.7%(0.40)         N/A           Additional "Asian" detailed responses                                                                                                                                                                                                                                                                                                                                                                                                                                                                                                                                                                      | Black Detailed Groups:                   |                             |             |                        |                            |                        |             |
| Haitian         N/A         1.5%(0.12)         N/A         1.6%(0.13)         1.8%(0.15)         N/A           Nigerian         N/A         0.8%(0.09)         N/A         0.8%(0.08)         1.4%(0.14)         N/A           Ethiopian         N/A         0.6%(0.09)         N/A         0.6%(0.07)         0.8%(0.12)         N/A           Somali         N/A         0.2%(0.04)         N/A         0.2%(0.05)         0.3%(0.06)         N/A           Additional "Black" detailed responses         N/A         9.3%(0.31)         N/A         8.7%(0.29)         N/A         6.3%(0.27)           Asian Detailed Groups:         Use of this properties of the                                                                                                                                                                  | African American                         | N/A                         | 55.0%(0.51) | N/A                    | 56.7%(0.44)                | 83.3%(0.37)            | N/A         |
| Nigerian         N/A         0.8%(0.09)         N/A         0.8%(0.08)         1.4%(0.14)         N/A           Ethiopian         N/A         0.6%(0.09)         N/A         0.6%(0.07)         0.8%(0.12)         N/A           Somali         N/A         0.2%(0.04)         N/A         0.2%(0.05)         0.3%(0.06)         N/A           Additional "Black" detailed responses         N/A         9.3%(0.31)         N/A         8.7%(0.29)         N/A         6.3%(0.27)           Asian Detailed Groups:         USA           Chinese         24.3%(0.48)         N/A         N/A         21.7%(0.43)         24.9%(0.48)         N/A           Filipino         21.3%(0.52)         N/A         N/A         19.7%(0.42)         20.5%(0.51)         N/A           Asian Indian         17.5%(0.51)         N/A         N/A         16.6%(0.44)         19.5%(0.56)         N/A           Vietnamese         8.4%(0.36)         N/A         N/A         9.8%(0.38)         8.7%(0.40)         N/A           Korean         9.3%(0.32)         N/A         N/A         9.3%(0.34)         8.9%(0.35)         N/A           Japanese         8.1%(0.29)         N/A         N/A         13.7%(0.44)         N/A         13.9%(0.55)                                                                                                                                                                                                                                                                                                                                                                                                                                                                                                                                                                                       | Jamaican                                 | N/A                         | 2.1%(0.14)  | N/A                    | 2.3%(0.12)                 | 3.0%(0.16)             | N/A         |
| Ethiopian         N/A         0.6%(0.09)         N/A         0.6%(0.07)         0.8%(0.12)         N/A           Somali         N/A         0.2%(0.04)         N/A         0.2%(0.05)         0.3%(0.06)         N/A           Additional "Black" detailed responses         N/A         9.3%(0.31)         N/A         8.7%(0.29)         N/A         6.3%(0.27)           Asian Detailed Groups:         Use of the color of the colo | Haitian                                  | N/A                         | 1.5%(0.12)  | N/A                    | 1.6%(0.13)                 | 1.8%(0.15)             | N/A         |
| Somali         N/A         0.2%(0.04)         N/A         0.2%(0.05)         0.3%(0.06)         N/A           Additional "Black" detailed responses         N/A         9.3%(0.31)         N/A         8.7%(0.29)         N/A         6.3%(0.27)           Asian Detailed Groups:         Chinese         24.3%(0.48)         N/A         N/A         21.7%(0.43)         24.9%(0.48)         N/A           Filipino         21.3%(0.52)         N/A         N/A         19.7%(0.42)         20.5%(0.51)         N/A           Asian Indian         17.5%(0.51)         N/A         N/A         16.6%(0.44)         19.5%(0.56)         N/A           Vietnamese         8.4%(0.36)         N/A         N/A         9.8%(0.38)         8.7%(0.40)         N/A           Korean         9.3%(0.32)         N/A         N/A         9.3%(0.34)         8.9%(0.35)         N/A           Additional "Asian" detailed responses         N/A         13.0%(0.49)         N/A         13.7%(0.44)         N/A         13.9%(0.55)           AIAN Detailed Groups:         N/A         1.8%(0.17)         N/A         1.9%(0.18)         N/A         2.1%(0.24)                                                                                                                                                                                                                                                                                                                                                                                                                                                                                                                                                                                                                                                                           | Nigerian                                 | N/A                         | 0.8%(0.09)  | N/A                    | 0.8%(0.08)                 | 1.4%(0.14)             | N/A         |
| Additional "Black" detailed responses         N/A         9.3%(0.31)         N/A         8.7%(0.29)         N/A         6.3%(0.27)           Asian Detailed Groups:         Chinese         24.3%(0.48)         N/A         N/A         21.7%(0.43)         24.9%(0.48)         N/A           Filipino         21.3%(0.52)         N/A         N/A         19.7%(0.42)         20.5%(0.51)         N/A           Asian Indian         17.5%(0.51)         N/A         N/A         16.6%(0.44)         19.5%(0.56)         N/A           Vietnamese         8.4%(0.36)         N/A         N/A         9.8%(0.38)         8.7%(0.40)         N/A           Korean         9.3%(0.32)         N/A         N/A         9.3%(0.34)         8.9%(0.35)         N/A           Japanese         8.1%(0.29)         N/A         N/A         13.7%(0.44)         N/A         13.9%(0.55)           AlAN Detailed Groups:         N/A         1.8%(0.17)         N/A         1.9%(0.18)         N/A         2.1%(0.24)                                                                                                                                                                                                                                                                                                                                                                                                                                                                                                                                                                                                                                                                                                                                                                                                                       | Ethiopian                                | N/A                         | 0.6%(0.09)  | N/A                    | 0.6%(0.07)                 | 0.8%(0.12)             | N/A         |
| Asian Detailed Groups:         24.3%(0.48)         N/A         N/A         21.7%(0.43)         24.9%(0.48)         N/A           Filipino         21.3%(0.52)         N/A         N/A         19.7%(0.42)         20.5%(0.51)         N/A           Asian Indian         17.5%(0.51)         N/A         N/A         16.6%(0.44)         19.5%(0.56)         N/A           Vietnamese         8.4%(0.36)         N/A         N/A         9.8%(0.38)         8.7%(0.40)         N/A           Korean         9.3%(0.32)         N/A         N/A         9.3%(0.34)         8.9%(0.35)         N/A           Japanese         8.1%(0.29)         N/A         N/A         8.0%(0.27)         8.0%(0.31)         N/A           Additional "Asian" detailed responses         N/A         13.0%(0.49)         N/A         13.7%(0.44)         N/A         13.9%(0.55)           AIAN Detailed Groups:         N/A         1.8%(0.17)         N/A         1.9%(0.18)         N/A         2.1%(0.24)                                                                                                                                                                                                                                                                                                                                                                                                                                                                                                                                                                                                                                                                                                                                                                                                                                      | Somali                                   | N/A                         | 0.2%(0.04)  | N/A                    | 0.2%(0.05)                 | 0.3%(0.06)             | N/A         |
| Chinese         24.3%(0.48)         N/A         N/A         21.7%(0.43)         24.9%(0.48)         N/A           Filipino         21.3%(0.52)         N/A         N/A         19.7%(0.42)         20.5%(0.51)         N/A           Asian Indian         17.5%(0.51)         N/A         N/A         16.6%(0.44)         19.5%(0.56)         N/A           Vietnamese         8.4%(0.36)         N/A         N/A         9.8%(0.38)         8.7%(0.40)         N/A           Korean         9.3%(0.32)         N/A         N/A         9.3%(0.34)         8.9%(0.35)         N/A           Japanese         8.1%(0.29)         N/A         N/A         8.0%(0.27)         8.0%(0.31)         N/A           Additional "Asian" detailed responses         N/A         13.0%(0.49)         N/A         13.7%(0.44)         N/A         13.9%(0.55)           AIAN Detailed Groups:         N/A         1.8%(0.17)         N/A         1.9%(0.18)         N/A         2.1%(0.24)                                                                                                                                                                                                                                                                                                                                                                                                                                                                                                                                                                                                                                                                                                                                                                                                                                                     | Additional "Black" detailed responses    | N/A                         | 9.3%(0.31)  | N/A                    | 8.7%(0.29)                 | N/A                    | 6.3%(0.27)  |
| Filipino         21.3%(0.52)         N/A         N/A         19.7%(0.42)         20.5%(0.51)         N/A           Asian Indian         17.5%(0.51)         N/A         N/A         16.6%(0.44)         19.5%(0.56)         N/A           Vietnamese         8.4%(0.36)         N/A         N/A         9.8%(0.38)         8.7%(0.40)         N/A           Korean         9.3%(0.32)         N/A         N/A         9.3%(0.34)         8.9%(0.35)         N/A           Japanese         8.1%(0.29)         N/A         N/A         8.0%(0.27)         8.0%(0.31)         N/A           Additional "Asian" detailed responses         N/A         13.0%(0.49)         N/A         13.7%(0.44)         N/A         13.9%(0.55)           AIAN Detailed Groups:         N/A         1.8%(0.17)         N/A         1.9%(0.18)         N/A         2.1%(0.24)                                                                                                                                                                                                                                                                                                                                                                                                                                                                                                                                                                                                                                                                                                                                                                                                                                                                                                                                                                       | Asian Detailed Groups:                   |                             |             |                        |                            |                        |             |
| Asian Indian         17.5%(0.51)         N/A         N/A         16.6%(0.44)         19.5%(0.56)         N/A           Vietnamese         8.4%(0.36)         N/A         N/A         9.8%(0.38)         8.7%(0.40)         N/A           Korean         9.3%(0.32)         N/A         N/A         9.3%(0.34)         8.9%(0.35)         N/A           Japanese         8.1%(0.29)         N/A         N/A         8.0%(0.27)         8.0%(0.31)         N/A           Additional "Asian" detailed responses         N/A         13.0%(0.49)         N/A         13.7%(0.44)         N/A         13.9%(0.55)           AIAN Detailed Groups:         N/A         1.8%(0.17)         N/A         1.9%(0.18)         N/A         2.1%(0.24)                                                                                                                                                                                                                                                                                                                                                                                                                                                                                                                                                                                                                                                                                                                                                                                                                                                                                                                                                                                                                                                                                          | Chinese                                  | 24.3%(0.48)                 | N/A         | N/A                    | 21.7%(0.43)                | 24.9%(0.48)            | N/A         |
| Vietnamese         8.4%(0.36)         N/A         N/A         9.8%(0.38)         8.7%(0.40)         N/A           Korean         9.3%(0.32)         N/A         N/A         9.3%(0.34)         8.9%(0.35)         N/A           Japanese         8.1%(0.29)         N/A         N/A         8.0%(0.27)         8.0%(0.31)         N/A           Additional "Asian" detailed responses         N/A         13.0%(0.49)         N/A         13.7%(0.44)         N/A         13.9%(0.55)           AIAN Detailed Groups:         N/A         1.8%(0.17)         N/A         1.9%(0.18)         N/A         2.1%(0.24)                                                                                                                                                                                                                                                                                                                                                                                                                                                                                                                                                                                                                                                                                                                                                                                                                                                                                                                                                                                                                                                                                                                                                                                                                 | Filipino                                 | 21.3%(0.52)                 | N/A         | N/A                    | 19.7%(0.42)                | 20.5%(0.51)            | N/A         |
| Korean         9.3%(0.32)         N/A         N/A         9.3%(0.34)         8.9%(0.35)         N/A           Japanese         8.1%(0.29)         N/A         N/A         8.0%(0.27)         8.0%(0.31)         N/A           Additional "Asian" detailed responses         N/A         13.0%(0.49)         N/A         13.7%(0.44)         N/A         13.9%(0.55)           AIAN Detailed Groups:         N/A         1.8%(0.17)         N/A         1.9%(0.18)         N/A         2.1%(0.24)                                                                                                                                                                                                                                                                                                                                                                                                                                                                                                                                                                                                                                                                                                                                                                                                                                                                                                                                                                                                                                                                                                                                                                                                                                                                                                                                   | Asian Indian                             | 17.5%(0.51)                 | N/A         | N/A                    | 16.6%(0.44)                | 19.5%(0.56)            | N/A         |
| Japanese         8.1%(0.29)         N/A         N/A         8.0%(0.27)         8.0%(0.31)         N/A           Additional "Asian" detailed responses         N/A         13.0%(0.49)         N/A         13.7%(0.44)         N/A         13.9%(0.55)           AIAN Detailed Groups:         N/A         1.8%(0.17)         N/A         1.9%(0.18)         N/A         2.1%(0.24)                                                                                                                                                                                                                                                                                                                                                                                                                                                                                                                                                                                                                                                                                                                                                                                                                                                                                                                                                                                                                                                                                                                                                                                                                                                                                                                                                                                                                                                 | Vietnamese                               | 8.4%(0.36)                  | N/A         | N/A                    | 9.8%(0.38)                 | 8.7%(0.40)             | N/A         |
| Additional "Asian" detailed responses         N/A         13.0%(0.49)         N/A         13.7%(0.44)         N/A         13.9%(0.55)           AIAN Detailed Groups:         N/A         1.8%(0.17)         N/A         1.9%(0.18)         N/A         2.1%(0.24)                                                                                                                                                                                                                                                                                                                                                                                                                                                                                                                                                                                                                                                                                                                                                                                                                                                                                                                                                                                                                                                                                                                                                                                                                                                                                                                                                                                                                                                                                                                                                                 | Korean                                   | 9.3%(0.32)                  | N/A         | N/A                    | 9.3%(0.34)                 | 8.9%(0.35)             | N/A         |
| AIAN Detailed Groups:         Navajo Nation         N/A         1.8%(0.17)         N/A         1.9%(0.18)         N/A         2.1%(0.24)                                                                                                                                                                                                                                                                                                                                                                                                                                                                                                                                                                                                                                                                                                                                                                                                                                                                                                                                                                                                                                                                                                                                                                                                                                                                                                                                                                                                                                                                                                                                                                                                                                                                                           | Japanese                                 | 8.1%(0.29)                  | N/A         | N/A                    | 8.0%(0.27)                 | 8.0%(0.31)             | N/A         |
| Navajo Nation         N/A         1.8%(0.17)         N/A         1.9%(0.18)         N/A         2.1%(0.24)                                                                                                                                                                                                                                                                                                                                                                                                                                                                                                                                                                                                                                                                                                                                                                                                                                                                                                                                                                                                                                                                                                                                                                                                                                                                                                                                                                                                                                                                                                                                                                                                                                                                                                                         | Additional "Asian" detailed responses    | N/A                         | 13.0%(0.49) | N/A                    | 13.7%(0.44)                | N/A                    | 13.9%(0.55) |
|                                                                                                                                                                                                                                                                                                                                                                                                                                                                                                                                                                                                                                                                                                                                                                                                                                                                                                                                                                                                                                                                                                                                                                                                                                                                                                                                                                                                                                                                                                                                                                                                                                                                                                                                                                                                                                    | AIAN Detailed Groups:                    |                             |             |                        |                            |                        |             |
| <b>Blackfeet Tribe</b> N/A 3.9%(0.31) N/A 3.4%(0.27) N/A 3.9%(0.32)                                                                                                                                                                                                                                                                                                                                                                                                                                                                                                                                                                                                                                                                                                                                                                                                                                                                                                                                                                                                                                                                                                                                                                                                                                                                                                                                                                                                                                                                                                                                                                                                                                                                                                                                                                | Navajo Nation                            | N/A                         | 1.8%(0.17)  | N/A                    | 1.9%(0.18)                 | N/A                    | 2.1%(0.24)  |
|                                                                                                                                                                                                                                                                                                                                                                                                                                                                                                                                                                                                                                                                                                                                                                                                                                                                                                                                                                                                                                                                                                                                                                                                                                                                                                                                                                                                                                                                                                                                                                                                                                                                                                                                                                                                                                    | Blackfeet Tribe                          | N/A                         | 3.9%(0.31)  | N/A                    | 3.4%(0.27)                 | N/A                    | 3.9%(0.32)  |

|                                                            | Separate (with Dedicated           |                           |                                    | Question with sponse Areas   | Combined Question<br>Checkle       |                           |
|------------------------------------------------------------|------------------------------------|---------------------------|------------------------------------|------------------------------|------------------------------------|---------------------------|
|                                                            | Group has<br>Dedicated<br>Checkbox | Must Use<br>Write-In Area | Group has<br>Dedicated<br>Checkbox | Must Use<br>Write-In<br>Area | Group has<br>Dedicated<br>Checkbox | Must Use<br>Write-In Area |
| Mayan                                                      | N/A                                | 1.2%(0.17)                | N/A                                | 0.2%(0.06)                   | N/A                                | 0.3%(0.08)                |
| Aztec                                                      | N/A                                | 2.8%(0.29)                | N/A                                | 0.5%(0.10)                   | N/A                                | 0.6%(0.12)                |
| Native Village of Barrow Inupiat<br>Traditional Government | N/A                                | 0.0%(0.01)                | N/A                                | 0.0%(0.01)                   | N/A                                | 0.0%(0.01)                |
| Nome Eskimo Community                                      | N/A                                | 0.0%(0.02)                | N/A                                | 0.0%(0.01)                   | N/A                                | 0.1%(0.04)                |
| Additional "AIAN" detailed responses                       | N/A                                | 61.9%(0.71)               | N/A                                | 62.5%(0.74)                  | N/A                                | 64.2%(0.78)               |
| MENA Detailed Groups:                                      |                                    |                           |                                    |                              |                                    |                           |
| Lebanese                                                   | N/A                                | 21.7%(1.38)               | N/A                                | 22.9%(1.32)                  | 26.2%(1.50)                        | N/A                       |
| Iranian                                                    | N/A                                | 18.7%(1.32)               | N/A                                | 15.6%(1.05)                  | 17.5%(1.03)                        | N/A                       |
| Egyptian                                                   | N/A                                | 10.7%(1.10)               | N/A                                | 10.9%(1.04)                  | 14.7%(1.24)                        | N/A                       |
| Syrian                                                     | N/A                                | 7.8%(0.82)                | N/A                                | 8.6%(0.84)                   | 8.3%(0.85)                         | N/A                       |
| Moroccan                                                   | N/A                                | 3.3%(0.63)                | N/A                                | 4.3%(0.58)                   | 4.4%(0.70)                         | N/A                       |
| Algerian                                                   | N/A                                | 0.4%(0.20)                | N/A                                | 1.3%(0.39)                   | 1.1%(0.30)                         | N/A                       |
| Additional "MENA" detailed responses                       | N/A                                | 30.2%(1.82)               | N/A                                | 29.9%(1.35)                  | N/A                                | 28.1%(1.51)               |
| NHPI Detailed Groups:                                      |                                    |                           |                                    |                              |                                    |                           |
| Native Hawaiian                                            | 47.9%(2.68)                        | N/A                       | N/A                                | 44.3%(2.15)                  | 56.4%(2.65)                        | N/A                       |
| Samoan                                                     | 13.1%(1.55)                        | N/A                       | N/A                                | 13.8%(1.60)                  | 14.0%(1.92)                        | N/A                       |
| Chamorro                                                   | 10.2%(1.47)                        | N/A                       | N/A                                | 9.1%(1.49)                   | 8.2%(1.49)                         | N/A                       |
| Tongan                                                     | N/A                                | 5.5%(1.74)                | N/A                                | 3.4%(0.95)                   | 5.3%(1.09)                         | N/A                       |
| Fijian                                                     | N/A                                | 1.4%(0.46)                | N/A                                | 4.0%(0.94)                   | 4.9%(0.92)                         | N/A                       |
| Marshallese                                                | N/A                                | 1.0%(0.48)                | N/A                                | 1.0%(0.43)                   | 1.5%(0.46)                         | N/A                       |
| Additional "Pacific Islander" detailed responses           | N/A                                | 9.8%(1.66)                | N/A                                | 10.1%(1.46)                  | N/A                                | 7.9%(1.46)                |
| SOR Detailed Groups:                                       |                                    |                           |                                    |                              |                                    |                           |
| Brazilian                                                  | N/A                                | 1.2%(0.11)                | N/A                                | 9.4%(0.71)                   | N/A                                | 14.6%(1.21)               |
| Cape Verdean                                               | N/A                                | 0.2%(0.04)                | N/A                                | 2.1%(0.38)                   | N/A                                | 1.6%(0.40)                |
| Additional Hispanic "SOR" detailed responses               | N/A                                | 56.7%(0.53)               | N/A                                | N/A                          | N/A                                | N/A                       |
| Additional non-Hispanic "SOR" detailed responses           | N/A                                | 10.6%(0.36)               | N/A                                | 78.9%(1.04)                  | N/A                                | 75.5%(1.43)               |
| 2015 N. d. 1 C T 1 . N.                                    |                                    |                           |                                    |                              |                                    |                           |

### Table H38. Reporting of Detailed Groups by Question Format for TQA

(Note, the percentages in each category do not add to the total. This is because the detailed groups are tallies of the number of *responses* rather than the number of *respondents*. Respondents reporting several groups are counted several times. For example, a respondent reporting "German, Irish, and African American" would be included in the "German," "Irish," and "African American" percentages.)

|                                          | Separate Q                         |                              | Combined Q<br>Write-In Re          | uestion with sponse Areas    | Combined Q<br>Detailed C           |                              |
|------------------------------------------|------------------------------------|------------------------------|------------------------------------|------------------------------|------------------------------------|------------------------------|
|                                          | Group has<br>Dedicated<br>Checkbox | Must Use<br>Write-In<br>Area | Group has<br>Dedicated<br>Checkbox | Must Use<br>Write-In<br>Area | Group has<br>Dedicated<br>Checkbox | Must Use<br>Write-In<br>Area |
| White Detailed Groups:                   |                                    |                              |                                    |                              |                                    |                              |
| German                                   | N/A                                | 25.2%(0.49)                  | N/A                                | 28.9%(0.56)                  | 28.9%(0.50)                        | N/A                          |
| Irish                                    | N/A                                | 20.8%(0.39)                  | N/A                                | 22.9%(0.45)                  | 25.4%(0.47)                        | N/A                          |
| English                                  | N/A                                | 17.1%(0.38)                  | N/A                                | 20.6%(0.45)                  | 21.3%(0.47)                        | N/A                          |
| Italian                                  | N/A                                | 7.2%(0.37)                   | N/A                                | 7.4%(0.38)                   | 7.6%(0.36)                         | N/A                          |
| Polish                                   | N/A                                | 4.1%(0.24)                   | N/A                                | 4.9%(0.25)                   | 4.5%(0.25)                         | N/A                          |
| French                                   | N/A                                | 5.1%(0.22)                   | N/A                                | 6.2%(0.26)                   | 6.0%(0.25)                         | N/A                          |
| Additional "White" detailed responses    | N/A                                | 28.9%(0.53)                  | N/A                                | 32.6%(0.62)                  | N/A                                | 31.4%(0.56)                  |
| HISPANIC Detailed Groups:                |                                    |                              |                                    |                              |                                    |                              |
| Mexican or Mexican American              | 61.9%(1.58)                        | N/A                          | N/A                                | 58.7%(1.61)                  | 62.0%(1.50)                        | N/A                          |
| Puerto Rican                             | 10.1%(0.95)                        | N/A                          | N/A                                | 8.7%(0.84)                   | 9.8%(0.86)                         | N/A                          |
| Cuban                                    | 5.0%(0.53)                         | N/A                          | N/A                                | 4.2%(0.51)                   | 3.3%(0.40)                         | N/A                          |
| Salvadoran                               | N/A                                | 2.5%(0.46)                   | N/A                                | 3.4%(0.55)                   | 2.7%(0.40)                         | N/A                          |
| Dominican                                | N/A                                | 2.7%(0.42)                   | N/A                                | 2.8%(0.44)                   | 2.7%(0.53)                         | N/A                          |
| Colombian                                | N/A                                | 1.4%(0.28)                   | N/A                                | 1.7%(0.32)                   | 2.2%(0.38)                         | N/A                          |
| Additional "Hispanic" detailed responses | N/A                                | 12.2%(0.89)                  | N/A                                | 14.8%(0.88)                  | N/A                                | 13.5%(0.85)                  |
| Black Detailed Groups:                   |                                    |                              |                                    |                              |                                    |                              |
| African American                         | N/A                                | 67.2%(1.06)                  | N/A                                | 71.9%(1.11)                  | 79.6%(1.03)                        | N/A                          |
| Jamaican                                 | N/A                                | 1.8%(0.34)                   | N/A                                | 1.6%(0.31)                   | 1.9%(0.34)                         | N/A                          |
| Haitian                                  | N/A                                | 1.2%(0.32)                   | N/A                                | 0.9%(0.25)                   | 0.8%(0.24)                         | N/A                          |
| Nigerian                                 | N/A                                | 0.1%(0.08)                   | N/A                                | 0.4%(0.15)                   | 0.2%(0.11)                         | N/A                          |
| Ethiopian                                | N/A                                | 0.2%(0.11)                   | N/A                                | 0.5%(0.18)                   | 0.4%(0.20)                         | N/A                          |
| Somali                                   | N/A                                | 0.2%(0.12)                   | N/A                                | 0.1%(0.05)                   | 0.1%(0.13)                         | N/A                          |
| Additional "Black" detailed responses    | N/A                                | 9.3%(0.67)                   | N/A                                | 11.0%(0.78)                  | N/A                                | 8.1%(0.59)                   |
| Asian Detailed Groups:                   |                                    |                              |                                    |                              |                                    |                              |
| Chinese                                  | 17.0%(2.22)                        | N/A                          | N/A                                | 14.7%(1.64)                  | 20.0%(2.28)                        | N/A                          |
| Filipino                                 | 34.3%(3.34)                        | N/A                          | N/A                                | 27.3%(2.62)                  | 26.8%(2.73)                        | N/A                          |
| Asian Indian                             | 10.8%(1.93)                        | N/A                          | N/A                                | 14.0%(2.16)                  | 11.1%(2.06)                        | N/A                          |
| Vietnamese                               | 6.0%(1.54)                         | N/A                          | N/A                                | 9.3%(1.82)                   | 8.8%(1.91)                         | N/A                          |
| Korean                                   | 6.2%(1.16)                         | N/A                          | N/A                                | 6.4%(1.26)                   | 5.5%(1.14)                         | N/A                          |
| Japanese                                 | 12.4%(1.73)                        | N/A                          | N/A                                | 12.7%(1.46)                  | 11.2%(1.43)                        | N/A                          |
| Additional "Asian" detailed responses    | N/A                                | 12.6%(1.96)                  | N/A                                | 13.9%(2.38)                  | N/A                                | 17.0%(2.47)                  |
| AIAN Detailed Groups:                    |                                    |                              |                                    |                              |                                    |                              |
| Navajo Nation                            | N/A                                | 0.6%(0.21)                   | N/A                                | 1.0%(0.39)                   | N/A                                | 1.7%(0.59)                   |
| Blackfeet Tribe                          | N/A                                | 3.8%(0.71)                   | N/A                                | 2.8%(0.61)                   | N/A                                | 3.1%(0.64)                   |

|                                                            | Separate Q<br>(with Dedicated      |                              | Combined Q<br>Write-In Re          | uestion with<br>sponse Areas | Combined Question with<br>Detailed Checkboxes |                              |
|------------------------------------------------------------|------------------------------------|------------------------------|------------------------------------|------------------------------|-----------------------------------------------|------------------------------|
|                                                            | Group has<br>Dedicated<br>Checkbox | Must Use<br>Write-In<br>Area | Group has<br>Dedicated<br>Checkbox | Must Use<br>Write-In<br>Area | Group has<br>Dedicated<br>Checkbox            | Must Use<br>Write-In<br>Area |
| Mayan                                                      | N/A                                | 0.4%(0.21)                   | N/A                                | 0.1%(0.07)                   | N/A                                           | 0.0%(N/A)                    |
| Aztec                                                      | N/A                                | 0.9%(0.36)                   | N/A                                | 0.1%(0.07)                   | N/A                                           | 0.1%(0.06)                   |
| Native Village of Barrow Inupiat<br>Traditional Government | N/A                                | 0.0%(N/A)                    | N/A                                | 0.0%(N/A)                    | N/A                                           | 0.0%(N/A)                    |
| Nome Eskimo Community                                      | N/A                                | 0.0%(N/A)                    | N/A                                | 0.0%(N/A)                    | N/A                                           | 0.0%(N/A)                    |
| Additional "AIAN" detailed responses                       | N/A                                | 53.2%(1.94)                  | N/A                                | 54.0%(1.85)                  | N/A                                           | 53.8%(1.85)                  |
| MENA Detailed Groups:                                      |                                    |                              |                                    |                              |                                               |                              |
| Lebanese                                                   | N/A                                | 19.1%(6.04)                  | N/A                                | 22.8%(4.58)                  | 11.4%(3.07)                                   | N/A                          |
| Iranian                                                    | N/A                                | 12.8%(4.12)                  | N/A                                | 14.8%(4.05)                  | 9.6%(5.57)                                    | N/A                          |
| Egyptian                                                   | N/A                                | 12.7%(4.30)                  | N/A                                | 7.7%(2.41)                   | 10.2%(3.81)                                   | N/A                          |
| Syrian                                                     | N/A                                | 10.3%(3.61)                  | N/A                                | 9.1%(3.80)                   | 3.2%(1.94)                                    | N/A                          |
| Moroccan                                                   | N/A                                | 4.9%(4.69)                   | N/A                                | 6.2%(2.81)                   | 0.0%(N/A)                                     | N/A                          |
| Algerian                                                   | N/A                                | 0.0%(N/A)                    | N/A                                | 0.0%(N/A)                    | 11.4%(3.07)                                   | N/A                          |
| Additional "MENA" detailed responses                       | N/A                                | 32.7%(7.66)                  | N/A                                | 35.4%(6.94)                  | N/A                                           | 25.9%(5.12)                  |
| NHPI Detailed Groups:                                      |                                    |                              |                                    |                              |                                               |                              |
| Native Hawaiian                                            | 42.7%(8.22)                        | N/A                          | N/A                                | 42.9%(7.72)                  | 64.6%(8.75)                                   | N/A                          |
| Samoan                                                     | 13.0%(7.16)                        | N/A                          | N/A                                | 8.9%(3.29)                   | 10.1%(5.21)                                   | N/A                          |
| Chamorro                                                   | 0.0%(N/A)                          | N/A                          | N/A                                | 5.2%(4.56)                   | 2.1%(1.48)                                    | N/A                          |
| Tongan                                                     | N/A                                | 2.2%(2.22)                   | N/A                                | 0.9%(0.85)                   | 3.2%(2.59)                                    | N/A                          |
| Fijian                                                     | N/A                                | 0.0%(N/A)                    | N/A                                | 4.8%(3.96)                   | 2.8%(2.64)                                    | N/A                          |
| Marshallese                                                | N/A                                | 0.0%(N/A)                    | N/A                                | 0.0%(N/A)                    | 0.0%(N/A)                                     | N/A                          |
| Additional "Pacific Islander" detailed responses           | N/A                                | 13.0%(7.49)                  | N/A                                | 18.8%(6.54)                  | N/A                                           | 3.6%(3.36)                   |
| SOR Detailed Groups:                                       |                                    |                              |                                    |                              |                                               |                              |
| Brazilian                                                  | N/A                                | 0.6%(0.25)                   | N/A                                | 1.4%(0.69)                   | N/A                                           | 2.7%(1.33)                   |
| Cape Verdean                                               | N/A                                | 0.3%(0.20)                   | N/A                                | 0.2%(0.23)                   | N/A                                           | 0.9%(0.64)                   |
| Additional Hispanic "SOR" detailed responses               | N/A                                | 65.4%(1.31)                  | N/A                                | N/A                          | N/A                                           | N/A                          |
| Additional non-Hispanic "SOR" detailed responses           | N/A                                | 14.9%(1.00)                  | N/A                                | 92.7%(1.87)                  | N/A                                           | 89.9%(2.12)                  |
|                                                            |                                    |                              |                                    |                              |                                               |                              |

### Table H39. Reporting of Detailed Groups by Question Format for Paper

(Note, the percentages in each category do not add to the total. This is because the detailed groups are tallies of the number of responses rather than the number of respondents. Respondents reporting several groups are counted several times. For example, a respondent reporting "German, Irish, and African American" would be included in the "German," "Irish," and "African American" percentages.)

| Checkbox    Gerr                                     | Separate    | Question    | Combined Q | uestion with | Combined Q  |                  |
|------------------------------------------------------------------------------------------------------------------------------------------------------------------------------------------------------------------------------------------------------------------------------------------------------------------------------------------------------------------------------------------------------------------------------------------------------------------------------------------------------------------------------------------------------------------------------------------------------------------------------------------------------------------------------------------------------------------------------------------------------------------------------------------------------------------------------------------------------------------------------------------------------------------------------------------------------------------------------------------------------------------------------------------------------------------------------------------------------------------------------------------------------------------------------------------------------------------------------------------------------------------------------------------------------------------------------------------------------------------------------------------------------------------------------------------------------------------------------------------------------------------------------------------------------------------------------------------------------------------------------------------------------------------------------------------------------------------------------------------------------------------------------------------------------------------------------------------------------------------------------------------------------------------------------------------------------------------------------------------------------------------------------------------------------------------------------------------------------------------------------|------------------------------------------|-------------|-------------|------------|--------------|-------------|------------------|
| Deficiated   Write-In Area   Deficated   Write-In Area   Checkbox   Area   Checkbo |                                          |             | ,           |            | •            |             |                  |
|                                                                                                                                                                                                                                                                                                                                                                                                                                                                                                                                                                                                                                                                                                                                                                                                                                                                                                                                                                                                                                                                                                                                                                                                                                                                                                                                                                                                                                                                                                                                                                                                                                                                                                                                                                                                                                                                                                                                                                                                                                                                                                                              |                                          | Dedicated   |             | Dedicated  | Write-In     | Dedicated   | Write-In<br>Area |
| Irish                                                                                                                                                                                                                                                                                                                                                                                                                                                                                                                                                                                                                                                                                                                                                                                                                                                                                                                                                                                                                                                                                                                                                                                                                                                                                                                                                                                                                                                                                                                                                                                                                                                                                                                                                                                                                                                                                                                                                                                                                                                                                                                        | White Detailed Groups:                   |             |             |            |              |             |                  |
| English                                                                                                                                                                                                                                                                                                                                                                                                                                                                                                                                                                                                                                                                                                                                                                                                                                                                                                                                                                                                                                                                                                                                                                                                                                                                                                                                                                                                                                                                                                                                                                                                                                                                                                                                                                                                                                                                                                                                                                                                                                                                                                                      | German                                   | N/A         | 11.8%(0.31) | N/A        | 11.8%(0.23)  | 18.8%(0.63) | N/A              |
| Italian                                                                                                                                                                                                                                                                                                                                                                                                                                                                                                                                                                                                                                                                                                                                                                                                                                                                                                                                                                                                                                                                                                                                                                                                                                                                                                                                                                                                                                                                                                                                                                                                                                                                                                                                                                                                                                                                                                                                                                                                                                                                                                                      | Irish                                    | N/A         | 9.9%(0.31)  | N/A        | 9.6%(0.22)   | 16.9%(0.58) | N/A              |
| Polish                                                                                                                                                                                                                                                                                                                                                                                                                                                                                                                                                                                                                                                                                                                                                                                                                                                                                                                                                                                                                                                                                                                                                                                                                                                                                                                                                                                                                                                                                                                                                                                                                                                                                                                                                                                                                                                                                                                                                                                                                                                                                                                       | English                                  | N/A         | 14.7%(0.37) | N/A        | 16.1%(0.33)  | 27.1%(0.69) | N/A              |
| French                                                                                                                                                                                                                                                                                                                                                                                                                                                                                                                                                                                                                                                                                                                                                                                                                                                                                                                                                                                                                                                                                                                                                                                                                                                                                                                                                                                                                                                                                                                                                                                                                                                                                                                                                                                                                                                                                                                                                                                                                                                                                                                       | Italian                                  | N/A         | 4.6%(0.24)  | N/A        | 4.2%(0.20)   | 7.2%(0.48)  | N/A              |
| Additional "White" detailed responses         N/A         15.6%(0.31)         N/A         15.4%(0.24)         N/A         15.8%(0.56)           HISPANIC Detailed Groups:         Additional "Risk of Markican or Mexican American         61.0%(1.40)         N/A         N/A         46.9%(0.69)         50.3%(1.17)         N/A           Puerto Rican         12.5%(1.38)         N/A         N/A         N/A         9.2%(0.56)         9.7%(0.69)         N/A           Cuban         4.1%(0.30)         N/A         N/A         3.4%(0.20)         4.0%(0.47)         N/A           Salvadoran         N/A         2.7%(0.25)         N/A         3.0%(0.20)         3.7%(0.41)         N/A           Dominican         N/A         4.4%(0.35)         N/A         3.3%(0.22)         11.4%(0.55)         N/A           Colombian         N/A         2.3%(0.28)         N/A         1.8%(0.17)         7.9%(0.49)         N/A           Additional "Hispanie" detailed responses         N/A         9.5%(0.45)         N/A         9.9%(0.33)         N/A         10.5%(0.71)           Black Detailed Groups:         N/A         1.8%(0.29)         N/A         44.3%(0.58)         78.8%(1.04)         N/A           African American         N/A         1.5%(0.95)         N/A                                                                                                                                                                                                                                                                                                                                                                                                                                                                                                                                                                                                                                                                                                                                                                                                                                 | Polish                                   | N/A         | 2.1%(0.12)  | N/A        | 2.2%(0.12)   | 4.4%(0.31)  | N/A              |
| HISPANIC Detailed Groups:                                                                                                                                                                                                                                                                                                                                                                                                                                                                                                                                                                                                                                                                                                                                                                                                                                                                                                                                                                                                                                                                                                                                                                                                                                                                                                                                                                                                                                                                                                                                                                                                                                                                                                                                                                                                                                                                                                                                                                                                                                                                                                    | French                                   | N/A         | 2.1%(0.13)  | N/A        | 2.1%(0.10)   | 5.1%(0.30)  | N/A              |
| Mexican or Mexican American         61.0%(1.40)         N/A         N/A         46.9%(0.69)         50.3%(1.17)         N/A           Puerto Rican         12.5%(1.38)         N/A         N/A         9.2%(0.56)         9.7%(0.69)         N/A           Cuban         4.1%(0.30)         N/A         N/A         3.4%(0.20)         4.0%(0.47)         N/A           Salvadoran         N/A         2.7%(0.25)         N/A         3.0%(0.20)         3.7%(0.41)         N/A           Dominican         N/A         4.4%(0.35)         N/A         3.3%(0.22)         11.4%(0.55)         N/A           Colombian         N/A         4.4%(0.35)         N/A         1.8%(0.21)         11.4%(0.55)         N/A           Additional "Hispanic" detailed responses         N/A         9.5%(0.45)         N/A         9.9%(0.33)         N/A         10.5%(0.71)           Black Detailed Groups:         African American         N/A         45.5%(0.95)         N/A         44.4%(0.58)         78.8%(1.04)         N/A           Jamaican         N/A         1.5%(0.20)         N/A         1.6%(0.14)         1.9%(0.27)         N/A           Nigerian         N/A         1.0%(0.18)         N/A         1.3%(0.15)         1.2%(0.29)         N/A <td>Additional "White" detailed responses</td> <td>N/A</td> <td>15.6%(0.31)</td> <td>N/A</td> <td>15.4%(0.24)</td> <td>N/A</td> <td>15.8%(0.56)</td>                                                                                                                                                                                                                                                                                                                                                                                                                                                                                                                                                                                                                                                                                                          | Additional "White" detailed responses    | N/A         | 15.6%(0.31) | N/A        | 15.4%(0.24)  | N/A         | 15.8%(0.56)      |
| Puerto Rican         12.5%(1.38)         N/A         N/A         9.2%(0.56)         9.7%(0.69)         N/A           Cuban         4.1%(0.30)         N/A         N/A         3.4%(0.20)         4.0%(0.47)         N/A           Salvadoran         N/A         2.7%(0.25)         N/A         3.0%(0.20)         3.7%(0.41)         N/A           Dominican         N/A         4.4%(0.35)         N/A         3.3%(0.22)         11.4%(0.55)         N/A           Colombian         N/A         2.3%(0.28)         N/A         1.8%(0.17)         7.9%(0.49)         N/A           Additional "Hispanic" detailed responses         N/A         9.5%(0.45)         N/A         9.9%(0.33)         N/A         10.5%(0.71)           Black Detailed Groups:         N/A         45.5%(0.95)         N/A         44.3%(0.58)         78.8%(1.04)         N/A           Jamaican         N/A         45.5%(0.95)         N/A         44.3%(0.58)         78.8%(1.04)         N/A           Jamaican         N/A         1.8%(0.20)         N/A         1.6%(0.14)         1.9%(0.27)         N/A           Haitian         N/A         1.0%(0.01)         N/A         1.2%(0.29)         N/A           Nigerian         N/A         0.5%(0.01)         <                                                                                                                                                                                                                                                                                                                                                                                                                                                                                                                                                                                                                                                                                                                                                                                                                                                                    | HISPANIC Detailed Groups:                |             |             |            |              |             |                  |
| Cuban         4.1%(0.30)         N/A         N/A         3.4%(0.20)         4.0%(0.47)         N/A           Salvadoran         N/A         2.7%(0.25)         N/A         3.0%(0.20)         3.7%(0.41)         N/A           Dominican         N/A         4.4%(0.35)         N/A         3.3%(0.22)         11.4%(0.55)         N/A           Colombian         N/A         2.3%(0.28)         N/A         1.8%(0.17)         7.9%(0.49)         N/A           Additional "Hispanic" detailed responses         N/A         9.5%(0.45)         N/A         9.9%(0.33)         N/A         10.5%(0.71)           Black Detailed Groups:         *** Training Calculus Carterias Cart                                                                                                                                                                                                                                                                                                                                                                                                                                                           | Mexican or Mexican American              | 61.0%(1.40) | N/A         | N/A        | 46.9%(0.69)  | 50.3%(1.17) | N/A              |
| Salvadoran         N/A         2.7%(0.25)         N/A         3.0%(0.20)         3.7%(0.41)         N/A           Dominican         N/A         4.4%(0.35)         N/A         3.3%(0.22)         11.4%(0.55)         N/A           Colombian         N/A         2.3%(0.28)         N/A         1.8%(0.17)         7.9%(0.49)         N/A           Additional "Hispanic" detailed responses         N/A         9.5%(0.45)         N/A         9.9%(0.33)         N/A         10.5%(0.71)           Black Detailed Groups:         Black Detailed Groups:           African American         N/A         45.5%(0.95)         N/A         44.3%(0.58)         78.8%(1.04)         N/A           Jamaican         N/A         1.8%(0.20)         N/A         1.6%(0.14)         1.9%(0.27)         N/A           Haitian         N/A         1.0%(0.18)         N/A         1.3%(0.15)         1.2%(0.29)         N/A           Nigerian         N/A         0.5%(0.12)         N/A         0.5%(0.09)         0.6%(0.16)         N/A           Ethiopian         N/A         0.2%(0.06)         N/A         0.4%(0.09)         0.3%(0.10)         N/A           Additional "Black" detailed responses         N/A         0.1%(0.07)         N/A <t< td=""><td>Puerto Rican</td><td>12.5%(1.38)</td><td>N/A</td><td>N/A</td><td>9.2%(0.56)</td><td>9.7%(0.69)</td><td>N/A</td></t<>                                                                                                                                                                                                                                                                                                                                                                                                                                                                                                                                                                                                                                                                                                                                         | Puerto Rican                             | 12.5%(1.38) | N/A         | N/A        | 9.2%(0.56)   | 9.7%(0.69)  | N/A              |
| Dominican         N/A         4.4%(0.35)         N/A         3.3%(0.22)         11.4%(0.55)         N/A           Colombian         N/A         2.3%(0.28)         N/A         1.8%(0.17)         7.9%(0.49)         N/A           Additional "Hispanic" detailed responses         N/A         9.5%(0.45)         N/A         9.9%(0.33)         N/A         10.5%(0.71)           Black Detailed Groups:         Black Detailed Groups:           African American         N/A         45.5%(0.95)         N/A         44.3%(0.58)         78.8%(1.04)         N/A           Jamaican         N/A         1.8%(0.20)         N/A         1.6%(0.14)         1.9%(0.27)         N/A           Haitian         N/A         1.0%(0.18)         N/A         1.3%(0.15)         1.2%(0.29)         N/A           Nigerian         N/A         0.5%(0.12)         N/A         0.5%(0.09)         0.6%(0.16)         N/A           Ethiopian         N/A         0.2%(0.06)         N/A         0.4%(0.09)         0.3%(0.10)         N/A           Somali         N/A         0.1%(0.07)         N/A         0.1%(0.06)         0.5%(0.24)         N/A           Aditional "Black" detailed responses         N/A         0.6%(0.46)         N/A         16.7%(0.72) <td>Cuban</td> <td>4.1%(0.30)</td> <td>N/A</td> <td>N/A</td> <td>3.4%(0.20)</td> <td>4.0%(0.47)</td> <td>N/A</td>                                                                                                                                                                                                                                                                                                                                                                                                                                                                                                                                                                                                                                                                                                                                           | Cuban                                    | 4.1%(0.30)  | N/A         | N/A        | 3.4%(0.20)   | 4.0%(0.47)  | N/A              |
| Colombian         N/A         2.3%(0.28)         N/A         1.8%(0.17)         7.9%(0.49)         N/A           Additional "Hispanic" detailed responses         N/A         9.5%(0.45)         N/A         9.9%(0.33)         N/A         10.5%(0.71)           Black Detailed Groups:         African American         N/A         45.5%(0.95)         N/A         44.3%(0.58)         78.8%(1.04)         N/A           Jamaican         N/A         1.8%(0.20)         N/A         1.6%(0.14)         1.9%(0.27)         N/A           Haitian         N/A         1.0%(0.18)         N/A         1.3%(0.15)         1.2%(0.29)         N/A           Nigerian         N/A         0.5%(0.12)         N/A         0.5%(0.09)         0.6%(0.16)         N/A           Ethiopian         N/A         0.2%(0.06)         N/A         0.4%(0.09)         0.3%(0.10)         N/A           Somali         N/A         0.1%(0.07)         N/A         0.1%(0.06)         0.5%(0.24)         N/A           Additional "Black" detailed responses         N/A         6.6%(0.46)         N/A         5.4%(0.28)         N/A         4.4%(0.46)           Asian Detailed Groups:         Chinese         20.5%(1.20)         N/A         N/A         N/A         16.7%(0.72) <td>Salvadoran</td> <td>N/A</td> <td>2.7%(0.25)</td> <td>N/A</td> <td>3.0%(0.20)</td> <td>3.7%(0.41)</td> <td>N/A</td>                                                                                                                                                                                                                                                                                                                                                                                                                                                                                                                                                                                                                                                                                                                             | Salvadoran                               | N/A         | 2.7%(0.25)  | N/A        | 3.0%(0.20)   | 3.7%(0.41)  | N/A              |
| Maitional "Hispanic" detailed responses   N/A   9.5%(0.45)   N/A   9.9%(0.33)   N/A   10.5%(0.71)                                                                                                                                                                                                                                                                                                                                                                                                                                                                                                                                                                                                                                                                                                                                                                                                                                                                                                                                                                                                                                                                                                                                                                                                                                                                                                                                                                                                                                                                                                                                                                                                                                                                                                                                                                                                                                                                                                                                                                                                                            | Dominican                                | N/A         | 4.4%(0.35)  | N/A        | 3.3%(0.22)   | 11.4%(0.55) | N/A              |
| Black Detailed Groups:                                                                                                                                                                                                                                                                                                                                                                                                                                                                                                                                                                                                                                                                                                                                                                                                                                                                                                                                                                                                                                                                                                                                                                                                                                                                                                                                                                                                                                                                                                                                                                                                                                                                                                                                                                                                                                                                                                                                                                                                                                                                                                       | Colombian                                | N/A         | 2.3%(0.28)  | N/A        | 1.8%(0.17)   | 7.9%(0.49)  | N/A              |
| African American         N/A         45.5%(0.95)         N/A         44.3%(0.58)         78.8%(1.04)         N/A           Jamaican         N/A         1.8%(0.20)         N/A         1.6%(0.14)         1.9%(0.27)         N/A           Haitian         N/A         1.0%(0.18)         N/A         1.3%(0.15)         1.2%(0.29)         N/A           Nigerian         N/A         0.5%(0.12)         N/A         0.5%(0.09)         0.6%(0.16)         N/A           Ethiopian         N/A         0.2%(0.06)         N/A         0.4%(0.09)         0.3%(0.10)         N/A           Somali         N/A         0.1%(0.07)         N/A         0.1%(0.06)         0.5%(0.24)         N/A           Additional "Black" detailed responses         N/A         6.6%(0.46)         N/A         5.4%(0.28)         N/A         4.4%(0.46)           Asian Detailed Groups:         1         N/A         N/A         N/A         16.7%(0.72)         19.2%(1.63)         N/A           Filipino         26.7%(1.51)         N/A         N/A         16.7%(0.72)         19.2%(1.63)         N/A           Asian Indian         10.2%(1.04)         N/A         N/A         N/A         21.2%(0.66)         24.5%(2.03)         N/A           Victna                                                                                                                                                                                                                                                                                                                                                                                                                                                                                                                                                                                                                                                                                                                                                                                                                                                                        | Additional "Hispanic" detailed responses | N/A         | 9.5%(0.45)  | N/A        | 9.9%(0.33)   | N/A         | 10.5%(0.71)      |
| Jamaican   N/A   1.8%(0.20)   N/A   1.6%(0.14)   1.9%(0.27)   N/A                                                                                                                                                                                                                                                                                                                                                                                                                                                                                                                                                                                                                                                                                                                                                                                                                                                                                                                                                                                                                                                                                                                                                                                                                                                                                                                                                                                                                                                                                                                                                                                                                                                                                                                                                                                                                                                                                                                                                                                                                                                            | Black Detailed Groups:                   |             |             |            |              |             |                  |
| Haitian         N/A         1.0%(0.18)         N/A         1.3%(0.15)         1.2%(0.29)         N/A           Nigerian         N/A         0.5%(0.12)         N/A         0.5%(0.09)         0.6%(0.16)         N/A           Ethiopian         N/A         0.2%(0.06)         N/A         0.4%(0.09)         0.3%(0.10)         N/A           Somali         N/A         0.1%(0.07)         N/A         0.1%(0.06)         0.5%(0.24)         N/A           Additional "Black" detailed responses         N/A         6.6%(0.46)         N/A         5.4%(0.28)         N/A         4.4%(0.46)           Asian Detailed Groups:         Chinese         20.5%(1.20)         N/A         N/A         16.7%(0.72)         19.2%(1.63)         N/A           Filipino         26.7%(1.51)         N/A         N/A         16.7%(0.72)         19.2%(1.63)         N/A           Asian Indian         10.2%(1.04)         N/A         N/A         9.4%(0.63)         12.0%(1.76)         N/A           Vietnamese         11.6%(1.06)         N/A         N/A         10.8%(0.75)         11.5%(1.55)         N/A           Korean         11.5%(0.87)         N/A         N/A         N/A         10.1%(0.68)         13.2%(1.40)         N/A     <                                                                                                                                                                                                                                                                                                                                                                                                                                                                                                                                                                                                                                                                                                                                                                                                                                                                           | African American                         | N/A         | 45.5%(0.95) | N/A        | 44.3%(0.58)  | 78.8%(1.04) | N/A              |
| Nigerian         N/A         0.5%(0.12)         N/A         0.5%(0.09)         0.6%(0.16)         N/A           Ethiopian         N/A         0.2%(0.06)         N/A         0.4%(0.09)         0.3%(0.10)         N/A           Somali         N/A         0.1%(0.07)         N/A         0.1%(0.06)         0.5%(0.24)         N/A           Additional "Black" detailed responses         N/A         6.6%(0.46)         N/A         5.4%(0.28)         N/A         4.4%(0.46)           Asian Detailed Groups:         Chinese         20.5%(1.20)         N/A         N/A         16.7%(0.72)         19.2%(1.63)         N/A           Filipino         26.7%(1.51)         N/A         N/A         N/A         21.2%(0.86)         24.5%(2.03)         N/A           Asian Indian         10.2%(1.04)         N/A         N/A         N/A         9.4%(0.63)         12.0%(1.76)         N/A           Vietnamese         11.6%(1.06)         N/A         N/A         10.1%(0.68)         13.2%(1.40)         N/A           Korean         11.5%(0.87)         N/A         N/A         N/A         10.1%(0.68)         13.2%(1.40)         N/A           Additional "Asian" detailed responses         N/A         12.7%(1.19)         N/A         14.5%(0.98)                                                                                                                                                                                                                                                                                                                                                                                                                                                                                                                                                                                                                                                                                                                                                                                                                                                        | Jamaican                                 | N/A         | 1.8%(0.20)  | N/A        | 1.6%(0.14)   | 1.9%(0.27)  | N/A              |
| Ethiopian         N/A         0.2%(0.06)         N/A         0.4%(0.09)         0.3%(0.10)         N/A           Somali         N/A         0.1%(0.07)         N/A         0.1%(0.06)         0.5%(0.24)         N/A           Additional "Black" detailed responses         N/A         6.6%(0.46)         N/A         5.4%(0.28)         N/A         4.4%(0.46)           Asian Detailed Groups:         Detailed Groups:         Detailed Groups:         N/A         N/A         16.7%(0.72)         19.2%(1.63)         N/A           Filipino         26.7%(1.51)         N/A         N/A         N/A         21.2%(0.86)         24.5%(2.03)         N/A           Asian Indian         10.2%(1.04)         N/A         N/A         N/A         9.4%(0.63)         12.0%(1.76)         N/A           Vietnamese         11.6%(1.06)         N/A         N/A         N/A         10.8%(0.75)         11.5%(1.55)         N/A           Korean         11.5%(0.87)         N/A         N/A         N/A         10.1%(0.68)         13.2%(1.40)         N/A           Additional "Asian" detailed responses         N/A         12.7%(1.19)         N/A         14.5%(0.98)         N/A         14.7%(1.80)           AIAN Detailed Groups:         N/A         2.0%(0.49)                                                                                                                                                                                                                                                                                                                                                                                                                                                                                                                                                                                                                                                                                                                                                                                                                                               | Haitian                                  | N/A         | 1.0%(0.18)  | N/A        | 1.3%(0.15)   | 1.2%(0.29)  | N/A              |
| Somali         N/A         0.1%(0.07)         N/A         0.1%(0.06)         0.5%(0.24)         N/A           Additional "Black" detailed responses         N/A         6.6%(0.46)         N/A         5.4%(0.28)         N/A         4.4%(0.46)           Asian Detailed Groups:         Chinese         20.5%(1.20)         N/A         N/A         16.7%(0.72)         19.2%(1.63)         N/A           Filipino         26.7%(1.51)         N/A         N/A         21.2%(0.86)         24.5%(2.03)         N/A           Asian Indian         10.2%(1.04)         N/A         N/A         10.8%(0.63)         12.0%(1.76)         N/A           Vietnamese         11.6%(1.06)         N/A         N/A         10.8%(0.75)         11.5%(1.55)         N/A           Korean         11.5%(0.87)         N/A         N/A         10.1%(0.68)         13.2%(1.40)         N/A           Japanese         7.7%(0.73)         N/A         N/A         14.5%(0.98)         N/A         14.7%(1.80)           AlAN Detailed Groups:         N/A         12.7%(1.19)         N/A         3.5%(0.59)         N/A         2.1%(0.64)           Blackfeet Tribe         N/A         3.7%(0.71)         N/A         5.5%(0.76)         N/A         4.7%(1.35) <td>Nigerian</td> <td>N/A</td> <td>0.5%(0.12)</td> <td>N/A</td> <td>0.5%(0.09)</td> <td>0.6%(0.16)</td> <td>N/A</td>                                                                                                                                                                                                                                                                                                                                                                                                                                                                                                                                                                                                                                                                                                                                                | Nigerian                                 | N/A         | 0.5%(0.12)  | N/A        | 0.5%(0.09)   | 0.6%(0.16)  | N/A              |
| Additional "Black" detailed responses         N/A         6.6%(0.46)         N/A         5.4%(0.28)         N/A         4.4%(0.46)           Asian Detailed Groups:         Chinese         20.5%(1.20)         N/A         N/A         16.7%(0.72)         19.2%(1.63)         N/A           Filipino         26.7%(1.51)         N/A         N/A         21.2%(0.86)         24.5%(2.03)         N/A           Asian Indian         10.2%(1.04)         N/A         N/A         9.4%(0.63)         12.0%(1.76)         N/A           Vietnamese         11.6%(1.06)         N/A         N/A         10.8%(0.75)         11.5%(1.55)         N/A           Korean         11.5%(0.87)         N/A         N/A         10.1%(0.68)         13.2%(1.40)         N/A           Japanese         7.7%(0.73)         N/A         N/A         6.3%(0.44)         7.0%(1.08)         N/A           Additional "Asian" detailed responses         N/A         12.7%(1.19)         N/A         14.5%(0.98)         N/A         14.7%(1.80)           AIAN Detailed Groups:         N/A         2.0%(0.49)         N/A         3.5%(0.59)         N/A         2.1%(0.64)           Blackfeet Tribe         N/A         3.7%(0.71)         N/A         5.5%(0.76)         N/A                                                                                                                                                                                                                                                                                                                                                                                                                                                                                                                                                                                                                                                                                                                                                                                                                                                          | Ethiopian                                | N/A         | 0.2%(0.06)  | N/A        | 0.4%(0.09)   | 0.3%(0.10)  | N/A              |
| Asian Detailed Groups:         20.5%(1.20)         N/A         N/A         16.7%(0.72)         19.2%(1.63)         N/A           Filipino         26.7%(1.51)         N/A         N/A         21.2%(0.86)         24.5%(2.03)         N/A           Asian Indian         10.2%(1.04)         N/A         N/A         9.4%(0.63)         12.0%(1.76)         N/A           Vietnamese         11.6%(1.06)         N/A         N/A         10.8%(0.75)         11.5%(1.55)         N/A           Korean         11.5%(0.87)         N/A         N/A         10.1%(0.68)         13.2%(1.40)         N/A           Japanese         7.7%(0.73)         N/A         N/A         6.3%(0.44)         7.0%(1.08)         N/A           Additional "Asian" detailed responses         N/A         12.7%(1.19)         N/A         14.5%(0.98)         N/A         14.7%(1.80)           AIAN Detailed Groups:         N/A         2.0%(0.49)         N/A         3.5%(0.59)         N/A         2.1%(0.64)           Blackfeet Tribe         N/A         3.7%(0.71)         N/A         5.5%(0.76)         N/A         4.7%(1.35)                                                                                                                                                                                                                                                                                                                                                                                                                                                                                                                                                                                                                                                                                                                                                                                                                                                                                                                                                                                                    | Somali                                   | N/A         | 0.1%(0.07)  | N/A        | 0.1%(0.06)   | 0.5%(0.24)  | N/A              |
| Chinese         20.5%(1.20)         N/A         N/A         16.7%(0.72)         19.2%(1.63)         N/A           Filipino         26.7%(1.51)         N/A         N/A         21.2%(0.86)         24.5%(2.03)         N/A           Asian Indian         10.2%(1.04)         N/A         N/A         9.4%(0.63)         12.0%(1.76)         N/A           Vietnamese         11.6%(1.06)         N/A         N/A         10.8%(0.75)         11.5%(1.55)         N/A           Korean         11.5%(0.87)         N/A         N/A         10.1%(0.68)         13.2%(1.40)         N/A           Japanese         7.7%(0.73)         N/A         N/A         6.3%(0.44)         7.0%(1.08)         N/A           Additional "Asian" detailed responses         N/A         12.7%(1.19)         N/A         14.5%(0.98)         N/A         14.7%(1.80)           AIAN Detailed Groups:         N/A         2.0%(0.49)         N/A         3.5%(0.59)         N/A         2.1%(0.64)           Blackfeet Tribe         N/A         3.7%(0.71)         N/A         5.5%(0.76)         N/A         4.7%(1.35)                                                                                                                                                                                                                                                                                                                                                                                                                                                                                                                                                                                                                                                                                                                                                                                                                                                                                                                                                                                                                   | Additional "Black" detailed responses    | N/A         | 6.6%(0.46)  | N/A        | 5.4%(0.28)   | N/A         | 4.4%(0.46)       |
| Filipino         26.7%(1.51)         N/A         N/A         21.2%(0.86)         24.5%(2.03)         N/A           Asian Indian         10.2%(1.04)         N/A         N/A         9.4%(0.63)         12.0%(1.76)         N/A           Vietnamese         11.6%(1.06)         N/A         N/A         10.8%(0.75)         11.5%(1.55)         N/A           Korean         11.5%(0.87)         N/A         N/A         10.1%(0.68)         13.2%(1.40)         N/A           Japanese         7.7%(0.73)         N/A         N/A         6.3%(0.44)         7.0%(1.08)         N/A           Additional "Asian" detailed responses         N/A         12.7%(1.19)         N/A         14.5%(0.98)         N/A         14.7%(1.80)           AIAN Detailed Groups:         N/A         2.0%(0.49)         N/A         3.5%(0.59)         N/A         2.1%(0.64)           Blackfeet Tribe         N/A         3.7%(0.71)         N/A         5.5%(0.76)         N/A         4.7%(1.35)                                                                                                                                                                                                                                                                                                                                                                                                                                                                                                                                                                                                                                                                                                                                                                                                                                                                                                                                                                                                                                                                                                                                     | Asian Detailed Groups:                   |             |             |            |              |             |                  |
| Asian Indian         10.2%(1.04)         N/A         N/A         9.4%(0.63)         12.0%(1.76)         N/A           Vietnamese         11.6%(1.06)         N/A         N/A         10.8%(0.75)         11.5%(1.55)         N/A           Korean         11.5%(0.87)         N/A         N/A         10.1%(0.68)         13.2%(1.40)         N/A           Japanese         7.7%(0.73)         N/A         N/A         6.3%(0.44)         7.0%(1.08)         N/A           Additional "Asian" detailed responses         N/A         12.7%(1.19)         N/A         14.5%(0.98)         N/A         14.7%(1.80)           AIAN Detailed Groups:         N/A         2.0%(0.49)         N/A         3.5%(0.59)         N/A         2.1%(0.64)           Blackfeet Tribe         N/A         3.7%(0.71)         N/A         5.5%(0.76)         N/A         4.7%(1.35)                                                                                                                                                                                                                                                                                                                                                                                                                                                                                                                                                                                                                                                                                                                                                                                                                                                                                                                                                                                                                                                                                                                                                                                                                                                        | Chinese                                  | 20.5%(1.20) | N/A         | N/A        | 16.7%(0.72)  | 19.2%(1.63) | N/A              |
| Vietnamese         11.6%(1.06)         N/A         N/A         10.8%(0.75)         11.5%(1.55)         N/A           Korean         11.5%(0.87)         N/A         N/A         10.1%(0.68)         13.2%(1.40)         N/A           Japanese         7.7%(0.73)         N/A         N/A         6.3%(0.44)         7.0%(1.08)         N/A           Additional "Asian" detailed responses         N/A         12.7%(1.19)         N/A         14.5%(0.98)         N/A         14.7%(1.80)           AIAN Detailed Groups:         N/A         2.0%(0.49)         N/A         3.5%(0.59)         N/A         2.1%(0.64)           Blackfeet Tribe         N/A         3.7%(0.71)         N/A         5.5%(0.76)         N/A         4.7%(1.35)                                                                                                                                                                                                                                                                                                                                                                                                                                                                                                                                                                                                                                                                                                                                                                                                                                                                                                                                                                                                                                                                                                                                                                                                                                                                                                                                                                              | Filipino                                 | 26.7%(1.51) | N/A         | N/A        | 21.2%(0.86)  | 24.5%(2.03) | N/A              |
| Korean         11.5%(0.87)         N/A         N/A         10.1%(0.68)         13.2%(1.40)         N/A           Japanese         7.7%(0.73)         N/A         N/A         6.3%(0.44)         7.0%(1.08)         N/A           Additional "Asian" detailed responses         N/A         12.7%(1.19)         N/A         14.5%(0.98)         N/A         14.7%(1.80)           AIAN Detailed Groups:         N/A         2.0%(0.49)         N/A         3.5%(0.59)         N/A         2.1%(0.64)           Blackfeet Tribe         N/A         3.7%(0.71)         N/A         5.5%(0.76)         N/A         4.7%(1.35)                                                                                                                                                                                                                                                                                                                                                                                                                                                                                                                                                                                                                                                                                                                                                                                                                                                                                                                                                                                                                                                                                                                                                                                                                                                                                                                                                                                                                                                                                                   | Asian Indian                             | 10.2%(1.04) | N/A         | N/A        | 9.4%(0.63)   | 12.0%(1.76) | N/A              |
| Japanese         7.7%(0.73)         N/A         N/A         6.3%(0.44)         7.0%(1.08)         N/A           Additional "Asian" detailed responses         N/A         12.7%(1.19)         N/A         14.5%(0.98)         N/A         14.7%(1.80)           AIAN Detailed Groups:         N/A         2.0%(0.49)         N/A         3.5%(0.59)         N/A         2.1%(0.64)           Blackfeet Tribe         N/A         3.7%(0.71)         N/A         5.5%(0.76)         N/A         4.7%(1.35)                                                                                                                                                                                                                                                                                                                                                                                                                                                                                                                                                                                                                                                                                                                                                                                                                                                                                                                                                                                                                                                                                                                                                                                                                                                                                                                                                                                                                                                                                                                                                                                                                    | Vietnamese                               | 11.6%(1.06) | N/A         | N/A        | 10.8%(0.75)  | 11.5%(1.55) | N/A              |
| Additional "Asian" detailed responses N/A 12.7%(1.19) N/A 14.5%(0.98) N/A 14.7%(1.80)  AIAN Detailed Groups:  Navajo Nation N/A 2.0%(0.49) N/A 3.5%(0.59) N/A 2.1%(0.64)  Blackfeet Tribe N/A 3.7%(0.71) N/A 5.5%(0.76) N/A 4.7%(1.35)                                                                                                                                                                                                                                                                                                                                                                                                                                                                                                                                                                                                                                                                                                                                                                                                                                                                                                                                                                                                                                                                                                                                                                                                                                                                                                                                                                                                                                                                                                                                                                                                                                                                                                                                                                                                                                                                                       | Korean                                   | 11.5%(0.87) | N/A         | N/A        | 10.1%(0.68)  | 13.2%(1.40) | N/A              |
| AIAN Detailed Groups:         Navajo Nation         N/A         2.0%(0.49)         N/A         3.5%(0.59)         N/A         2.1%(0.64)           Blackfeet Tribe         N/A         3.7%(0.71)         N/A         5.5%(0.76)         N/A         4.7%(1.35)                                                                                                                                                                                                                                                                                                                                                                                                                                                                                                                                                                                                                                                                                                                                                                                                                                                                                                                                                                                                                                                                                                                                                                                                                                                                                                                                                                                                                                                                                                                                                                                                                                                                                                                                                                                                                                                              | Japanese                                 | 7.7%(0.73)  | N/A         | N/A        | 6.3%(0.44)   | 7.0%(1.08)  | N/A              |
| Navajo Nation         N/A         2.0%(0.49)         N/A         3.5%(0.59)         N/A         2.1%(0.64)           Blackfeet Tribe         N/A         3.7%(0.71)         N/A         5.5%(0.76)         N/A         4.7%(1.35)                                                                                                                                                                                                                                                                                                                                                                                                                                                                                                                                                                                                                                                                                                                                                                                                                                                                                                                                                                                                                                                                                                                                                                                                                                                                                                                                                                                                                                                                                                                                                                                                                                                                                                                                                                                                                                                                                            | Additional "Asian" detailed responses    | N/A         | 12.7%(1.19) | N/A        | 14.5%(0.98)  | N/A         | 14.7%(1.80)      |
| Blackfeet Tribe N/A 3.7%(0.71) N/A 5.5%(0.76) N/A 4.7%(1.35)                                                                                                                                                                                                                                                                                                                                                                                                                                                                                                                                                                                                                                                                                                                                                                                                                                                                                                                                                                                                                                                                                                                                                                                                                                                                                                                                                                                                                                                                                                                                                                                                                                                                                                                                                                                                                                                                                                                                                                                                                                                                 | AIAN Detailed Groups:                    |             |             |            |              |             |                  |
|                                                                                                                                                                                                                                                                                                                                                                                                                                                                                                                                                                                                                                                                                                                                                                                                                                                                                                                                                                                                                                                                                                                                                                                                                                                                                                                                                                                                                                                                                                                                                                                                                                                                                                                                                                                                                                                                                                                                                                                                                                                                                                                              | Navajo Nation                            | N/A         | 2.0%(0.49)  | N/A        | 3.5%(0.59)   | N/A         | 2.1%(0.64)       |
| Mayan N/A 3.1%(0.77) N/A 0.3%(0.14) N/A 0.4%(0.23)                                                                                                                                                                                                                                                                                                                                                                                                                                                                                                                                                                                                                                                                                                                                                                                                                                                                                                                                                                                                                                                                                                                                                                                                                                                                                                                                                                                                                                                                                                                                                                                                                                                                                                                                                                                                                                                                                                                                                                                                                                                                           | Blackfeet Tribe                          | N/A         | 3.7%(0.71)  | N/A        | 5.5%(0.76)   | N/A         | 4.7%(1.35)       |
|                                                                                                                                                                                                                                                                                                                                                                                                                                                                                                                                                                                                                                                                                                                                                                                                                                                                                                                                                                                                                                                                                                                                                                                                                                                                                                                                                                                                                                                                                                                                                                                                                                                                                                                                                                                                                                                                                                                                                                                                                                                                                                                              | Mayan                                    | N/A         | 3.1%(0.77)  | N/A        | 0.3%(0.14)   | N/A         | 0.4%(0.23)       |

|                                                            |                                    | Question<br>ed Checkboxes) |                                    | Question with<br>sponse Areas | Combined Q<br>Detailed C           |                              |
|------------------------------------------------------------|------------------------------------|----------------------------|------------------------------------|-------------------------------|------------------------------------|------------------------------|
|                                                            | Group has<br>Dedicated<br>Checkbox | Must Use<br>Write-In Area  | Group has<br>Dedicated<br>Checkbox | Must Use<br>Write-In<br>Area  | Group has<br>Dedicated<br>Checkbox | Must Use<br>Write-In<br>Area |
| Aztec                                                      | N/A                                | 6.2%(1.17)                 | N/A                                | 0.5%(0.20)                    | N/A                                | 1.6%(0.75)                   |
| Native Village of Barrow Inupiat<br>Traditional Government | N/A                                | 0.0%(N/A)                  | N/A                                | 0.0%(0.03)                    | N/A                                | 0.0%(N/A)                    |
| Nome Eskimo Community                                      | N/A                                | 0.0%(0.01)                 | N/A                                | 0.0%(0.01)                    | N/A                                | 0.0%(N/A)                    |
| Additional "AIAN" detailed responses                       | N/A                                | 51.1%(2.02)                | N/A                                | 62.1%(1.66)                   | N/A                                | 47.5%(2.52)                  |
| MENA Detailed Groups:                                      |                                    |                            |                                    |                               |                                    |                              |
| Lebanese                                                   | N/A                                | 14.3%(2.96)                | N/A                                | 15.1%(2.06)                   | 17.6%(4.97)                        | N/A                          |
| Iranian                                                    | N/A                                | 21.4%(3.94)                | N/A                                | 15.8%(1.97)                   | 25.9%(4.91)                        | N/A                          |
| Egyptian                                                   | N/A                                | 8.1%(2.62)                 | N/A                                | 11.1%(2.01)                   | 13.6%(4.36)                        | N/A                          |
| Syrian                                                     | N/A                                | 8.9%(2.97)                 | N/A                                | 9.3%(2.05)                    | 6.9%(2.20)                         | N/A                          |
| Moroccan                                                   | N/A                                | 2.3%(1.03)                 | N/A                                | 6.1%(1.56)                    | 6.9%(2.59)                         | N/A                          |
| Algerian                                                   | N/A                                | 0.2%(0.20)                 | N/A                                | 1.9%(0.99)                    | 1.7%(0.89)                         | N/A                          |
| Additional "MENA" detailed responses                       | N/A                                | 31.1%(5.01)                | N/A                                | 30.7%(2.89)                   | N/A                                | 21.1%(4.39)                  |
| NHPI Detailed Groups:                                      |                                    |                            |                                    |                               |                                    |                              |
| Native Hawaiian                                            | 49.2%(6.57)                        | N/A                        | N/A                                | 38.8%(3.74)                   | 34.3%(6.92)                        | N/A                          |
| Samoan                                                     | 22.1%(5.77)                        | N/A                        | N/A                                | 13.5%(2.74)                   | 13.0%(4.78)                        | N/A                          |
| Chamorro                                                   | 10.4%(3.38)                        | N/A                        | N/A                                | 9.7%(2.62)                    | 13.1%(5.52)                        | N/A                          |
| Tongan                                                     | N/A                                | 1.1%(0.75)                 | N/A                                | 3.0%(1.79)                    | 7.2%(3.11)                         | N/A                          |
| Fijian                                                     | N/A                                | 0.8%(0.76)                 | N/A                                | 2.6%(0.88)                    | 7.0%(3.10)                         | N/A                          |
| Marshallese                                                | N/A                                | 2.2%(1.71)                 | N/A                                | 1.6%(0.99)                    | 2.0%(1.27)                         | N/A                          |
| Additional "Pacific Islander" detailed responses           | N/A                                | 5.1%(1.99)                 | N/A                                | 11.6%(3.24)                   | N/A                                | 8.3%(3.75)                   |
| SOR Detailed Groups:                                       |                                    |                            |                                    |                               |                                    |                              |
| Brazilian                                                  | N/A                                | 1.0%(0.23)                 | N/A                                | 7.7%(1.21)                    | N/A                                | 14.5%(3.76)                  |
| Cape Verdean                                               | N/A                                | 0.2%(0.12)                 | N/A                                | 3.7%(1.05)                    | N/A                                | 2.3%(1.68)                   |
| Additional Hispanic "SOR" detailed responses               | N/A                                | 59.4%(1.11)                | N/A                                | N/A                           | N/A                                | N/A                          |
| Additional non-Hispanic "SOR" detailed responses           | N/A                                | 7.7%(0.65)                 | N/A                                | 72.2%(2.34)                   | N/A                                | 70.4%(4.81)                  |
| 2015 N. C. a. C. a. C. a. C. a. L. a. N. a. F. c.          | . 1. 1                             |                            |                                    |                               |                                    |                              |

Table H40. Reporting of Multiple-Responses by Question Format for All Modes

| Level of multiple responses<br>reported by major category | Separate<br>Question | Combined Question with<br>Write-In Response Areas | Combined Question with Detailed Checkboxes |
|-----------------------------------------------------------|----------------------|---------------------------------------------------|--------------------------------------------|
| White in combination with another group                   | 69.1%(0.76)          | 90.3%(0.31)                                       | 89.3%(0.33)                                |
| Hispanic in combination with another group                | 63.2%(0.57)          | 35.5%(0.43)                                       | 37.7%(0.48)                                |
| Black in combination<br>with another group                | 9.5%(0.20)           | 15.6%(0.49)                                       | 16.4%(0.55)                                |
| Asian in combination with another group                   | 7.9%(0.29)           | 12.7%(0.38)                                       | 14.5%(0.41)                                |
| AIAN in combination<br>with another group                 | 20.5%(0.31)          | 37.2%(0.52)                                       | 35.0%(0.49)                                |
| MENA in combination with another group                    | 3.4%(0.17)           | 6.4%(0.27)                                        | 7.4%(0.30)                                 |
| NHPI in combination<br>with another group                 | 1.6%(0.09)           | 2.8%(0.14)                                        | 2.4%(0.14)                                 |
| SOR in combination<br>with another group                  | 54.6%(0.57)          | 11.1%(0.33)                                       | 8.9%(0.29)                                 |

Table H41. Reporting of Multiple-Responses by Question Format for TQA

| Level of multiple responses<br>reported by major category | Separate<br>Question | Combined Question with<br>Write-In Response Areas | Combined Question with<br>Detailed Checkboxes |
|-----------------------------------------------------------|----------------------|---------------------------------------------------|-----------------------------------------------|
| White in combination with another group                   | 76.1%(0.88)          | 91.2%(0.83)                                       | 91.9%(0.75)                                   |
| Hispanic in combination with another group                | 59.0%(1.00)          | 28.9%(1.22)                                       | 27.3%(1.32)                                   |
| Black in combination<br>with another group                | 8.8%(0.63)           | 12.0%(0.90)                                       | 12.7%(1.03)                                   |
| Asian in combination with another group                   | 2.6%(0.34)           | 4.8%(0.64)                                        | 4.4%(0.61)                                    |
| AIAN in combination<br>with another group                 | 27.6%(1.03)          | 49.4%(1.55)                                       | 51.4%(1.48)                                   |
| MENA in combination with another group                    | 2.3%(0.33)           | 4.0%(0.58)                                        | 4.0%(0.53)                                    |
| NHPI in combination<br>with another group                 | 0.9%(0.17)           | 1.6%(0.31)                                        | 1.4%(0.28)                                    |
| SOR in combination<br>with another group                  | 56.5%(1.04)          | 14.6%(1.01)                                       | 14.6%(1.08)                                   |

Table H42. Reporting of Multiple-Responses by Question Format for Paper

| Level of multiple responses<br>reported by major category | Separate<br>Question | Combined Question with<br>Write-In Response Areas | Combined Question with Detailed Checkboxes |
|-----------------------------------------------------------|----------------------|---------------------------------------------------|--------------------------------------------|
| White in combination with another group                   | 67.2%(1.04)          | 86.6%(0.65)                                       | 84.7%(0.78)                                |
| Hispanic in combination with another group                | 75.1%(0.75)          | 42.9%(0.82)                                       | 55.7%(1.29)                                |
| Black in combination<br>with another group                | 11.9%(0.54)          | 24.8%(0.91)                                       | 27.5%(1.40)                                |
| Asian in combination with another group                   | 7.2%(0.44)           | 14.7%(0.60)                                       | 10.5%(0.83)                                |
| AIAN in combination with another group                    | 13.4%(0.60)          | 25.1%(0.90)                                       | 21.4%(1.16)                                |
| MENA in combination with another group                    | 2.6%(0.30)           | 6.0%(0.49)                                        | 3.9%(0.51)                                 |
| NHPI in combination<br>with another group                 | 1.5%(0.23)           | 4.3%(0.37)                                        | 2.2%(0.32)                                 |
| SOR in combination<br>with another group                  | 49.9%(0.95)          | 9.2%(0.51)                                        | 4.8%(0.55)                                 |

Table H43. Overall Consistency Between Self-Response and Reinterview for Multiple-Responses by Question Format for All Modes

| Question Format                                   | Consistency of Multiple Responses |
|---------------------------------------------------|-----------------------------------|
| Separate Questions                                | 74.4% (1.39)                      |
| Combined Question with<br>Write-In Response Areas | 49.7% (1.51)                      |
| Combined Question with<br>Detailed Checkboxes     | 54.3% (1.62)                      |

Table H44. Overall Consistency Between Self-Response and Reinterview for Multiple-Responses by Question Format for TQA

| Question Format                                   | Consistency of Multiple Responses |
|---------------------------------------------------|-----------------------------------|
| Separate Questions                                | 76.7% (3.68)                      |
| Combined Question with<br>Write-In Response Areas | 42.8% (4.43)                      |
| Combined Question with<br>Detailed Checkboxes     | 59.8% (5.15)                      |

Table H45. Overall Consistency Between Self-Response and Reinterview for Multiple-Responses by Question Format for Paper

| Question Format                                   | Consistency of Multiple Responses |
|---------------------------------------------------|-----------------------------------|
| Separate Questions                                | 60.3% (3.32)                      |
| Combined Question with<br>Write-In Response Areas | 37.5% (3.35)                      |
| Combined Question with<br>Detailed Checkboxes     | 39.6% (5.62)                      |

Source: 2015 National Content Test data. Note: Estimates are weighted with standard errors in parentheses.

Table H46. Consistency Between Self-Response and Reinterview for Major Race/Ethnicity Groups by Question Format for All Modes

|                                                      | Alone or In Combination Groups |                 |                 |                 |                 |                 |                 |                 |  |  |
|------------------------------------------------------|--------------------------------|-----------------|-----------------|-----------------|-----------------|-----------------|-----------------|-----------------|--|--|
|                                                      | White                          | Hispanic        | Black           | Asian           | AIAN            | MENA            | NHPI            | SOR             |  |  |
| Separate Questions<br>Approach                       | 96.9%<br>(0.24)                | 90.3%<br>(0.88) | 97.2%<br>(0.54) | 96.2%<br>(1.02) | 56.7%<br>(2.84) | 68.9%<br>(7.35) | 44.5%<br>(9.40) | 31.0%<br>(7.82) |  |  |
| Combined Question<br>with Write-In<br>Response Areas | 94.8%<br>(0.29)                | 93.4%<br>(0.83) | 96.2%<br>(0.81) | 95.1%<br>(1.17) | 48.6%<br>(2.38) | 63.0%<br>(5.66) | 55.2%<br>(7.05) | 13.1%<br>(4.26) |  |  |
| Combined Question with Detailed Checkboxes           | 95.8%<br>(0.26)                | 94.9%<br>(0.78) | 95.9%<br>(0.78) | 96.5%<br>(0.76) | 55.0%<br>(2.83) | 75.9%<br>(6.15) | 63.2%<br>(9.18) | 12.8%<br>(6.19) |  |  |

Table H47. Consistency Between Self-Response and Reinterview for Major Race/Ethnicity Groups by Question Format for TQA

|                                                      | Alone or In Combination Groups |                 |                 |                 |                 |                  |                  |                  |  |  |
|------------------------------------------------------|--------------------------------|-----------------|-----------------|-----------------|-----------------|------------------|------------------|------------------|--|--|
|                                                      | White                          | Hispanic        | Black           | Asian           | AIAN            | MENA             | NHPI             | SOR              |  |  |
| Separate Questions<br>Approach                       | 98.0%<br>(0.42)                | 90.2%<br>(3.15) | 98.4%<br>(0.67) | 92.6%<br>(4.08) | 57.2%<br>(6.66) | 58.6%<br>(32.04) | 79.5%<br>(20.82) | 13.1%<br>(12.01) |  |  |
| Combined Question<br>with Write-In<br>Response Areas | 96.2%<br>(0.68)                | 93.4%<br>(2.00) | 98.4%<br>(0.77) | 89.5%<br>(5.37) | 41.2%<br>(7.74) | 44.1%<br>(17.91) | 32.7%<br>(33.70) | 15.6%<br>(16.95) |  |  |
| Combined Question with Detailed Checkboxes           | 96.1%<br>(0.64)                | 95.9%<br>(1.64) | 97.9%<br>(0.91) | 93.4%<br>(5.09) | 67.7%<br>(5.85) | 71.4%<br>(13.21) | 70.3%<br>(25.76) | 9.5%<br>(11.50)  |  |  |

Source: 2015 National Content Test data. Note: Estimates are weighted with standard errors in parentheses. Estimates in red have a cell count of 10 or fewer.

Table H48. Consistency Between Self-Response and Reinterview for Major Race/Ethnicity Groups by Question Format for Paper

|                                                      | Alone or In Combination Groups |                 |                 |                 |                 |                  |                  |                  |  |  |
|------------------------------------------------------|--------------------------------|-----------------|-----------------|-----------------|-----------------|------------------|------------------|------------------|--|--|
|                                                      | White                          | Hispanic        | Black           | Asian           | AIAN            | MENA             | NHPI             | SOR              |  |  |
| Separate Questions<br>Approach                       | 93.3%<br>(0.97)                | 87.8%<br>(2.19) | 97.5%<br>(0.97) | 95.3%<br>(3.45) | 48.9%<br>(7.45) | 49.0%<br>(21.13) | 48.8%<br>(46.10) | 22.7%<br>(15.80) |  |  |
| Combined Question<br>with Write-In<br>Response Areas | 92.6%<br>(0.62)                | 94.7%<br>(0.99) | 95.2%<br>(1.41) | 93.6%<br>(2.63) | 34.3%<br>(3.79) | 53.6%<br>(10.80) | 40.1%<br>(11.44) | 3.9%<br>(2.41)   |  |  |
| Combined Question with<br>Detailed Checkboxes        | 93.1%<br>(1.34)                | 95.7%<br>(1.82) | 95.7%<br>(2.83) | 93.5%<br>(4.02) | 54.3%<br>(9.94) | 36.4%<br>(25.09) | 11.3%<br>(16.03) | 0.3%<br>(0.37)   |  |  |

Source: 2015 National Content Test data. Note: Estimates are weighted with standard errors in parentheses. Estimates in red have a cell count of 10 or fewer.

Table H49. Consistency Between Self-Response and Reinterview for Major Race/Ethnicity Groups by Question Format for All Modes

|                                                      | White           | Hispanic        | Black           | Asian           | AIAN            | MENA            | NHPI             | SOR            | Multiple*       |
|------------------------------------------------------|-----------------|-----------------|-----------------|-----------------|-----------------|-----------------|------------------|----------------|-----------------|
| Separate Questions  Approach                         | 94.7%           | 11.6%           | 96.8%           | 96.3%           | 75.9%           | 44.2%           | 44.2%            | 39.4%          | 74.4%           |
|                                                      | (0.34)          | (1.29)          | (0.49)          | (1.07)          | (11.49)         | (17.00)         | (18.37)          | (13.92)        | (1.39)          |
| Combined Question<br>with Write-In<br>Response Areas | 94.7%<br>(0.27) | 95.7%<br>(0.72) | 96.7%<br>(0.54) | 98.3%<br>(0.55) | 87.1%<br>(4.81) | 58.9%<br>(9.55) | 43.3%<br>(13.88) | 4.7%<br>(4.70) | 49.7%<br>(1.51) |
| Combined Question with                               | 96.2%           | 95.0%           | 95.2%           | 95.6%           | 78.3%           | 51.5%           | 54.9%            | 4.5%           | 54.3%           |
| Detailed Checkboxes                                  | (0.31)          | (0.97)          | (1.04)          | (0.72)          | (9.84)          | (15.17)         | (24.75)          | (5.24)         | (1.62)          |

\*A consistent multiple response here entails a respondent being classified as multiple OMB groups in both self-response and reinterview, regardless of if the OMB groups match exactly between self-response and reinterview.

Table H50. Consistency Between Self-Response and Reinterview for Major Race/Ethnicity Groups by Question Format for Internet

| Self-Response                                  | White           | Hispanic       | Black           | Asian           | AIAN             | MENA             | NHPI             | SOR              | Multiple*       |
|------------------------------------------------|-----------------|----------------|-----------------|-----------------|------------------|------------------|------------------|------------------|-----------------|
| Separate<br>Questions<br>Approach              | 94.6%<br>(0.39) | 2.7%<br>(0.70) | 96.8%<br>(0.67) | 96.9%<br>(0.80) | 76.7%<br>(15.71) | 61.8%<br>(16.06) | 40.9%<br>(19.97) | 34.7%<br>(21.43) | 78.1%<br>(1.61) |
| Combined Question with Write-In Response Areas | 93.9%           | 95.1%          | 96.5%           | 98.0%           | 90.2%            | 77.5%            | 24.3%            | 14.2%            | 57.3%           |
|                                                | (0.38)          | (1.29)         | (0.92)          | (0.74)          | (7.37)           | (9.08)           | (16.45)          | (16.65)          | (1.60)          |
| Combined Question with Detailed Checkboxes     | 96.5%           | 94.6%          | 98.0%           | 96.0%           | 94.3%            | 50.2%            | 65.2%            | 0.0%             | 55.4%           |
|                                                | (0.31)          | (1.22)         | (0.69)          | (0.75)          | (4.15)           | (17.22)          | (25.29)          | (N/A)            | (1.95)          |

\*A consistent multiple response here entails a respondent being classified as multiple OMB groups in both self-response and reinterview, regardless of if the OMB groups match exactly between self-response and reinterview.

Source: 2015 National Content Test data. Note: Estimates are weighted with standard errors in parentheses. Estimates in red have a cell count of 10 or fewer

Table H51. Consistency Between Self-Response and Reinterview for Major Race/Ethnicity Groups by Question Format for TQA

| Self-Response                                  | White           | Hispanic       | Black           | Asian           | AIAN            | MENA             | NHPI          | SOR           | Multiple*       |
|------------------------------------------------|-----------------|----------------|-----------------|-----------------|-----------------|------------------|---------------|---------------|-----------------|
| Separate<br>Questions<br>Approach              | 95.1%<br>(0.82) | 6.9%<br>(3.72) | 97.1%<br>(1.42) | 97.6%<br>(2.16) | 96.8%<br>(3.62) | 60.2%<br>(69.46) | 0.0%<br>(N/A) | 0.0%<br>(N/A) | 76.7%<br>(3.68) |
| Combined Question with Write-In Response Areas | 93.0%           | 95.0%          | 97.1%           | 95.0%           | 81.7%           | 14.1%            | 100.0%        | 1.5%          | 42.8%           |
|                                                | (1.22)          | (2.33)         | (1.13)          | (3.67)          | (15.39)         | (61.92)          | (0.00)        | (4.38)        | (4.43)          |
| Combined Question with Detailed Checkboxes     | 95.1%           | 95.4%          | 98.0%           | 92.2%           | 81.4%           | 53.7%            | 100.0%        | 100.0%        | 59.8%           |
|                                                | (0.79)          | (2.32)         | (0.87)          | (4.82)          | (17.50)         | (31.69)          | (0.00)        | (0.00)        | (5.15)          |

\*A consistent multiple response here entails a respondent being classified as multiple OMB groups in both self-response and reinterview, regardless of if the OMB groups match exactly between self-response and reinterview.

Source: 2015 National Content Test data. Note: Estimates are weighted with standard errors in parentheses. Estimates in red have a cell count of 10 or

Table H52. Consistency Between Self-Response and Reinterview for Major Race/Ethnicity Groups by Question Format for Paper

| Self-Response                                  | White           | Hispanic        | Black           | Asian           | AIAN             | MENA            | NHPI             | SOR              | Multiple*       |
|------------------------------------------------|-----------------|-----------------|-----------------|-----------------|------------------|-----------------|------------------|------------------|-----------------|
| Separate<br>Questions<br>Approach              | 94.9%<br>(0.91) | 31.0%<br>(3.82) | 96.6%<br>(1.09) | 92.2%<br>(5.61) | 68.3%<br>(25.66) | 8.9%<br>(23.98) | 71.6%<br>(76.26) | 55.9%<br>(23.95) | 60.3%<br>(3.32) |
| Combined Question with Write-In Response Areas | 97.0%           | 96.3%           | 96.8%           | 99.6%           | 86.0%            | 40.9%           | 76.6%            | 1.7%             | 37.5%           |
|                                                | (0.45)          | (0.94)          | (0.81)          | (0.31)          | (7.12)           | (21.64)         | (25.83)          | (2.76)           | (3.35)          |
| Combined Question with Detailed Checkboxes     | 94.8%           | 96.5%           | 80.4%           | 92.8%           | 42.0%            | 100.0%          | 0.0%             | 0.0%             | 39.6%           |
|                                                | (1.29)          | (1.48)          | (5.01)          | (3.17)          | (20.07)          | (0.00)          | (N/A)            | (N/A)            | (5.62)          |

\*A consistent multiple response here entails a respondent being classified as multiple OMB groups in both self-response and reinterview, regardless of if the OMB groups match exactly between self-response and reinterview.

Table H53. Consistency Between Self-Response and Reinterview for Major Race/Ethnicity Groups by Question Format for Device Type Other

| Colf Degrange                                        |                 | Alone or In Combination Groups |                 |                 |                 |                 |                  |                  |  |  |  |  |
|------------------------------------------------------|-----------------|--------------------------------|-----------------|-----------------|-----------------|-----------------|------------------|------------------|--|--|--|--|
| Self-Response                                        | White           | Hispanic                       | Black           | Asian           | AIAN            | MENA            | NHPI             | SOR              |  |  |  |  |
| Separate Questions<br>Approach                       | 97.6%<br>(0.28) | 90.8%<br>(1.40)                | 96.5%<br>(0.95) | 96.5%<br>(1.31) | 60.6%<br>(3.64) | 80.7%<br>(4.88) | 48.3%<br>(13.67) | 35.4%<br>(10.38) |  |  |  |  |
| Combined Question<br>with Write-In<br>Response Areas | 96.0%<br>(0.33) | 91.8%<br>(1.65)                | 96.0%<br>(1.34) | 97.3%<br>(0.82) | 59.4%<br>(3.43) | 68.9%<br>(8.72) | 69.4%<br>(10.57) | 22.7%<br>(9.24)  |  |  |  |  |
| Combined Question<br>with Detailed<br>Checkboxes     | 96.0%<br>(0.29) | 94.2%<br>(1.07)                | 95.1%<br>(1.37) | 96.9%<br>(0.95) | 52.3%<br>(4.05) | 78.3%<br>(6.51) | 66.5%<br>(12.75) | 17.9%<br>(9.14)  |  |  |  |  |

Source: 2015 National Content Test data and 2015 National Content Test Paradata. Note: Estimates are weighted with standard errors in parentheses.

Table H54. Consistency Between Self-Response and Reinterview for Major Race/Ethnicity Groups by Question Format for Device Type Tablet

| Cale Danasa                                          | Alone or In Combination Groups |                 |                 |                 |                  |                  |                  |               |  |  |  |
|------------------------------------------------------|--------------------------------|-----------------|-----------------|-----------------|------------------|------------------|------------------|---------------|--|--|--|
| Self-Response                                        | White                          | Hispanic        | Black           | Asian           | AIAN             | MENA             | NHPI             | SOR           |  |  |  |
| Separate Questions<br>Approach                       | 98.4%<br>(0.55)                | 92.1%<br>(4.41) | 96.9%<br>(2.61) | 96.4%<br>(3.65) | 28.9%<br>(11.19) | 72.3%<br>(37.30) | 4.3%<br>(7.00)   | 0.0%<br>(N/A) |  |  |  |
| Combined Question<br>with Write-In<br>Response Areas | 94.0%<br>(1.34)                | 93.5%<br>(2.57) | 99.1%<br>(0.58) | 94.9%<br>(3.59) | 71.1%<br>(10.86) | 63.3%<br>(40.47) | 50.7%<br>(41.08) | 0.0%<br>(N/A) |  |  |  |
| Combined Question<br>with Detailed<br>Checkboxes     | 96.4%<br>(0.76)                | 93.8%<br>(2.43) | 98.1%<br>(1.90) | 94.8%<br>(3.47) | 49.5%<br>(10.34) | 81.5%<br>(20.62) | 0.9%<br>(1.67)   | 0.0%<br>(N/A) |  |  |  |

Source: 2015 National Content Test data and 2015 National Content Test Paradata. Note: Estimates are weighted with standard errors in parentheses. Estimates in red have a cell count of 10 or fewer.

Table H55. Consistency Between Self-Response and Reinterview for Major Race/Ethnicity Groups by Question Format for Device Type Smartphone

| Self-Response                                        | Alone or In Combination Groups |                 |                 |                  |                  |                  |                  |                  |  |  |  |
|------------------------------------------------------|--------------------------------|-----------------|-----------------|------------------|------------------|------------------|------------------|------------------|--|--|--|
|                                                      | White                          | Hispanic        | Black           | Asian            | AIAN             | MENA             | NHPI             | SOR              |  |  |  |
| Separate Questions<br>Approach                       | 96.2%<br>(0.80)                | 93.5%<br>(2.41) | 97.9%<br>(1.44) | 96.9%<br>(2.57)  | 70.9%<br>(8.67)  | 68.6%<br>(21.67) | 62.1%<br>(19.91) | 55.8%<br>(67.23) |  |  |  |
| Combined Question<br>with Write-In<br>Response Areas | 93.6%<br>(1.37)                | 93.2%<br>(2.82) | 99.5%<br>(0.32) | 81.3%<br>(12.18) | 42.8%<br>(6.97)  | 98.8%<br>(3.58)  | 70.1%<br>(26.22) | 0.0%<br>(N/A)    |  |  |  |
| Combined Question<br>with Detailed<br>Checkboxes     | 94.5%<br>(1.62)                | 97.6%<br>(1.04) | 94.8%<br>(3.06) | 97.9%<br>(1.63)  | 59.0%<br>(11.23) | 77.3%<br>(19.37) | 82.6%<br>(14.38) | 0.0%<br>(N/A)    |  |  |  |

Source: 2015 National Content Test data and 2015 National Content Test Paradata. Note: Estimates are weighted with standard errors in parentheses. Estimates in red have a cell count of 10 or fewer.

Table H56. Self-Response Compared to Reinterview Race/Ethnicity Group Distribution by Question Format for All Modes

### **Separate Questions**

|                   |        | Reinterview |        |        |         |         |         |         |          |  |  |  |  |
|-------------------|--------|-------------|--------|--------|---------|---------|---------|---------|----------|--|--|--|--|
| Self-<br>Response | White  | Hispanic    | Black  | Asian  | AIAN    | MENA    | NHPI    | SOR     | Multiple |  |  |  |  |
| White             | 94.7%  | 1.2%        | 0.0%   | 0.2%   | 7.2%    | 0.9%    | 0.0%    | 6.5%    | 15.4%    |  |  |  |  |
|                   | (0.34) | (0.59)      | (N/A)  | (0.17) | (7.09)  | (0.79)  | (N/A)   | (5.27)  | (1.20)   |  |  |  |  |
| Hispanic          | 0.0%   | 11.6%       | 0.0%   | 0.0%   | 0.0%    | 0.0%    | 0.0%    | 0.0%    | 2.0%     |  |  |  |  |
|                   | (0.00) | (1.29)      | (0.03) | (N/A)  | (N/A)   | (N/A)   | (N/A)   | (N/A)   | (0.53)   |  |  |  |  |
| Black             | 0.0%   | 0.0%        | 96.8%  | 0.3%   | 1.2%    | 0.0%    | 0.0%    | 9.8%    | 3.3%     |  |  |  |  |
|                   | (0.00) | (0.05)      | (0.49) | (0.18) | (1.24)  | (N/A)   | (N/A)   | (6.07)  | (0.67)   |  |  |  |  |
| Asian             | 0.0%   | 0.0%        | 0.1%   | 96.3%  | 0.0%    | 24.3%   | 22.6%   | 21.2%   | 1.3%     |  |  |  |  |
|                   | (0.04) | (N/A)       | (0.10) | (1.07) | (N/A)   | (24.35) | (17.22) | (10.68) | (0.26)   |  |  |  |  |
| AIAN              | 0.0%   | 0.0%        | 0.0%   | 0.0%   | 75.9%   | 0.0%    | 0.0%    | 0.0%    | 2.0%     |  |  |  |  |
|                   | (0.01) | (N/A)       | (N/A)  | (N/A)  | (11.49) | (N/A)   | (N/A)   | (N/A)   | (0.51)   |  |  |  |  |
| MENA              | 0.1%   | 0.0%        | 0.0%   | 0.0%   | 0.0%    | 44.2%   | 0.0%    | 0.0%    | 0.7%     |  |  |  |  |
|                   | (0.04) | (N/A)       | (N/A)  | (N/A)  | (N/A)   | (17.00) | (N/A)   | (N/A)   | (0.16)   |  |  |  |  |
| NHPI              | 0.0%   | 0.0%        | 0.0%   | 0.6%   | 0.0%    | 0.0%    | 44.2%   | 0.2%    | 0.1%     |  |  |  |  |
|                   | (N/A)  | (N/A)       | (N/A)  | (0.55) | (N/A)   | (N/A)   | (18.37) | (0.20)  | (0.07)   |  |  |  |  |
| SOR               | 0.0%   | 1.6%        | 0.1%   | 0.0%   | 10.2%   | 3.4%    | 0.0%    | 39.4%   | 0.1%     |  |  |  |  |
|                   | (0.00) | (0.63)      | (0.09) | (N/A)  | (10.40) | (3.59)  | (N/A)   | (13.92) | (0.06)   |  |  |  |  |
| Multiple          | 4.3%   | 83.8%       | 2.0%   | 2.7%   | 5.5%    | 25.9%   | 33.1%   | 19.4%   | 74.4%    |  |  |  |  |
|                   | (0.32) | (1.91)      | (0.42) | (0.69) | (2.85)  | (13.37) | (17.92) | (11.38) | (1.39)   |  |  |  |  |
| Invalid           | 0.4%   | 0.8%        | 0.4%   | 0.0%   | 0.0%    | 0.0%    | 0.0%    | 0.0%    | 0.5%     |  |  |  |  |
|                   | (0.07) | (0.53)      | (0.27) | (N/A)  | (N/A)   | (N/A)   | (N/A)   | (N/A)   | (0.27)   |  |  |  |  |
| Missing           | 0.5%   | 1.0%        | 0.5%   | 0.0%   | 0.0%    | 1.3%    | 0.0%    | 3.4%    | 0.2%     |  |  |  |  |
|                   | (0.11) | (0.57)      | (0.23) | (N/A)  | (N/A)   | (1.44)  | (N/A)   | (3.58)  | (0.12)   |  |  |  |  |

Source: 2015 National Content Test data. Note: Estimates are weighted with standard errors in parentheses. Estimates in red have a cell count of 10 or fewer.

## **Combined Question with Write-In Response Areas**

|                   | Reinterview |          |        |        |        |        |         |         |          |  |  |
|-------------------|-------------|----------|--------|--------|--------|--------|---------|---------|----------|--|--|
| Self-<br>Response | White       | Hispanic | Black  | Asian  | AIAN   | MENA   | NHPI    | SOR     | Multiple |  |  |
| White             | 94.7%       | 0.2%     | 0.0%   | 0.1%   | 2.2%   | 8.3%   | 0.0%    | 11.6%   | 17.5%    |  |  |
|                   | (0.27)      | (0.10)   | (N/A)  | (0.05) | (1.74) | (6.05) | (N/A)   | (11.92) | (1.06)   |  |  |
| Hispanic          | 0.1%        | 95.7%    | 0.2%   | 0.0%   | 0.5%   | 0.0%   | 0.0%    | 0.0%    | 24.3%    |  |  |
|                   | (0.03)      | (0.72)   | (0.11) | (N/A)  | (0.54) | (N/A)  | (N/A)   | (N/A)   | (1.14)   |  |  |
| Black             | 0.0%        | 0.0%     | 96.7%  | 0.2%   | 0.0%   | 0.0%   | 0.0%    | 13.7%   | 3.7%     |  |  |
|                   | (0.00)      | (0.01)   | (0.54) | (0.19) | (N/A)  | (N/A)  | (N/A)   | (13.64) | (0.47)   |  |  |
| Asian             | 0.0%        | 0.0%     | 0.0%   | 98.3%  | 0.0%   | 0.0%   | 25.6%   | 17.9%   | 1.5%     |  |  |
|                   | (N/A)       | (0.03)   | (0.04) | (0.55) | (N/A)  | (N/A)  | (14.22) | (19.57) | (0.32)   |  |  |
| AIAN              | 0.0%        | 0.0%     | 0.0%   | 0.1%   | 87.1%  | 0.0%   | 0.0%    | 0.0%    | 1.2%     |  |  |
|                   | (0.01)      | (N/A)    | (N/A)  | (0.09) | (4.81) | (N/A)  | (N/A)   | (N/A)   | (0.21)   |  |  |
| MENA              | 0.0%        | 0.0%     | 0.0%   | 0.0%   | 0.0%   | 58.9%  | 0.0%    | 0.0%    | 1.1%     |  |  |
|                   | (0.04)      | (N/A)    | (N/A)  | (N/A)  | (N/A)  | (9.55) | (N/A)   | (N/A)   | (0.34)   |  |  |
| NHPI              | 0.0%        | 0.0%     | 0.0%   | 0.0%   | 0.0%   | 0.0%   | 43.3%   | 0.0%    | 0.2%     |  |  |
|                   | (0.00)      | (N/A)    | (N/A)  | (N/A)  | (N/A)  | (N/A)  | (13.88) | (N/A)   | (0.09)   |  |  |
| SOR               | 0.0%        | 0.0%     | 0.0%   | 0.3%   | 0.0%   | 0.1%   | 0.0%    | 4.7%    | 0.1%     |  |  |
|                   | (0.02)      | (N/A)    | (0.02) | (0.17) | (N/A)  | (0.10) | (N/A)   | (4.70)  | (0.06)   |  |  |
| Multiple          | 4.7%        | 3.3%     | 2.2%   | 1.1%   | 9.8%   | 26.5%  | 30.0%   | 50.9%   | 49.7%    |  |  |
|                   | (0.27)      | (0.56)   | (0.42) | (0.47) | (3.96) | (8.92) | (12.50) | (18.08) | (1.51)   |  |  |
| Invalid           | 0.0%        | 0.4%     | 0.1%   | 0.0%   | 0.0%   | 6.0%   | 1.1%    | 1.2%    | 0.4%     |  |  |
|                   | (0.02)      | (0.21)   | (0.07) | (N/A)  | (N/A)  | (5.87) | (1.10)  | (1.34)  | (0.17)   |  |  |
| Missing           | 0.4%        | 0.5%     | 0.8%   | 0.0%   | 0.4%   | 0.1%   | 0.0%    | 0.0%    | 0.3%     |  |  |
|                   | (0.12)      | (0.27)   | (0.38) | (0.02) | (0.37) | (0.14) | (N/A)   | (N/A)   | (0.12)   |  |  |

**Combined Question with Detailed Checkboxes** 

|                   | Reinterview |          |        |        |        |         |         |         |          |  |  |  |
|-------------------|-------------|----------|--------|--------|--------|---------|---------|---------|----------|--|--|--|
| Self-<br>Response | White       | Hispanic | Black  | Asian  | AIAN   | MENA    | NHPI    | SOR     | Multiple |  |  |  |
| White             | 96.2%       | 0.0%     | 0.0%   | 0.0%   | 0.1%   | 10.2%   | 0.0%    | 24.1%   | 16.2%    |  |  |  |
|                   | (0.31)      | (0.05)   | (N/A)  | (0.00) | (0.10) | (6.62)  | (N/A)   | (26.77) | (1.36)   |  |  |  |
| Hispanic          | 0.1%        | 95.0%    | 0.0%   | 0.0%   | 0.0%   | 0.0%    | 0.0%    | 0.0%    | 21.9%    |  |  |  |
|                   | (0.07)      | (0.97)   | (0.00) | (N/A)  | (N/A)  | (N/A)   | (N/A)   | (N/A)   | (1.42)   |  |  |  |
| Black             | 0.0%        | 0.1%     | 95.2%  | 0.1%   | 0.0%   | 0.0%    | 0.0%    | 3.1%    | 2.8%     |  |  |  |
|                   | (0.00)      | (0.10)   | (1.04) | (0.13) | (N/A)  | (N/A)   | (N/A)   | (3.64)  | (0.47)   |  |  |  |
| Asian             | 0.0%        | 0.0%     | 0.0%   | 95.6%  | 0.0%   | 0.9%    | 31.2%   | 15.1%   | 2.1%     |  |  |  |
|                   | (0.03)      | (N/A)    | (N/A)  | (0.72) | (N/A)  | (0.98)  | (25.93) | (13.08) | (0.46)   |  |  |  |
| AIAN              | 0.0%        | 0.0%     | 0.0%   | 0.0%   | 78.3%  | 0.0%    | 0.0%    | 0.0%    | 1.3%     |  |  |  |
|                   | (0.00)      | (N/A)    | (N/A)  | (N/A)  | (9.84) | (N/A)   | (N/A)   | (N/A)   | (0.28)   |  |  |  |
| MENA              | 0.0%        | 0.0%     | 0.0%   | 0.0%   | 0.0%   | 51.5%   | 0.0%    | 0.0%    | 0.7%     |  |  |  |
|                   | (0.00)      | (N/A)    | (0.01) | (N/A)  | (N/A)  | (15.17) | (N/A)   | (N/A)   | (0.24)   |  |  |  |
| NHPI              | 0.0%        | 0.0%     | 0.0%   | 0.0%   | 0.0%   | 0.0%    | 54.9%   | 0.0%    | 0.1%     |  |  |  |
|                   | (N/A)       | (N/A)    | (N/A)  | (N/A)  | (N/A)  | (N/A)   | (24.75) | (N/A)   | (0.03)   |  |  |  |
| SOR               | 0.0%        | 0.1%     | 0.0%   | 0.2%   | 0.3%   | 0.3%    | 0.0%    | 4.5%    | 0.1%     |  |  |  |
|                   | (0.01)      | (0.12)   | (N/A)  | (0.17) | (0.30) | (0.27)  | (N/A)   | (5.24)  | (0.09)   |  |  |  |
| Multiple          | 3.4%        | 4.1%     | 4.0%   | 3.8%   | 17.7%  | 37.1%   | 13.9%   | 42.2%   | 54.3%    |  |  |  |
|                   | (0.31)      | (0.83)   | (0.95) | (0.68) | (9.84) | (15.03) | (11.66) | (30.04) | (1.62)   |  |  |  |
| Invalid           | 0.0%        | 0.1%     | 0.0%   | 0.0%   | 1.4%   | 0.0%    | 0.0%    | 11.0%   | 0.3%     |  |  |  |
|                   | (0.02)      | (0.06)   | (0.04) | (0.00) | (1.36) | (N/A)   | (N/A)   | (10.09) | (0.13)   |  |  |  |
| Missing           | 0.2%        | 0.5%     | 0.8%   | 0.3%   | 2.2%   | 0.0%    | 0.0%    | 0.0%    | 0.1%     |  |  |  |
|                   | (0.06)      | (0.51)   | (0.53) | (0.25) | (2.23) | (N/A)   | (N/A)   | (N/A)   | (0.04)   |  |  |  |

Table H57. Self-Response Compared to Reinterview Race/Ethnicity Group Distribution by Question Format for Internet

**Separate Questions Approach** 

|               | Reinterview |          |        |        |         |         |         |         |          |  |
|---------------|-------------|----------|--------|--------|---------|---------|---------|---------|----------|--|
| Self-Response | White       | Hispanic | Black  | Asian  | AIAN    | MENA    | NHPI    | SOR     | Multiple |  |
| White         | 94.6%       | 1.0%     | 0.0%   | 0.2%   | 0.0%    | 0.3%    | 0.0%    | 6.8%    | 14.9%    |  |
|               | (0.39)      | (0.57)   | (N/A)  | (0.20) | (N/A)   | (0.26)  | (N/A)   | (7.25)  | (1.21)   |  |
| Hispanic      | 0.0%        | 2.7%     | 0.1%   | 0.0%   | 0.0%    | 0.0%    | 0.0%    | 0.0%    | 0.2%     |  |
|               | (0.01)      | (0.70)   | (0.06) | (N/A)  | (N/A)   | (N/A)   | (N/A)   | (N/A)   | (0.13)   |  |
| Black         | 0.0%        | 0.1%     | 96.8%  | 0.2%   | 1.8%    | 0.0%    | 0.0%    | 4.8%    | 2.2%     |  |
|               | (N/A)       | (0.08)   | (0.67) | (0.19) | (1.91)  | (N/A)   | (N/A)   | (5.16)  | (0.60)   |  |
| Asian         | 0.1%        | 0.0%     | 0.2%   | 96.9%  | 0.0%    | 0.7%    | 25.4%   | 25.5%   | 1.6%     |  |
|               | (0.05)      | (N/A)    | (0.15) | (0.80) | (N/A)   | (0.63)  | (19.41) | (14.83) | (0.34)   |  |
| AIAN          | 0.0%        | 0.0%     | 0.0%   | 0.0%   | 76.7%   | 0.0%    | 0.0%    | 0.0%    | 1.4%     |  |
|               | (0.00)      | (N/A)    | (N/A)  | (N/A)  | (15.71) | (N/A)   | (N/A)   | (N/A)   | (0.40)   |  |
| MENA          | 0.0%        | 0.0%     | 0.0%   | 0.0%   | 0.0%    | 61.8%   | 0.0%    | 0.0%    | 0.8%     |  |
|               | (0.01)      | (N/A)    | (N/A)  | (N/A)  | (N/A)   | (16.06) | (N/A)   | (N/A)   | (0.23)   |  |
| NHPI          | 0.0%        | 0.0%     | 0.0%   | 0.0%   | 0.0%    | 0.0%    | 40.9%   | 0.0%    | 0.0%     |  |
|               | (N/A)       | (N/A)    | (N/A)  | (N/A)  | (N/A)   | (N/A)   | (19.97) | (N/A)   | (0.01)   |  |
| SOR           | 0.0%        | 0.9%     | 0.2%   | 0.0%   | 15.4%   | 5.3%    | 0.0%    | 34.7%   | 0.0%     |  |
|               | (0.00)      | (0.55)   | (0.15) | (N/A)  | (15.91) | (5.72)  | (N/A)   | (21.43) | (0.03)   |  |
| Multiple      | 4.6%        | 95.3%    | 1.7%   | 2.7%   | 6.1%    | 31.9%   | 33.7%   | 28.2%   | 78.1%    |  |
|               | (0.39)      | (1.11)   | (0.49) | (0.78) | (4.04)  | (16.60) | (20.10) | (17.67) | (1.61)   |  |
| Invalid       | 0.4%        | 0.0%     | 0.6%   | 0.0%   | 0.0%    | 0.0%    | 0.0%    | 0.0%    | 0.5%     |  |
|               | (0.10)      | (0.01)   | (0.47) | (N/A)  | (N/A)   | (N/A)   | (N/A)   | (N/A)   | (0.34)   |  |
| Missing       | 0.3%        | 0.1%     | 0.4%   | 0.0%   | 0.0%    | 0.0%    | 0.0%    | 0.0%    | 0.2%     |  |
|               | (0.12)      | (0.06)   | (0.26) | (N/A)  | (N/A)   | (N/A)   | (N/A)   | (N/A)   | (0.15)   |  |

Source: 2015 National Content Test data. Note: Estimates are weighted with standard errors in parentheses. Estimates in red have a cell count of 10 or fewer.

**Combined Question with Write-In Response Areas** 

|               |        |          |        |        | Reintervie | ew     |         |         |          |
|---------------|--------|----------|--------|--------|------------|--------|---------|---------|----------|
| Self-Response | White  | Hispanic | Black  | Asian  | AIAN       | MENA   | NHPI    | SOR     | Multiple |
| White         | 93.9%  | 0.3%     | 0.0%   | 0.0%   | 1.5%       | 5.2%   | 0.0%    | 0.0%    | 13.2%    |
|               | (0.38) | (0.21)   | (N/A)  | (0.02) | (1.50)     | (4.91) | (N/A)   | (N/A)   | (1.33)   |
| TT*           | 0.0%   | 95.1%    | 0.1%   | 0.0%   | 0.0%       | 0.0%   | 0.0%    | 0.0%    | 21.7%    |
| Hispanic      | (0.01) | (1.29)   | (0.10) | (N/A)  | (N/A)      | (N/A)  | (N/A)   | (N/A)   | (1.31)   |
| Black         | 0.0%   | 0.0%     | 96.5%  | 0.3%   | 0.0%       | 0.0%   | 0.0%    | 14.4%   | 2.7%     |
| DIACK         | (N/A)  | (N/A)    | (0.92) | (0.26) | (N/A)      | (N/A)  | (N/A)   | (16.76) | (0.60)   |
| Asian         | 0.0%   | 0.0%     | 0.0%   | 98.0%  | 0.0%       | 0.0%   | 27.7%   | 6.8%    | 1.6%     |
| Asian         | (N/A)  | (N/A)    | (N/A)  | (0.74) | (N/A)      | (N/A)  | (20.37) | (6.77)  | (0.48)   |
| AIAN          | 0.0%   | 0.0%     | 0.0%   | 0.1%   | 90.2%      | 0.0%   | 0.0%    | 0.0%    | 1.4%     |
| AIAN          | (0.01) | (N/A)    | (N/A)  | (0.12) | (7.37)     | (N/A)  | (N/A)   | (N/A)   | (0.35)   |
| MENIA         | 0.1%   | 0.0%     | 0.0%   | 0.0%   | 0.0%       | 77.5%  | 0.0%    | 0.0%    | 1.1%     |
| MENA          | (0.06) | (N/A)    | (N/A)  | (N/A)  | (N/A)      | (9.08) | (N/A)   | (N/A)   | (0.38)   |
| MIIDI         | 0.0%   | 0.0%     | 0.0%   | 0.0%   | 0.0%       | 0.0%   | 24.3%   | 0.0%    | 0.2%     |
| NHPI          | (N/A)  | (N/A)    | (N/A)  | (N/A)  | (N/A)      | (N/A)  | (16.45) | (N/A)   | (0.14)   |
| SOR           | 0.0%   | 0.0%     | 0.0%   | 0.2%   | 0.0%       | 0.2%   | 0.0%    | 14.2%   | 0.2%     |
| SUK           | (0.03) | (N/A)    | (0.05) | (0.18) | (N/A)      | (0.19) | (N/A)   | (16.65) | (0.10)   |
| Multiple      | 5.7%   | 4.0%     | 2.5%   | 1.4%   | 8.3%       | 16.5%  | 46.3%   | 60.3%   | 57.3%    |
| Multiple      | (0.37) | (0.95)   | (0.64) | (0.64) | (6.74)     | (8.25) | (19.43) | (27.72) | (1.60)   |
| Invalid       | 0.0%   | 0.3%     | 0.2%   | 0.0%   | 0.0%       | 0.6%   | 1.6%    | 4.3%    | 0.5%     |
| invallu       | (0.02) | (0.34)   | (0.17) | (N/A)  | (N/A)      | (0.60) | (1.75)  | (5.07)  | (0.27)   |
| Minning       | 0.2%   | 0.2%     | 0.7%   | 0.0%   | 0.0%       | 0.0%   | 0.0%    | 0.0%    | 0.1%     |
| Missing       | (0.14) | (0.24)   | (0.71) | (0.03) | (N/A)      | (N/A)  | (N/A)   | (N/A)   | (0.13)   |

**Combined Question with Detailed Checkboxes** 

|               |        |          |        | ]      | Reintervie | ew      |         |         |          |
|---------------|--------|----------|--------|--------|------------|---------|---------|---------|----------|
| Self-Response | White  | Hispanic | Black  | Asian  | AIAN       | MENA    | NHPI    | SOR     | Multiple |
| White         | 96.5%  | 0.1%     | 0.0%   | 0.0%   | 0.2%       | 10.4%   | 0.0%    | 25.2%   | 16.7%    |
| Wille         | (0.31) | (0.06)   | (N/A)  | (0.00) | (0.20)     | (7.58)  | (N/A)   | (28.44) | (1.67)   |
| Hispanic      | 0.1%   | 94.6%    | 0.0%   | 0.0%   | 0.0%       | 0.0%    | 0.0%    | 0.0%    | 20.6%    |
| Hispanic      | (0.08) | (1.22)   | (0.00) | (N/A)  | (N/A)      | (N/A)   | (N/A)   | (N/A)   | (1.58)   |
| DI. I         | 0.0%   | 0.1%     | 98.0%  | 0.1%   | 0.0%       | 0.0%    | 0.0%    | 3.3%    | 2.6%     |
| Black         | (N/A)  | (0.14)   | (0.69) | (0.15) | (N/A)      | (N/A)   | (N/A)   | (3.88)  | (0.58)   |
| A             | 0.1%   | 0.0%     | 0.0%   | 96.0%  | 0.0%       | 0.0%    | 10.9%   | 15.8%   | 2.2%     |
| Asian         | (0.04) | (N/A)    | (N/A)  | (0.75) | (N/A)      | (N/A)   | (11.72) | (14.10) | (0.51)   |
| AIAN          | 0.0%   | 0.0%     | 0.0%   | 0.0%   | 94.3%      | 0.0%    | 0.0%    | 0.0%    | 1.1%     |
| AIAN          | (0.00) | (N/A)    | (N/A)  | (N/A)  | (4.15)     | (N/A)   | (N/A)   | (N/A)   | (0.31)   |
| MENA          | 0.0%   | 0.0%     | 0.0%   | 0.0%   | 0.0%       | 50.2%   | 0.0%    | 0.0%    | 0.9%     |
| MENA          | (0.00) | (N/A)    | (0.01) | (N/A)  | (N/A)      | (17.22) | (N/A)   | (N/A)   | (0.30)   |
| NILIDI        | 0.0%   | 0.0%     | 0.0%   | 0.0%   | 0.0%       | 0.0%    | 65.2%   | 0.0%    | 0.0%     |
| NHPI          | (N/A)  | (N/A)    | (N/A)  | (N/A)  | (N/A)      | (N/A)   | (25.29) | (N/A)   | (0.03)   |
| gop.          | 0.0%   | 0.2%     | 0.0%   | 0.2%   | 0.0%       | 0.3%    | 0.0%    | 0.0%    | 0.2%     |
| SOR           | (0.01) | (0.16)   | (N/A)  | (0.19) | (N/A)      | (0.31)  | (N/A)   | (N/A)   | (0.11)   |
| M141-         | 3.1%   | 4.2%     | 1.6%   | 3.4%   | 2.9%       | 39.1%   | 23.9%   | 44.2%   | 55.4%    |
| Multiple      | (0.31) | (1.08)   | (0.61) | (0.69) | (2.57)     | (17.01) | (21.18) | (31.50) | (1.95)   |
| Invalid       | 0.0%   | 0.1%     | 0.0%   | 0.0%   | 2.6%       | 0.0%    | 0.0%    | 11.5%   | 0.3%     |
| Invalid       | (0.02) | (0.08)   | (N/A)  | (N/A)  | (2.65)     | (N/A)   | (N/A)   | (10.77) | (0.15)   |
|               | 0.2%   | 0.7%     | 0.3%   | 0.3%   | 0.0%       | 0.0%    | 0.0%    | 0.0%    | 0.1%     |
| Missing       | (0.08) | (0.69)   | (0.35) | (0.27) | (N/A)      | (N/A)   | (N/A)   | (N/A)   | (0.05)   |
|               |        | , ,      |        |        | . /        | . /     |         | . /     |          |

Table H58. Self-Response Compared to Reinterview Race/Ethnicity Group Distribution by Question Format for TQA

**Separate Questions Approach** 

| Reinterview |                                                                                                                                                                   |                                                                                                                                                                                                                                                                                                                |                                                                                                                                                                                                                                                                                                                                                                                                                                                                                                                                                                                                                                                                                                                                                                                                                                                                                                                                                                                                                                 |                                                                                                                                                                                                                                                                                                                                                                                                                                                                                                                                                                                                                                                                                                                                                                                                                                                                                                                                                                                                                                                                                                |                                                                                                                                                                                                                                                                                                                                                                                                                                                                                                                                                                                                                                                                                                                                                                                                                                                                                                                                                                                                                                                                                                                                                                                                                                                                                                                                                                                                                                                                                                                                                                                                                                                                                                                                                                                                                                                                                                                                                                                                                                                                                                                                                                                                                                                                                                                                                                                                                                                                                                                                                                                                                                                                                                                                                                                                                                                                                                                                                                                                                                                                                                                                                                                                                                                                                                                                                                                                                                                                                                                                                                                                                                                                                                                                                                                                                                                                                                                                                                                                                                                                                                                                                                                                                                                                                                                                                                                                                                                                                                                                                                                                                                                                                                 |                                                                                                                                                                                                                                                                                                                                                                                                                                                                                                                                                                                                                                                                                                                                                                                                                                                                                                                                                                                                                                                                                                                                                                                                                                                                                                                                                                                                                                                                                                                                                                                                                                                                                                                                                                                                                                                                                                                                                                                                                                                                                                                                                                                                                                                                                                                                                                                                                                                                                                                                                                                                                                                                                                                                                                                                                                                                                                                                                                                                                                                                                                                                                                                                                                                                                                                                                                                                                                                                                                                                                                 |                                                                                                                                                                                                                                                                                                                                                                                                                                                                                                                                                                                                                                                                                                                                                                                                                                                                                                                                                                                                                                                                                                                                                              |                                                                                                                                                                                                                                                                                                                                                                                                                                                                                                                                                                                                                                                                                                                                                                                                                                                                                                                                                                                                                                                                                                                                                                                                                                        |  |  |  |
|-------------|-------------------------------------------------------------------------------------------------------------------------------------------------------------------|----------------------------------------------------------------------------------------------------------------------------------------------------------------------------------------------------------------------------------------------------------------------------------------------------------------|---------------------------------------------------------------------------------------------------------------------------------------------------------------------------------------------------------------------------------------------------------------------------------------------------------------------------------------------------------------------------------------------------------------------------------------------------------------------------------------------------------------------------------------------------------------------------------------------------------------------------------------------------------------------------------------------------------------------------------------------------------------------------------------------------------------------------------------------------------------------------------------------------------------------------------------------------------------------------------------------------------------------------------|------------------------------------------------------------------------------------------------------------------------------------------------------------------------------------------------------------------------------------------------------------------------------------------------------------------------------------------------------------------------------------------------------------------------------------------------------------------------------------------------------------------------------------------------------------------------------------------------------------------------------------------------------------------------------------------------------------------------------------------------------------------------------------------------------------------------------------------------------------------------------------------------------------------------------------------------------------------------------------------------------------------------------------------------------------------------------------------------|-------------------------------------------------------------------------------------------------------------------------------------------------------------------------------------------------------------------------------------------------------------------------------------------------------------------------------------------------------------------------------------------------------------------------------------------------------------------------------------------------------------------------------------------------------------------------------------------------------------------------------------------------------------------------------------------------------------------------------------------------------------------------------------------------------------------------------------------------------------------------------------------------------------------------------------------------------------------------------------------------------------------------------------------------------------------------------------------------------------------------------------------------------------------------------------------------------------------------------------------------------------------------------------------------------------------------------------------------------------------------------------------------------------------------------------------------------------------------------------------------------------------------------------------------------------------------------------------------------------------------------------------------------------------------------------------------------------------------------------------------------------------------------------------------------------------------------------------------------------------------------------------------------------------------------------------------------------------------------------------------------------------------------------------------------------------------------------------------------------------------------------------------------------------------------------------------------------------------------------------------------------------------------------------------------------------------------------------------------------------------------------------------------------------------------------------------------------------------------------------------------------------------------------------------------------------------------------------------------------------------------------------------------------------------------------------------------------------------------------------------------------------------------------------------------------------------------------------------------------------------------------------------------------------------------------------------------------------------------------------------------------------------------------------------------------------------------------------------------------------------------------------------------------------------------------------------------------------------------------------------------------------------------------------------------------------------------------------------------------------------------------------------------------------------------------------------------------------------------------------------------------------------------------------------------------------------------------------------------------------------------------------------------------------------------------------------------------------------------------------------------------------------------------------------------------------------------------------------------------------------------------------------------------------------------------------------------------------------------------------------------------------------------------------------------------------------------------------------------------------------------------------------------------------------------------------------------------------------------------------------------------------------------------------------------------------------------------------------------------------------------------------------------------------------------------------------------------------------------------------------------------------------------------------------------------------------------------------------------------------------------------------------------------------------------------------------|-----------------------------------------------------------------------------------------------------------------------------------------------------------------------------------------------------------------------------------------------------------------------------------------------------------------------------------------------------------------------------------------------------------------------------------------------------------------------------------------------------------------------------------------------------------------------------------------------------------------------------------------------------------------------------------------------------------------------------------------------------------------------------------------------------------------------------------------------------------------------------------------------------------------------------------------------------------------------------------------------------------------------------------------------------------------------------------------------------------------------------------------------------------------------------------------------------------------------------------------------------------------------------------------------------------------------------------------------------------------------------------------------------------------------------------------------------------------------------------------------------------------------------------------------------------------------------------------------------------------------------------------------------------------------------------------------------------------------------------------------------------------------------------------------------------------------------------------------------------------------------------------------------------------------------------------------------------------------------------------------------------------------------------------------------------------------------------------------------------------------------------------------------------------------------------------------------------------------------------------------------------------------------------------------------------------------------------------------------------------------------------------------------------------------------------------------------------------------------------------------------------------------------------------------------------------------------------------------------------------------------------------------------------------------------------------------------------------------------------------------------------------------------------------------------------------------------------------------------------------------------------------------------------------------------------------------------------------------------------------------------------------------------------------------------------------------------------------------------------------------------------------------------------------------------------------------------------------------------------------------------------------------------------------------------------------------------------------------------------------------------------------------------------------------------------------------------------------------------------------------------------------------------------------------------------------|--------------------------------------------------------------------------------------------------------------------------------------------------------------------------------------------------------------------------------------------------------------------------------------------------------------------------------------------------------------------------------------------------------------------------------------------------------------------------------------------------------------------------------------------------------------------------------------------------------------------------------------------------------------------------------------------------------------------------------------------------------------------------------------------------------------------------------------------------------------------------------------------------------------------------------------------------------------------------------------------------------------------------------------------------------------------------------------------------------------------------------------------------------------|----------------------------------------------------------------------------------------------------------------------------------------------------------------------------------------------------------------------------------------------------------------------------------------------------------------------------------------------------------------------------------------------------------------------------------------------------------------------------------------------------------------------------------------------------------------------------------------------------------------------------------------------------------------------------------------------------------------------------------------------------------------------------------------------------------------------------------------------------------------------------------------------------------------------------------------------------------------------------------------------------------------------------------------------------------------------------------------------------------------------------------------------------------------------------------------------------------------------------------------|--|--|--|
| White       | Hispanic                                                                                                                                                          | Black                                                                                                                                                                                                                                                                                                          | Asian                                                                                                                                                                                                                                                                                                                                                                                                                                                                                                                                                                                                                                                                                                                                                                                                                                                                                                                                                                                                                           | AIAN                                                                                                                                                                                                                                                                                                                                                                                                                                                                                                                                                                                                                                                                                                                                                                                                                                                                                                                                                                                                                                                                                           | MENA                                                                                                                                                                                                                                                                                                                                                                                                                                                                                                                                                                                                                                                                                                                                                                                                                                                                                                                                                                                                                                                                                                                                                                                                                                                                                                                                                                                                                                                                                                                                                                                                                                                                                                                                                                                                                                                                                                                                                                                                                                                                                                                                                                                                                                                                                                                                                                                                                                                                                                                                                                                                                                                                                                                                                                                                                                                                                                                                                                                                                                                                                                                                                                                                                                                                                                                                                                                                                                                                                                                                                                                                                                                                                                                                                                                                                                                                                                                                                                                                                                                                                                                                                                                                                                                                                                                                                                                                                                                                                                                                                                                                                                                                                            | NHPI                                                                                                                                                                                                                                                                                                                                                                                                                                                                                                                                                                                                                                                                                                                                                                                                                                                                                                                                                                                                                                                                                                                                                                                                                                                                                                                                                                                                                                                                                                                                                                                                                                                                                                                                                                                                                                                                                                                                                                                                                                                                                                                                                                                                                                                                                                                                                                                                                                                                                                                                                                                                                                                                                                                                                                                                                                                                                                                                                                                                                                                                                                                                                                                                                                                                                                                                                                                                                                                                                                                                                            | SOR                                                                                                                                                                                                                                                                                                                                                                                                                                                                                                                                                                                                                                                                                                                                                                                                                                                                                                                                                                                                                                                                                                                                                          | Multiple                                                                                                                                                                                                                                                                                                                                                                                                                                                                                                                                                                                                                                                                                                                                                                                                                                                                                                                                                                                                                                                                                                                                                                                                                               |  |  |  |
| 95.1%       | 0.0%                                                                                                                                                              | 0.0%                                                                                                                                                                                                                                                                                                           | 0.0%                                                                                                                                                                                                                                                                                                                                                                                                                                                                                                                                                                                                                                                                                                                                                                                                                                                                                                                                                                                                                            | 3.2%                                                                                                                                                                                                                                                                                                                                                                                                                                                                                                                                                                                                                                                                                                                                                                                                                                                                                                                                                                                                                                                                                           | 0.0%                                                                                                                                                                                                                                                                                                                                                                                                                                                                                                                                                                                                                                                                                                                                                                                                                                                                                                                                                                                                                                                                                                                                                                                                                                                                                                                                                                                                                                                                                                                                                                                                                                                                                                                                                                                                                                                                                                                                                                                                                                                                                                                                                                                                                                                                                                                                                                                                                                                                                                                                                                                                                                                                                                                                                                                                                                                                                                                                                                                                                                                                                                                                                                                                                                                                                                                                                                                                                                                                                                                                                                                                                                                                                                                                                                                                                                                                                                                                                                                                                                                                                                                                                                                                                                                                                                                                                                                                                                                                                                                                                                                                                                                                                            | 0.0%                                                                                                                                                                                                                                                                                                                                                                                                                                                                                                                                                                                                                                                                                                                                                                                                                                                                                                                                                                                                                                                                                                                                                                                                                                                                                                                                                                                                                                                                                                                                                                                                                                                                                                                                                                                                                                                                                                                                                                                                                                                                                                                                                                                                                                                                                                                                                                                                                                                                                                                                                                                                                                                                                                                                                                                                                                                                                                                                                                                                                                                                                                                                                                                                                                                                                                                                                                                                                                                                                                                                                            | 0.0%                                                                                                                                                                                                                                                                                                                                                                                                                                                                                                                                                                                                                                                                                                                                                                                                                                                                                                                                                                                                                                                                                                                                                         | 12.4%                                                                                                                                                                                                                                                                                                                                                                                                                                                                                                                                                                                                                                                                                                                                                                                                                                                                                                                                                                                                                                                                                                                                                                                                                                  |  |  |  |
| (0.82)      | (0.04)                                                                                                                                                            | (N/A)                                                                                                                                                                                                                                                                                                          | (N/A)                                                                                                                                                                                                                                                                                                                                                                                                                                                                                                                                                                                                                                                                                                                                                                                                                                                                                                                                                                                                                           | (3.62)                                                                                                                                                                                                                                                                                                                                                                                                                                                                                                                                                                                                                                                                                                                                                                                                                                                                                                                                                                                                                                                                                         | (N/A)                                                                                                                                                                                                                                                                                                                                                                                                                                                                                                                                                                                                                                                                                                                                                                                                                                                                                                                                                                                                                                                                                                                                                                                                                                                                                                                                                                                                                                                                                                                                                                                                                                                                                                                                                                                                                                                                                                                                                                                                                                                                                                                                                                                                                                                                                                                                                                                                                                                                                                                                                                                                                                                                                                                                                                                                                                                                                                                                                                                                                                                                                                                                                                                                                                                                                                                                                                                                                                                                                                                                                                                                                                                                                                                                                                                                                                                                                                                                                                                                                                                                                                                                                                                                                                                                                                                                                                                                                                                                                                                                                                                                                                                                                           | (N/A)                                                                                                                                                                                                                                                                                                                                                                                                                                                                                                                                                                                                                                                                                                                                                                                                                                                                                                                                                                                                                                                                                                                                                                                                                                                                                                                                                                                                                                                                                                                                                                                                                                                                                                                                                                                                                                                                                                                                                                                                                                                                                                                                                                                                                                                                                                                                                                                                                                                                                                                                                                                                                                                                                                                                                                                                                                                                                                                                                                                                                                                                                                                                                                                                                                                                                                                                                                                                                                                                                                                                                           | (N/A)                                                                                                                                                                                                                                                                                                                                                                                                                                                                                                                                                                                                                                                                                                                                                                                                                                                                                                                                                                                                                                                                                                                                                        | (2.54)                                                                                                                                                                                                                                                                                                                                                                                                                                                                                                                                                                                                                                                                                                                                                                                                                                                                                                                                                                                                                                                                                                                                                                                                                                 |  |  |  |
| 0.0%        | 6.9%                                                                                                                                                              | 0.0%                                                                                                                                                                                                                                                                                                           | 0.0%                                                                                                                                                                                                                                                                                                                                                                                                                                                                                                                                                                                                                                                                                                                                                                                                                                                                                                                                                                                                                            | 0.0%                                                                                                                                                                                                                                                                                                                                                                                                                                                                                                                                                                                                                                                                                                                                                                                                                                                                                                                                                                                                                                                                                           | 0.0%                                                                                                                                                                                                                                                                                                                                                                                                                                                                                                                                                                                                                                                                                                                                                                                                                                                                                                                                                                                                                                                                                                                                                                                                                                                                                                                                                                                                                                                                                                                                                                                                                                                                                                                                                                                                                                                                                                                                                                                                                                                                                                                                                                                                                                                                                                                                                                                                                                                                                                                                                                                                                                                                                                                                                                                                                                                                                                                                                                                                                                                                                                                                                                                                                                                                                                                                                                                                                                                                                                                                                                                                                                                                                                                                                                                                                                                                                                                                                                                                                                                                                                                                                                                                                                                                                                                                                                                                                                                                                                                                                                                                                                                                                            | 0.0%                                                                                                                                                                                                                                                                                                                                                                                                                                                                                                                                                                                                                                                                                                                                                                                                                                                                                                                                                                                                                                                                                                                                                                                                                                                                                                                                                                                                                                                                                                                                                                                                                                                                                                                                                                                                                                                                                                                                                                                                                                                                                                                                                                                                                                                                                                                                                                                                                                                                                                                                                                                                                                                                                                                                                                                                                                                                                                                                                                                                                                                                                                                                                                                                                                                                                                                                                                                                                                                                                                                                                            | 0.0%                                                                                                                                                                                                                                                                                                                                                                                                                                                                                                                                                                                                                                                                                                                                                                                                                                                                                                                                                                                                                                                                                                                                                         | 0.2%                                                                                                                                                                                                                                                                                                                                                                                                                                                                                                                                                                                                                                                                                                                                                                                                                                                                                                                                                                                                                                                                                                                                                                                                                                   |  |  |  |
| (N/A)       | (3.72)                                                                                                                                                            | (N/A)                                                                                                                                                                                                                                                                                                          | (N/A)                                                                                                                                                                                                                                                                                                                                                                                                                                                                                                                                                                                                                                                                                                                                                                                                                                                                                                                                                                                                                           | (N/A)                                                                                                                                                                                                                                                                                                                                                                                                                                                                                                                                                                                                                                                                                                                                                                                                                                                                                                                                                                                                                                                                                          | (N/A)                                                                                                                                                                                                                                                                                                                                                                                                                                                                                                                                                                                                                                                                                                                                                                                                                                                                                                                                                                                                                                                                                                                                                                                                                                                                                                                                                                                                                                                                                                                                                                                                                                                                                                                                                                                                                                                                                                                                                                                                                                                                                                                                                                                                                                                                                                                                                                                                                                                                                                                                                                                                                                                                                                                                                                                                                                                                                                                                                                                                                                                                                                                                                                                                                                                                                                                                                                                                                                                                                                                                                                                                                                                                                                                                                                                                                                                                                                                                                                                                                                                                                                                                                                                                                                                                                                                                                                                                                                                                                                                                                                                                                                                                                           | (N/A)                                                                                                                                                                                                                                                                                                                                                                                                                                                                                                                                                                                                                                                                                                                                                                                                                                                                                                                                                                                                                                                                                                                                                                                                                                                                                                                                                                                                                                                                                                                                                                                                                                                                                                                                                                                                                                                                                                                                                                                                                                                                                                                                                                                                                                                                                                                                                                                                                                                                                                                                                                                                                                                                                                                                                                                                                                                                                                                                                                                                                                                                                                                                                                                                                                                                                                                                                                                                                                                                                                                                                           | (N/A)                                                                                                                                                                                                                                                                                                                                                                                                                                                                                                                                                                                                                                                                                                                                                                                                                                                                                                                                                                                                                                                                                                                                                        | (0.17)                                                                                                                                                                                                                                                                                                                                                                                                                                                                                                                                                                                                                                                                                                                                                                                                                                                                                                                                                                                                                                                                                                                                                                                                                                 |  |  |  |
| 0.0%        | 0.0%                                                                                                                                                              | 97.1%                                                                                                                                                                                                                                                                                                          | 0.2%                                                                                                                                                                                                                                                                                                                                                                                                                                                                                                                                                                                                                                                                                                                                                                                                                                                                                                                                                                                                                            | 0.0%                                                                                                                                                                                                                                                                                                                                                                                                                                                                                                                                                                                                                                                                                                                                                                                                                                                                                                                                                                                                                                                                                           | 0.0%                                                                                                                                                                                                                                                                                                                                                                                                                                                                                                                                                                                                                                                                                                                                                                                                                                                                                                                                                                                                                                                                                                                                                                                                                                                                                                                                                                                                                                                                                                                                                                                                                                                                                                                                                                                                                                                                                                                                                                                                                                                                                                                                                                                                                                                                                                                                                                                                                                                                                                                                                                                                                                                                                                                                                                                                                                                                                                                                                                                                                                                                                                                                                                                                                                                                                                                                                                                                                                                                                                                                                                                                                                                                                                                                                                                                                                                                                                                                                                                                                                                                                                                                                                                                                                                                                                                                                                                                                                                                                                                                                                                                                                                                                            | 0.0%                                                                                                                                                                                                                                                                                                                                                                                                                                                                                                                                                                                                                                                                                                                                                                                                                                                                                                                                                                                                                                                                                                                                                                                                                                                                                                                                                                                                                                                                                                                                                                                                                                                                                                                                                                                                                                                                                                                                                                                                                                                                                                                                                                                                                                                                                                                                                                                                                                                                                                                                                                                                                                                                                                                                                                                                                                                                                                                                                                                                                                                                                                                                                                                                                                                                                                                                                                                                                                                                                                                                                            | 90.9%                                                                                                                                                                                                                                                                                                                                                                                                                                                                                                                                                                                                                                                                                                                                                                                                                                                                                                                                                                                                                                                                                                                                                        | 5.8%                                                                                                                                                                                                                                                                                                                                                                                                                                                                                                                                                                                                                                                                                                                                                                                                                                                                                                                                                                                                                                                                                                                                                                                                                                   |  |  |  |
| (N/A)       | (N/A)                                                                                                                                                             | (1.42)                                                                                                                                                                                                                                                                                                         | (0.19)                                                                                                                                                                                                                                                                                                                                                                                                                                                                                                                                                                                                                                                                                                                                                                                                                                                                                                                                                                                                                          | (N/A)                                                                                                                                                                                                                                                                                                                                                                                                                                                                                                                                                                                                                                                                                                                                                                                                                                                                                                                                                                                                                                                                                          | (N/A)                                                                                                                                                                                                                                                                                                                                                                                                                                                                                                                                                                                                                                                                                                                                                                                                                                                                                                                                                                                                                                                                                                                                                                                                                                                                                                                                                                                                                                                                                                                                                                                                                                                                                                                                                                                                                                                                                                                                                                                                                                                                                                                                                                                                                                                                                                                                                                                                                                                                                                                                                                                                                                                                                                                                                                                                                                                                                                                                                                                                                                                                                                                                                                                                                                                                                                                                                                                                                                                                                                                                                                                                                                                                                                                                                                                                                                                                                                                                                                                                                                                                                                                                                                                                                                                                                                                                                                                                                                                                                                                                                                                                                                                                                           | (N/A)                                                                                                                                                                                                                                                                                                                                                                                                                                                                                                                                                                                                                                                                                                                                                                                                                                                                                                                                                                                                                                                                                                                                                                                                                                                                                                                                                                                                                                                                                                                                                                                                                                                                                                                                                                                                                                                                                                                                                                                                                                                                                                                                                                                                                                                                                                                                                                                                                                                                                                                                                                                                                                                                                                                                                                                                                                                                                                                                                                                                                                                                                                                                                                                                                                                                                                                                                                                                                                                                                                                                                           | (90.41)                                                                                                                                                                                                                                                                                                                                                                                                                                                                                                                                                                                                                                                                                                                                                                                                                                                                                                                                                                                                                                                                                                                                                      | (1.80)                                                                                                                                                                                                                                                                                                                                                                                                                                                                                                                                                                                                                                                                                                                                                                                                                                                                                                                                                                                                                                                                                                                                                                                                                                 |  |  |  |
| 0.0%        | 0.0%                                                                                                                                                              | 0.0%                                                                                                                                                                                                                                                                                                           | 97.6%                                                                                                                                                                                                                                                                                                                                                                                                                                                                                                                                                                                                                                                                                                                                                                                                                                                                                                                                                                                                                           | 0.0%                                                                                                                                                                                                                                                                                                                                                                                                                                                                                                                                                                                                                                                                                                                                                                                                                                                                                                                                                                                                                                                                                           | 0.0%                                                                                                                                                                                                                                                                                                                                                                                                                                                                                                                                                                                                                                                                                                                                                                                                                                                                                                                                                                                                                                                                                                                                                                                                                                                                                                                                                                                                                                                                                                                                                                                                                                                                                                                                                                                                                                                                                                                                                                                                                                                                                                                                                                                                                                                                                                                                                                                                                                                                                                                                                                                                                                                                                                                                                                                                                                                                                                                                                                                                                                                                                                                                                                                                                                                                                                                                                                                                                                                                                                                                                                                                                                                                                                                                                                                                                                                                                                                                                                                                                                                                                                                                                                                                                                                                                                                                                                                                                                                                                                                                                                                                                                                                                            | 0.0%                                                                                                                                                                                                                                                                                                                                                                                                                                                                                                                                                                                                                                                                                                                                                                                                                                                                                                                                                                                                                                                                                                                                                                                                                                                                                                                                                                                                                                                                                                                                                                                                                                                                                                                                                                                                                                                                                                                                                                                                                                                                                                                                                                                                                                                                                                                                                                                                                                                                                                                                                                                                                                                                                                                                                                                                                                                                                                                                                                                                                                                                                                                                                                                                                                                                                                                                                                                                                                                                                                                                                            | 9.1%                                                                                                                                                                                                                                                                                                                                                                                                                                                                                                                                                                                                                                                                                                                                                                                                                                                                                                                                                                                                                                                                                                                                                         | 0.2%                                                                                                                                                                                                                                                                                                                                                                                                                                                                                                                                                                                                                                                                                                                                                                                                                                                                                                                                                                                                                                                                                                                                                                                                                                   |  |  |  |
| (N/A)       | (N/A)                                                                                                                                                             | (N/A)                                                                                                                                                                                                                                                                                                          | (2.16)                                                                                                                                                                                                                                                                                                                                                                                                                                                                                                                                                                                                                                                                                                                                                                                                                                                                                                                                                                                                                          | (N/A)                                                                                                                                                                                                                                                                                                                                                                                                                                                                                                                                                                                                                                                                                                                                                                                                                                                                                                                                                                                                                                                                                          | (N/A)                                                                                                                                                                                                                                                                                                                                                                                                                                                                                                                                                                                                                                                                                                                                                                                                                                                                                                                                                                                                                                                                                                                                                                                                                                                                                                                                                                                                                                                                                                                                                                                                                                                                                                                                                                                                                                                                                                                                                                                                                                                                                                                                                                                                                                                                                                                                                                                                                                                                                                                                                                                                                                                                                                                                                                                                                                                                                                                                                                                                                                                                                                                                                                                                                                                                                                                                                                                                                                                                                                                                                                                                                                                                                                                                                                                                                                                                                                                                                                                                                                                                                                                                                                                                                                                                                                                                                                                                                                                                                                                                                                                                                                                                                           | (N/A)                                                                                                                                                                                                                                                                                                                                                                                                                                                                                                                                                                                                                                                                                                                                                                                                                                                                                                                                                                                                                                                                                                                                                                                                                                                                                                                                                                                                                                                                                                                                                                                                                                                                                                                                                                                                                                                                                                                                                                                                                                                                                                                                                                                                                                                                                                                                                                                                                                                                                                                                                                                                                                                                                                                                                                                                                                                                                                                                                                                                                                                                                                                                                                                                                                                                                                                                                                                                                                                                                                                                                           | (90.41)                                                                                                                                                                                                                                                                                                                                                                                                                                                                                                                                                                                                                                                                                                                                                                                                                                                                                                                                                                                                                                                                                                                                                      | (0.20)                                                                                                                                                                                                                                                                                                                                                                                                                                                                                                                                                                                                                                                                                                                                                                                                                                                                                                                                                                                                                                                                                                                                                                                                                                 |  |  |  |
| 0.1%        | 0.0%                                                                                                                                                              | 0.0%                                                                                                                                                                                                                                                                                                           | 0.0%                                                                                                                                                                                                                                                                                                                                                                                                                                                                                                                                                                                                                                                                                                                                                                                                                                                                                                                                                                                                                            | 96.8%                                                                                                                                                                                                                                                                                                                                                                                                                                                                                                                                                                                                                                                                                                                                                                                                                                                                                                                                                                                                                                                                                          | 0.0%                                                                                                                                                                                                                                                                                                                                                                                                                                                                                                                                                                                                                                                                                                                                                                                                                                                                                                                                                                                                                                                                                                                                                                                                                                                                                                                                                                                                                                                                                                                                                                                                                                                                                                                                                                                                                                                                                                                                                                                                                                                                                                                                                                                                                                                                                                                                                                                                                                                                                                                                                                                                                                                                                                                                                                                                                                                                                                                                                                                                                                                                                                                                                                                                                                                                                                                                                                                                                                                                                                                                                                                                                                                                                                                                                                                                                                                                                                                                                                                                                                                                                                                                                                                                                                                                                                                                                                                                                                                                                                                                                                                                                                                                                            | 0.0%                                                                                                                                                                                                                                                                                                                                                                                                                                                                                                                                                                                                                                                                                                                                                                                                                                                                                                                                                                                                                                                                                                                                                                                                                                                                                                                                                                                                                                                                                                                                                                                                                                                                                                                                                                                                                                                                                                                                                                                                                                                                                                                                                                                                                                                                                                                                                                                                                                                                                                                                                                                                                                                                                                                                                                                                                                                                                                                                                                                                                                                                                                                                                                                                                                                                                                                                                                                                                                                                                                                                                            | 0.0%                                                                                                                                                                                                                                                                                                                                                                                                                                                                                                                                                                                                                                                                                                                                                                                                                                                                                                                                                                                                                                                                                                                                                         | 3.8%                                                                                                                                                                                                                                                                                                                                                                                                                                                                                                                                                                                                                                                                                                                                                                                                                                                                                                                                                                                                                                                                                                                                                                                                                                   |  |  |  |
| (0.09)      | (N/A)                                                                                                                                                             | (N/A)                                                                                                                                                                                                                                                                                                          | (N/A)                                                                                                                                                                                                                                                                                                                                                                                                                                                                                                                                                                                                                                                                                                                                                                                                                                                                                                                                                                                                                           | (3.62)                                                                                                                                                                                                                                                                                                                                                                                                                                                                                                                                                                                                                                                                                                                                                                                                                                                                                                                                                                                                                                                                                         | (N/A)                                                                                                                                                                                                                                                                                                                                                                                                                                                                                                                                                                                                                                                                                                                                                                                                                                                                                                                                                                                                                                                                                                                                                                                                                                                                                                                                                                                                                                                                                                                                                                                                                                                                                                                                                                                                                                                                                                                                                                                                                                                                                                                                                                                                                                                                                                                                                                                                                                                                                                                                                                                                                                                                                                                                                                                                                                                                                                                                                                                                                                                                                                                                                                                                                                                                                                                                                                                                                                                                                                                                                                                                                                                                                                                                                                                                                                                                                                                                                                                                                                                                                                                                                                                                                                                                                                                                                                                                                                                                                                                                                                                                                                                                                           | (N/A)                                                                                                                                                                                                                                                                                                                                                                                                                                                                                                                                                                                                                                                                                                                                                                                                                                                                                                                                                                                                                                                                                                                                                                                                                                                                                                                                                                                                                                                                                                                                                                                                                                                                                                                                                                                                                                                                                                                                                                                                                                                                                                                                                                                                                                                                                                                                                                                                                                                                                                                                                                                                                                                                                                                                                                                                                                                                                                                                                                                                                                                                                                                                                                                                                                                                                                                                                                                                                                                                                                                                                           | (N/A)                                                                                                                                                                                                                                                                                                                                                                                                                                                                                                                                                                                                                                                                                                                                                                                                                                                                                                                                                                                                                                                                                                                                                        | (1.63)                                                                                                                                                                                                                                                                                                                                                                                                                                                                                                                                                                                                                                                                                                                                                                                                                                                                                                                                                                                                                                                                                                                                                                                                                                 |  |  |  |
| 0.0%        | 0.0%                                                                                                                                                              | 0.0%                                                                                                                                                                                                                                                                                                           | 0.0%                                                                                                                                                                                                                                                                                                                                                                                                                                                                                                                                                                                                                                                                                                                                                                                                                                                                                                                                                                                                                            | 0.0%                                                                                                                                                                                                                                                                                                                                                                                                                                                                                                                                                                                                                                                                                                                                                                                                                                                                                                                                                                                                                                                                                           | 60.2%                                                                                                                                                                                                                                                                                                                                                                                                                                                                                                                                                                                                                                                                                                                                                                                                                                                                                                                                                                                                                                                                                                                                                                                                                                                                                                                                                                                                                                                                                                                                                                                                                                                                                                                                                                                                                                                                                                                                                                                                                                                                                                                                                                                                                                                                                                                                                                                                                                                                                                                                                                                                                                                                                                                                                                                                                                                                                                                                                                                                                                                                                                                                                                                                                                                                                                                                                                                                                                                                                                                                                                                                                                                                                                                                                                                                                                                                                                                                                                                                                                                                                                                                                                                                                                                                                                                                                                                                                                                                                                                                                                                                                                                                                           | 0.0%                                                                                                                                                                                                                                                                                                                                                                                                                                                                                                                                                                                                                                                                                                                                                                                                                                                                                                                                                                                                                                                                                                                                                                                                                                                                                                                                                                                                                                                                                                                                                                                                                                                                                                                                                                                                                                                                                                                                                                                                                                                                                                                                                                                                                                                                                                                                                                                                                                                                                                                                                                                                                                                                                                                                                                                                                                                                                                                                                                                                                                                                                                                                                                                                                                                                                                                                                                                                                                                                                                                                                            | 0.0%                                                                                                                                                                                                                                                                                                                                                                                                                                                                                                                                                                                                                                                                                                                                                                                                                                                                                                                                                                                                                                                                                                                                                         | 0.0%                                                                                                                                                                                                                                                                                                                                                                                                                                                                                                                                                                                                                                                                                                                                                                                                                                                                                                                                                                                                                                                                                                                                                                                                                                   |  |  |  |
| (N/A)       | (N/A)                                                                                                                                                             | (N/A)                                                                                                                                                                                                                                                                                                          | (N/A)                                                                                                                                                                                                                                                                                                                                                                                                                                                                                                                                                                                                                                                                                                                                                                                                                                                                                                                                                                                                                           | (N/A)                                                                                                                                                                                                                                                                                                                                                                                                                                                                                                                                                                                                                                                                                                                                                                                                                                                                                                                                                                                                                                                                                          | (69.46)                                                                                                                                                                                                                                                                                                                                                                                                                                                                                                                                                                                                                                                                                                                                                                                                                                                                                                                                                                                                                                                                                                                                                                                                                                                                                                                                                                                                                                                                                                                                                                                                                                                                                                                                                                                                                                                                                                                                                                                                                                                                                                                                                                                                                                                                                                                                                                                                                                                                                                                                                                                                                                                                                                                                                                                                                                                                                                                                                                                                                                                                                                                                                                                                                                                                                                                                                                                                                                                                                                                                                                                                                                                                                                                                                                                                                                                                                                                                                                                                                                                                                                                                                                                                                                                                                                                                                                                                                                                                                                                                                                                                                                                                                         | (N/A)                                                                                                                                                                                                                                                                                                                                                                                                                                                                                                                                                                                                                                                                                                                                                                                                                                                                                                                                                                                                                                                                                                                                                                                                                                                                                                                                                                                                                                                                                                                                                                                                                                                                                                                                                                                                                                                                                                                                                                                                                                                                                                                                                                                                                                                                                                                                                                                                                                                                                                                                                                                                                                                                                                                                                                                                                                                                                                                                                                                                                                                                                                                                                                                                                                                                                                                                                                                                                                                                                                                                                           | (N/A)                                                                                                                                                                                                                                                                                                                                                                                                                                                                                                                                                                                                                                                                                                                                                                                                                                                                                                                                                                                                                                                                                                                                                        | (N/A)                                                                                                                                                                                                                                                                                                                                                                                                                                                                                                                                                                                                                                                                                                                                                                                                                                                                                                                                                                                                                                                                                                                                                                                                                                  |  |  |  |
| 0.0%        | 0.0%                                                                                                                                                              | 0.0%                                                                                                                                                                                                                                                                                                           | 0.0%                                                                                                                                                                                                                                                                                                                                                                                                                                                                                                                                                                                                                                                                                                                                                                                                                                                                                                                                                                                                                            | 0.0%                                                                                                                                                                                                                                                                                                                                                                                                                                                                                                                                                                                                                                                                                                                                                                                                                                                                                                                                                                                                                                                                                           | 0.0%                                                                                                                                                                                                                                                                                                                                                                                                                                                                                                                                                                                                                                                                                                                                                                                                                                                                                                                                                                                                                                                                                                                                                                                                                                                                                                                                                                                                                                                                                                                                                                                                                                                                                                                                                                                                                                                                                                                                                                                                                                                                                                                                                                                                                                                                                                                                                                                                                                                                                                                                                                                                                                                                                                                                                                                                                                                                                                                                                                                                                                                                                                                                                                                                                                                                                                                                                                                                                                                                                                                                                                                                                                                                                                                                                                                                                                                                                                                                                                                                                                                                                                                                                                                                                                                                                                                                                                                                                                                                                                                                                                                                                                                                                            | 0.0%                                                                                                                                                                                                                                                                                                                                                                                                                                                                                                                                                                                                                                                                                                                                                                                                                                                                                                                                                                                                                                                                                                                                                                                                                                                                                                                                                                                                                                                                                                                                                                                                                                                                                                                                                                                                                                                                                                                                                                                                                                                                                                                                                                                                                                                                                                                                                                                                                                                                                                                                                                                                                                                                                                                                                                                                                                                                                                                                                                                                                                                                                                                                                                                                                                                                                                                                                                                                                                                                                                                                                            | 0.0%                                                                                                                                                                                                                                                                                                                                                                                                                                                                                                                                                                                                                                                                                                                                                                                                                                                                                                                                                                                                                                                                                                                                                         | 0.7%                                                                                                                                                                                                                                                                                                                                                                                                                                                                                                                                                                                                                                                                                                                                                                                                                                                                                                                                                                                                                                                                                                                                                                                                                                   |  |  |  |
| (N/A)       | (N/A)                                                                                                                                                             | (N/A)                                                                                                                                                                                                                                                                                                          | (N/A)                                                                                                                                                                                                                                                                                                                                                                                                                                                                                                                                                                                                                                                                                                                                                                                                                                                                                                                                                                                                                           | (N/A)                                                                                                                                                                                                                                                                                                                                                                                                                                                                                                                                                                                                                                                                                                                                                                                                                                                                                                                                                                                                                                                                                          | (N/A)                                                                                                                                                                                                                                                                                                                                                                                                                                                                                                                                                                                                                                                                                                                                                                                                                                                                                                                                                                                                                                                                                                                                                                                                                                                                                                                                                                                                                                                                                                                                                                                                                                                                                                                                                                                                                                                                                                                                                                                                                                                                                                                                                                                                                                                                                                                                                                                                                                                                                                                                                                                                                                                                                                                                                                                                                                                                                                                                                                                                                                                                                                                                                                                                                                                                                                                                                                                                                                                                                                                                                                                                                                                                                                                                                                                                                                                                                                                                                                                                                                                                                                                                                                                                                                                                                                                                                                                                                                                                                                                                                                                                                                                                                           | (N/A)                                                                                                                                                                                                                                                                                                                                                                                                                                                                                                                                                                                                                                                                                                                                                                                                                                                                                                                                                                                                                                                                                                                                                                                                                                                                                                                                                                                                                                                                                                                                                                                                                                                                                                                                                                                                                                                                                                                                                                                                                                                                                                                                                                                                                                                                                                                                                                                                                                                                                                                                                                                                                                                                                                                                                                                                                                                                                                                                                                                                                                                                                                                                                                                                                                                                                                                                                                                                                                                                                                                                                           | (N/A)                                                                                                                                                                                                                                                                                                                                                                                                                                                                                                                                                                                                                                                                                                                                                                                                                                                                                                                                                                                                                                                                                                                                                        | (0.71)                                                                                                                                                                                                                                                                                                                                                                                                                                                                                                                                                                                                                                                                                                                                                                                                                                                                                                                                                                                                                                                                                                                                                                                                                                 |  |  |  |
| 0.0%        | 0.9%                                                                                                                                                              | 0.0%                                                                                                                                                                                                                                                                                                           | 0.0%                                                                                                                                                                                                                                                                                                                                                                                                                                                                                                                                                                                                                                                                                                                                                                                                                                                                                                                                                                                                                            | 0.0%                                                                                                                                                                                                                                                                                                                                                                                                                                                                                                                                                                                                                                                                                                                                                                                                                                                                                                                                                                                                                                                                                           | 0.0%                                                                                                                                                                                                                                                                                                                                                                                                                                                                                                                                                                                                                                                                                                                                                                                                                                                                                                                                                                                                                                                                                                                                                                                                                                                                                                                                                                                                                                                                                                                                                                                                                                                                                                                                                                                                                                                                                                                                                                                                                                                                                                                                                                                                                                                                                                                                                                                                                                                                                                                                                                                                                                                                                                                                                                                                                                                                                                                                                                                                                                                                                                                                                                                                                                                                                                                                                                                                                                                                                                                                                                                                                                                                                                                                                                                                                                                                                                                                                                                                                                                                                                                                                                                                                                                                                                                                                                                                                                                                                                                                                                                                                                                                                            | 0.0%                                                                                                                                                                                                                                                                                                                                                                                                                                                                                                                                                                                                                                                                                                                                                                                                                                                                                                                                                                                                                                                                                                                                                                                                                                                                                                                                                                                                                                                                                                                                                                                                                                                                                                                                                                                                                                                                                                                                                                                                                                                                                                                                                                                                                                                                                                                                                                                                                                                                                                                                                                                                                                                                                                                                                                                                                                                                                                                                                                                                                                                                                                                                                                                                                                                                                                                                                                                                                                                                                                                                                            | 0.0%                                                                                                                                                                                                                                                                                                                                                                                                                                                                                                                                                                                                                                                                                                                                                                                                                                                                                                                                                                                                                                                                                                                                                         | 0.0%                                                                                                                                                                                                                                                                                                                                                                                                                                                                                                                                                                                                                                                                                                                                                                                                                                                                                                                                                                                                                                                                                                                                                                                                                                   |  |  |  |
| (N/A)       | (0.92)                                                                                                                                                            | (N/A)                                                                                                                                                                                                                                                                                                          | (N/A)                                                                                                                                                                                                                                                                                                                                                                                                                                                                                                                                                                                                                                                                                                                                                                                                                                                                                                                                                                                                                           | (N/A)                                                                                                                                                                                                                                                                                                                                                                                                                                                                                                                                                                                                                                                                                                                                                                                                                                                                                                                                                                                                                                                                                          | (N/A)                                                                                                                                                                                                                                                                                                                                                                                                                                                                                                                                                                                                                                                                                                                                                                                                                                                                                                                                                                                                                                                                                                                                                                                                                                                                                                                                                                                                                                                                                                                                                                                                                                                                                                                                                                                                                                                                                                                                                                                                                                                                                                                                                                                                                                                                                                                                                                                                                                                                                                                                                                                                                                                                                                                                                                                                                                                                                                                                                                                                                                                                                                                                                                                                                                                                                                                                                                                                                                                                                                                                                                                                                                                                                                                                                                                                                                                                                                                                                                                                                                                                                                                                                                                                                                                                                                                                                                                                                                                                                                                                                                                                                                                                                           | (N/A)                                                                                                                                                                                                                                                                                                                                                                                                                                                                                                                                                                                                                                                                                                                                                                                                                                                                                                                                                                                                                                                                                                                                                                                                                                                                                                                                                                                                                                                                                                                                                                                                                                                                                                                                                                                                                                                                                                                                                                                                                                                                                                                                                                                                                                                                                                                                                                                                                                                                                                                                                                                                                                                                                                                                                                                                                                                                                                                                                                                                                                                                                                                                                                                                                                                                                                                                                                                                                                                                                                                                                           | (N/A)                                                                                                                                                                                                                                                                                                                                                                                                                                                                                                                                                                                                                                                                                                                                                                                                                                                                                                                                                                                                                                                                                                                                                        | (N/A)                                                                                                                                                                                                                                                                                                                                                                                                                                                                                                                                                                                                                                                                                                                                                                                                                                                                                                                                                                                                                                                                                                                                                                                                                                  |  |  |  |
| 4.7%        | 92.2%                                                                                                                                                             | 2.6%                                                                                                                                                                                                                                                                                                           | 2.2%                                                                                                                                                                                                                                                                                                                                                                                                                                                                                                                                                                                                                                                                                                                                                                                                                                                                                                                                                                                                                            | 0.0%                                                                                                                                                                                                                                                                                                                                                                                                                                                                                                                                                                                                                                                                                                                                                                                                                                                                                                                                                                                                                                                                                           | 2.4%                                                                                                                                                                                                                                                                                                                                                                                                                                                                                                                                                                                                                                                                                                                                                                                                                                                                                                                                                                                                                                                                                                                                                                                                                                                                                                                                                                                                                                                                                                                                                                                                                                                                                                                                                                                                                                                                                                                                                                                                                                                                                                                                                                                                                                                                                                                                                                                                                                                                                                                                                                                                                                                                                                                                                                                                                                                                                                                                                                                                                                                                                                                                                                                                                                                                                                                                                                                                                                                                                                                                                                                                                                                                                                                                                                                                                                                                                                                                                                                                                                                                                                                                                                                                                                                                                                                                                                                                                                                                                                                                                                                                                                                                                            | 0.0%                                                                                                                                                                                                                                                                                                                                                                                                                                                                                                                                                                                                                                                                                                                                                                                                                                                                                                                                                                                                                                                                                                                                                                                                                                                                                                                                                                                                                                                                                                                                                                                                                                                                                                                                                                                                                                                                                                                                                                                                                                                                                                                                                                                                                                                                                                                                                                                                                                                                                                                                                                                                                                                                                                                                                                                                                                                                                                                                                                                                                                                                                                                                                                                                                                                                                                                                                                                                                                                                                                                                                            | 0.0%                                                                                                                                                                                                                                                                                                                                                                                                                                                                                                                                                                                                                                                                                                                                                                                                                                                                                                                                                                                                                                                                                                                                                         | 76.7%                                                                                                                                                                                                                                                                                                                                                                                                                                                                                                                                                                                                                                                                                                                                                                                                                                                                                                                                                                                                                                                                                                                                                                                                                                  |  |  |  |
| (0.82)      | (3.86)                                                                                                                                                            | (1.41)                                                                                                                                                                                                                                                                                                         | (2.17)                                                                                                                                                                                                                                                                                                                                                                                                                                                                                                                                                                                                                                                                                                                                                                                                                                                                                                                                                                                                                          | (N/A)                                                                                                                                                                                                                                                                                                                                                                                                                                                                                                                                                                                                                                                                                                                                                                                                                                                                                                                                                                                                                                                                                          | (4.48)                                                                                                                                                                                                                                                                                                                                                                                                                                                                                                                                                                                                                                                                                                                                                                                                                                                                                                                                                                                                                                                                                                                                                                                                                                                                                                                                                                                                                                                                                                                                                                                                                                                                                                                                                                                                                                                                                                                                                                                                                                                                                                                                                                                                                                                                                                                                                                                                                                                                                                                                                                                                                                                                                                                                                                                                                                                                                                                                                                                                                                                                                                                                                                                                                                                                                                                                                                                                                                                                                                                                                                                                                                                                                                                                                                                                                                                                                                                                                                                                                                                                                                                                                                                                                                                                                                                                                                                                                                                                                                                                                                                                                                                                                          | (N/A)                                                                                                                                                                                                                                                                                                                                                                                                                                                                                                                                                                                                                                                                                                                                                                                                                                                                                                                                                                                                                                                                                                                                                                                                                                                                                                                                                                                                                                                                                                                                                                                                                                                                                                                                                                                                                                                                                                                                                                                                                                                                                                                                                                                                                                                                                                                                                                                                                                                                                                                                                                                                                                                                                                                                                                                                                                                                                                                                                                                                                                                                                                                                                                                                                                                                                                                                                                                                                                                                                                                                                           | (N/A)                                                                                                                                                                                                                                                                                                                                                                                                                                                                                                                                                                                                                                                                                                                                                                                                                                                                                                                                                                                                                                                                                                                                                        | (3.68)                                                                                                                                                                                                                                                                                                                                                                                                                                                                                                                                                                                                                                                                                                                                                                                                                                                                                                                                                                                                                                                                                                                                                                                                                                 |  |  |  |
| 0.2%        | 0.0%                                                                                                                                                              | 0.0%                                                                                                                                                                                                                                                                                                           | 0.0%                                                                                                                                                                                                                                                                                                                                                                                                                                                                                                                                                                                                                                                                                                                                                                                                                                                                                                                                                                                                                            | 0.0%                                                                                                                                                                                                                                                                                                                                                                                                                                                                                                                                                                                                                                                                                                                                                                                                                                                                                                                                                                                                                                                                                           | 0.0%                                                                                                                                                                                                                                                                                                                                                                                                                                                                                                                                                                                                                                                                                                                                                                                                                                                                                                                                                                                                                                                                                                                                                                                                                                                                                                                                                                                                                                                                                                                                                                                                                                                                                                                                                                                                                                                                                                                                                                                                                                                                                                                                                                                                                                                                                                                                                                                                                                                                                                                                                                                                                                                                                                                                                                                                                                                                                                                                                                                                                                                                                                                                                                                                                                                                                                                                                                                                                                                                                                                                                                                                                                                                                                                                                                                                                                                                                                                                                                                                                                                                                                                                                                                                                                                                                                                                                                                                                                                                                                                                                                                                                                                                                            | 0.0%                                                                                                                                                                                                                                                                                                                                                                                                                                                                                                                                                                                                                                                                                                                                                                                                                                                                                                                                                                                                                                                                                                                                                                                                                                                                                                                                                                                                                                                                                                                                                                                                                                                                                                                                                                                                                                                                                                                                                                                                                                                                                                                                                                                                                                                                                                                                                                                                                                                                                                                                                                                                                                                                                                                                                                                                                                                                                                                                                                                                                                                                                                                                                                                                                                                                                                                                                                                                                                                                                                                                                            | 0.0%                                                                                                                                                                                                                                                                                                                                                                                                                                                                                                                                                                                                                                                                                                                                                                                                                                                                                                                                                                                                                                                                                                                                                         | 0.2%                                                                                                                                                                                                                                                                                                                                                                                                                                                                                                                                                                                                                                                                                                                                                                                                                                                                                                                                                                                                                                                                                                                                                                                                                                   |  |  |  |
| (0.17)      | (N/A)                                                                                                                                                             | (N/A)                                                                                                                                                                                                                                                                                                          | (N/A)                                                                                                                                                                                                                                                                                                                                                                                                                                                                                                                                                                                                                                                                                                                                                                                                                                                                                                                                                                                                                           | (N/A)                                                                                                                                                                                                                                                                                                                                                                                                                                                                                                                                                                                                                                                                                                                                                                                                                                                                                                                                                                                                                                                                                          | (N/A)                                                                                                                                                                                                                                                                                                                                                                                                                                                                                                                                                                                                                                                                                                                                                                                                                                                                                                                                                                                                                                                                                                                                                                                                                                                                                                                                                                                                                                                                                                                                                                                                                                                                                                                                                                                                                                                                                                                                                                                                                                                                                                                                                                                                                                                                                                                                                                                                                                                                                                                                                                                                                                                                                                                                                                                                                                                                                                                                                                                                                                                                                                                                                                                                                                                                                                                                                                                                                                                                                                                                                                                                                                                                                                                                                                                                                                                                                                                                                                                                                                                                                                                                                                                                                                                                                                                                                                                                                                                                                                                                                                                                                                                                                           | (N/A)                                                                                                                                                                                                                                                                                                                                                                                                                                                                                                                                                                                                                                                                                                                                                                                                                                                                                                                                                                                                                                                                                                                                                                                                                                                                                                                                                                                                                                                                                                                                                                                                                                                                                                                                                                                                                                                                                                                                                                                                                                                                                                                                                                                                                                                                                                                                                                                                                                                                                                                                                                                                                                                                                                                                                                                                                                                                                                                                                                                                                                                                                                                                                                                                                                                                                                                                                                                                                                                                                                                                                           | (N/A)                                                                                                                                                                                                                                                                                                                                                                                                                                                                                                                                                                                                                                                                                                                                                                                                                                                                                                                                                                                                                                                                                                                                                        | (0.17)                                                                                                                                                                                                                                                                                                                                                                                                                                                                                                                                                                                                                                                                                                                                                                                                                                                                                                                                                                                                                                                                                                                                                                                                                                 |  |  |  |
| 0.0%        | 0.0%                                                                                                                                                              | 0.3%                                                                                                                                                                                                                                                                                                           | 0.0%                                                                                                                                                                                                                                                                                                                                                                                                                                                                                                                                                                                                                                                                                                                                                                                                                                                                                                                                                                                                                            | 0.0%                                                                                                                                                                                                                                                                                                                                                                                                                                                                                                                                                                                                                                                                                                                                                                                                                                                                                                                                                                                                                                                                                           | 37.4%                                                                                                                                                                                                                                                                                                                                                                                                                                                                                                                                                                                                                                                                                                                                                                                                                                                                                                                                                                                                                                                                                                                                                                                                                                                                                                                                                                                                                                                                                                                                                                                                                                                                                                                                                                                                                                                                                                                                                                                                                                                                                                                                                                                                                                                                                                                                                                                                                                                                                                                                                                                                                                                                                                                                                                                                                                                                                                                                                                                                                                                                                                                                                                                                                                                                                                                                                                                                                                                                                                                                                                                                                                                                                                                                                                                                                                                                                                                                                                                                                                                                                                                                                                                                                                                                                                                                                                                                                                                                                                                                                                                                                                                                                           | 0.0%                                                                                                                                                                                                                                                                                                                                                                                                                                                                                                                                                                                                                                                                                                                                                                                                                                                                                                                                                                                                                                                                                                                                                                                                                                                                                                                                                                                                                                                                                                                                                                                                                                                                                                                                                                                                                                                                                                                                                                                                                                                                                                                                                                                                                                                                                                                                                                                                                                                                                                                                                                                                                                                                                                                                                                                                                                                                                                                                                                                                                                                                                                                                                                                                                                                                                                                                                                                                                                                                                                                                                            | 0.0%                                                                                                                                                                                                                                                                                                                                                                                                                                                                                                                                                                                                                                                                                                                                                                                                                                                                                                                                                                                                                                                                                                                                                         | 0.0%                                                                                                                                                                                                                                                                                                                                                                                                                                                                                                                                                                                                                                                                                                                                                                                                                                                                                                                                                                                                                                                                                                                                                                                                                                   |  |  |  |
| (0.01)      | (N/A)                                                                                                                                                             | (0.33)                                                                                                                                                                                                                                                                                                         | (N/A)                                                                                                                                                                                                                                                                                                                                                                                                                                                                                                                                                                                                                                                                                                                                                                                                                                                                                                                                                                                                                           | (N/A)                                                                                                                                                                                                                                                                                                                                                                                                                                                                                                                                                                                                                                                                                                                                                                                                                                                                                                                                                                                                                                                                                          | (67.19)                                                                                                                                                                                                                                                                                                                                                                                                                                                                                                                                                                                                                                                                                                                                                                                                                                                                                                                                                                                                                                                                                                                                                                                                                                                                                                                                                                                                                                                                                                                                                                                                                                                                                                                                                                                                                                                                                                                                                                                                                                                                                                                                                                                                                                                                                                                                                                                                                                                                                                                                                                                                                                                                                                                                                                                                                                                                                                                                                                                                                                                                                                                                                                                                                                                                                                                                                                                                                                                                                                                                                                                                                                                                                                                                                                                                                                                                                                                                                                                                                                                                                                                                                                                                                                                                                                                                                                                                                                                                                                                                                                                                                                                                                         | (N/A)                                                                                                                                                                                                                                                                                                                                                                                                                                                                                                                                                                                                                                                                                                                                                                                                                                                                                                                                                                                                                                                                                                                                                                                                                                                                                                                                                                                                                                                                                                                                                                                                                                                                                                                                                                                                                                                                                                                                                                                                                                                                                                                                                                                                                                                                                                                                                                                                                                                                                                                                                                                                                                                                                                                                                                                                                                                                                                                                                                                                                                                                                                                                                                                                                                                                                                                                                                                                                                                                                                                                                           | (N/A)                                                                                                                                                                                                                                                                                                                                                                                                                                                                                                                                                                                                                                                                                                                                                                                                                                                                                                                                                                                                                                                                                                                                                        | (N/A)                                                                                                                                                                                                                                                                                                                                                                                                                                                                                                                                                                                                                                                                                                                                                                                                                                                                                                                                                                                                                                                                                                                                                                                                                                  |  |  |  |
|             | 95.1%<br>(0.82)<br>0.0%<br>(N/A)<br>0.0%<br>(N/A)<br>0.1%<br>(0.09)<br>0.0%<br>(N/A)<br>0.0%<br>(N/A)<br>0.0%<br>(N/A)<br>0.0%<br>(N/A)<br>0.2%<br>(0.17)<br>0.0% | 95.1% 0.0% (0.82) (0.04) 0.0% 6.9% (N/A) (3.72) 0.0% (N/A) (N/A) 0.0% (N/A) (N/A) 0.1% 0.0% (N/A) 0.1% 0.0% (N/A) 0.0% (N/A) 0.0% (N/A) (0.92) 4.7% 92.2% (0.82) (3.86) 0.2% 0.0% (0.17) (N/A) 0.0% 0.0% | 95.1%         0.0%         0.0%           (0.82)         (0.04)         (N/A)           0.0%         6.9%         0.0%           (N/A)         (3.72)         (N/A)           0.0%         0.0%         97.1%           (N/A)         (N/A)         (1.42)           0.0%         0.0%         0.0%           (N/A)         (N/A)         (N/A)           0.1%         0.0%         0.0%           (0.09)         (N/A)         (N/A)           0.0%         0.0%         0.0%           (N/A)         (N/A)         (N/A)           0.0%         0.0%         0.0%           (N/A)         (N/A)         (N/A)           0.0%         0.0%         0.0%           (N/A)         (N/A)         (N/A)           0.0%         0.0%         0.0%           0.0%         0.0%         0.0%           0.2%         0.0%         0.0%           0.1%         0.0%         0.0%           0.0%         0.0%         0.0%           0.0%         0.0%         0.0%           0.0%         0.0%         0.0%           0.0%         0.0% | White         Hispanic         Black         Asian           95.1%         0.0%         0.0%         0.0%           (0.82)         (0.04)         (N/A)         (N/A)           0.0%         6.9%         0.0%         0.0%           (N/A)         (3.72)         (N/A)         (N/A)           0.0%         0.0%         97.1%         0.2%           (N/A)         (N/A)         (1.42)         (0.19)           0.0%         0.0%         0.0%         97.6%           (N/A)         (N/A)         (N/A)         (2.16)           0.1%         0.0%         0.0%         0.0%           (0.09)         (N/A)         (N/A)         (N/A)           (0.09)         (N/A)         (N/A)         (N/A)           (0.0%         0.0%         0.0%         0.0%           (N/A)         (N/A)         (N/A)         (N/A)           (N/A)         (N/A) | White         Hispanic         Black         Asian         AIAN           95.1%         0.0%         0.0%         0.0%         3.2%           (0.82)         (0.04)         (N/A)         (N/A)         (3.62)           0.0%         6.9%         0.0%         0.0%         0.0%           (N/A)         (3.72)         (N/A)         (N/A)         (N/A)           0.0%         0.0%         97.1%         0.2%         0.0%           (N/A)         (N/A)         (1.42)         (0.19)         (N/A)           0.0%         0.0%         0.0%         97.6%         0.0%           (N/A)         (N/A)         (N/A)         (2.16)         (N/A)           0.1%         0.0%         0.0%         96.8%         0.0%           (0.09)         (N/A)         (N/A)         (N/A)         (3.62)           0.0%         0.0%         0.0%         96.8%         0.0%           (0.09)         (N/A)         (N/A)         (N/A)         (3.62)           0.0%         0.0%         0.0%         0.0%         0.0%           (N/A)         (N/A)         (N/A)         (N/A)         (N/A)           0.0%         0.0% <th>White         Hispanic         Black         Asian         AIAN         MENA           95.1%         0.0%         0.0%         0.0%         3.2%         0.0%           (0.82)         (0.04)         (N/A)         (N/A)         (3.62)         (N/A)           0.0%         6.9%         0.0%         0.0%         0.0%         0.0%           (N/A)         (3.72)         (N/A)         (N/A)         (N/A)         (N/A)           0.0%         0.0%         97.1%         0.2%         0.0%         0.0%           (N/A)         (N/A)         (1.42)         (0.19)         (N/A)         (N/A)           0.0%         0.0%         0.0%         0.0%         0.0%         0.0%           (N/A)         (N/A)         (N/A)         (N/A)         (N/A)         (N/A)           0.1%         0.0%         0.0%         97.6%         0.0%         0.0%           (N/A)         (N/A)         (N/A)         (N/A)         (N/A)         (N/A)           0.1%         0.0%         0.0%         96.8%         0.0%           (0.09)         (N/A)         (N/A)         (N/A)         (N/A)           0.0%         0.0%         0.0%<th>White         Hispanic         Black         Asian         AIAN         MENA         NHPI           95.1%         0.0%         0.0%         0.0%         3.2%         0.0%         0.0%           (0.82)         (0.04)         (N/A)         (N/A)         (3.62)         (N/A)         (N/A)           0.0%         6.9%         0.0%         0.0%         0.0%         0.0%         0.0%           (N/A)         (3.72)         (N/A)         (N/A)         (N/A)         (N/A)         (N/A)           0.0%         0.0%         97.1%         0.2%         0.0%         0.0%         0.0%           (N/A)         (N/A)         (1.42)         (0.19)         (N/A)         (N/A)         (N/A)           0.0%         0.0%         0.0%         0.0%         0.0%         0.0%         0.0%           (N/A)         (N/A)         (N/A)         (N/A)         (N/A)         (N/A)         (N/A)           0.0%         0.0%         0.0%         0.0%         0.0%         0.0%         0.0%           (N/A)         (N/A)         (N/A)         (N/A)         (N/A)         (N/A)         (N/A)           0.0%         0.0%         0.0%         0.0%</th><th>White         Hispanic         Black         Asian         AIAN         MENA         NHPI         SOR           95.1%         0.0%         0.0%         0.0%         3.2%         0.0%         0.0%         0.0%           (0.82)         (0.04)         (N/A)         (N/A)         (3.62)         (N/A)         (N/A)         (N/A)           0.0%         6.9%         0.0%         0.0%         0.0%         0.0%         0.0%         0.0%           (N/A)         (3.72)         (N/A)         (N/A)</th></th> | White         Hispanic         Black         Asian         AIAN         MENA           95.1%         0.0%         0.0%         0.0%         3.2%         0.0%           (0.82)         (0.04)         (N/A)         (N/A)         (3.62)         (N/A)           0.0%         6.9%         0.0%         0.0%         0.0%         0.0%           (N/A)         (3.72)         (N/A)         (N/A)         (N/A)         (N/A)           0.0%         0.0%         97.1%         0.2%         0.0%         0.0%           (N/A)         (N/A)         (1.42)         (0.19)         (N/A)         (N/A)           0.0%         0.0%         0.0%         0.0%         0.0%         0.0%           (N/A)         (N/A)         (N/A)         (N/A)         (N/A)         (N/A)           0.1%         0.0%         0.0%         97.6%         0.0%         0.0%           (N/A)         (N/A)         (N/A)         (N/A)         (N/A)         (N/A)           0.1%         0.0%         0.0%         96.8%         0.0%           (0.09)         (N/A)         (N/A)         (N/A)         (N/A)           0.0%         0.0%         0.0% <th>White         Hispanic         Black         Asian         AIAN         MENA         NHPI           95.1%         0.0%         0.0%         0.0%         3.2%         0.0%         0.0%           (0.82)         (0.04)         (N/A)         (N/A)         (3.62)         (N/A)         (N/A)           0.0%         6.9%         0.0%         0.0%         0.0%         0.0%         0.0%           (N/A)         (3.72)         (N/A)         (N/A)         (N/A)         (N/A)         (N/A)           0.0%         0.0%         97.1%         0.2%         0.0%         0.0%         0.0%           (N/A)         (N/A)         (1.42)         (0.19)         (N/A)         (N/A)         (N/A)           0.0%         0.0%         0.0%         0.0%         0.0%         0.0%         0.0%           (N/A)         (N/A)         (N/A)         (N/A)         (N/A)         (N/A)         (N/A)           0.0%         0.0%         0.0%         0.0%         0.0%         0.0%         0.0%           (N/A)         (N/A)         (N/A)         (N/A)         (N/A)         (N/A)         (N/A)           0.0%         0.0%         0.0%         0.0%</th> <th>White         Hispanic         Black         Asian         AIAN         MENA         NHPI         SOR           95.1%         0.0%         0.0%         0.0%         3.2%         0.0%         0.0%         0.0%           (0.82)         (0.04)         (N/A)         (N/A)         (3.62)         (N/A)         (N/A)         (N/A)           0.0%         6.9%         0.0%         0.0%         0.0%         0.0%         0.0%         0.0%           (N/A)         (3.72)         (N/A)         (N/A)</th> | White         Hispanic         Black         Asian         AIAN         MENA         NHPI           95.1%         0.0%         0.0%         0.0%         3.2%         0.0%         0.0%           (0.82)         (0.04)         (N/A)         (N/A)         (3.62)         (N/A)         (N/A)           0.0%         6.9%         0.0%         0.0%         0.0%         0.0%         0.0%           (N/A)         (3.72)         (N/A)         (N/A)         (N/A)         (N/A)         (N/A)           0.0%         0.0%         97.1%         0.2%         0.0%         0.0%         0.0%           (N/A)         (N/A)         (1.42)         (0.19)         (N/A)         (N/A)         (N/A)           0.0%         0.0%         0.0%         0.0%         0.0%         0.0%         0.0%           (N/A)         (N/A)         (N/A)         (N/A)         (N/A)         (N/A)         (N/A)           0.0%         0.0%         0.0%         0.0%         0.0%         0.0%         0.0%           (N/A)         (N/A)         (N/A)         (N/A)         (N/A)         (N/A)         (N/A)           0.0%         0.0%         0.0%         0.0% | White         Hispanic         Black         Asian         AIAN         MENA         NHPI         SOR           95.1%         0.0%         0.0%         0.0%         3.2%         0.0%         0.0%         0.0%           (0.82)         (0.04)         (N/A)         (N/A)         (3.62)         (N/A)         (N/A)         (N/A)           0.0%         6.9%         0.0%         0.0%         0.0%         0.0%         0.0%         0.0%           (N/A)         (3.72)         (N/A)         (N/A) |  |  |  |

Source: 2015 National Content Test data. Note: Estimates are weighted with standard errors in parentheses. Estimates in red have a cell count of 10 or fewer.

**Combined Question with Write-In Response Areas** 

|               |        | omea Qu  |        |        | Reintervie |         |        |        |          |
|---------------|--------|----------|--------|--------|------------|---------|--------|--------|----------|
| Self-Response | White  | Hispanic | Black  | Asian  | AIAN       | MENA    | NHPI   | SOR    | Multiple |
| White         | 93.0%  | 0.0%     | 0.0%   | 0.0%   | 11.3%      | 83.7%   | 0.0%   | 0.0%   | 25.4%    |
| Willie        | (1.22) | (N/A)    | (N/A)  | (N/A)  | (11.79)    | (71.52) | (N/A)  | (N/A)  | (4.75)   |
| Hispanic      | 0.0%   | 95.0%    | 0.0%   | 0.0%   | 0.0%       | 0.0%    | 0.0%   | 0.0%   | 24.7%    |
| Hispanic      | (N/A)  | (2.33)   | (N/A)  | (N/A)  | (N/A)      | (N/A)   | (N/A)  | (N/A)  | (4.14)   |
| Black         | 0.0%   | 0.1%     | 97.1%  | 0.0%   | 0.0%       | 0.0%    | 0.0%   | 0.0%   | 4.4%     |
| Diack         | (0.04) | (0.11)   | (1.13) | (N/A)  | (N/A)      | (N/A)   | (N/A)  | (N/A)  | (1.90)   |
| Asian         | 0.0%   | 0.5%     | 0.0%   | 95.0%  | 0.0%       | 0.0%    | 0.0%   | 0.0%   | 1.2%     |
| 120441        | (N/A)  | (0.55)   | (N/A)  | (3.67) | (N/A)      | (N/A)   | (N/A)  | (N/A)  | (0.67)   |
| AIAN          | 0.0%   | 0.0%     | 0.0%   | 0.0%   | 81.7%      | 0.0%    | 0.0%   | 0.0%   | 0.8%     |
|               | (N/A)  | (N/A)    | (N/A)  | (N/A)  | (15.39)    | (N/A)   | (N/A)  | (N/A)  | (0.44)   |
| MENA          | 0.0%   | 0.0%     | 0.0%   | 0.0%   | 0.0%       | 14.1%   | 0.0%   | 0.0%   | 0.7%     |
| IVIE IVI      | (N/A)  | (N/A)    | (N/A)  | (N/A)  | (N/A)      | (61.92) | (N/A)  | (N/A)  | (0.53)   |
| NHPI          | 0.0%   | 0.0%     | 0.0%   | 0.0%   | 0.0%       | 0.0%    | 100.0% | 0.0%   | 0.0%     |
| 111111        | (N/A)  | (N/A)    | (N/A)  | (N/A)  | (N/A)      | (N/A)   | (0.00) | (N/A)  | (N/A)    |
| SOR           | 0.0%   | 0.0%     | 0.0%   | 2.9%   | 0.0%       | 0.0%    | 0.0%   | 1.5%   | 0.0%     |
| SOR           | (N/A)  | (N/A)    | (N/A)  | (2.96) | (N/A)      | (N/A)   | (N/A)  | (4.38) | (N/A)    |
| Multiple      | 6.8%   | 4.3%     | 2.5%   | 2.1%   | 4.5%       | 0.0%    | 0.0%   | 98.5%  | 42.8%    |
|               | (1.23) | (2.27)   | (0.99) | (2.16) | (3.70)     | (N/A)   | (N/A)  | (4.38) | (4.43)   |
| Invalid       | 0.1%   | 0.0%     | 0.0%   | 0.0%   | 0.0%       | 0.0%    | 0.0%   | 0.0%   | 0.0%     |
|               | (0.10) | (N/A)    | (0.01) | (N/A)  | (N/A)      | (N/A)   | (N/A)  | (N/A)  | (N/A)    |
| Missing       | 0.0%   | 0.0%     | 0.3%   | 0.0%   | 2.6%       | 2.2%    | 0.0%   | 0.0%   | 0.0%     |
| Missing       | (0.00) | (N/A)    | (0.31) | (N/A)  | (2.72)     | (9.82)  | (N/A)  | (N/A)  | (N/A)    |

**Combined Question with Detailed Checkboxes** 

|               |        |          |        |        | Reintervi | ew      |        |        |          |
|---------------|--------|----------|--------|--------|-----------|---------|--------|--------|----------|
| Self-Response | White  | Hispanic | Black  | Asian  | AIAN      | MENA    | NHPI   | SOR    | Multiple |
| White         | 95.1%  | 0.0%     | 0.0%   | 0.0%   | 0.0%      | 10.1%   | 0.0%   | 0.0%   | 12.9%    |
|               | (0.79) | (N/A)    | (N/A)  | (N/A)  | (N/A)     | (10.56) | (N/A)  | (N/A)  | (2.62)   |
| Hispanic      | 0.0%   | 95.4%    | 0.0%   | 0.0%   | 0.0%      | 0.0%    | 0.0%   | 0.0%   | 21.9%    |
|               | (0.03) | (2.32)   | (N/A)  | (N/A)  | (N/A)     | (N/A)   | (N/A)  | (N/A)  | (3.66)   |
| Black         | 0.0%   | 0.0%     | 98.0%  | 0.0%   | 0.0%      | 0.0%    | 0.0%   | 0.0%   | 3.5%     |
|               | (0.01) | (N/A)    | (0.87) | (N/A)  | (N/A)     | (N/A)   | (N/A)  | (N/A)  | (1.54)   |
| Asian         | 0.0%   | 0.0%     | 0.0%   | 92.2%  | 0.0%      | 9.3%    | 0.0%   | 0.0%   | 0.5%     |
|               | (N/A)  | (N/A)    | (N/A)  | (4.82) | (N/A)     | (10.98) | (N/A)  | (N/A)  | (0.34)   |
| AIAN          | 0.0%   | 0.0%     | 0.0%   | 0.0%   | 81.4%     | 0.0%    | 0.0%   | 0.0%   | 0.7%     |
|               | (N/A)  | (N/A)    | (N/A)  | (N/A)  | (17.50)   | (N/A)   | (N/A)  | (N/A)  | (0.49)   |
| MENA          | 0.0%   | 0.0%     | 0.0%   | 0.0%   | 0.0%      | 53.7%   | 0.0%   | 0.0%   | 0.1%     |
|               | (N/A)  | (N/A)    | (N/A)  | (N/A)  | (N/A)     | (31.69) | (N/A)  | (N/A)  | (0.08)   |
| NHPI          | 0.0%   | 0.0%     | 0.0%   | 0.0%   | 0.0%      | 0.0%    | 100.0% | 0.0%   | 0.2%     |
|               | (N/A)  | (N/A)    | (N/A)  | (N/A)  | (N/A)     | (N/A)   | (0.00) | (N/A)  | (0.17)   |
| SOR           | 0.0%   | 0.0%     | 0.0%   | 0.1%   | 1.4%      | 0.0%    | 0.0%   | 100.0% | 0.0%     |
|               | (N/A)  | (N/A)    | (N/A)  | (0.12) | (1.70)    | (N/A)   | (N/A)  | (0.00) | (N/A)    |
| Multiple      | 4.7%   | 4.3%     | 1.7%   | 7.6%   | 7.1%      | 26.9%   | 0.0%   | 0.0%   | 59.8%    |
|               | (0.80) | (2.29)   | (0.84) | (4.81) | (8.85)    | (30.19) | (N/A)  | (N/A)  | (5.15)   |
| Invalid       | 0.0%   | 0.0%     | 0.2%   | 0.1%   | 0.0%      | 0.0%    | 0.0%   | 0.0%   | 0.4%     |
|               | (0.04) | (N/A)    | (0.23) | (0.12) | (N/A)     | (N/A)   | (N/A)  | (N/A)  | (0.43)   |
| Missing       | 0.1%   | 0.3%     | 0.0%   | 0.0%   | 10.1%     | 0.0%    | 0.0%   | 0.0%   | 0.0%     |
|               | (0.09) | (0.35)   | (N/A)  | (N/A)  | (12.47)   | (N/A)   | (N/A)  | (N/A)  | (N/A)    |

Table H59. Self-Response Compared to Reinterview Race/Ethnicity Group Distribution by Question Format for Paper

**Separate Questions Approach** 

| Reinterview  White Hispanic Black Asian AIAN MENA NHPI SOR Multiple |                                                                                                                                                                              |                                                                                                                                                                                                                                                                                                                                                                                                                                                                                                                                                                                                                                      |                                                                                                                                                                                                                                                                                                                                                                                                                                                                                                                                                                                                                                                                                                                                                                                                                                                                                                                                                                                                                                            |                                                                                                                                                                                                                                                                                                                                                                                                                                                                                                                                                                                                                                                                                                                                                                                                                                                                                                                                                                                                                                                                                                      |                                                                                                                                                                                                                                                                                                                                                                                                                                                                                                                                                                                                                                                                                                                                                                                                                                                                                                                                                                                                                                                                                                                 |                                                                                                                                                                                                                                                                                                                                                                                                                                                                                                                                                                                                                                                                                                                                                                                                                                                                                                                                                                                                                                                                                                                                       |                                                                                                                                                                                                                                                                                                                                                                                                                                                                                                                                                                                                                                                                                                                                                                                                                                                                                                                                                                                                                                                                                                                                                              |                                                                                                                                                                                                                                                                                                                                                                                                                                                                                                                                                                                                                                                                                                                                                                                                                                                                                                                                                                                                                                                                                                                                                                        |  |  |
|---------------------------------------------------------------------|------------------------------------------------------------------------------------------------------------------------------------------------------------------------------|--------------------------------------------------------------------------------------------------------------------------------------------------------------------------------------------------------------------------------------------------------------------------------------------------------------------------------------------------------------------------------------------------------------------------------------------------------------------------------------------------------------------------------------------------------------------------------------------------------------------------------------|--------------------------------------------------------------------------------------------------------------------------------------------------------------------------------------------------------------------------------------------------------------------------------------------------------------------------------------------------------------------------------------------------------------------------------------------------------------------------------------------------------------------------------------------------------------------------------------------------------------------------------------------------------------------------------------------------------------------------------------------------------------------------------------------------------------------------------------------------------------------------------------------------------------------------------------------------------------------------------------------------------------------------------------------|------------------------------------------------------------------------------------------------------------------------------------------------------------------------------------------------------------------------------------------------------------------------------------------------------------------------------------------------------------------------------------------------------------------------------------------------------------------------------------------------------------------------------------------------------------------------------------------------------------------------------------------------------------------------------------------------------------------------------------------------------------------------------------------------------------------------------------------------------------------------------------------------------------------------------------------------------------------------------------------------------------------------------------------------------------------------------------------------------|-----------------------------------------------------------------------------------------------------------------------------------------------------------------------------------------------------------------------------------------------------------------------------------------------------------------------------------------------------------------------------------------------------------------------------------------------------------------------------------------------------------------------------------------------------------------------------------------------------------------------------------------------------------------------------------------------------------------------------------------------------------------------------------------------------------------------------------------------------------------------------------------------------------------------------------------------------------------------------------------------------------------------------------------------------------------------------------------------------------------|---------------------------------------------------------------------------------------------------------------------------------------------------------------------------------------------------------------------------------------------------------------------------------------------------------------------------------------------------------------------------------------------------------------------------------------------------------------------------------------------------------------------------------------------------------------------------------------------------------------------------------------------------------------------------------------------------------------------------------------------------------------------------------------------------------------------------------------------------------------------------------------------------------------------------------------------------------------------------------------------------------------------------------------------------------------------------------------------------------------------------------------|--------------------------------------------------------------------------------------------------------------------------------------------------------------------------------------------------------------------------------------------------------------------------------------------------------------------------------------------------------------------------------------------------------------------------------------------------------------------------------------------------------------------------------------------------------------------------------------------------------------------------------------------------------------------------------------------------------------------------------------------------------------------------------------------------------------------------------------------------------------------------------------------------------------------------------------------------------------------------------------------------------------------------------------------------------------------------------------------------------------------------------------------------------------|------------------------------------------------------------------------------------------------------------------------------------------------------------------------------------------------------------------------------------------------------------------------------------------------------------------------------------------------------------------------------------------------------------------------------------------------------------------------------------------------------------------------------------------------------------------------------------------------------------------------------------------------------------------------------------------------------------------------------------------------------------------------------------------------------------------------------------------------------------------------------------------------------------------------------------------------------------------------------------------------------------------------------------------------------------------------------------------------------------------------------------------------------------------------|--|--|
| White                                                               | Hispanic                                                                                                                                                                     | Black                                                                                                                                                                                                                                                                                                                                                                                                                                                                                                                                                                                                                                | Asian                                                                                                                                                                                                                                                                                                                                                                                                                                                                                                                                                                                                                                                                                                                                                                                                                                                                                                                                                                                                                                      | AIAN                                                                                                                                                                                                                                                                                                                                                                                                                                                                                                                                                                                                                                                                                                                                                                                                                                                                                                                                                                                                                                                                                                 | MENA                                                                                                                                                                                                                                                                                                                                                                                                                                                                                                                                                                                                                                                                                                                                                                                                                                                                                                                                                                                                                                                                                                            | NHPI                                                                                                                                                                                                                                                                                                                                                                                                                                                                                                                                                                                                                                                                                                                                                                                                                                                                                                                                                                                                                                                                                                                                  | SOR                                                                                                                                                                                                                                                                                                                                                                                                                                                                                                                                                                                                                                                                                                                                                                                                                                                                                                                                                                                                                                                                                                                                                          | Multiple                                                                                                                                                                                                                                                                                                                                                                                                                                                                                                                                                                                                                                                                                                                                                                                                                                                                                                                                                                                                                                                                                                                                                               |  |  |
| 94.9%                                                               | 2.1%                                                                                                                                                                         | 0.0%                                                                                                                                                                                                                                                                                                                                                                                                                                                                                                                                                                                                                                 | 0.0%                                                                                                                                                                                                                                                                                                                                                                                                                                                                                                                                                                                                                                                                                                                                                                                                                                                                                                                                                                                                                                       | 26.4%                                                                                                                                                                                                                                                                                                                                                                                                                                                                                                                                                                                                                                                                                                                                                                                                                                                                                                                                                                                                                                                                                                | 2.1%                                                                                                                                                                                                                                                                                                                                                                                                                                                                                                                                                                                                                                                                                                                                                                                                                                                                                                                                                                                                                                                                                                            | 0.0%                                                                                                                                                                                                                                                                                                                                                                                                                                                                                                                                                                                                                                                                                                                                                                                                                                                                                                                                                                                                                                                                                                                                  | 6.4%                                                                                                                                                                                                                                                                                                                                                                                                                                                                                                                                                                                                                                                                                                                                                                                                                                                                                                                                                                                                                                                                                                                                                         | 18.7%                                                                                                                                                                                                                                                                                                                                                                                                                                                                                                                                                                                                                                                                                                                                                                                                                                                                                                                                                                                                                                                                                                                                                                  |  |  |
| (0.91)                                                              | (1.67)                                                                                                                                                                       | (N/A)                                                                                                                                                                                                                                                                                                                                                                                                                                                                                                                                                                                                                                | (N/A)                                                                                                                                                                                                                                                                                                                                                                                                                                                                                                                                                                                                                                                                                                                                                                                                                                                                                                                                                                                                                                      | (26.94)                                                                                                                                                                                                                                                                                                                                                                                                                                                                                                                                                                                                                                                                                                                                                                                                                                                                                                                                                                                                                                                                                              | (5.75)                                                                                                                                                                                                                                                                                                                                                                                                                                                                                                                                                                                                                                                                                                                                                                                                                                                                                                                                                                                                                                                                                                          | (N/A)                                                                                                                                                                                                                                                                                                                                                                                                                                                                                                                                                                                                                                                                                                                                                                                                                                                                                                                                                                                                                                                                                                                                 | (7.15)                                                                                                                                                                                                                                                                                                                                                                                                                                                                                                                                                                                                                                                                                                                                                                                                                                                                                                                                                                                                                                                                                                                                                       | (3.75)                                                                                                                                                                                                                                                                                                                                                                                                                                                                                                                                                                                                                                                                                                                                                                                                                                                                                                                                                                                                                                                                                                                                                                 |  |  |
| 0.0%                                                                | 31.0%                                                                                                                                                                        | 0.0%                                                                                                                                                                                                                                                                                                                                                                                                                                                                                                                                                                                                                                 | 0.0%                                                                                                                                                                                                                                                                                                                                                                                                                                                                                                                                                                                                                                                                                                                                                                                                                                                                                                                                                                                                                                       | 0.0%                                                                                                                                                                                                                                                                                                                                                                                                                                                                                                                                                                                                                                                                                                                                                                                                                                                                                                                                                                                                                                                                                                 | 0.0%                                                                                                                                                                                                                                                                                                                                                                                                                                                                                                                                                                                                                                                                                                                                                                                                                                                                                                                                                                                                                                                                                                            | 0.0%                                                                                                                                                                                                                                                                                                                                                                                                                                                                                                                                                                                                                                                                                                                                                                                                                                                                                                                                                                                                                                                                                                                                  | 0.0%                                                                                                                                                                                                                                                                                                                                                                                                                                                                                                                                                                                                                                                                                                                                                                                                                                                                                                                                                                                                                                                                                                                                                         | 9.2%                                                                                                                                                                                                                                                                                                                                                                                                                                                                                                                                                                                                                                                                                                                                                                                                                                                                                                                                                                                                                                                                                                                                                                   |  |  |
| (N/A)                                                               | (3.82)                                                                                                                                                                       | (N/A)                                                                                                                                                                                                                                                                                                                                                                                                                                                                                                                                                                                                                                | (N/A)                                                                                                                                                                                                                                                                                                                                                                                                                                                                                                                                                                                                                                                                                                                                                                                                                                                                                                                                                                                                                                      | (N/A)                                                                                                                                                                                                                                                                                                                                                                                                                                                                                                                                                                                                                                                                                                                                                                                                                                                                                                                                                                                                                                                                                                | (N/A)                                                                                                                                                                                                                                                                                                                                                                                                                                                                                                                                                                                                                                                                                                                                                                                                                                                                                                                                                                                                                                                                                                           | (N/A)                                                                                                                                                                                                                                                                                                                                                                                                                                                                                                                                                                                                                                                                                                                                                                                                                                                                                                                                                                                                                                                                                                                                 | (N/A)                                                                                                                                                                                                                                                                                                                                                                                                                                                                                                                                                                                                                                                                                                                                                                                                                                                                                                                                                                                                                                                                                                                                                        | (2.59)                                                                                                                                                                                                                                                                                                                                                                                                                                                                                                                                                                                                                                                                                                                                                                                                                                                                                                                                                                                                                                                                                                                                                                 |  |  |
| 0.0%                                                                | 0.0%                                                                                                                                                                         | 96.6%                                                                                                                                                                                                                                                                                                                                                                                                                                                                                                                                                                                                                                | 0.7%                                                                                                                                                                                                                                                                                                                                                                                                                                                                                                                                                                                                                                                                                                                                                                                                                                                                                                                                                                                                                                       | 0.0%                                                                                                                                                                                                                                                                                                                                                                                                                                                                                                                                                                                                                                                                                                                                                                                                                                                                                                                                                                                                                                                                                                 | 0.0%                                                                                                                                                                                                                                                                                                                                                                                                                                                                                                                                                                                                                                                                                                                                                                                                                                                                                                                                                                                                                                                                                                            | 0.0%                                                                                                                                                                                                                                                                                                                                                                                                                                                                                                                                                                                                                                                                                                                                                                                                                                                                                                                                                                                                                                                                                                                                  | 12.4%                                                                                                                                                                                                                                                                                                                                                                                                                                                                                                                                                                                                                                                                                                                                                                                                                                                                                                                                                                                                                                                                                                                                                        | 6.0%                                                                                                                                                                                                                                                                                                                                                                                                                                                                                                                                                                                                                                                                                                                                                                                                                                                                                                                                                                                                                                                                                                                                                                   |  |  |
| (0.01)                                                              | (N/A)                                                                                                                                                                        | (1.09)                                                                                                                                                                                                                                                                                                                                                                                                                                                                                                                                                                                                                               | (0.72)                                                                                                                                                                                                                                                                                                                                                                                                                                                                                                                                                                                                                                                                                                                                                                                                                                                                                                                                                                                                                                     | (N/A)                                                                                                                                                                                                                                                                                                                                                                                                                                                                                                                                                                                                                                                                                                                                                                                                                                                                                                                                                                                                                                                                                                | (N/A)                                                                                                                                                                                                                                                                                                                                                                                                                                                                                                                                                                                                                                                                                                                                                                                                                                                                                                                                                                                                                                                                                                           | (N/A)                                                                                                                                                                                                                                                                                                                                                                                                                                                                                                                                                                                                                                                                                                                                                                                                                                                                                                                                                                                                                                                                                                                                 | (13.69)                                                                                                                                                                                                                                                                                                                                                                                                                                                                                                                                                                                                                                                                                                                                                                                                                                                                                                                                                                                                                                                                                                                                                      | (2.47)                                                                                                                                                                                                                                                                                                                                                                                                                                                                                                                                                                                                                                                                                                                                                                                                                                                                                                                                                                                                                                                                                                                                                                 |  |  |
| 0.0%                                                                | 0.0%                                                                                                                                                                         | 0.1%                                                                                                                                                                                                                                                                                                                                                                                                                                                                                                                                                                                                                                 | 92.2%                                                                                                                                                                                                                                                                                                                                                                                                                                                                                                                                                                                                                                                                                                                                                                                                                                                                                                                                                                                                                                      | 0.0%                                                                                                                                                                                                                                                                                                                                                                                                                                                                                                                                                                                                                                                                                                                                                                                                                                                                                                                                                                                                                                                                                                 | 72.0%                                                                                                                                                                                                                                                                                                                                                                                                                                                                                                                                                                                                                                                                                                                                                                                                                                                                                                                                                                                                                                                                                                           | 0.0%                                                                                                                                                                                                                                                                                                                                                                                                                                                                                                                                                                                                                                                                                                                                                                                                                                                                                                                                                                                                                                                                                                                                  | 12.2%                                                                                                                                                                                                                                                                                                                                                                                                                                                                                                                                                                                                                                                                                                                                                                                                                                                                                                                                                                                                                                                                                                                                                        | 0.8%                                                                                                                                                                                                                                                                                                                                                                                                                                                                                                                                                                                                                                                                                                                                                                                                                                                                                                                                                                                                                                                                                                                                                                   |  |  |
| (N/A)                                                               | (N/A)                                                                                                                                                                        | (0.14)                                                                                                                                                                                                                                                                                                                                                                                                                                                                                                                                                                                                                               | (5.61)                                                                                                                                                                                                                                                                                                                                                                                                                                                                                                                                                                                                                                                                                                                                                                                                                                                                                                                                                                                                                                     | (N/A)                                                                                                                                                                                                                                                                                                                                                                                                                                                                                                                                                                                                                                                                                                                                                                                                                                                                                                                                                                                                                                                                                                | (72.33)                                                                                                                                                                                                                                                                                                                                                                                                                                                                                                                                                                                                                                                                                                                                                                                                                                                                                                                                                                                                                                                                                                         | (N/A)                                                                                                                                                                                                                                                                                                                                                                                                                                                                                                                                                                                                                                                                                                                                                                                                                                                                                                                                                                                                                                                                                                                                 | (13.40)                                                                                                                                                                                                                                                                                                                                                                                                                                                                                                                                                                                                                                                                                                                                                                                                                                                                                                                                                                                                                                                                                                                                                      | (0.57)                                                                                                                                                                                                                                                                                                                                                                                                                                                                                                                                                                                                                                                                                                                                                                                                                                                                                                                                                                                                                                                                                                                                                                 |  |  |
| 0.0%                                                                | 0.0%                                                                                                                                                                         | 0.0%                                                                                                                                                                                                                                                                                                                                                                                                                                                                                                                                                                                                                                 | 0.0%                                                                                                                                                                                                                                                                                                                                                                                                                                                                                                                                                                                                                                                                                                                                                                                                                                                                                                                                                                                                                                       | 68.3%                                                                                                                                                                                                                                                                                                                                                                                                                                                                                                                                                                                                                                                                                                                                                                                                                                                                                                                                                                                                                                                                                                | 0.0%                                                                                                                                                                                                                                                                                                                                                                                                                                                                                                                                                                                                                                                                                                                                                                                                                                                                                                                                                                                                                                                                                                            | 0.0%                                                                                                                                                                                                                                                                                                                                                                                                                                                                                                                                                                                                                                                                                                                                                                                                                                                                                                                                                                                                                                                                                                                                  | 0.0%                                                                                                                                                                                                                                                                                                                                                                                                                                                                                                                                                                                                                                                                                                                                                                                                                                                                                                                                                                                                                                                                                                                                                         | 3.1%                                                                                                                                                                                                                                                                                                                                                                                                                                                                                                                                                                                                                                                                                                                                                                                                                                                                                                                                                                                                                                                                                                                                                                   |  |  |
| (0.01)                                                              | (N/A)                                                                                                                                                                        | (N/A)                                                                                                                                                                                                                                                                                                                                                                                                                                                                                                                                                                                                                                | (N/A)                                                                                                                                                                                                                                                                                                                                                                                                                                                                                                                                                                                                                                                                                                                                                                                                                                                                                                                                                                                                                                      | (25.66)                                                                                                                                                                                                                                                                                                                                                                                                                                                                                                                                                                                                                                                                                                                                                                                                                                                                                                                                                                                                                                                                                              | (N/A)                                                                                                                                                                                                                                                                                                                                                                                                                                                                                                                                                                                                                                                                                                                                                                                                                                                                                                                                                                                                                                                                                                           | (N/A)                                                                                                                                                                                                                                                                                                                                                                                                                                                                                                                                                                                                                                                                                                                                                                                                                                                                                                                                                                                                                                                                                                                                 | (N/A)                                                                                                                                                                                                                                                                                                                                                                                                                                                                                                                                                                                                                                                                                                                                                                                                                                                                                                                                                                                                                                                                                                                                                        | (1.87)                                                                                                                                                                                                                                                                                                                                                                                                                                                                                                                                                                                                                                                                                                                                                                                                                                                                                                                                                                                                                                                                                                                                                                 |  |  |
| 0.2%                                                                | 0.0%                                                                                                                                                                         | 0.0%                                                                                                                                                                                                                                                                                                                                                                                                                                                                                                                                                                                                                                 | 0.0%                                                                                                                                                                                                                                                                                                                                                                                                                                                                                                                                                                                                                                                                                                                                                                                                                                                                                                                                                                                                                                       | 0.0%                                                                                                                                                                                                                                                                                                                                                                                                                                                                                                                                                                                                                                                                                                                                                                                                                                                                                                                                                                                                                                                                                                 | 8.9%                                                                                                                                                                                                                                                                                                                                                                                                                                                                                                                                                                                                                                                                                                                                                                                                                                                                                                                                                                                                                                                                                                            | 0.0%                                                                                                                                                                                                                                                                                                                                                                                                                                                                                                                                                                                                                                                                                                                                                                                                                                                                                                                                                                                                                                                                                                                                  | 0.0%                                                                                                                                                                                                                                                                                                                                                                                                                                                                                                                                                                                                                                                                                                                                                                                                                                                                                                                                                                                                                                                                                                                                                         | 0.4%                                                                                                                                                                                                                                                                                                                                                                                                                                                                                                                                                                                                                                                                                                                                                                                                                                                                                                                                                                                                                                                                                                                                                                   |  |  |
| (0.24)                                                              | (N/A)                                                                                                                                                                        | (N/A)                                                                                                                                                                                                                                                                                                                                                                                                                                                                                                                                                                                                                                | (N/A)                                                                                                                                                                                                                                                                                                                                                                                                                                                                                                                                                                                                                                                                                                                                                                                                                                                                                                                                                                                                                                      | (N/A)                                                                                                                                                                                                                                                                                                                                                                                                                                                                                                                                                                                                                                                                                                                                                                                                                                                                                                                                                                                                                                                                                                | (23.98)                                                                                                                                                                                                                                                                                                                                                                                                                                                                                                                                                                                                                                                                                                                                                                                                                                                                                                                                                                                                                                                                                                         | (N/A)                                                                                                                                                                                                                                                                                                                                                                                                                                                                                                                                                                                                                                                                                                                                                                                                                                                                                                                                                                                                                                                                                                                                 | (N/A)                                                                                                                                                                                                                                                                                                                                                                                                                                                                                                                                                                                                                                                                                                                                                                                                                                                                                                                                                                                                                                                                                                                                                        | (0.35)                                                                                                                                                                                                                                                                                                                                                                                                                                                                                                                                                                                                                                                                                                                                                                                                                                                                                                                                                                                                                                                                                                                                                                 |  |  |
| 0.0%                                                                | 0.0%                                                                                                                                                                         | 0.0%                                                                                                                                                                                                                                                                                                                                                                                                                                                                                                                                                                                                                                 | 4.1%                                                                                                                                                                                                                                                                                                                                                                                                                                                                                                                                                                                                                                                                                                                                                                                                                                                                                                                                                                                                                                       | 0.0%                                                                                                                                                                                                                                                                                                                                                                                                                                                                                                                                                                                                                                                                                                                                                                                                                                                                                                                                                                                                                                                                                                 | 0.0%                                                                                                                                                                                                                                                                                                                                                                                                                                                                                                                                                                                                                                                                                                                                                                                                                                                                                                                                                                                                                                                                                                            | 71.6%                                                                                                                                                                                                                                                                                                                                                                                                                                                                                                                                                                                                                                                                                                                                                                                                                                                                                                                                                                                                                                                                                                                                 | 0.7%                                                                                                                                                                                                                                                                                                                                                                                                                                                                                                                                                                                                                                                                                                                                                                                                                                                                                                                                                                                                                                                                                                                                                         | 0.0%                                                                                                                                                                                                                                                                                                                                                                                                                                                                                                                                                                                                                                                                                                                                                                                                                                                                                                                                                                                                                                                                                                                                                                   |  |  |
| (N/A)                                                               | (N/A)                                                                                                                                                                        | (N/A)                                                                                                                                                                                                                                                                                                                                                                                                                                                                                                                                                                                                                                | (4.16)                                                                                                                                                                                                                                                                                                                                                                                                                                                                                                                                                                                                                                                                                                                                                                                                                                                                                                                                                                                                                                     | (N/A)                                                                                                                                                                                                                                                                                                                                                                                                                                                                                                                                                                                                                                                                                                                                                                                                                                                                                                                                                                                                                                                                                                | (N/A)                                                                                                                                                                                                                                                                                                                                                                                                                                                                                                                                                                                                                                                                                                                                                                                                                                                                                                                                                                                                                                                                                                           | (76.26)                                                                                                                                                                                                                                                                                                                                                                                                                                                                                                                                                                                                                                                                                                                                                                                                                                                                                                                                                                                                                                                                                                                               | (0.79)                                                                                                                                                                                                                                                                                                                                                                                                                                                                                                                                                                                                                                                                                                                                                                                                                                                                                                                                                                                                                                                                                                                                                       | (N/A)                                                                                                                                                                                                                                                                                                                                                                                                                                                                                                                                                                                                                                                                                                                                                                                                                                                                                                                                                                                                                                                                                                                                                                  |  |  |
| 0.0%                                                                | 3.1%                                                                                                                                                                         | 0.0%                                                                                                                                                                                                                                                                                                                                                                                                                                                                                                                                                                                                                                 | 0.0%                                                                                                                                                                                                                                                                                                                                                                                                                                                                                                                                                                                                                                                                                                                                                                                                                                                                                                                                                                                                                                       | 0.0%                                                                                                                                                                                                                                                                                                                                                                                                                                                                                                                                                                                                                                                                                                                                                                                                                                                                                                                                                                                                                                                                                                 | 0.0%                                                                                                                                                                                                                                                                                                                                                                                                                                                                                                                                                                                                                                                                                                                                                                                                                                                                                                                                                                                                                                                                                                            | 0.0%                                                                                                                                                                                                                                                                                                                                                                                                                                                                                                                                                                                                                                                                                                                                                                                                                                                                                                                                                                                                                                                                                                                                  | 55.9%                                                                                                                                                                                                                                                                                                                                                                                                                                                                                                                                                                                                                                                                                                                                                                                                                                                                                                                                                                                                                                                                                                                                                        | 0.5%                                                                                                                                                                                                                                                                                                                                                                                                                                                                                                                                                                                                                                                                                                                                                                                                                                                                                                                                                                                                                                                                                                                                                                   |  |  |
| (N/A)                                                               | (1.83)                                                                                                                                                                       | (N/A)                                                                                                                                                                                                                                                                                                                                                                                                                                                                                                                                                                                                                                | (N/A)                                                                                                                                                                                                                                                                                                                                                                                                                                                                                                                                                                                                                                                                                                                                                                                                                                                                                                                                                                                                                                      | (N/A)                                                                                                                                                                                                                                                                                                                                                                                                                                                                                                                                                                                                                                                                                                                                                                                                                                                                                                                                                                                                                                                                                                | (N/A)                                                                                                                                                                                                                                                                                                                                                                                                                                                                                                                                                                                                                                                                                                                                                                                                                                                                                                                                                                                                                                                                                                           | (N/A)                                                                                                                                                                                                                                                                                                                                                                                                                                                                                                                                                                                                                                                                                                                                                                                                                                                                                                                                                                                                                                                                                                                                 | (23.95)                                                                                                                                                                                                                                                                                                                                                                                                                                                                                                                                                                                                                                                                                                                                                                                                                                                                                                                                                                                                                                                                                                                                                      | (0.32)                                                                                                                                                                                                                                                                                                                                                                                                                                                                                                                                                                                                                                                                                                                                                                                                                                                                                                                                                                                                                                                                                                                                                                 |  |  |
| 2.7%                                                                | 58.2%                                                                                                                                                                        | 2.3%                                                                                                                                                                                                                                                                                                                                                                                                                                                                                                                                                                                                                                 | 2.9%                                                                                                                                                                                                                                                                                                                                                                                                                                                                                                                                                                                                                                                                                                                                                                                                                                                                                                                                                                                                                                       | 5.3%                                                                                                                                                                                                                                                                                                                                                                                                                                                                                                                                                                                                                                                                                                                                                                                                                                                                                                                                                                                                                                                                                                 | 17.0%                                                                                                                                                                                                                                                                                                                                                                                                                                                                                                                                                                                                                                                                                                                                                                                                                                                                                                                                                                                                                                                                                                           | 28.4%                                                                                                                                                                                                                                                                                                                                                                                                                                                                                                                                                                                                                                                                                                                                                                                                                                                                                                                                                                                                                                                                                                                                 | 0.0%                                                                                                                                                                                                                                                                                                                                                                                                                                                                                                                                                                                                                                                                                                                                                                                                                                                                                                                                                                                                                                                                                                                                                         | 60.3%                                                                                                                                                                                                                                                                                                                                                                                                                                                                                                                                                                                                                                                                                                                                                                                                                                                                                                                                                                                                                                                                                                                                                                  |  |  |
| (0.70)                                                              | (5.52)                                                                                                                                                                       | (0.90)                                                                                                                                                                                                                                                                                                                                                                                                                                                                                                                                                                                                                               | (1.74)                                                                                                                                                                                                                                                                                                                                                                                                                                                                                                                                                                                                                                                                                                                                                                                                                                                                                                                                                                                                                                     | (5.11)                                                                                                                                                                                                                                                                                                                                                                                                                                                                                                                                                                                                                                                                                                                                                                                                                                                                                                                                                                                                                                                                                               | (44.87)                                                                                                                                                                                                                                                                                                                                                                                                                                                                                                                                                                                                                                                                                                                                                                                                                                                                                                                                                                                                                                                                                                         | (76.26)                                                                                                                                                                                                                                                                                                                                                                                                                                                                                                                                                                                                                                                                                                                                                                                                                                                                                                                                                                                                                                                                                                                               | (N/A)                                                                                                                                                                                                                                                                                                                                                                                                                                                                                                                                                                                                                                                                                                                                                                                                                                                                                                                                                                                                                                                                                                                                                        | (3.32)                                                                                                                                                                                                                                                                                                                                                                                                                                                                                                                                                                                                                                                                                                                                                                                                                                                                                                                                                                                                                                                                                                                                                                 |  |  |
| 0.3%                                                                | 2.5%                                                                                                                                                                         | 0.0%                                                                                                                                                                                                                                                                                                                                                                                                                                                                                                                                                                                                                                 | 0.0%                                                                                                                                                                                                                                                                                                                                                                                                                                                                                                                                                                                                                                                                                                                                                                                                                                                                                                                                                                                                                                       | 0.0%                                                                                                                                                                                                                                                                                                                                                                                                                                                                                                                                                                                                                                                                                                                                                                                                                                                                                                                                                                                                                                                                                                 | 0.0%                                                                                                                                                                                                                                                                                                                                                                                                                                                                                                                                                                                                                                                                                                                                                                                                                                                                                                                                                                                                                                                                                                            | 0.0%                                                                                                                                                                                                                                                                                                                                                                                                                                                                                                                                                                                                                                                                                                                                                                                                                                                                                                                                                                                                                                                                                                                                  | 0.0%                                                                                                                                                                                                                                                                                                                                                                                                                                                                                                                                                                                                                                                                                                                                                                                                                                                                                                                                                                                                                                                                                                                                                         | 0.7%                                                                                                                                                                                                                                                                                                                                                                                                                                                                                                                                                                                                                                                                                                                                                                                                                                                                                                                                                                                                                                                                                                                                                                   |  |  |
| (0.18)                                                              | (1.74)                                                                                                                                                                       | (N/A)                                                                                                                                                                                                                                                                                                                                                                                                                                                                                                                                                                                                                                | (N/A)                                                                                                                                                                                                                                                                                                                                                                                                                                                                                                                                                                                                                                                                                                                                                                                                                                                                                                                                                                                                                                      | (N/A)                                                                                                                                                                                                                                                                                                                                                                                                                                                                                                                                                                                                                                                                                                                                                                                                                                                                                                                                                                                                                                                                                                | (N/A)                                                                                                                                                                                                                                                                                                                                                                                                                                                                                                                                                                                                                                                                                                                                                                                                                                                                                                                                                                                                                                                                                                           | (N/A)                                                                                                                                                                                                                                                                                                                                                                                                                                                                                                                                                                                                                                                                                                                                                                                                                                                                                                                                                                                                                                                                                                                                 | (N/A)                                                                                                                                                                                                                                                                                                                                                                                                                                                                                                                                                                                                                                                                                                                                                                                                                                                                                                                                                                                                                                                                                                                                                        | (0.67)                                                                                                                                                                                                                                                                                                                                                                                                                                                                                                                                                                                                                                                                                                                                                                                                                                                                                                                                                                                                                                                                                                                                                                 |  |  |
| 1.9%                                                                | 3.1%                                                                                                                                                                         | 1.0%                                                                                                                                                                                                                                                                                                                                                                                                                                                                                                                                                                                                                                 | 0.0%                                                                                                                                                                                                                                                                                                                                                                                                                                                                                                                                                                                                                                                                                                                                                                                                                                                                                                                                                                                                                                       | 0.0%                                                                                                                                                                                                                                                                                                                                                                                                                                                                                                                                                                                                                                                                                                                                                                                                                                                                                                                                                                                                                                                                                                 | 0.0%                                                                                                                                                                                                                                                                                                                                                                                                                                                                                                                                                                                                                                                                                                                                                                                                                                                                                                                                                                                                                                                                                                            | 0.0%                                                                                                                                                                                                                                                                                                                                                                                                                                                                                                                                                                                                                                                                                                                                                                                                                                                                                                                                                                                                                                                                                                                                  | 12.4%                                                                                                                                                                                                                                                                                                                                                                                                                                                                                                                                                                                                                                                                                                                                                                                                                                                                                                                                                                                                                                                                                                                                                        | 0.4%                                                                                                                                                                                                                                                                                                                                                                                                                                                                                                                                                                                                                                                                                                                                                                                                                                                                                                                                                                                                                                                                                                                                                                   |  |  |
| (0.50)                                                              | (1.85)                                                                                                                                                                       | (0.63)                                                                                                                                                                                                                                                                                                                                                                                                                                                                                                                                                                                                                               | (N/A)                                                                                                                                                                                                                                                                                                                                                                                                                                                                                                                                                                                                                                                                                                                                                                                                                                                                                                                                                                                                                                      | (N/A)                                                                                                                                                                                                                                                                                                                                                                                                                                                                                                                                                                                                                                                                                                                                                                                                                                                                                                                                                                                                                                                                                                | (N/A)                                                                                                                                                                                                                                                                                                                                                                                                                                                                                                                                                                                                                                                                                                                                                                                                                                                                                                                                                                                                                                                                                                           | (N/A)                                                                                                                                                                                                                                                                                                                                                                                                                                                                                                                                                                                                                                                                                                                                                                                                                                                                                                                                                                                                                                                                                                                                 | (13.69)                                                                                                                                                                                                                                                                                                                                                                                                                                                                                                                                                                                                                                                                                                                                                                                                                                                                                                                                                                                                                                                                                                                                                      | (0.24)                                                                                                                                                                                                                                                                                                                                                                                                                                                                                                                                                                                                                                                                                                                                                                                                                                                                                                                                                                                                                                                                                                                                                                 |  |  |
|                                                                     | 94.9%<br>(0.91)<br>0.0%<br>(N/A)<br>0.0%<br>(0.01)<br>0.0%<br>(N/A)<br>0.0%<br>(0.24)<br>0.0%<br>(N/A)<br>0.0%<br>(N/A)<br>0.0%<br>(N/A)<br>2.7%<br>(0.70)<br>0.3%<br>(0.18) | 94.9%         2.1%           (0.91)         (1.67)           0.0%         31.0%           (N/A)         (3.82)           0.0%         0.0%           (0.01)         (N/A)           0.0%         0.0%           (N/A)         (N/A)           0.0%         0.0%           (0.01)         (N/A)           0.2%         0.0%           (0.24)         (N/A)           0.0%         (N/A)           (N/A)         (N/A)           0.0%         3.1%           (N/A)         (1.83)           2.7%         58.2%           (0.70)         (5.52)           0.3%         2.5%           (0.18)         (1.74)           1.9%         3.1% | 94.9%         2.1%         0.0%           (0.91)         (1.67)         (N/A)           0.0%         31.0%         0.0%           (N/A)         (3.82)         (N/A)           0.0%         0.0%         96.6%           (0.01)         (N/A)         (1.09)           0.0%         0.0%         0.1%           (N/A)         (N/A)         (0.14)           0.0%         0.0%         0.0%           (0.01)         (N/A)         (N/A)           0.2%         0.0%         0.0%           (0.24)         (N/A)         (N/A)           0.0%         0.0%         0.0%           (N/A)         (N/A)         (N/A)           0.0%         0.0%         0.0%           0.0%         0. | White         Hispanic         Black         Asian           94.9%         2.1%         0.0%         0.0%           (0.91)         (1.67)         (N/A)         (N/A)           0.0%         31.0%         0.0%         0.0%           (N/A)         (3.82)         (N/A)         (N/A)           0.0%         0.0%         96.6%         0.7%           (0.01)         (N/A)         (1.09)         (0.72)           0.0%         0.0%         0.1%         92.2%           (N/A)         (N/A)         (0.14)         (5.61)           0.0%         0.0%         0.0%         0.0%           (0.01)         (N/A)         (N/A)         (N/A)           (0.01)         (N/A)         (N/A)         (N/A)           (0.01)         (N/A)         (N/A)         (N/A)           (0.24)         (N/A)         (N/A)         (N/A)           (0.24)         (N/A)         (N/A)         (N/A)           (N/A)         (N/A)         (N/A)         (N/A)           (N/A)         (N/A)         (N/A)         (N/A)           (N/A)         (N/A)         (N/A)         (N/A)           (N/A)         (N | White         Hispanic         Black         Asian         AIAN           94.9%         2.1%         0.0%         0.0%         26.4%           (0.91)         (1.67)         (N/A)         (N/A)         (26.94)           0.0%         31.0%         0.0%         0.0%         0.0%           (N/A)         (N/A)         (N/A)         (N/A)           0.0%         0.0%         0.0%         0.0%           (0.01)         (N/A)         (1.09)         (0.72)         (N/A)           0.0%         0.0%         0.1%         92.2%         0.0%           (N/A)         (N/A)         (N/A)         (N/A)         (N/A)           0.0%         0.0%         0.0%         68.3%           (0.01)         (N/A)         (N/A)         (N/A)         (25.66)           0.0%         0.0%         0.0%         68.3%           (0.01)         (N/A)         (N/A)         (N/A)         (N/A)           0.0%         0.0%         0.0%         68.3%           (0.01)         (N/A)         (N/A)         (N/A)         (N/A)           0.2%         0.0%         0.0%         0.0%         0.0%           0.2% | White         Hispanic         Black         Asian         AIAN         MENA           94.9%         2.1%         0.0%         0.0%         26.4%         2.1%           (0.91)         (1.67)         (N/A)         (N/A)         (26.94)         (5.75)           0.0%         31.0%         0.0%         0.0%         0.0%         0.0%           (N/A)         (N/A)         (N/A)         (N/A)         (N/A)           0.0%         0.0%         96.6%         0.7%         0.0%         0.0%           (0.01)         (N/A)         (1.09)         (0.72)         (N/A)         (N/A)           0.0%         0.0%         0.1%         92.2%         0.0%         72.0%           (N/A)         (N/A)         (N/A)         (72.33)         72.0%           (0.0%         0.0%         0.0%         68.3%         0.0% | White         Hispanic         Black         Asian         AIAN         MENA         NHPI           94.9%         2.1%         0.0%         0.0%         26.4%         2.1%         0.0%           (0.91)         (1.67)         (N/A)         (N/A)         (26.94)         (5.75)         (N/A)           0.0%         31.0%         0.0%         0.0%         0.0%         0.0%         0.0%           (N/A)         (N/A)         (N/A)         (N/A)         (N/A)         (N/A)         (N/A)           0.0%         0.0%         0.0%         0.0%         0.0%         0.0%         0.0%           (0.0%         0.0%         0.0%         0.0%         0.0%         0.0%         0.0%           (0.0%         0.0%         0.0%         0.0%         0.0%         0.0%         0.0%           (0.01)         (N/A)         (1.09)         (0.72)         (N/A)         (N/A)         (N/A)           (0.0%         0.0%         0.1%         92.2%         0.0%         72.0%         0.0%           (N/A)         (N/A)         (0.14)         (5.61)         (N/A)         (N/A)         (N/A)           0.0%         0.0%         0.0%         6 | White         Hispanic         Black         Asian         AIAN         MENA         NHPI         SOR           94.9%         2.1%         0.0%         0.0%         26.4%         2.1%         0.0%         6.4%           (0.91)         (1.67)         (N/A)         (N/A)         (26.94)         (5.75)         (N/A)         (7.15)           0.0%         31.0%         0.0%         0.0%         0.0%         0.0%         0.0%         0.0%           (N/A)         (N/A)         (N/A)         (N/A)         (N/A)         (N/A)         (N/A)         (N/A)           0.0%         0.0%         0.0%         0.0%         0.0%         0.0%         0.0%         0.0%           0.0%         0.0%         0.0%         0.0%         0.0%         0.0%         12.4%           (0.01)         (N/A)         (1.09)         (0.72)         (N/A)         (N/A)         (N/A)         (13.69)           0.0%         0.0%         0.1%         92.2%         0.0%         72.0%         0.0%         12.2%           (N/A)         (N/A)         (0.14)         (5.61)         (N/A)         (72.33)         (N/A)         (13.40)           0.0%         0.0% |  |  |

Source: 2015 National Content Test data. Note: Estimates are weighted with standard errors in parentheses. Estimates in red have a cell count of 10 or fewer.

**Combined Question with Write-In Response Areas** 

|               |        |          |        |        | Reintervie | ew      |         |         |          |
|---------------|--------|----------|--------|--------|------------|---------|---------|---------|----------|
| Self-Response | White  | Hispanic | Black  | Asian  | AIAN       | MENA    | NHPI    | SOR     | Multiple |
| White         | 97.0%  | 0.1%     | 0.0%   | 0.2%   | 0.0%       | 0.4%    | 0.0%    | 18.5%   | 23.6%    |
| Willie        | (0.45) | (0.06)   | (N/A)  | (0.19) | (N/A)      | (0.49)  | (N/A)   | (19.76) | (2.23)   |
| Hispanic      | 0.2%   | 96.3%    | 0.3%   | 0.0%   | 1.2%       | 0.0%    | 0.0%    | 0.0%    | 29.0%    |
| Hispanic      | (0.09) | (0.94)   | (0.18) | (N/A)  | (1.26)     | (N/A)   | (N/A)   | (N/A)   | (2.12)   |
| Black         | 0.0%   | 0.0%     | 96.8%  | 0.0%   | 0.0%       | 0.0%    | 0.0%    | 16.3%   | 5.5%     |
| Diack         | (N/A)  | (N/A)    | (0.81) | (N/A)  | (N/A)      | (N/A)   | (N/A)   | (26.55) | (1.01)   |
| Asian         | 0.0%   | 0.0%     | 0.1%   | 99.6%  | 0.0%       | 0.0%    | 23.4%   | 26.1%   | 1.4%     |
| rigidii       | (N/A)  | (N/A)    | (0.08) | (0.31) | (N/A)      | (N/A)   | (25.83) | (41.59) | (0.47)   |
| AIAN          | 0.0%   | 0.0%     | 0.0%   | 0.1%   | 86.0%      | 0.0%    | 0.0%    | 0.0%    | 0.8%     |
|               | (0.01) | (N/A)    | (N/A)  | (0.12) | (7.12)     | (N/A)   | (N/A)   | (N/A)   | (0.23)   |
| MENA          | 0.0%   | 0.0%     | 0.0%   | 0.0%   | 0.0%       | 40.9%   | 0.0%    | 0.0%    | 1.4%     |
| WILLIAM       | (0.00) | (N/A)    | (N/A)  | (N/A)  | (N/A)      | (21.64) | (N/A)   | (N/A)   | (0.81)   |
| NHPI          | 0.0%   | 0.0%     | 0.0%   | 0.0%   | 0.0%       | 0.0%    | 76.6%   | 0.0%    | 0.0%     |
| NIII          | (0.00) | (N/A)    | (N/A)  | (N/A)  | (N/A)      | (N/A)   | (25.83) | (N/A)   | (0.05)   |
| SOR           | 0.0%   | 0.0%     | 0.0%   | 0.1%   | 0.0%       | 0.0%    | 0.0%    | 1.7%    | 0.0%     |
| SOR           | (N/A)  | (N/A)    | (N/A)  | (0.07) | (N/A)      | (N/A)   | (N/A)   | (2.76)  | (0.00)   |
| Multiple      | 1.6%   | 2.5%     | 1.8%   | 0.0%   | 12.8%      | 44.3%   | 0.0%    | 37.0%   | 37.5%    |
| 111111pic     | (0.32) | (0.75)   | (0.63) | (0.02) | (6.90)     | (22.57) | (N/A)   | (39.52) | (3.35)   |
| Invalid       | 0.1%   | 0.4%     | 0.0%   | 0.0%   | 0.0%       | 14.4%   | 0.0%    | 0.4%    | 0.2%     |
|               | (0.05) | (0.31)   | (N/A)  | (N/A)  | (N/A)      | (15.49) | (N/A)   | (0.57)  | (0.17)   |
| Missing       | 1.1%   | 0.7%     | 1.1%   | 0.0%   | 0.0%       | 0.0%    | 0.0%    | 0.0%    | 0.5%     |
| Missing       | (0.33) | (0.52)   | (0.52) | (N/A)  | (N/A)      | (N/A)   | (N/A)   | (N/A)   | (0.28)   |

**Combined Question with Detailed Checkboxes** 

|               |               |               | Questio       |                 | Reintervie    | w             |               |               |                |
|---------------|---------------|---------------|---------------|-----------------|---------------|---------------|---------------|---------------|----------------|
| Self-Response | White         | Hispanic      | Black         | Asian           | AIAN          | MENA          | NHPI          | SOR           | Multiple       |
| White         | 94.8%         | 0.0%          | 0.0%          | 0.0%            | 0.0%          | 0.0%          | 0.0%          | 0.0%          | 16.4%          |
|               | (1.29)        | (N/A)         | (N/A)         | (N/A)           | (N/A)         | (N/A)         | (N/A)         | (N/A)         | (4.07)         |
| Hispanic      | 0.0%          | 96.5%         | 0.0%          | 0.0%            | 0.0%          | 0.0%          | 0.0%          | 0.0%          | 32.9%          |
|               | (0.02)        | (1.48)        | (N/A)         | (N/A)           | (N/A)         | (N/A)         | (N/A)         | (N/A)         | (5.82)         |
| Black         | 0.0%          | 0.0%          | 80.4%         | 0.0%            | 0.0%          | 0.0%          | 0.0%          | 0.0%          | 3.7%           |
|               | (N/A)         | (N/A)         | (5.01)        | (N/A)           | (N/A)         | (N/A)         | (N/A)         | (N/A)         | (1.68)         |
| Asian         | 0.0%<br>(N/A) | 0.0%<br>(N/A) | 0.0%<br>(N/A) | 92.8%<br>(3.17) | 0.0%<br>(N/A) | 0.0%<br>(N/A) | 100.0% (0.00) | 0.0%<br>(N/A) | 3.2%<br>(2.57) |
| AIAN          | 0.0%          | 0.0%          | 0.0%          | 0.0%            | 42.0%         | 0.0%          | 0.0%          | 0.0%          | 3.5%           |
|               | (N/A)         | (N/A)         | (N/A)         | (N/A)           | (20.07)       | (N/A)         | (N/A)         | (N/A)         | (1.50)         |
| MENA          | 0.0%          | 0.0%          | 0.0%          | 0.0%            | 0.0%          | 100.0%        | 0.0%          | 0.0%          | 0.6%           |
|               | (N/A)         | (N/A)         | (N/A)         | (N/A)           | (N/A)         | (0.00)        | (N/A)         | (N/A)         | (0.45)         |
| NHPI          | 0.0%          | 0.0%          | 0.0%          | 0.0%            | 0.0%          | 0.0%          | 0.0%          | 0.0%          | 0.0%           |
|               | (N/A)         | (N/A)         | (N/A)         | (N/A)           | (N/A)         | (N/A)         | (N/A)         | (N/A)         | (N/A)          |
| SOR           | 0.0%          | 0.0%          | 0.0%          | 0.0%            | 0.0%          | 0.0%          | 0.0%          | 0.0%          | 0.0%           |
|               | (N/A)         | (N/A)         | (N/A)         | (N/A)           | (N/A)         | (N/A)         | (N/A)         | (N/A)         | (N/A)          |
| Multiple      | 5.0%          | 3.5%          | 16.1%         | 7.2%            | 58.0%         | 0.0%          | 0.0%          | 0.0%          | 39.6%          |
|               | (1.24)        | (1.48)        | (4.36)        | (3.17)          | (20.07)       | (N/A)         | (N/A)         | (N/A)         | (5.62)         |
| Invalid       | 0.0%          | 0.0%          | 0.0%          | 0.0%            | 0.0%          | 0.0%          | 0.0%          | 0.0%          | 0.0%           |
|               | (0.00)        | (N/A)         | (N/A)         | (N/A)           | (N/A)         | (N/A)         | (N/A)         | (N/A)         | (N/A)          |
| Missing       | 0.2%          | 0.0%          | 3.5%          | 0.0%            | 0.0%          | 0.0%          | 0.0%          | 0.0%          | 0.1%           |
|               | (0.17)        | (N/A)         | (3.07)        | (N/A)           | (N/A)         | (N/A)         | (N/A)         | (N/A)         | (0.09)         |

Table H60. Consistency Between Self-Response and Reinterview for Selected Multiple-Response Groups by Question Format for All Modes

|                                                         | White<br>and<br>Black | White<br>and<br>Hispanic | White<br>and<br>Asian | White<br>and<br>AIAN | Hispanic<br>and<br>Black | Black<br>and<br>AIAN | Hispanic<br>and<br>AIAN | White<br>and<br>MENA | White and Black and AIAN | White<br>and<br>Hispanic<br>and<br>AIAN |
|---------------------------------------------------------|-----------------------|--------------------------|-----------------------|----------------------|--------------------------|----------------------|-------------------------|----------------------|--------------------------|-----------------------------------------|
| Separate                                                | 66.6%                 | 24.7%                    | 71.4%                 | 49.3%                | 30.6%                    | 29.7%                | 16.6%                   | 56.8%                | 22.0%                    | 10.9%                                   |
| Question                                                | (8.63)                | (2.34)                   | (6.84)                | (3.59)               | (9.14)                   | (11.31)              | (7.01)                  | (9.92)               | (10.05)                  | (4.71)                                  |
| Combined<br>Question with<br>Write-In<br>Response Areas | 63.6%<br>(6.62)       | 33.5%<br>(2.23)          | 73.0%<br>(6.01)       | 41.7%<br>(2.84)      | 51.3%<br>(8.51)          | 21.2%<br>(5.71)      | 30.7%<br>(11.40)        | 44.2%<br>(8.04)      | 63.9%<br>(17.41)         | 34.5%<br>(7.19)                         |
| Combined Question with Detailed Checkboxes              | 71.6%                 | 37.2%                    | 76.2%                 | 49.3%                | 40.2%                    | 13.6%                | 38.6%                   | 68.9%                | 69.8%                    | 35.1%                                   |
|                                                         | (7.80)                | (2.74)                   | (6.39)                | (3.78)               | (12.57)                  | (7.23)               | (12.46)                 | (6.78)               | (13.19)                  | (11.53)                                 |

Source: 2015 National Content Test data. Note: Estimates are weighted with standard errors in parentheses.

Table H61. Consistency Between Self-Response and Reinterview for Selected Multiple-Response Groups by Question Format for Internet

|                                                         | White<br>and<br>Black | White<br>and<br>Hispanic | White<br>and<br>Asian | White<br>and<br>AIAN | Hispanic<br>and<br>Black | Black<br>and<br>AIAN | Hispanic<br>and<br>AIAN | White<br>and<br>MENA | White<br>and<br>Black<br>and<br>AIAN | White<br>and<br>Hispanic<br>and<br>AIAN |
|---------------------------------------------------------|-----------------------|--------------------------|-----------------------|----------------------|--------------------------|----------------------|-------------------------|----------------------|--------------------------------------|-----------------------------------------|
| Separate                                                | 67.5%                 | 22.3%                    | 71.1%                 | 53.9%                | 27.6%                    | 45.8%                | 21.1%                   | 59.7%                | 21.0%                                | 13.2%                                   |
| Question                                                | (9.56)                | (2.62)                   | (7.53)                | (4.57)               | (8.41)                   | (16.57)              | (10.33)                 | (9.18)               | (12.99)                              | (5.58)                                  |
| Combined<br>Question with<br>Write-In<br>Response Areas | 71.7%<br>(8.01)       | 34.7%<br>(3.24)          | 80.1%<br>(6.19)       | 53.0%<br>(3.87)      | 59.9%<br>(11.58)         | 21.6%<br>(13.39)     | 49.8%<br>(14.98)        | 50.7%<br>(9.66)      | 75.3%<br>(12.94)                     | 31.4%<br>(8.10)                         |
| Combined Question with Detailed Checkboxes              | 71.0%                 | 38.8%                    | 76.0%                 | 44.7%                | 40.6%                    | 16.6%                | 59.2%                   | 72.3%                | 81.5%                                | 38.7%                                   |
|                                                         | (9.24)                | (3.17)                   | (7.04)                | (4.29)               | (14.92)                  | (11.78)              | (14.66)                 | (7.32)               | (10.65)                              | (13.22)                                 |

Table H62. Consistency Between Self-Response and Reinterview for Selected Multiple-Response Groups by Question Format for TQA

|                                                | White<br>and<br>Black | White<br>and<br>Hispanic | White<br>and<br>Asian | White<br>and<br>AIAN | Hispanic<br>and<br>Black | Black<br>and<br>AIAN | Hispanic<br>and<br>AIAN | White<br>and<br>MENA | White<br>and<br>Black<br>and<br>AIAN | White<br>and<br>Hispanic<br>and<br>AIAN |
|------------------------------------------------|-----------------------|--------------------------|-----------------------|----------------------|--------------------------|----------------------|-------------------------|----------------------|--------------------------------------|-----------------------------------------|
| Separate                                       | 85.2%                 | 21.7%                    | 1.1%                  | 49.1%                | 56.2%                    | 15.7%                | 16.1%                   | 100.0%               | 50.9%                                | 0.0%                                    |
| Question                                       | (20.36)               | (5.06)                   | (2.93)                | (7.57)               | (48.40)                  | (10.60)              | (32.68)                 | (0.0)                | (35.76)                              | (N/A)                                   |
| Combined Question with Write-In Response Areas | 68.6%                 | 34.0%                    | 57.8%                 | 37.0%                | 0.0%                     | 32.5%                | 0.0%                    | 55.7%                | 100.0%                               | 12.5%                                   |
|                                                | (22.71)               | (5.64)                   | (56.74)               | (9.75)               | (N/A)                    | (20.91)              | (N/A)                   | (23.51)              | (0.00)                               | (13.05)                                 |
| Combined Question with Detailed Checkboxes     | 73.0%<br>(55.02)      | 36.5%<br>(6.80)          | 100.0% (0.00)         | 74.4%<br>(6.56)      | 3.3%<br>(13.72)          | 7.2%<br>(5.79)       | 65.6%<br>(39.07)        | 42.6%<br>(33.37)     | 26.7%<br>(24.92)                     | 10.3%<br>(27.95)                        |

Source: 2015 National Content Test data. Note: Estimates are weighted with standard errors in parentheses. Estimates in red have a cell count of 10 or fewer.

Table H63. Consistency Between Self-Response and Reinterview for Selected Multiple-Response Groups by Question Format for Paper

|                                                            | White<br>and<br>Black | White<br>and<br>Hispanic | White<br>and<br>Asian | White<br>and<br>AIAN | Hispanic<br>and<br>Black | Black<br>and<br>AIAN | Hispanic<br>and<br>AIAN | White<br>and<br>MENA | White<br>and<br>Black<br>and<br>AIAN | White<br>and<br>Hispanic<br>and<br>AIAN |
|------------------------------------------------------------|-----------------------|--------------------------|-----------------------|----------------------|--------------------------|----------------------|-------------------------|----------------------|--------------------------------------|-----------------------------------------|
| Separate                                                   | 51.3%                 | 32.8%                    | 93.1%                 | 32.3%                | 33.5%                    | 1.0%                 | 5.7%                    | 46.2%                | 1.1%                                 | 0.0%                                    |
| Question                                                   | (29.32)               | (5.15)                   | (6.96)                | (7.83)               | (36.07)                  | (1.45)               | (6.51)                  | (42.51)              | (1.62)                               | (N/A)                                   |
| Combined<br>Question with<br>Write-In<br>Response<br>Areas | 44.7%<br>(22.37)      | 31.6%<br>(4.21)          | 57.9%<br>(11.67)      | 19.7%<br>(4.32)      | 39.0%<br>(18.74)         | 17.9%<br>(8.84)      | 7.7%<br>(4.02)          | 28.6%<br>(12.46)     | 35.6%<br>(65.07)                     | 48.9%<br>(23.96)                        |
| Combined Question with Detailed Checkboxes                 | 75.3%                 | 26.3%                    | 62.9%                 | 44.1%                | 51.2%                    | 11.2%                | 3.7%                    | 25.2%                | 19.5%                                | 27.1%                                   |
|                                                            | (18.42)               | (8.26)                   | (24.89)               | (11.93)              | (51.46)                  | (13.50)              | (5.34)                  | (30.65)              | (82.00)                              | (38.33)                                 |

Table H64. Self-Response Compared to Reinterview for Selected Multiple-Response Groups by Question Format for All Modes

**Separate Questions Approach** 

|                            |                              |                                 |                              | Reinterview          |                                 |                    |                    |
|----------------------------|------------------------------|---------------------------------|------------------------------|----------------------|---------------------------------|--------------------|--------------------|
| Self-Response              | White<br><i>and</i><br>Black | White<br><i>and</i><br>Hispanic | White<br><i>and</i><br>Asian | White<br>and<br>AIAN | Hispanic<br><i>and</i><br>Black | Other combinations | Single<br>response |
| White and Black            | 66.6% (8.63)                 | 0.0% (N/A)                      | 0.0% (N/A)                   | 0.0% (N/A)           | 0.0% (N/A)                      | 2.7% (1.10)        | 0.1% (0.03)        |
| White and Hispanic         | 0.0% (N/A)                   | 24.7% (2.34)                    | 0.0% (N/A)                   | 0.1% (0.05)          | 0.0% (N/A)                      | 1.9% (0.76)        | 0.8% (0.11)        |
| White and Asian            | 0.0% (N/A)                   | 0.0% (N/A)                      | 71.4% (6.84)                 | 0.0% (N/A)           | 0.0% (N/A)                      | 4.0% (1.65)        | 0.1% (0.03)        |
| White and AIAN             | 0.0% (N/A)                   | 0.0% (0.05)                     | 0.0% (N/A)                   | 49.3% (3.59)         | 0.0% (N/A)                      | 1.1% (0.48)        | 1.9% (0.21)        |
| Hispanic and Black         | 0.0% (N/A)                   | 0.0% (0.01)                     | 0.0% (N/A)                   | 0.0% (N/A)           | 30.6% (9.14)                    | 0.5% (0.25)        | 0.1% (0.02)        |
| Hispanic and SOR           | 0.1% (0.06)                  | 13.3% (1.58)                    | 0.0% (N/A)                   | 0.0% (N/A)           | 0.9% (0.70)                     | 4.2% (1.50)        | 3.2% (0.20)        |
| White and Hispanic and SOR | 0.0% (N/A)                   | 42.4% (2.76)                    | 0.0% (N/A)                   | 0.0% (N/A)           | 1.7% (1.71)                     | 2.3% (0.80)        | 1.3% (0.13)        |
| Other combinations         | 5.7% (3.00)                  | 7.3% (1.31)                     | 6.9% (4.53)                  | 5.0% (1.76)          | 54.7% (9.70)                    | 52.6% (3.21)       | 1.8% (0.12)        |
| Single response            | 25.7% (8.28)                 | 12.0% (1.80)                    | 21.7% (6.41)                 | 44.6% (3.56)         | 11.4% (4.91)                    | 29.7% (3.61)       | 89.9% (0.34)       |
| Missing                    | 1.9% (1.90)                  | 0.2% (0.11)                     | 0.0% (N/A)                   | 0.0% (N/A)           | 0.6% (0.64)                     | 0.0% (N/A)         | 0.5% (0.10)        |
| Invalid                    | 0.0% (N/A)                   | 0.0% (0.04)                     | 0.0% (0.02)                  | 1.1% (0.98)          | 0.0% (N/A)                      | 1.1% (0.71)        | 0.4% (0.07)        |

Source: 2015 National Content Test data. Note: Estimates are weighted with standard errors in parentheses. Estimates in red have a cell count of 10 or fewer.

**Combined Question with Write-In Response Areas** 

|                    |                       | 2222                            | tion with vvii               | Reinterview    | <u> </u>                        |                    |                    |
|--------------------|-----------------------|---------------------------------|------------------------------|----------------|---------------------------------|--------------------|--------------------|
| Self-Response      | White<br>and<br>Black | White<br><i>and</i><br>Hispanic | White<br><i>and</i><br>Asian | White and AIAN | Hispanic<br><i>and</i><br>Black | Other combinations | Single<br>response |
| White and Black    | 63.6% (6.62)          | 0.0% (N/A)                      | 0.0% (N/A)                   | 0.0% (N/A)     | 0.0% (N/A)                      | 2.0% (1.19)        | 0.2% (0.04)        |
| White and Hispanic | 0.0% (N/A)            | 33.5% (2.23)                    | 0.0% (N/A)                   | 0.1% (0.13)    | 0.0% (N/A)                      | 3.8% (1.27)        | 0.6% (0.08)        |
| White and Asian    | 0.0% (N/A)            | 0.0% (N/A)                      | 73.0% (6.01)                 | 0.0% (0.05)    | 0.0% (N/A)                      | 2.9% (0.86)        | 0.1% (0.03)        |
| White and AIAN     | 0.0% (N/A)            | 0.7% (0.74)                     | 0.0% (N/A)                   | 41.7% (2.84)   | 0.0% (N/A)                      | 1.2% (0.45)        | 2.1% (0.16)        |
| Hispanic and Black | 0.0% (N/A)            | 0.0% (N/A)                      | 0.0% (N/A)                   | 0.0% (N/A)     | 51.3% (8.51)                    | 0.4% (0.34)        | 0.0% (0.02)        |
| Other combinations | 17.2% (8.86)          | 3.5% (0.93)                     | 4.5% (1.80)                  | 5.5% (1.13)    | 3.1% (3.01)                     | 47.2% (3.20)       | 1.2% (0.12)        |
| Single response    | 18.1% (5.79)          | 61.9% (2.26)                    | 21.9% (6.05)                 | 51.5% (2.81)   | 45.6% (8.45)                    | 41.6% (3.30)       | 95.3% (0.21)       |
| Missing            | 1.1% (1.12)           | 0.1% (0.06)                     | 0.0% (N/A)                   | 0.0% (0.01)    | 0.0% (N/A)                      | 0.7% (0.42)        | 0.5% (0.10)        |
| Invalid            | 0.0% (N/A)            | 0.2% (0.13)                     | 0.7% (0.68)                  | 1.1% (0.70)    | 0.0% (N/A)                      | 0.1% (0.06)        | 0.1% (0.02)        |

### **Combined Question with Detailed Checkboxes**

|                    |                       |                                 |                              | Reinterview          |                                 |                    |                    |
|--------------------|-----------------------|---------------------------------|------------------------------|----------------------|---------------------------------|--------------------|--------------------|
| Self-Response      | White<br>and<br>Black | White<br><i>and</i><br>Hispanic | White<br><i>and</i><br>Asian | White<br>and<br>AIAN | Hispanic<br><i>and</i><br>Black | Other combinations | Single<br>response |
| White and Black    | 71.6% (7.80)          | 0.0% (N/A)                      | 0.0% (N/A)                   | 0.1% (0.14)          | 0.0% (N/A)                      | 2.6% (1.37)        | 0.2% (0.07)        |
| White and Hispanic | 0.0% (N/A)            | 37.2% (2.74)                    | 0.0% (0.03)                  | 0.3% (0.31)          | 0.2% (0.23)                     | 2.4% (0.74)        | 0.5% (0.10)        |
| White and Asian    | 0.0% (N/A)            | 0.0% (N/A)                      | 76.2% (6.39)                 | 0.0% (N/A)           | 0.0% (N/A)                      | 1.4% (0.60)        | 0.2% (0.06)        |
| White and AIAN     | 0.0% (N/A)            | 0.0% (N/A)                      | 0.0% (N/A)                   | 49.3% (3.78)         | 0.0% (N/A)                      | 2.5% (1.05)        | 1.5% (0.19)        |
| Hispanic and Black | 0.0% (N/A)            | 0.0% (N/A)                      | 0.0% (N/A)                   | 0.0% (N/A)           | 40.2% (12.57)                   | 1.1% (0.79)        | 0.1% (0.02)        |
| Other combinations | 4.3% (1.94)           | 2.6% (0.68)                     | 6.9% (4.01)                  | 3.6% (1.21)          | 19.6% (18.14)                   | 52.9% (3.58)       | 1.2% (0.14)        |
| Single response    | 24.1% (7.32)          | 59.9% (2.72)                    | 16.4% (4.17)                 | 46.4% (3.63)         | 40.0% (11.33)                   | 36.7% (3.16)       | 96.0% (0.30)       |
| Missing            | 0.0% (N/A)            | 0.1% (0.05)                     | 0.5% (0.52)                  | 0.0% (N/A)           | 0.0% (N/A)                      | 0.0% (N/A)         | 0.3% (0.08)        |
| Invalid            | 0.0% (N/A)            | 0.3% (0.25)                     | 0.0% (N/A)                   | 0.2% (0.24)          | 0.0% (N/A)                      | 0.4% (0.29)        | 0.1% (0.02)        |

Table H65. Self-Response Compared to Reinterview for Selected Multiple-Response Groups by Question Format for Internet

**Separate Questions Approach** 

|                            |                              | -                        |                       | Reinterview          |                          |                    |                    |
|----------------------------|------------------------------|--------------------------|-----------------------|----------------------|--------------------------|--------------------|--------------------|
| Self-Response              | White<br><i>and</i><br>Black | White<br>and<br>Hispanic | White<br>and<br>Asian | White<br>and<br>AIAN | Hispanic<br>and<br>Black | Other combinations | Single<br>response |
| White and Black            | 67.5% (9.56)                 | 0.0% (N/A)               | 0.0% (N/A)            | 0.0% (N/A)           | 0.0% (N/A)               | 2.9% (1.39)        | 0.1% (0.03)        |
| White and Hispanic         | 0.0% (N/A)                   | 22.3% (2.62)             | 0.0% (N/A)            | 0.0% (N/A)           | 0.0% (N/A)               | 1.8% (0.86)        | 0.5% (0.10)        |
| White and Asian            | 0.0% (N/A)                   | 0.0% (N/A)               | 71.1% (7.53)          | 0.0% (N/A)           | 0.0% (N/A)               | 5.3% (2.21)        | 0.1% (0.03)        |
| White and AIAN             | 0.0% (N/A)                   | 0.1% (0.07)              | 0.0% (N/A)            | 53.9% (4.57)         | 0.0% (N/A)               | 1.0% (0.57)        | 2.2% (0.26)        |
| Hispanic and Black         | 0.0% (N/A)                   | 0.0% (N/A)               | 0.0% (N/A)            | 0.0% (N/A)           | 27.6% (8.41)             | 0.6% (0.35)        | 0.0% (0.01)        |
| Hispanic and SOR           | 0.0% (N/A)                   | 14.6% (2.31)             | 0.0% (N/A)            | 0.0% (N/A)           | 1.3% (0.97)              | 4.5% (1.90)        | 3.3% (0.25)        |
| White and Hispanic and SOR | 0.0% (N/A)                   | 47.0% (3.04)             | 0.0% (N/A)            | 0.0% (N/A)           | 0.0% (N/A)               | 2.7% (1.07)        | 1.2% (0.12)        |
| Other combinations         | 9.4% (4.61)                  | 9.8% (2.01)              | 5.7% (4.82)           | 1.3% (0.70)          | 61.7% (9.87)             | 55.4% (4.03)       | 1.8% (0.14)        |
| Single response            | 20.0% (8.27)                 | 6.2% (1.53)              | 23.2% (7.25)          | 43.3% (3.97)         | 9.4% (4.97)              | 25.0% (3.62)       | 90.1% (0.39)       |
| Missing                    | 3.0% (3.10)                  | 0.0% (0.00)              | 0.0% (N/A)            | 0.0% (N/A)           | 0.0% (N/A)               | 0.0% (N/A)         | 0.3% (0.10)        |
| Invalid                    | 0.0% (N/A)                   | 0.1% (0.06)              | 0.0% (0.03)           | 1.5% (1.46)          | 0.0% (N/A)               | 0.7% (0.49)        | 0.4% (0.08)        |

Source: 2015 National Content Test data. Note: Estimates are weighted with standard errors in parentheses. Estimates in red have a cell count of 10 or fewer.

**Combined Question with Write-In Response Areas** 

|                    |                              |                          |                              | Reinterview          |                                 |                    |                    |
|--------------------|------------------------------|--------------------------|------------------------------|----------------------|---------------------------------|--------------------|--------------------|
| Self-Response      | White<br><i>and</i><br>Black | White<br>and<br>Hispanic | White<br><i>and</i><br>Asian | White<br>and<br>AIAN | Hispanic<br><i>and</i><br>Black | Other combinations | Single<br>response |
| White and Black    | 71.7% (8.01)                 | 0.0% (N/A)               | 0.0% (N/A)                   | 0.0% (N/A)           | 0.0% (N/A)                      | 1.7% (1.16)        | 0.1% (0.05)        |
| White and Hispanic | 0.0% (N/A)                   | 34.7% (3.24)             | 0.0% (N/A)                   | 0.2% (0.21)          | 0.0% (N/A)                      | 5.6% (2.18)        | 0.6% (0.10)        |
| White and Asian    | 0.0% (N/A)                   | 0.0% (N/A)               | 80.1% (6.19)                 | 0.0% (N/A)           | 0.0% (N/A)                      | 3.0% (1.04)        | 0.1% (0.03)        |
| White and AIAN     | 0.0% (N/A)                   | 1.3% (1.28)              | 0.0% (N/A)                   | 53.0% (3.87)         | 0.0% (N/A)                      | 1.0% (0.42)        | 2.9% (0.23)        |
| Hispanic and Black | 0.0% (N/A)                   | 0.0% (N/A)               | 0.0% (N/A)                   | 0.0% (N/A)           | 59.9% (11.58)                   | 0.0% (N/A)         | 0.0% (0.03)        |
| Other combinations | 11.3% (6.24)                 | 5.4% (1.58)              | 4.8% (2.41)                  | 5.7% (1.56)          | 5.1% (4.99)                     | 55.4% (3.82)       | 1.4% (0.15)        |
| Single response    | 17.0% (7.14)                 | 58.3% (3.12)             | 14.1% (5.85)                 | 39.7% (3.74)         | 35.0% (11.57)                   | 32.6% (3.28)       | 94.6% (0.31)       |
| Missing            | 0.0% (N/A)                   | 0.0% (N/A)               | 0.0% (N/A)                   | 0.0% (N/A)           | 0.0% (N/A)                      | 0.6% (0.56)        | 0.2% (0.12)        |
| Invalid            | 0.0% (N/A)                   | 0.3% (0.20)              | 1.0% (1.00)                  | 1.4% (1.12)          | 0.0% (N/A)                      | 0.1% (0.10)        | 0.1% (0.03)        |

# **Combined Question with Detailed Checkboxes**

|                    |                              |                          |                              | Reinterview          |                                 |                    |                    |
|--------------------|------------------------------|--------------------------|------------------------------|----------------------|---------------------------------|--------------------|--------------------|
| Self-Response      | White<br><i>and</i><br>Black | White<br>and<br>Hispanic | White<br><i>and</i><br>Asian | White<br>and<br>AIAN | Hispanic<br><i>and</i><br>Black | Other combinations | Single<br>response |
| White and Black    | 71.0% (9.24)                 | 0.0% (N/A)               | 0.0% (N/A)                   | 0.0% (N/A)           | 0.0% (N/A)                      | 2.3% (1.61)        | 0.1% (0.04)        |
| White and Hispanic | 0.0% (N/A)                   | 38.8% (3.17)             | 0.0% (N/A)                   | 0.0% (N/A)           | 0.0% (N/A)                      | 2.6% (0.91)        | 0.3% (0.07)        |
| White and Asian    | 0.0% (N/A)                   | 0.0% (N/A)               | 76.0% (7.04)                 | 0.0% (N/A)           | 0.0% (N/A)                      | 1.7% (0.74)        | 0.2% (0.07)        |
| White and AIAN     | 0.0% (N/A)                   | 0.0% (N/A)               | 0.0% (N/A)                   | 44.7% (4.29)         | 0.0% (N/A)                      | 2.7% (1.30)        | 1.5% (0.19)        |
| Hispanic and Black | 0.0% (N/A)                   | 0.0% (N/A)               | 0.0% (N/A)                   | 0.0% (N/A)           | 40.6% (14.92)                   | 1.4% (0.99)        | 0.0% (0.00)        |
| Other combinations | 5.0% (2.47)                  | 3.0% (0.84)              | 7.9% (4.75)                  | 3.7% (1.51)          | 22.5% (20.86)                   | 56.3% (4.20)       | 1.2% (0.16)        |
| Single response    | 24.0% (8.39)                 | 57.7% (3.16)             | 15.5% (4.36)                 | 51.2% (4.35)         | 36.9% (12.24)                   | 32.7% (3.70)       | 96.4% (0.27)       |
| Missing            | 0.0% (N/A)                   | 0.1% (0.06)              | 0.6% (0.62)                  | 0.0% (N/A)           | 0.0% (N/A)                      | 0.0% (N/A)         | 0.2% (0.08)        |
| Invalid            | 0.0% (N/A)                   | 0.4% (0.33)              | 0.0% (N/A)                   | 0.3% (0.32)          | 0.0% (N/A)                      | 0.3% (0.27)        | 0.1% (0.02)        |

Table H66. Self-Response Compared to Reinterview for Selected Multiple-Response Groups by Question Format for TQA

**Separate Questions Approach** 

|                            |                       | -                               |                              | Reinterview          |                                 |                    |                    |
|----------------------------|-----------------------|---------------------------------|------------------------------|----------------------|---------------------------------|--------------------|--------------------|
| Self-Response              | White<br>and<br>Black | White<br><i>and</i><br>Hispanic | White<br><i>and</i><br>Asian | White<br>and<br>AIAN | Hispanic<br><i>and</i><br>Black | Other combinations | Single<br>response |
| White and Black            | 85.2% (20.36)         | 0.0% (N/A)                      | 0.0% (N/A)                   | 0.0% (N/A)           | 0.0% (N/A)                      | 2.0% (2.06)        | 0.1% (0.09)        |
| White and Hispanic         | 0.0% (N/A)            | 21.7% (5.06)                    | 0.0% (N/A)                   | 0.4% (0.36)          | 0.0% (N/A)                      | 0.0% (N/A)         | 1.0% (0.35)        |
| White and Asian            | 0.0% (N/A)            | 0.0% (N/A)                      | 1.1% (2.93)                  | 0.0% (N/A)           | 0.0% (N/A)                      | 0.0% (N/A)         | 0.0% (N/A)         |
| White and AIAN             | 0.0% (N/A)            | 0.0% (N/A)                      | 0.0% (N/A)                   | 49.1% (7.57)         | 0.0% (N/A)                      | 4.1% (3.39)        | 2.0% (0.54)        |
| Hispanic and Black         | 0.0% (N/A)            | 0.0% (N/A)                      | 0.0% (N/A)                   | 0.0% (N/A)           | 56.2% (48.40)                   | 0.0% (N/A)         | 0.2% (0.16)        |
| Hispanic and SOR           | 0.0% (N/A)            | 10.8% (3.43)                    | 0.0% (N/A)                   | 0.0% (N/A)           | 0.0% (N/A)                      | 6.9% (3.78)        | 2.3% (0.50)        |
| White and Hispanic and SOR | 0.0% (N/A)            | 52.5% (6.74)                    | 0.0% (N/A)                   | 0.0% (N/A)           | 28.5% (39.56)                   | 2.0% (2.05)        | 2.4% (0.74)        |
| Other combinations         | 0.0% (N/A)            | 5.2% (2.50)                     | 72.7% (73.97)                | 20.7% (9.20)         | 1.3% (1.90)                     | 35.0% (10.00)      | 1.6% (0.31)        |
| Single response            | 14.8% (20.36)         | 9.8% (5.09)                     | 26.3% (71.29)                | 29.3% (6.91)         | 14.0% (20.11)                   | 49.9% (9.89)       | 90.1% (1.16)       |
| Missing                    | 0.0% (N/A)            | 0.0% (N/A)                      | 0.0% (N/A)                   | 0.0% (N/A)           | 0.0% (N/A)                      | 0.0% (N/A)         | 0.1% (0.05)        |
| Invalid                    | 0.0% (N/A)            | 0.0% (N/A)                      | 0.0% (N/A)                   | 0.5% (0.52)          | 0.0% (N/A)                      | 0.0% (N/A)         | 0.1% (0.13)        |

Source: 2015 National Content Test data. Note: Estimates are weighted with standard errors in parentheses. Estimates in red have a cell count of 10 or fewer.

#### **Combined Question with Write-In Response Areas**

|                    |                              |                                 |                              | Reinterview          |                                 |                    |                    |
|--------------------|------------------------------|---------------------------------|------------------------------|----------------------|---------------------------------|--------------------|--------------------|
| Self-Response      | White<br><i>and</i><br>Black | White<br><i>and</i><br>Hispanic | White<br><i>and</i><br>Asian | White<br>and<br>AIAN | Hispanic<br><i>and</i><br>Black | Other combinations | Single<br>response |
| White and Black    | 68.6% (22.71)                | 0.0% (N/A)                      | 0.0% (N/A)                   | 0.0% (N/A)           | 0.0% (N/A)                      | 0.0% (N/A)         | 0.1% (0.06)        |
| White and Hispanic | 0.0% (N/A)                   | 34.0% (5.64)                    | 0.0% (N/A)                   | 0.0% (N/A)           | 0.0% (N/A)                      | 1.2% (0.89)        | 0.5% (0.18)        |
| White and Asian    | 0.0% (N/A)                   | 0.0% (N/A)                      | 57.8% (56.74)                | 0.0% (N/A)           | 0.0% (N/A)                      | 0.0% (N/A)         | 0.0% (N/A)         |
| White and AIAN     | 0.0% (N/A)                   | 0.0% (N/A)                      | 0.0% (N/A)                   | 37.0% (9.75)         | 0.0% (N/A)                      | 4.7% (3.19)        | 3.3% (0.88)        |
| Hispanic and Black | 0.0% (N/A)                   | 0.0% (N/A)                      | 0.0% (N/A)                   | 0.0% (N/A)           | 0.0% (N/A)                      | 1.2% (1.27)        | 0.0% (N/A)         |
| Other combinations | 0.0% (N/A)                   | 3.8% (3.45)                     | 0.0% (N/A)                   | 13.9% (5.14)         | 0.0% (N/A)                      | 24.6% (9.10)       | 2.1% (0.48)        |
| Single response    | 31.4% (22.71)                | 62.2% (6.73)                    | 42.2% (56.74)                | 49.1% (9.26)         | 100.0% (0.00)                   | 68.3% (10.18)      | 93.8% (0.94)       |
| Missing            | 0.0% (N/A)                   | 0.0% (N/A)                      | 0.0% (N/A)                   | 0.0% (N/A)           | 0.0% (N/A)                      | 0.0% (N/A)         | 0.1% (0.05)        |
| Invalid            | 0.0% (N/A)                   | 0.0% (N/A)                      | 0.0% (N/A)                   | 0.0% (N/A)           | 0.0% (N/A)                      | 0.0% (N/A)         | 0.1% (0.07)        |

### **Combined Question with Detailed Checkboxes**

|                    |                              |                                 |                              | Reinterview          |                                 |                    |                    |
|--------------------|------------------------------|---------------------------------|------------------------------|----------------------|---------------------------------|--------------------|--------------------|
| Self-Response      | White<br><i>and</i><br>Black | White<br><i>and</i><br>Hispanic | White<br><i>and</i><br>Asian | White<br>and<br>AIAN | Hispanic<br><i>and</i><br>Black | Other combinations | Single<br>response |
| White and Black    | 73.0% (55.02)                | 0.0% (N/A)                      | 0.0% (N/A)                   | 0.9% (0.90)          | 0.0% (N/A)                      | 6.4% (5.38)        | 0.0% (0.04)        |
| White and Hispanic | 0.0% (N/A)                   | 36.5% (6.80)                    | 0.0% (N/A)                   | 0.0% (N/A)           | 5.7% (23.82)                    | 0.8% (0.72)        | 0.4% (0.17)        |
| White and Asian    | 0.0% (N/A)                   | 0.0% (N/A)                      | 100.0% (0.00)                | 0.0% (N/A)           | 0.0% (N/A)                      | 0.0% (N/A)         | 0.1% (0.06)        |
| White and AIAN     | 0.0% (N/A)                   | 0.0% (N/A)                      | 0.0% (N/A)                   | 74.4% (6.56)         | 0.0% (N/A)                      | 0.7% (0.71)        | 2.9% (0.57)        |
| Hispanic and Black | 0.0% (N/A)                   | 0.0% (N/A)                      | 0.0% (N/A)                   | 0.0% (N/A)           | 3.3% (13.72)                    | 0.0% (N/A)         | 0.0% (N/A)         |
| Other combinations | 0.0% (N/A)                   | 0.0% (N/A)                      | 0.0% (N/A)                   | 4.0% (2.14)          | 0.0% (N/A)                      | 52.0% (11.34)      | 1.0% (0.25)        |
| Single response    | 27.0% (55.02)                | 63.5% (6.80)                    | 0.0% (N/A)                   | 20.7% (6.11)         | 91.0% (37.01)                   | 38.3% (10.58)      | 95.4% (0.65)       |
| Missing            | 0.0% (N/A)                   | 0.0% (N/A)                      | 0.0% (N/A)                   | 0.0% (N/A)           | 0.0% (N/A)                      | 0.0% (N/A)         | 0.1% (0.08)        |
| Invalid            | 0.0% (N/A)                   | 0.0% (N/A)                      | 0.0% (N/A)                   | 0.0% (N/A)           | 0.0% (N/A)                      | 1.8% (1.86)        | 0.1% (0.04)        |

Table H67. Self-Response Compared to Reinterview for Selected Multiple-Response Groups by Question Format for Paper

**Separate Questions Approach** 

|                            |                       |                                 |                              | Reinterview          |                                 |                    |                    |
|----------------------------|-----------------------|---------------------------------|------------------------------|----------------------|---------------------------------|--------------------|--------------------|
| Self-Response              | White<br>and<br>Black | White<br><i>and</i><br>Hispanic | White<br><i>and</i><br>Asian | White<br>and<br>AIAN | Hispanic<br><i>and</i><br>Black | Other combinations | Single<br>response |
| White and Black            | 51.3% (29.32)         | 0.0% (N/A)                      | 0.0% (N/A)                   | 0.0% (N/A)           | 0.0% (N/A)                      | 1.9% (1.91)        | 0.2% (0.10)        |
| White and Hispanic         | 0.0% (N/A)            | 32.8% (5.15)                    | 0.0% (N/A)                   | 0.0% (N/A)           | 0.0% (N/A)                      | 2.7% (2.02)        | 1.7% (0.47)        |
| White and Asian            | 0.0% (N/A)            | 0.0% (N/A)                      | 93.1% (6.96)                 | 0.0% (N/A)           | 0.0% (N/A)                      | 0.2% (0.20)        | 0.2% (0.13)        |
| White and AIAN             | 0.0% (N/A)            | 0.0% (N/A)                      | 0.0% (N/A)                   | 32.3% (7.83)         | 0.0% (N/A)                      | 0.0% (N/A)         | 0.4% (0.24)        |
| Hispanic and Black         | 0.0% (N/A)            | 0.0% (0.04)                     | 0.0% (N/A)                   | 0.0% (N/A)           | 33.5% (36.07)                   | 0.0% (N/A)         | 0.2% (0.09)        |
| Hispanic and SOR           | 0.2% (0.28)           | 10.7% (2.63)                    | 0.0% (N/A)                   | 0.0% (N/A)           | 0.0% (N/A)                      | 2.0% (1.54)        | 3.2% (0.57)        |
| White and Hispanic and SOR | 0.0% (N/A)            | 24.8% (6.14)                    | 0.0% (N/A)                   | 0.0% (N/A)           | 0.0% (N/A)                      | 0.7% (0.51)        | 1.2% (0.26)        |
| Other combinations         | 0.0% (N/A)            | 1.4% (0.74)                     | 0.0% (N/A)                   | 6.1% (4.64)          | 46.7% (39.41)                   | 48.7% (12.29)      | 1.7% (0.48)        |
| Single response            | 48.5% (29.42)         | 29.6% (5.44)                    | 6.9% (6.96)                  | 61.6% (7.98)         | 17.0% (20.01)                   | 40.5% (12.93)      | 88.8% (0.98)       |
| Missing                    | 0.0% (N/A)            | 0.7% (0.49)                     | 0.0% (N/A)                   | 0.0% (N/A)           | 2.8% (3.52)                     | 0.0% (N/A)         | 1.8% (0.43)        |
| Invalid                    | 0.0% (N/A)            | 0.0% (N/A)                      | 0.0% (N/A)                   | 0.0% (N/A)           | 0.0% (N/A)                      | 3.3% (3.43)        | 0.5% (0.23)        |

Source: 2015 National Content Test data. Note: Estimates are weighted with standard errors in parentheses. Estimates in red have a cell count of 10 or fewer.

**Combined Question with Write-In Response Areas** 

|                    |                              |                                 |                              | Reinterview          |                                 |                    |                    |
|--------------------|------------------------------|---------------------------------|------------------------------|----------------------|---------------------------------|--------------------|--------------------|
| Self-Response      | White<br><i>and</i><br>Black | White<br><i>and</i><br>Hispanic | White<br><i>and</i><br>Asian | White<br>and<br>AIAN | Hispanic<br><i>and</i><br>Black | Other combinations | Single<br>response |
| White and Black    | 44.7% (22.37)                | 0.0% (N/A)                      | 0.0% (N/A)                   | 0.0% (N/A)           | 0.0% (N/A)                      | 2.9% (2.94)        | 0.2% (0.09)        |
| White and Hispanic | 0.0% (N/A)                   | 31.6% (4.21)                    | 0.0% (N/A)                   | 0.1% (0.08)          | 0.0% (N/A)                      | 1.2% (0.82)        | 0.5% (0.12)        |
| White and Asian    | 0.0% (N/A)                   | 0.0% (N/A)                      | 57.9% (11.67)                | 0.2% (0.17)          | 0.0% (N/A)                      | 3.3% (1.88)        | 0.1% (0.06)        |
| White and AIAN     | 0.0% (N/A)                   | 0.0% (N/A)                      | 0.0% (N/A)                   | 19.7% (4.32)         | 0.0% (N/A)                      | 1.0% (0.75)        | 0.3% (0.14)        |
| Hispanic and Black | 0.0% (N/A)                   | 0.0% (N/A)                      | 0.0% (N/A)                   | 0.0% (N/A)           | 39.0% (18.74)                   | 1.0% (0.99)        | 0.0% (0.00)        |
| Other combinations | 33.7% (31.04)                | 0.4% (0.38)                     | 4.6% (3.48)                  | 1.9% (1.08)          | 0.0% (N/A)                      | 37.0% (5.11)       | 0.6% (0.14)        |
| Single response    | 17.9% (9.97)                 | 67.6% (4.21)                    | 37.6% (11.67)                | 77.4% (4.58)         | 61.0% (18.74)                   | 52.5% (5.62)       | 97.0% (0.34)       |
| Missing            | 3.7% (4.31)                  | 0.3% (0.17)                     | 0.0% (N/A)                   | 0.0% (0.02)          | 0.0% (N/A)                      | 1.0% (0.80)        | 1.0% (0.25)        |
| Invalid            | 0.0% (N/A)                   | 0.2% (0.19)                     | 0.0% (N/A)                   | 0.7% (0.73)          | 0.0% (N/A)                      | 0.1% (0.05)        | 0.1% (0.05)        |

# **Combined Question with Detailed Checkboxes**

|                    |                              |                                 |                              | Reinterview          |                                 |                    |                    |
|--------------------|------------------------------|---------------------------------|------------------------------|----------------------|---------------------------------|--------------------|--------------------|
| Self-Response      | White<br><i>and</i><br>Black | White<br><i>and</i><br>Hispanic | White<br><i>and</i><br>Asian | White<br>and<br>AIAN | Hispanic<br><i>and</i><br>Black | Other combinations | Single<br>response |
| White and Black    | 75.3% (18.42)                | 0.0% (N/A)                      | 0.0% (N/A)                   | 0.0% (N/A)           | 0.0% (N/A)                      | 0.2% (0.13)        | 1.6% (0.65)        |
| White and Hispanic | 0.0% (N/A)                   | 26.3% (8.26)                    | 0.2% (0.28)                  | 4.0% (4.00)          | 0.0% (N/A)                      | 2.7% (2.78)        | 2.7% (0.59)        |
| White and Asian    | 0.0% (N/A)                   | 0.0% (N/A)                      | 62.9% (24.89)                | 0.0% (N/A)           | 0.0% (N/A)                      | 0.8% (0.80)        | 0.1% (0.06)        |
| White and AIAN     | 0.0% (N/A)                   | 0.0% (N/A)                      | 0.0% (N/A)                   | 44.1% (11.93)        | 0.0% (N/A)                      | 2.7% (2.78)        | 0.2% (0.12)        |
| Hispanic and Black | 0.0% (N/A)                   | 0.0% (N/A)                      | 0.0% (N/A)                   | 0.0% (N/A)           | 51.2% (51.46)                   | 0.0% (N/A)         | 0.7% (0.27)        |
| Other combinations | 1.0% (1.09)                  | 2.0% (2.04)                     | 3.6% (4.17)                  | 1.2% (0.96)          | 0.0% (N/A)                      | 25.1% (9.43)       | 1.7% (0.63)        |
| Single response    | 23.8% (18.27)                | 71.5% (8.54)                    | 33.2% (22.78)                | 50.7% (11.62)        | 48.8% (51.46)                   | 68.5% (10.21)      | 92.3% (1.27)       |
| Missing            | 0.0% (N/A)                   | 0.3% (0.24)                     | 0.0% (N/A)                   | 0.0% (N/A)           | 0.0% (N/A)                      | 0.0% (N/A)         | 0.7% (0.51)        |
| Invalid            | 0.0% (N/A)                   | 0.0% (N/A)                      | 0.0% (N/A)                   | 0.0% (N/A)           | 0.0% (N/A)                      | 0.0% (N/A)         | 0.0% (0.00)        |

Table H68. Item Non-Response for Respondents in Separate Question who Indicated Hispanic in Hispanic Origin Question

| What percentage of | Race/    | Ethnicity Qu | estion   |
|--------------------|----------|--------------|----------|
| respondents        | No       | Invalid      | No Valid |
| provide?           | Response | Response     | Response |
| Overall            | 8.4%     | 1.0%         | 9.4%     |
|                    | (0.40)   | (0.09)       | (0.42)   |
| Internet           | 2.0%     | 1.1%         | 3.1%     |
|                    | (0.14)   | (0.11)       | (0.18)   |
| TQA                | 2.5%     | 0.8%         | 3.3%     |
|                    | (0.46)   | (0.15)       | (0.47)   |
| Paper              | 27.4%    | 0.8%         | 28.1%    |
|                    | (0.96)   | (0.13)       | (0.99)   |

Source: 2015 National Content Test data. Note: Estimates are weighted with standard errors in parentheses.

Table H69. Identified with Group in Reinterview but not in Self Response by Question Type for All Modes

| Question Format                                | White          | SOR             |
|------------------------------------------------|----------------|-----------------|
| Separate Questions                             | 3.1%           | 69.0%           |
| Approach                                       | (0.24)         | (7.82)          |
| Combined Question with Write-In Response Areas | 5.2%<br>(0.29) | 86.9%<br>(4.26) |
| Combined Question with                         | 4.2%           | 87.2%           |
| Detailed Checkboxes                            | (0.26)         | (6.19)          |

### **Appendix I. Additional MENA Tables**

Table I1. Reporting of MENA Responses by Presence of Distinct MENA Category for Internet

|                                      |                            | ·           | In which category was MENA response provided? |             |             |                  |  |  |  |
|--------------------------------------|----------------------------|-------------|-----------------------------------------------|-------------|-------------|------------------|--|--|--|
|                                      | Total % Identified as MENA | White       | Black                                         | MENA        | SOR         | Another category |  |  |  |
| Question with Distinct MENA Category | 1.0%(0.03)                 | 21.4%(1.11) | 0.3%(0.13)                                    | 77.8%(1.16) | 3.0%(0.45)  | 1.0%(0.29)       |  |  |  |
| Question<br>with NO MENA Category    | 1.0%(0.03)                 | 87.1%(1.05) | 1.1%(0.24)                                    | N/A         | 10.2%(0.95) | 2.7%(0.56)       |  |  |  |

Source: 2015 National Content Test data. Note: Estimates are weighted with standard errors in parentheses.

Table I2. Reporting of MENA Responses by Presence of Distinct MENA Category for TQA

| •                                       |                                  | Ť           | In which categor | y was MENA res | In which category was MENA response provided? |                  |  |  |  |  |  |
|-----------------------------------------|----------------------------------|-------------|------------------|----------------|-----------------------------------------------|------------------|--|--|--|--|--|
|                                         | Total %<br>Identified as<br>MENA | White       | Black            | MENA           | SOR                                           | Another category |  |  |  |  |  |
| Question with<br>Distinct MENA Category | 0.5%(0.06)                       | 46.6%(5.37) | 0.0%(N/A)        | 48.4%(5.63)    | 2.3%(1.18)                                    | 5.0%(3.54)       |  |  |  |  |  |
| Question<br>with NO MENA Category       | 0.6%(0.07)                       | 68.5%(4.95) | 2.6%(1.76)       | N/A            | 27.9%(4.80)                                   | 1.9%(1.10)       |  |  |  |  |  |

Source: 2015 National Content Test data. Note: Estimates are weighted with standard errors in parentheses.

Table I3. Reporting of MENA Responses by Presence of Distinct MENA Category for Paper

|                                         |                            |             | In which categor | y was MENA res | ponse provided? |                  |
|-----------------------------------------|----------------------------|-------------|------------------|----------------|-----------------|------------------|
|                                         | Total % Identified as MENA | White       | Black            | MENA           | SOR             | Another category |
| Question with<br>Distinct MENA Category | 0.8%(0.06)                 | 9.7%(1.27)  | 1.7%(0.90)       | 88.6%(1.69)    | 4.6%(1.30)      | 0.1%(0.06)       |
| Question<br>with NO MENA Category       | 0.5%(0.05)                 | 82.6%(3.06) | 2.2%(1.34)       | N/A            | 11.9%(2.28)     | 5.3%(2.23)       |

Table I4. Reporting of MENA Responses by Presence of Distinct MENA Category for Device Type Other

|                                      |                                  | In which category was MENA response provided? |             |              |             |                  |  |  |
|--------------------------------------|----------------------------------|-----------------------------------------------|-------------|--------------|-------------|------------------|--|--|
|                                      | Total %<br>Identified as<br>MENA | White                                         | Black       | MENA         | SOR         | Another category |  |  |
| Question with Distinct MENA Category | 1.0% (0.04)                      | 23.1% (1.24)                                  | 0.3% (0.15) | 77.3% (1.26) | 2.5% (0.45) | 0.6% (0.19)      |  |  |
| Question<br>with NO MENA Category    | 1.0% (0.04)                      | 87.8% (1.10)                                  | 1.2% (0.29) | N/A          | 9.7% (1.04) | 2.6% (0.59)      |  |  |

Source: 2015 National Content Test data and 2015 National Content Test Paradata. Note: Estimates are weighted with standard errors in parentheses.

Table I5. Reporting of MENA Responses by Presence of Distinct MENA Category for Device Type
Tablet

|                                      |                                  | In which category was MENA response provided? |             |              |             |                  |  |  |
|--------------------------------------|----------------------------------|-----------------------------------------------|-------------|--------------|-------------|------------------|--|--|
|                                      | Total %<br>Identified as<br>MENA | White                                         | Black       | MENA         | SOR         | Another category |  |  |
| Question with Distinct MENA Category | 0.9% (0.10)                      | 16.7% (3.78)                                  | 0.5% (0.46) | 76.5% (4.31) | 6.2% (2.24) | 3.6% (2.04)      |  |  |
| Question<br>with No MENA Category    | 0.8% (0.08)                      | 85.2% (4.29)                                  | 0.7% (0.61) | N/A          | 8.5% (2.79) | 6.2% (3.66)      |  |  |

Source: 2015 National Content Test data and 2015 National Content Test Paradata. Note: Estimates are weighted with standard errors in parentheses. Estimates in red have a cell count of 10 or fewer.

Table I6. Reporting of MENA Responses by Presence of Distinct MENA Category for Device Type Smartphone

|                                         |                            | In which category was MENA response provided? |             |              |              |                  |  |  |
|-----------------------------------------|----------------------------|-----------------------------------------------|-------------|--------------|--------------|------------------|--|--|
|                                         | Total % Identified as MENA | White                                         | Black       | MENA         | SOR          | Another category |  |  |
| Question with<br>Distinct MENA Category | 0.9% (0.11)                | 12.5% (3.32)                                  | 0.2% (0.18) | 83.7% (3.53) | 4.1% (1.61)  | 1.2% (0.74)      |  |  |
| Question<br>with No MENA Category       | 1.0% (0.11)                | 83.3% (3.61)                                  | 0.9% (0.61) | N/A          | 16.3% (3.59) | 1.3% (0.66)      |  |  |

Source: 2015 National Content Test data and 2015 National Content Test Paradata. Note: Estimates are weighted with standard errors in parentheses. Estimates in red have a cell count of 10 or fewer.

Table I7. Race/Ethnicity Group Distribution by Presence of Distinct MENA Category for Internet

| Alone or in<br>Combination<br>Groups | Distinct MENA<br>Category Included | No MENA Category |
|--------------------------------------|------------------------------------|------------------|
| White                                | 76.0%(0.50)                        | 76.6%(0.48)      |
| Hispanic                             | 12.1%(0.25)                        | 12.0%(0.26)      |
| Black                                | 8.3%(0.36)                         | 8.2%(0.35)       |
| Asian                                | 7.7%(0.16)                         | 7.7%(0.16)       |
| AIAN                                 | 4.1%(0.06)                         | 4.1%(0.06)       |
| MENA                                 | 1.0%(0.03)                         | 1.0%(0.03)       |
| NHPI                                 | 0.4%(0.02)                         | 0.3%(0.02)       |
| SOR                                  | 4.3%(0.10)                         | 4.2%(0.11)       |
| Invalid                              | 0.4%(0.02)                         | 0.4%(0.02)       |
| Missing                              | 0.8%(0.03)                         | 0.8%(0.03)       |

Source: 2015 National Content Test data. Note: Estimates are weighted with standard errors in parentheses.

Table I8. Race/Ethnicity Group Distribution by Presence of Distinct MENA Category for TQA

| Alone or in<br>Combination<br>Groups | Distinct MENA<br>Category Included | No MENA Category |
|--------------------------------------|------------------------------------|------------------|
| White                                | 75.8%(0.89)                        | 75.6%(0.80)      |
| Hispanic                             | 11.5%(0.31)                        | 11.1%(0.29)      |
| Black                                | 13.7%(0.77)                        | 13.9%(0.72)      |
| Asian                                | 2.3%(0.15)                         | 2.6%(0.15)       |
| AIAN                                 | 5.5%(0.19)                         | 5.5%(0.18)       |
| MENA                                 | 0.5%(0.06)                         | 0.6%(0.07)       |
| NHPI                                 | 0.2%(0.03)                         | 0.2%(0.03)       |
| SOR                                  | 4.6%(0.16)                         | 4.4%(0.16)       |
| Invalid                              | 0.2%(0.04)                         | 0.3%(0.04)       |
| Missing                              | 0.7%(0.12)                         | 0.6%(0.07)       |

Table 19. Race/Ethnicity Group Distribution by Presence of Distinct MENA Category for Paper

| Alone or in<br>Combination<br>Groups | Distinct MENA<br>Category Included | No MENA Category |
|--------------------------------------|------------------------------------|------------------|
| White                                | 65.5%(0.73)                        | 64.9%(0.82)      |
| Hispanic                             | 18.1%(0.22)                        | 17.6%(0.36)      |
| Black                                | 15.7%(0.68)                        | 16.2%(0.65)      |
| Asian                                | 4.9%(0.20)                         | 4.9%(0.20)       |
| AIAN                                 | 2.7%(0.09)                         | 2.1%(0.08)       |
| MENA                                 | 0.8%(0.06)                         | 0.5%(0.05)       |
| NHPI                                 | 0.4%(0.03)                         | 0.4%(0.03)       |
| SOR                                  | 2.6%(0.08)                         | 3.5%(0.11)       |
| Invalid                              | 0.3%(0.03)                         | 0.4%(0.04)       |
| Missing                              | 1.1%(0.04)                         | 1.1%(0.06)       |

Source: 2015 National Content Test data. Note: Estimates are weighted with standard errors in parentheses.

Table I10. Reporting of Detailed MENA Groups in Different Category Response Areas by Presence of Distinct MENA Category for Internet

|                                         | In which category was the detailed MENA response provided? |                        |                  |                        |                  |                        |                  |                        |                  |                        |
|-----------------------------------------|------------------------------------------------------------|------------------------|------------------|------------------------|------------------|------------------------|------------------|------------------------|------------------|------------------------|
|                                         | Wl                                                         | hite                   | Bla              | ack                    | ME               | ENA                    | Some Ot          | her Race               | Another category |                        |
| Detailed MENA<br>Group                  | MENA<br>Category                                           | No<br>MENA<br>Category | MENA<br>Category | No<br>MENA<br>Category | MENA<br>Category | No<br>MENA<br>Category | MENA<br>Category | No<br>MENA<br>Category | MENA<br>Category | No<br>MENA<br>Category |
| In MENA<br>Definition                   | 23.4%<br>(1.20)                                            | 87.1%<br>(1.05)        | 0.3%<br>(0.14)   | 1.1%<br>(0.24)         | 75.7%<br>(1.23)  | N/A                    | 3.3%<br>(0.49)   | 10.2%<br>(0.95)        | 1.1%<br>(0.31)   | 2.7%<br>(0.56)         |
| Not in Definition,<br>but in oversample | 66.1%<br>(2.88)                                            | 79.7%<br>(2.51)        | 9.2%<br>(1.78)   | 9.3%<br>(2.05)         | 13.5%<br>(1.75)  | N/A                    | 10.0%<br>(1.54)  | 8.2%<br>(1.32)         | 3.7%<br>(0.92)   | 3.7%<br>(1.09)         |

Table I11. Reporting of Detailed MENA Groups in Different Category Response Areas by Presence of Distinct MENA Category for TQA

|                                         | In which category was the detailed MENA response provided? |                        |                  |                        |                  |                        |                  |                        |                  |                        |
|-----------------------------------------|------------------------------------------------------------|------------------------|------------------|------------------------|------------------|------------------------|------------------|------------------------|------------------|------------------------|
|                                         | White Black                                                |                        |                  | ME                     | MENA             |                        | her Race         | Another category       |                  |                        |
| Detailed MENA<br>Group                  | MENA<br>Category                                           | No<br>MENA<br>Category | MENA<br>Category | No<br>MENA<br>Category | MENA<br>Category | No<br>MENA<br>Category | MENA<br>Category | No<br>MENA<br>Category | MENA<br>Category | No<br>MENA<br>Category |
| In MENA<br>Definition                   | 53.4%<br>(6.16)                                            | 68.5%<br>(4.95)        | 0.0%<br>(N/A)    | 2.6%<br>(1.76)         | 40.9%<br>(6.29)  | N/A                    | 2.6%<br>(1.35)   | 27.9%<br>(4.80)        | 5.8%<br>(4.04)   | 1.9%<br>(1.10)         |
| Not in Definition,<br>but in oversample | 74.0%<br>(7.11)                                            | 71.3%<br>(9.06)        | 12.3%<br>(6.82)  | 8.7%<br>(5.78)         | 3.3%<br>(1.70)   | N/A                    | 8.5%<br>(4.09)   | 9.5%<br>(3.88)         | 1.9%<br>(1.43)   | 10.5%<br>(8.02)        |

Source: 2015 National Content Test data. Note: Estimates are weighted with standard errors in parentheses. Estimates in red have a cell count of 10 or fewer.

Table I12. Reporting of Detailed MENA Groups in Different Category Response Areas by Presence of Distinct MENA Category for Paper

|                                         | In which category was the detailed MENA response provided? |                        |                  |                        |                  |                        |                  |                        |                  |                        |  |  |
|-----------------------------------------|------------------------------------------------------------|------------------------|------------------|------------------------|------------------|------------------------|------------------|------------------------|------------------|------------------------|--|--|
|                                         | Wł                                                         | nite                   | Bla              | ack                    | MENA             |                        | Some Ot          | her Race               | Another category |                        |  |  |
| Detailed MENA<br>Group                  | MENA<br>Category                                           | No<br>MENA<br>Category | MENA<br>Category | No<br>MENA<br>Category | MENA<br>Category | No<br>MENA<br>Category | MENA<br>Category | No<br>MENA<br>Category | MENA<br>Category | No<br>MENA<br>Category |  |  |
| In MENA<br>Definition                   | 11.4%<br>(1.48)                                            | 82.6%<br>(3.06)        | 2.0%<br>(1.06)   | 2.2%<br>(1.34)         | 86.5%<br>(1.98)  | N/A                    | 5.4%<br>(1.54)   | 11.9%<br>(2.28)        | 0.2%<br>(0.07)   | 5.3%<br>(2.23)         |  |  |
| Not in Definition,<br>but in oversample | 35.5%<br>(4.70)                                            | 61.0%<br>(7.52)        | 22.9%<br>(5.93)  | 15.4%<br>(5.81)        | 19.1%<br>(4.58)  | N/A                    | 21.1%<br>(4.78)  | 17.6%<br>(6.10)        | 8.0%<br>(4.16)   | 8.5%<br>(4.75)         |  |  |

Source: 2015 National Content Test data. Note: Estimates are weighted with standard errors in parentheses. Estimates in red have a cell count of 10 or fewer.

Table I13. Reporting Patterns of the MENA Reinterview Population by Presence of MENA Category for Internet

|                                         | MENA Category   | No MENA Category |
|-----------------------------------------|-----------------|------------------|
| Identified as MENA Only                 | 39.4%<br>(4.95) | 6.2%<br>(3.30)   |
| Identified as MENA AND White            | 25.8%<br>(4.81) | 65.4%<br>(5.68)  |
| Identified as MENA AND Another Group(s) | 8.2%<br>(2.64)  | 7.3%<br>(2.89)   |
| Did Not Identify as MENA                | 25.8%<br>(5.61) | 20.9%<br>(4.10)  |
| Missing/Invalid                         | 0.8%<br>(0.61)  | 0.1%<br>(0.08)   |

Table I14. Reporting Patterns of the MENA Reinterview Population by Presence of MENA Category for TQA

|                                         | MENA Category    | No MENA Category |
|-----------------------------------------|------------------|------------------|
| Identified as MENA Only                 | 24.0%<br>(13.60) | 13.5%<br>(9.52)  |
| Identified as MENA AND White            | 28.0%<br>(13.60) | 41.5%<br>(17.16) |
| Identified as MENA AND Another Group(s) | 0.0%<br>(N/A)    | 8.2%<br>(8.52)   |
| Did Not Identify as MENA                | 44.0%<br>(17.81) | 36.9%<br>(14.65) |
| Missing/Invalid                         | 3.9%<br>(3.88)   | 0.0%<br>(N/A)    |

Source: 2015 National Content Test data. Note: Estimates are weighted with standard errors in parentheses. Estimates in red have a cell count of 10 or fewer.

Table I15. Reporting Patterns of the MENA Reinterview Population by Presence of MENA Category for Paper

|                                         | MENA Category    | No MENA Category |
|-----------------------------------------|------------------|------------------|
| Identified as MENA Only                 | 23.0%<br>(9.41)  | 5.6%<br>(5.09)   |
| Identified as MENA AND White            | 21.6%<br>(10.12) | 39.8%<br>(11.84) |
| Identified as MENA AND Another Group(s) | 4.2%<br>(3.99)   | 9.8%<br>(6.10)   |
| Did Not Identify as MENA                | 49.4%<br>(12.84) | 44.9%<br>(10.24) |
| Missing/Invalid                         | 1.8%<br>(1.91)   | 0.0%<br>(N/A)    |

Table I16. Reporting Patterns of the MENA Reinterview Population by Presence of MENA Category for Device Type Other

|                                         | MENA Category   | No MENA Category |
|-----------------------------------------|-----------------|------------------|
| Identified as MENA Only                 | 39.3%<br>(5.12) | 6.5%<br>(4.07)   |
| Identified as MENA AND White            | 26.4%<br>(5.27) | 65.5%<br>(5.70)  |
| Identified as MENA AND Another Group(s) | 7.9%<br>(3.14)  | 6.8%<br>(3.03)   |
| Did Not Identify as MENA                | 25.3%<br>(6.13) | 21.1%<br>(4.81)  |
| Missing/Invalid                         | 1.0%<br>(0.76)  | 0.1%<br>(0.11)   |

Source: 2015 National Content Test data and 2015 National Content Test Paradata.

Note: Estimates are weighted with standard errors in parentheses. Estimates in red have a cell count of 10 or fewer.

Table I17. Reporting Patterns of the MENA Reinterview Population by Presence of MENA Category for Device Type Tablet

|                                         | MENA Category    | No MENA Category |
|-----------------------------------------|------------------|------------------|
| Identified as MENA Only                 | 14.9%<br>(12.42) | 4.0%<br>(4.14)   |
| Identified as MENA AND White            | 40.3%<br>(33.01) | 79.8%<br>(14.69) |
| Identified as MENA AND Another Group(s) | 4.0%<br>(3.88)   | 1.0%<br>(0.85)   |
| Did Not Identify as MENA                | 40.8%<br>(28.82) | 15.2%<br>(13.34) |
| Missing/Invalid                         | 0.0%<br>(N/A)    | 0.0%<br>(N/A)    |

Source: 2015 National Content Test data and 2015 National Content Test Paradata.

Note: Estimates are weighted with standard errors in parentheses. Estimates in red have a cell count of 10 or fewer.

Table I18. Reporting Patterns of the MENA Reinterview Population by Presence of MENA Category for Device Type Smartphone

|                                         | MENA Category    | No MENA Category |
|-----------------------------------------|------------------|------------------|
| Identified as MENA Only                 | 57.1%<br>(19.96) | 7.1%<br>(8.17)   |
| Identified as MENA AND White            | 11.0%<br>(8.19)  | 44.6%<br>(35.58) |
| Identified as MENA AND Another Group(s) | 13.5%<br>(7.87)  | 21.8%<br>(25.01) |
| Did Not Identify as MENA                | 18.4%<br>(13.24) | 26.5%<br>(24.02) |
| Missing/Invalid                         | 0.0%<br>(N/A)    | 0.0%<br>(N/A)    |

Source: 2015 National Content Test data and 2015 National Content Test Paradata.

Note: Estimates are weighted with standard errors in parentheses. Estimates in red have a cell count of 10 or fewer.

Table I19. Self-Response Compared to Reinterview Race/Ethnicity Group Distribution by Presence of Distinct MENA Category for Internet

**Question Design with Distinct MENA Category** 

|               |        | Questio  | ii Design | With Dis |         | NA Catego | <b>51</b> <i>y</i> |         |          |
|---------------|--------|----------|-----------|----------|---------|-----------|--------------------|---------|----------|
|               |        |          |           |          | Reint   | terview   |                    |         |          |
| Self-Response | White  | Hispanic | Black     | Asian    | AIAN    | MENA      | NHPI               | SOR     | Multiple |
| White         | 94.8%  | 0.3%     | 0.0%      | 0.1%     | 0.1%    | 0.2%      | 0.0%               | 22.2%   | 14.6%    |
| White         | (0.29) | (0.24)   | (N/A)     | (0.13)   | (0.12)  | (0.16)    | (N/A)              | (18.35) | (1.22)   |
| Hispanic      | 0.0%   | 66.2%    | 0.1%      | 0.0%     | 0.0%    | 0.0%      | 0.0%               | 0.0%    | 13.0%    |
|               | (0.00) | (2.45)   | (0.07)    | (N/A)    | (N/A)   | (N/A)     | (N/A)              | (N/A)   | (1.04)   |
| Black         | 0.0%   | 0.1%     | 97.1%     | 0.4%     | 0.0%    | 0.0%      | 0.0%               | 5.9%    | 2.8%     |
| Diack         | (N/A)  | (0.11)   | (0.63)    | (0.22)   | (N/A)   | (N/A)     | (N/A)              | (4.99)  | (0.50)   |
| Asian         | 0.0%   | 0.0%     | 0.1%      | 96.1%    | 0.0%    | 0.0%      | 28.4%              | 19.0%   | 2.4%     |
| Asian         | (0.04) | (N/A)    | (0.10)    | (0.69)   | (N/A)   | (N/A)     | (20.15)            | (12.17) | (0.46)   |
| AIAN          | 0.0%   | 0.0%     | 0.0%      | 0.1%     | 81.1%   | 0.0%      | 0.0%               | 0.0%    | 1.4%     |
| AIAN          | (0.01) | (N/A)    | (N/A)     | (0.08)   | (13.59) | (N/A)     | (N/A)              | (N/A)   | (0.25)   |
| MENA          | 0.0%   | 0.0%     | 0.0%      | 0.0%     | 0.0%    | 86.7%     | 0.0%               | 0.0%    | 1.6%     |
| WENA          | (0.04) | (N/A)    | (0.01)    | (N/A)    | (N/A)   | (8.71)    | (N/A)              | (N/A)   | (0.30)   |
| NHPI          | 0.0%   | 0.0%     | 0.0%      | 0.0%     | 0.0%    | 0.0%      | <b>58.7%</b>       | 0.0%    | 0.2%     |
| MIIFI         | (N/A)  | (N/A)    | (N/A)     | (N/A)    | (N/A)   | (N/A)     | <b>(19.67)</b>     | (N/A)   | (0.10)   |
| SOR           | 0.0%   | 0.1%     | 0.0%      | 0.2%     | 11.8%   | 0.1%      | 0.0%               | 0.0%    | 0.1%     |
| SOR           | (0.02) | (0.11)   | (0.03)    | (0.18)   | (13.44) | (0.06)    | (N/A)              | (N/A)   | (0.07)   |
| Multiple      | 4.8%   | 32.4%    | 2.3%      | 2.8%     | 6.9%    | 12.8%     | 12.9%              | 44.7%   | 63.3%    |
| Multiple      | (0.28) | (2.39)   | (0.54)    | (0.63)   | (4.12)  | (8.75)    | (8.17)             | (19.88) | (1.57)   |
| Missing       | 0.2%   | 0.6%     | 0.1%      | 0.2%     | 0.0%    | 0.0%      | 0.0%               | 0.0%    | 0.2%     |
| Missing       | (0.08) | (0.52)   | (0.06)    | (0.19)   | (N/A)   | (N/A)     | (N/A)              | (N/A)   | (0.11)   |
| T12.J         | 0.1%   | 0.3%     | 0.3%      | 0.0%     | 0.1%    | 0.2%      | 0.0%               | 8.1%    | 0.4%     |
| Invalid       | (0.03) | (0.24)   | (0.27)    | (N/A)    | (0.08)  | (0.20)    | (N/A)              | (6.36)  | (0.13)   |

**Question Design with NO MENA Category** 

|               |        |          |        |        | Rein          | terview |         |         |          |
|---------------|--------|----------|--------|--------|---------------|---------|---------|---------|----------|
| Self-Response | White  | Hispanic | Black  | Asian  | AIAN          | MENA    | NHPI    | SOR     | Multiple |
| XX/1-:4 a     | 95.2%  | 0.5%     | 0.0%   | 0.0%   | 1.1%          | 16.5%   | 0.0%    | 0.2%    | 15.3%    |
| White         | (0.24) | (0.27)   | (N/A)  | (0.00) | (1.06)        | (10.37) | (N/A)   | (0.24)  | (0.97)   |
| Himonio       | 0.1%   | 69.8%    | 0.0%   | 0.0%   | 0.0%          | 0.0%    | 0.0%    | 0.0%    | 15.5%    |
| Hispanic      | (0.05) | (2.25)   | (0.04) | (N/A)  | (N/A)         | (N/A)   | (N/A)   | (N/A)   | (1.02)   |
| Black         | 0.0%   | 0.0%     | 97.1%  | 0.0%   | 1.1%          | 0.0%    | 0.0%    | 3.5%    | 2.3%     |
| Diack         | (N/A)  | (0.05)   | (0.66) | (N/A)  | (1.12)        | (N/A)   | (N/A)   | (3.87)  | (0.45)   |
| Asian         | 0.0%   | 0.0%     | 0.0%   | 97.8%  | 0.0%          | 0.5%    | 18.5%   | 21.4%   | 1.2%     |
| Asian         | (0.03) | (N/A)    | (N/A)  | (0.56) | (N/A)         | (0.49)  | (12.12) | (15.66) | (0.24)   |
| AIAN          | 0.0%   | 0.0%     | 0.0%   | 0.0%   | 90.9%         | 0.0%    | 0.0%    | 0.0%    | 1.2%     |
| AIAN          | (0.00) | (N/A)    | (N/A)  | (0.00) | <b>(4.81)</b> | (N/A)   | (N/A)   | (N/A)   | (0.32)   |
| MENA          | 0.0%   | 0.0%     | 0.0%   | 0.0%   | 0.0%          | 14.0%   | 0.0%    | 0.0%    | 0.3%     |
| WIENA         | (0.01) | (N/A)    | (N/A)  | (N/A)  | (N/A)         | (7.14)  | (N/A)   | (N/A)   | (0.22)   |
| NITIDI        | 0.0%   | 0.0%     | 0.0%   | 0.0%   | 0.0%          | 0.0%    | 31.1%   | 0.0%    | 0.0%     |
| NHPI          | (N/A)  | (N/A)    | (N/A)  | (N/A)  | (N/A)         | (N/A)   | (16.24) | (N/A)   | (0.01)   |
| COD           | 0.0%   | 0.5%     | 0.1%   | 0.0%   | 0.0%          | 4.5%    | 0.0%    | 48.8%   | 0.1%     |
| SOR           | (0.01) | (0.32)   | (0.10) | (N/A)  | (N/A)         | (4.83)  | (N/A)   | (23.76) | (0.07)   |
| M14:1-        | 4.1%   | 28.9%    | 1.5%   | 2.2%   | 5.9%          | 64.4%   | 49.4%   | 25.8%   | 63.6%    |
| Multiple      | (0.25) | (2.26)   | (0.35) | (0.56) | (3.71)        | (15.32) | (16.65) | (15.00) | (1.19)   |
| Missing       | 0.3%   | 0.2%     | 0.9%   | 0.0%   | 0.0%          | 0.0%    | 0.0%    | 0.0%    | 0.1%     |
| Missing       | (0.10) | (0.16)   | (0.56) | (N/A)  | (N/A)         | (N/A)   | (N/A)   | (N/A)   | (0.09)   |
| T12 J         | 0.2%   | 0.0%     | 0.3%   | 0.0%   | 1.0%          | 0.0%    | 1.0%    | 0.2%    | 0.5%     |
| Invalid       | (0.05) | (0.05)   | (0.21) | (N/A)  | (1.07)        | (N/A)   | (1.04)  | (0.23)  | (0.27)   |

Source: 2015 National Content Test data. Note: Estimates are weighted with standard errors in parentheses. Estimates in red have a cell count of 10 or fewer.

Table I20. Self-Response Compared to Reinterview Race/Ethnicity Group Distribution by Presence of Distinct MENA Category for TQA

**Question Design with Distinct MENA Category** 

|               |        |               |        |        | Rein    | terview        | •      |        |          |
|---------------|--------|---------------|--------|--------|---------|----------------|--------|--------|----------|
| Self-Response | White  | Hispanic      | Black  | Asian  | AIAN    | MENA           | NHPI   | SOR    | Multiple |
| White         | 94.2%  | 0.0%          | 0.0%   | 0.0%   | 10.7%   | 45.0%          | 0.0%   | 0.0%   | 15.4%    |
| White         | (0.74) | (N/A)         | (N/A)  | (N/A)  | (10.56) | <b>(46.57)</b> | (N/A)  | (N/A)  | (2.95)   |
| Hispanic      | 0.0%   | 65.4%         | 0.0%   | 0.0%   | 0.0%    | 0.0%           | 0.0%   | 0.0%   | 17.1%    |
| пізраше       | (0.01) | <b>(7.91)</b> | (N/A)  | (N/A)  | (N/A)   | (N/A)          | (N/A)  | (N/A)  | (2.94)   |
| Black         | 0.0%   | 0.1%          | 97.8%  | 0.1%   | 0.0%    | 0.0%           | 0.0%   | 0.0%   | 4.7%     |
| Diack         | (0.03) | (0.07)        | (0.94) | (0.12) | (N/A)   | (N/A)          | (N/A)  | (N/A)  | (1.12)   |
| Asian         | 0.0%   | 0.0%          | 0.0%   | 93.5%  | 0.0%    | 9.5%           | 0.0%   | 0.0%   | 0.4%     |
| Asian         | (N/A)  | (N/A)         | (N/A)  | (3.25) | (N/A)   | (12.56)        | (N/A)  | (N/A)  | (0.31)   |
| ATANI         | 0.0%   | 0.0%          | 0.0%   | 0.0%   | 82.9%   | 0.0%           | 0.0%   | 0.0%   | 1.7%     |
| AIAN          | (N/A)  | (N/A)         | (N/A)  | (N/A)  | (13.86) | (N/A)          | (N/A)  | (N/A)  | (0.82)   |
| MENA          | 0.0%   | 0.0%          | 0.0%   | 0.0%   | 0.0%    | 33.5%          | 0.0%   | 0.0%   | 0.4%     |
| WENA          | (N/A)  | (N/A)         | (N/A)  | (N/A)  | (N/A)   | (36.59)        | (N/A)  | (N/A)  | (0.29)   |
| MIIDI         | 0.0%   | 0.0%          | 0.0%   | 0.0%   | 0.0%    | 0.0%           | 100.0% | 0.0%   | 0.1%     |
| NHPI          | (N/A)  | (N/A)         | (N/A)  | (N/A)  | (N/A)   | (N/A)          | (0.00) | (N/A)  | (0.11)   |
| COD           | 0.0%   | 0.0%          | 0.0%   | 1.9%   | 0.0%    | 0.0%           | 0.0%   | 100.0% | 0.0%     |
| SOR           | (N/A)  | (0.01)        | (N/A)  | (1.88) | (N/A)   | (N/A)          | (N/A)  | (0.00) | (N/A)    |
| M14:1         | 5.7%   | 34.6%         | 1.8%   | 4.5%   | 4.0%    | 0.0%           | 0.0%   | 0.0%   | 60.2%    |
| Multiple      | (0.74) | (7.93)        | (0.86) | (2.63) | (3.34)  | (N/A)          | (N/A)  | (N/A)  | (2.92)   |
| Missing       | 0.0%   | 0.0%          | 0.4%   | 0.0%   | 2.3%    | 12.0%          | 0.0%   | 0.0%   | 0.0%     |
| Missing       | (0.00) | (N/A)         | (0.29) | (N/A)  | (2.43)  | (15.00)        | (N/A)  | (N/A)  | (N/A)    |
| Involid       | 0.0%   | 0.0%          | 0.0%   | 0.1%   | 0.0%    | 0.0%           | 0.0%   | 0.0%   | 0.0%     |
| Invalid       | (0.03) | (N/A)         | (N/A)  | (0.06) | (N/A)   | (N/A)          | (N/A)  | (N/A)  | (N/A)    |

**Question Design with NO MENA Category** 

|               | Reinterview |          |        |        |         |         |       |         |          |
|---------------|-------------|----------|--------|--------|---------|---------|-------|---------|----------|
| Self-Response | White       | Hispanic | Black  | Asian  | AIAN    | MENA    | NHPI  | SOR     | Multiple |
| XX/1-:4 a     | 94.6%       | 0.0%     | 0.0%   | 0.0%   | 0.0%    | 2.2%    | 0.0%  | 0.0%    | 18.2%    |
| White         | (0.78)      | (0.03)   | (N/A)  | (N/A)  | (N/A)   | (2.86)  | (N/A) | (N/A)   | (3.70)   |
| Hispanic      | 0.0%        | 67.1%    | 0.0%   | 0.0%   | 0.0%    | 0.0%    | 0.0%  | 0.0%    | 13.0%    |
| Hispanic      | (0.02)      | (5.35)   | (N/A)  | (N/A)  | (N/A)   | (N/A)   | (N/A) | (N/A)   | (2.24)   |
| Black         | 0.0%        | 0.0%     | 97.1%  | 0.0%   | 0.0%    | 0.0%    | 0.0%  | 31.0%   | 4.4%     |
| Diack         | (0.01)      | (N/A)    | (0.93) | (N/A)  | (N/A)   | (N/A)   | (N/A) | (42.33) | (1.45)   |
| Asian         | 0.0%        | 0.4%     | 0.0%   | 97.2%  | 0.0%    | 0.0%    | 0.0%  | 3.1%    | 0.8%     |
| Asian         | (N/A)       | (0.36)   | (N/A)  | (2.14) | (N/A)   | (N/A)   | (N/A) | (4.46)  | (0.40)   |
| AIAN          | 0.1%        | 0.0%     | 0.0%   | 0.0%   | 84.2%   | 0.0%    | 0.0%  | 0.0%    | 1.9%     |
| AIAN          | (0.06)      | (N/A)    | (N/A)  | (N/A)  | (11.95) | (N/A)   | (N/A) | (N/A)   | (0.91)   |
| MENA          | 0.0%        | 0.0%     | 0.0%   | 0.0%   | 0.0%    | 60.3%   | 0.0%  | 0.0%    | 0.0%     |
| WIETAA        | (N/A)       | (N/A)    | (N/A)  | (N/A)  | (N/A)   | (43.09) | (N/A) | (N/A)   | (0.03)   |
| NHPI          | 0.0%        | 0.0%     | 0.0%   | 0.0%   | 0.0%    | 0.0%    | 0.0%  | 0.0%    | 0.6%     |
| MIII          | (N/A)       | (N/A)    | (N/A)  | (N/A)  | (N/A)   | (N/A)   | (N/A) | (N/A)   | (0.56)   |
| SOR           | 0.0%        | 0.6%     | 0.0%   | 0.0%   | 1.2%    | 0.0%    | 0.0%  | 1.0%    | 0.0%     |
| SOR           | (N/A)       | (0.63)   | (N/A)  | (N/A)  | (1.28)  | (N/A)   | (N/A) | (1.44)  | (N/A)    |
| Multiple      | 5.1%        | 31.6%    | 2.8%   | 2.8%   | 6.1%    | 37.6%   | 0.0%  | 64.9%   | 60.6%    |
| Multiple      | (0.74)      | (5.20)   | (0.92) | (2.14) | (6.67)  | (43.27) | (N/A) | (43.86) | (4.41)   |
| Missing       | 0.1%        | 0.3%     | 0.0%   | 0.0%   | 8.6%    | 0.0%    | 0.0%  | 0.0%    | 0.0%     |
| wiissing      | (0.06)      | (0.27)   | (N/A)  | (N/A)  | (9.39)  | (N/A)   | (N/A) | (N/A)   | (N/A)    |
| Involid       | 0.2%        | 0.0%     | 0.2%   | 0.0%   | 0.0%    | 0.0%    | 0.0%  | 0.0%    | 0.5%     |
| Invalid       | (0.13)      | (N/A)    | (0.16) | (N/A)  | (N/A)   | (N/A)   | (N/A) | (N/A)   | (0.37)   |

Source: 2015 National Content Test data. Note: Estimates are weighted with standard errors in parentheses. Estimates in red have a cell count of 10 or fewer.

Table I21. Self-Response Compared to Reinterview Race/Ethnicity Group Distribution by Presence of Distinct MENA Category for Paper

**Question Design with Distinct MENA Category** 

|               |        |          |        |        | Reint   | terview        | •       |         |          |
|---------------|--------|----------|--------|--------|---------|----------------|---------|---------|----------|
| Self-Response | White  | Hispanic | Black  | Asian  | AIAN    | MENA           | NHPI    | SOR     | Multiple |
| White         | 95.8%  | 0.2%     | 0.0%   | 0.2%   | 8.3%    | 0.0%           | 0.0%    | 0.0%    | 23.4%    |
| White         | (0.69) | (0.20)   | (N/A)  | (0.19) | (8.67)  | (N/A)          | (N/A)   | (N/A)   | (2.60)   |
| Hignoria      | 0.1%   | 81.2%    | 0.1%   | 0.0%   | 0.0%    | 0.0%           | 0.0%    | 0.0%    | 24.3%    |
| Hispanic      | (0.08) | (2.54)   | (0.09) | (N/A)  | (N/A)   | (N/A)          | (N/A)   | (N/A)   | (1.98)   |
| Black         | 0.0%   | 0.0%     | 93.3%  | 0.0%   | 0.0%    | 0.0%           | 0.0%    | 17.3%   | 4.1%     |
| Diack         | (0.00) | (N/A)    | (1.37) | (N/A)  | (N/A)   | (N/A)          | (N/A)   | (19.77) | (0.77)   |
| Asian         | 0.0%   | 0.0%     | 0.2%   | 98.1%  | 0.0%    | 47.0%          | 45.7%   | 27.5%   | 1.7%     |
| Asian         | (N/A)  | (N/A)    | (0.11) | (0.79) | (N/A)   | <b>(47.66)</b> | (47.51) | (30.24) | (0.67)   |
| ATANI         | 0.0%   | 0.0%     | 0.0%   | 0.0%   | 65.0%   | 0.0%           | 0.0%    | 0.0%    | 1.3%     |
| AIAN          | (0.00) | (N/A)    | (N/A)  | (N/A)  | (13.27) | (N/A)          | (N/A)   | (N/A)   | (0.37)   |
| MENA          | 0.0%   | 0.0%     | 0.0%   | 0.0%   | 0.0%    | 35.8%          | 0.0%    | 0.0%    | 1.5%     |
| WENA          | (0.00) | (N/A)    | (N/A)  | (N/A)  | (N/A)   | (33.76)        | (N/A)   | (N/A)   | (0.80)   |
| MIIDI         | 0.0%   | 0.0%     | 0.0%   | 0.0%   | 0.0%    | 0.0%           | 54.3%   | 0.0%    | 0.0%     |
| NHPI          | (0.00) | (N/A)    | (N/A)  | (N/A)  | (N/A)   | (N/A)          | (47.51) | (N/A)   | (0.05)   |
| COD           | 0.0%   | 0.3%     | 0.0%   | 0.1%   | 0.0%    | 0.0%           | 0.0%    | 54.8%   | 0.1%     |
| SOR           | (N/A)  | (0.27)   | (N/A)  | (0.08) | (N/A)   | (N/A)          | (N/A)   | (30.45) | (0.05)   |
| M14:1         | 2.5%   | 15.8%    | 5.1%   | 1.6%   | 26.7%   | 7.8%           | 0.0%    | 0.0%    | 42.9%    |
| Multiple      | (0.47) | (2.30)   | (1.22) | (0.78) | (11.74) | (10.43)        | (N/A)   | (N/A)   | (2.79)   |
| Missing       | 1.4%   | 1.5%     | 1.4%   | 0.0%   | 0.0%    | 0.0%           | 0.0%    | 0.0%    | 0.6%     |
| Missing       | (0.35) | (0.85)   | (0.72) | (N/A)  | (N/A)   | (N/A)          | (N/A)   | (N/A)   | (0.29)   |
| Involid       | 0.1%   | 1.0%     | 0.0%   | 0.0%   | 0.0%    | 9.4%           | 0.0%    | 0.4%    | 0.1%     |
| Invalid       | (0.05) | (0.65)   | (N/A)  | (N/A)  | (N/A)   | (12.56)        | (N/A)   | (0.43)  | (0.08)   |

**Question Design with NO MENA Category** 

|               | Reinterview |          |        |        |        |        |         |         |          |
|---------------|-------------|----------|--------|--------|--------|--------|---------|---------|----------|
| Self-Response | White       | Hispanic | Black  | Asian  | AIAN   | MENA   | NHPI    | SOR     | Multiple |
| 3371-24 o     | 96.6%       | 1.2%     | 0.0%   | 0.0%   | 0.0%   | 4.8%   | 0.0%    | 24.9%   | 18.2%    |
| White         | (0.67)      | (1.08)   | (N/A)  | (N/A)  | (N/A)  | (5.49) | (N/A)   | (13.08) | (2.38)   |
| Himonio       | 0.1%        | 78.8%    | 0.2%   | 0.0%   | 1.9%   | 0.0%   | 0.0%    | 0.0%    | 22.9%    |
| Hispanic      | (0.06)      | (2.83)   | (0.23) | (N/A)  | (2.14) | (N/A)  | (N/A)   | (N/A)   | (3.19)   |
| Black         | 0.0%        | 0.0%     | 96.6%  | 0.5%   | 0.0%   | 0.0%   | 0.0%    | 11.7%   | 7.3%     |
| Diack         | (N/A)       | (N/A)    | (0.94) | (0.48) | (N/A)  | (N/A)  | (N/A)   | (19.20) | (2.16)   |
| Asian         | 0.0%        | 0.0%     | 0.0%   | 94.6%  | 0.0%   | 0.0%   | 50.5%   | 11.5%   | 0.9%     |
| Asian         | (N/A)       | (N/A)    | (N/A)  | (3.74) | (N/A)  | (N/A)  | (56.98) | (18.79) | (0.38)   |
| AIAN          | 0.0%        | 0.0%     | 0.0%   | 0.2%   | 91.3%  | 0.0%   | 0.0%    | 0.0%    | 2.7%     |
| AIAN          | (0.01)      | (N/A)    | (N/A)  | (0.16) | (6.38) | (N/A)  | (N/A)   | (N/A)   | (1.38)   |
| MENA          | 0.2%        | 0.0%     | 0.0%   | 0.0%   | 0.0%   | 2.9%   | 0.0%    | 0.0%    | 0.3%     |
| WIENA         | (0.18)      | (N/A)    | (N/A)  | (N/A)  | (N/A)  | (2.88) | (N/A)   | (N/A)   | (0.25)   |
| NIIDI         | 0.0%        | 0.0%     | 0.0%   | 2.8%   | 0.0%   | 0.0%   | 35.9%   | 0.7%    | 0.0%     |
| NHPI          | (N/A)       | (N/A)    | (N/A)  | (2.79) | (N/A)  | (N/A)  | (49.49) | (1.10)  | (N/A)    |
| COD           | 0.0%        | 1.5%     | 0.0%   | 0.0%   | 0.0%   | 0.0%   | 0.0%    | 1.7%    | 0.3%     |
| SOR           | (N/A)       | (1.15)   | (N/A)  | (N/A)  | (N/A)  | (N/A)  | (N/A)   | (2.83)  | (0.22)   |
| M1421-        | 2.0%        | 17.1%    | 1.9%   | 2.0%   | 6.8%   | 92.3%  | 13.6%   | 37.7%   | 46.6%    |
| Multiple      | (0.48)      | (2.76)   | (0.64) | (1.19) | (5.38) | (7.38) | (20.46) | (38.41) | (3.46)   |
| Minning       | 0.9%        | 0.7%     | 1.3%   | 0.0%   | 0.0%   | 0.0%   | 0.0%    | 11.7%   | 0.2%     |
| Missing       | (0.31)      | (0.43)   | (0.58) | (N/A)  | (N/A)  | (N/A)  | (N/A)   | (19.20) | (0.15)   |
| T12-J         | 0.3%        | 0.6%     | 0.0%   | 0.0%   | 0.0%   | 0.0%   | 0.0%    | 0.0%    | 0.7%     |
| Invalid       | (0.13)      | (0.64)   | (N/A)  | (N/A)  | (N/A)  | (N/A)  | (N/A)   | (N/A)   | (0.52)   |

Source: 2015 National Content Test data. Note: Estimates are weighted with standard errors in parentheses. Estimates in red have a cell count of 10 or fewer.

Table I22. Consistency Between Self-Response and Reinterview for MENA Groups by Presence of Distinct MENA Category for Internet

|                                         | MENA<br>alone | White<br>and<br>MENA | MENA and another group(s) |
|-----------------------------------------|---------------|----------------------|---------------------------|
| Question with<br>Distinct MENA Category | 86.7% (8.71)  | 42.9% (7.87)         | 25.2% (9.32)              |
| Question<br>with NO MENA Category       | 14.0% (7.14)  | 79.9% (6.15)         | 30.7% (13.23)             |

Table I23. Consistency Between Self-Response and Reinterview for MENA Groups by Presence of Distinct MENA Category for TQA

|                                         | MENA<br>alone | White<br>and<br>MENA | MENA and another group(s) |
|-----------------------------------------|---------------|----------------------|---------------------------|
| Question with<br>Distinct MENA Category | 33.5% (36.59) | 63.7% (24.95)        | 0.0% (N/A)                |
| Question<br>with NO MENA Category       | 60.3% (43.09) | 60.7% (24.35)        | 34.9% (39.94)             |

Source: 2015 National Content Test data.

Note: Estimates are weighted with standard errors in parentheses. Estimates in red have a cell count of 10 or fewer.

Table I24. Consistency Between Self-Response and Reinterview for MENA Groups by Presence of Distinct MENA Category for Paper

|                                         | MENA<br>alone | White<br>and<br>MENA | MENA and another group(s) |
|-----------------------------------------|---------------|----------------------|---------------------------|
| Question with<br>Distinct MENA Category | 35.8% (33.76) | 31.7% (14.94)        | 23.1% (29.36)             |
| Question<br>with NO MENA Category       | 2.9% (2.88)   | 54.9% (19.40)        | 12.1% (12.35)             |

Source: 2015 National Content Test data.

Note: Estimates are weighted with standard errors in parentheses. Estimates in red have a cell count of 10 or fewer.

Table I25. Self-Response Compared to Reinterview for Detailed MENA Groups by Presence of Distinct MENA Category for Internet

**Question Design with Distinct MENA Category** 

|                     | Reinterview |         |          |        |          |          |                           |
|---------------------|-------------|---------|----------|--------|----------|----------|---------------------------|
| Self-Response       | Lebanese    | Iranian | Egyptian | Syrian | Moroccan | Algerian | Other<br>Detailed<br>MENA |
| Lebanese            | 77.0%       | 0.0%    | 0.0%     | 0.0%   | 0.0%     | 0.0%     | 0.1%                      |
|                     | (16.03)     | (N/A)   | (N/A)    | (N/A)  | (N/A)    | (N/A)    | (0.14)                    |
| Iranian             | 0.0%        | 84.8%   | 0.0%     | 0.0%   | 0.0%     | 0.0%     | 0.1%                      |
|                     | (N/A)       | (6.19)  | (N/A)    | (N/A)  | (N/A)    | (N/A)    | (0.06)                    |
| Egyptian            | 0.0%        | 0.0%    | 63.8%    | 0.0%   | 0.0%     | 0.0%     | 0.0%                      |
|                     | (N/A)       | (N/A)   | (14.99)  | (N/A)  | (N/A)    | (N/A)    | (N/A)                     |
| Syrian              | 0.0%        | 0.0%    | 0.0%     | 95.9%  | 0.0%     | 0.0%     | 0.0%                      |
|                     | (N/A)       | (N/A)   | (N/A)    | (4.53) | (N/A)    | (N/A)    | (N/A)                     |
| Moroccan            | 0.0%        | 0.0%    | 0.0%     | 0.0%   | 88.5%    | 0.0%     | 0.0%                      |
|                     | (N/A)       | (N/A)   | (N/A)    | (N/A)  | (14.51)  | (N/A)    | (N/A)                     |
| Algerian            | 0.0%        | 0.0%    | 0.0%     | 0.0%   | 0.0%     | 100.0%   | 0.2%                      |
|                     | (N/A)       | (N/A)   | (N/A)    | (N/A)  | (N/A)    | (0.00)   | (0.18)                    |
| Other Detailed MENA | 0.0%        | 5.7%    | 0.0%     | 1.4%   | 0.0%     | 0.0%     | 62.9%                     |
|                     | (N/A)       | (3.94)  | (N/A)    | (1.76) | (N/A)    | (N/A)    | (11.61)                   |

Source: 2015 National Content Test data. Note: Estimates are weighted with standard errors in parentheses. Estimates in red have a cell count of 10 or fewer.

**Question Design with NO MENA Category** 

|                     |          |         | vicin 110 ivii | Reinterview | ,        |          |                           |
|---------------------|----------|---------|----------------|-------------|----------|----------|---------------------------|
| Self-Response       | Lebanese | Iranian | Egyptian       | Syrian      | Moroccan | Algerian | Other<br>Detailed<br>MENA |
| Lebanese            | 80.3%    | 0.0%    | 0.0%           | 0.3%        | 0.0%     | 0.0%     | 0.5%                      |
|                     | (12.18)  | (N/A)   | (N/A)          | (0.39)      | (N/A)    | (N/A)    | (0.40)                    |
| Iranian             | 0.0%     | 72.9%   | 0.0%           | 0.0%        | 8.3%     | 0.0%     | 5.0%                      |
|                     | (N/A)    | (10.67) | (N/A)          | (N/A)       | (12.49)  | (N/A)    | (5.12                     |
| Egyptian            | 0.0%     | 0.0%    | 100.0%         | 0.0%        | 0.0%     | 0.0%     | 0.0%                      |
|                     | (N/A)    | (N/A)   | (0.00)         | (N/A)       | (N/A)    | (N/A)    | (N/A)                     |
| Syrian              | 0.0%     | 0.0%    | 0.0%           | 58.1%       | 0.0%     | 0.0%     | 0.0%                      |
|                     | (N/A)    | (N/A)   | (N/A)          | (40.91)     | (N/A)    | (N/A)    | (N/A)                     |
| Moroccan            | 0.0%     | 0.0%    | 0.0%           | 0.0%        | 91.0%    | 0.0%     | 1.4%                      |
|                     | (N/A)    | (N/A)   | (N/A)          | (N/A)       | (13.08)  | (N/A)    | (1.43)                    |
| Algerian            | 0.0%     | 0.0%    | 0.0%           | 0.0%        | 0.0%     | 84.4%    | 0.0%                      |
|                     | (N/A)    | (N/A)   | (N/A)          | (N/A)       | (N/A)    | (84.95)  | (N/A)                     |
| Other Detailed MENA | 0.0%     | 0.7%    | 0.0%           | 0.8%        | 0.3%     | 15.6%    | 55.6%                     |
|                     | (N/A)    | (0.74)  | (N/A)          | (0.98)      | (0.43)   | (84.95)  | (10.53)                   |

Table I26. Self-Response Compared to Reinterview for Detailed MENA Groups by Presence of Distinct MENA Category for TQA

**Question Design with Distinct MENA Category** 

|                     | Reinterview |         |          |         |          |          |                           |  |
|---------------------|-------------|---------|----------|---------|----------|----------|---------------------------|--|
| Self-Response       | Lebanese    | Iranian | Egyptian | Syrian  | Moroccan | Algerian | Other<br>Detailed<br>MENA |  |
| Lebanese            | 100.0%      | 0.0%    | 0.0%     | 96.6%   | 0.0%     | 0.0%     | 0.0%                      |  |
|                     | (0.00)      | (N/A)   | (N/A)    | (95.73) | (N/A)    | (N/A)    | (N/A)                     |  |
| Iranian             | 0.0%        | 98.3%   | 0.0%     | 0.0%    | 0.0%     | 0.0%     | 0.8%                      |  |
|                     | (N/A)       | (2.72)  | (N/A)    | (N/A)   | (N/A)    | (N/A)    | (1.01)                    |  |
| Egyptian            | 0.0%        | 0.0%    | 47.6%    | 0.0%    | 0.0%     | 0.0%     | 0.0%                      |  |
|                     | (N/A)       | (N/A)   | (70.08)  | (N/A)   | (N/A)    | (N/A)    | (N/A)                     |  |
| Syrian              | 0.0%        | 0.0%    | 0.0%     | 3.4%    | 0.0%     | 0.0%     | 0.0%                      |  |
|                     | (N/A)       | (N/A)   | (N/A)    | (95.73) | (N/A)    | (N/A)    | (N/A)                     |  |
| Moroccan            | 0.0%        | 0.0%    | 0.0%     | 0.0%    | 0.0%     | 0.0%     | 0.0%                      |  |
|                     | (N/A)       | (N/A)   | (N/A)    | (N/A)   | (N/A)    | (N/A)    | (N/A)                     |  |
| Algerian            | 0.0%        | 0.0%    | 0.0%     | 0.0%    | 0.0%     | 0.0%     | 0.0%                      |  |
|                     | (N/A)       | (N/A)   | (N/A)    | (N/A)   | (N/A)    | (N/A)    | (N/A)                     |  |
| Other Detailed MENA | 0.0%        | 0.0%    | 0.0%     | 0.0%    | 0.0%     | 0.0%     | 22.8%                     |  |
|                     | (N/A)       | (N/A)   | (N/A)    | (N/A)   | (N/A)    | (N/A)    | (26.10)                   |  |

Source: 2015 National Content Test data. Note: Estimates are weighted with standard errors in parentheses. Estimates in red have a cell count of 10 or fewer.

**Question Design with NO MENA Category** 

|                     | Reinterview |         |          |        |          |          |                           |
|---------------------|-------------|---------|----------|--------|----------|----------|---------------------------|
| Self-Response       | Lebanese    | Iranian | Egyptian | Syrian | Moroccan | Algerian | Other<br>Detailed<br>MENA |
| Lebanese            | 43.4%       | 0.0%    | 0.0%     | 0.0%   | 0.0%     | 0.0%     | 0.0%                      |
|                     | (56.64)     | (N/A)   | (N/A)    | (N/A)  | (N/A)    | (N/A)    | (N/A)                     |
| Iranian             | 0.0%        | 100.0%  | 0.0%     | 0.0%   | 0.0%     | 0.0%     | 0.0%                      |
|                     | (N/A)       | (0.00)  | (N/A)    | (N/A)  | (N/A)    | (N/A)    | (N/A)                     |
| Egyptian            | 0.0%        | 0.0%    | 0.0%     | 0.0%   | 0.0%     | 0.0%     | 0.0%                      |
|                     | (N/A)       | (N/A)   | (N/A)    | (N/A)  | (N/A)    | (N/A)    | (N/A)                     |
| Syrian              | 45.9%       | 0.0%    | 0.0%     | 100.0% | 0.0%     | 0.0%     | 0.0%                      |
|                     | (57.58)     | (N/A)   | (N/A)    | (0.00) | (N/A)    | (N/A)    | (N/A)                     |
| Moroccan            | 0.0%        | 0.0%    | 0.0%     | 0.0%   | 0.0%     | 0.0%     | 0.0%                      |
|                     | (N/A)       | (N/A)   | (N/A)    | (N/A)  | (N/A)    | (N/A)    | (N/A)                     |
| Algerian            | 0.0%        | 0.0%    | 0.0%     | 0.0%   | 0.0%     | 0.0%     | 0.0%                      |
|                     | (N/A)       | (N/A)   | (N/A)    | (N/A)  | (N/A)    | (N/A)    | (N/A)                     |
| Other Detailed MENA | 0.0%        | 0.0%    | 0.0%     | 0.0%   | 100.0%   | 0.0%     | 23.2%                     |
|                     | (N/A)       | (N/A)   | (N/A)    | (N/A)  | (0.00)   | (N/A)    | (18.24)                   |

Table I27. Self-Response Compared to Reinterview for Detailed MENA Groups by Presence of Distinct MENA Category for Paper

**Question Design with Distinct MENA Category** 

|                     | Reinterview |         |          |        |          |          |                           |
|---------------------|-------------|---------|----------|--------|----------|----------|---------------------------|
| Self-Response       | Lebanese    | Iranian | Egyptian | Syrian | Moroccan | Algerian | Other<br>Detailed<br>MENA |
| Lebanese            | 96.4%       | 0.0%    | 0.0%     | 0.0%   | 0.0%     | 0.0%     | 0.0%                      |
|                     | (6.09)      | (N/A)   | (N/A)    | (N/A)  | (N/A)    | (N/A)    | (N/A)                     |
| Iranian             | 0.0%        | 97.9%   | 0.0%     | 0.0%   | 0.0%     | 0.0%     | 2.6%                      |
|                     | (N/A)       | (2.62)  | (N/A)    | (N/A)  | (N/A)    | (N/A)    | (2.82)                    |
| Egyptian            | 0.0%        | 0.0%    | 66.3%    | 0.0%   | 0.0%     | 0.0%     | 0.0%                      |
|                     | (N/A)       | (N/A)   | (42.33)  | (N/A)  | (N/A)    | (N/A)    | (N/A)                     |
| Syrian              | 1.9%        | 0.0%    | 0.0%     | 100.0% | 0.0%     | 0.0%     | 0.0%                      |
|                     | (3.48)      | (N/A)   | (N/A)    | (0.00) | (N/A)    | (N/A)    | (N/A)                     |
| Moroccan            | 0.0%        | 0.0%    | 0.0%     | 0.0%   | 100.0%   | 0.0%     | 0.5%                      |
|                     | (N/A)       | (N/A)   | (N/A)    | (N/A)  | (0.00)   | (N/A)    | (0.40)                    |
| Algerian            | 0.0%        | 0.0%    | 0.0%     | 0.0%   | 0.0%     | 100.0%   | 0.0%                      |
|                     | (N/A)       | (N/A)   | (N/A)    | (N/A)  | (N/A)    | (0.00)   | (N/A)                     |
| Other Detailed MENA | 0.0%        | 0.0%    | 0.0%     | 0.0%   | 0.0%     | 0.0%     | 11.2%                     |
|                     | (N/A)       | (N/A)   | (N/A)    | (N/A)  | (N/A)    | (N/A)    | (5.82)                    |

Source: 2015 National Content Test data. Note: Estimates are weighted with standard errors in parentheses. Estimates in red have a cell count of 10 or fewer.

**Question Design with NO MENA Category** 

|                     | Reinterview |         |          |         |          |          |                           |
|---------------------|-------------|---------|----------|---------|----------|----------|---------------------------|
| Self-Response       | Lebanese    | Iranian | Egyptian | Syrian  | Moroccan | Algerian | Other<br>Detailed<br>MENA |
| Lebanese            | 76.3%       | 0.0%    | 0.0%     | 0.0%    | 0.0%     | 0.0%     | 0.0%                      |
|                     | (47.05)     | (N/A)   | (N/A)    | (N/A)   | (N/A)    | (N/A)    | (N/A)                     |
| Iranian             | 0.0%        | 88.0%   | 0.0%     | 0.0%    | 0.0%     | 0.0%     | 0.0%                      |
|                     | (N/A)       | (11.93) | (N/A)    | (N/A)   | (N/A)    | (N/A)    | (N/A)                     |
| Egyptian            | 0.0%        | 0.0%    | 0.0%     | 0.0%    | 0.0%     | 0.0%     | 0.0%                      |
|                     | (N/A)       | (N/A)   | (N/A)    | (N/A)   | (N/A)    | (N/A)    | (N/A)                     |
| Syrian              | 0.0%        | 0.0%    | 0.0%     | 71.7%   | 0.0%     | 0.0%     | 0.0%                      |
|                     | (N/A)       | (N/A)   | (N/A)    | (11.30) | (N/A)    | (N/A)    | (N/A)                     |
| Moroccan            | 0.0%        | 0.0%    | 0.0%     | 0.0%    | 14.7%    | 0.0%     | 0.0%                      |
|                     | (N/A)       | (N/A)   | (N/A)    | (N/A)   | (15.89)  | (N/A)    | (N/A)                     |
| Algerian            | 0.0%        | 0.0%    | 0.0%     | 0.0%    | 0.0%     | 0.0%     | 0.0%                      |
|                     | (N/A)       | (N/A)   | (N/A)    | (N/A)   | (N/A)    | (N/A)    | (N/A)                     |
| Other Detailed MENA | 3.8%        | 0.7%    | 0.0%     | 0.0%    | 0.0%     | 0.0%     | 51.8%                     |
|                     | (8.19)      | (0.81)  | (N/A)    | (N/A)   | (N/A)    | (N/A)    | (20.53)                   |

# Appendix J. Additional Instructions and Terminology Tables

Table J1. Race/Ethnicity Distribution by Instructions and Terminology for All Modes

| Alone or In Combination<br>Groups | Race/Ori <sub>2</sub> | gin Terms      | Race/Ethni   | icity Terms    | No Terms<br>("Categories") |                |  |
|-----------------------------------|-----------------------|----------------|--------------|----------------|----------------------------|----------------|--|
|                                   | Old                   | New            | Old          | New            | Old                        | New            |  |
|                                   | Instructions          | Instructions   | Instructions | Instructions   | Instructions               | Instructions   |  |
| White                             | 71.7%                 | 74.3%          | 75.9%        | 73.2%          | 76.4%                      | 73.3%          |  |
|                                   | (0.71)                | (0.71)         | (0.55)       | (0.75)         | (0.55)                     | (0.62)         |  |
| Hispanic                          | 14.1%                 | 13.0%          | 11.8%        | 13.8%          | 11.9%                      | 14.0%          |  |
|                                   | (0.33)                | (0.31)         | (0.28)       | (0.27)         | (0.26)                     | (0.29)         |  |
| Black                             | 11.7%                 | 10.0%          | 8.8%         | 11.0%          | 8.8%                       | 10.7%          |  |
|                                   | (0.56)                | (0.51)         | (0.42)       | (0.57)         | (0.44)                     | (0.54)         |  |
| Asian                             | 6.3%                  | 6.7%           | 7.1%         | 6.6%           | 7.0%                       | 6.6%           |  |
|                                   | (0.21)                | (0.20)         | (0.19)       | (0.20)         | (0.19)                     | (0.21)         |  |
| AIAN                              | 3.3%                  | 4.3%           | 4.2%         | 4.0%           | 3.9%                       | 3.9%           |  |
|                                   | (0.07)                | (0.10)         | (0.10)       | (0.08)         | (0.09)                     | (0.09)         |  |
| MENA                              | 0.8%                  | 0.9%           | 0.9%         | 0.9%           | 1.0%                       | 1.0%           |  |
|                                   | (0.04)                | (0.05)         | (0.05)       | (0.05)         | (0.05)                     | (0.05)         |  |
| NHPI                              | 0.4%                  | 0.4%           | 0.3%         | 0.4%           | 0.3%                       | 0.4%           |  |
|                                   | (0.02)                | (0.03)         | (0.03)       | (0.03)         | (0.03)                     | (0.02)         |  |
| SOR                               | 3.9%                  | 3.7%           | 4.2%         | 4.6%           | 4.5%                       | 3.3%           |  |
|                                   | (0.09)                | (0.09)         | (0.13)       | (0.10)         | (0.13)                     | (0.08)         |  |
| Invalid                           | 0.4%                  | 0.4%           | 0.4%         | 0.4%           | 0.4%                       | 0.4%           |  |
|                                   | (0.02)                | (0.03)         | (0.03)       | (0.02)         | (0.03)                     | (0.03)         |  |
| Missing                           | 0.9%<br>(0.04)        | 0.9%<br>(0.06) | 0.8% (0.06)  | 1.0%<br>(0.04) | 0.7%<br>(0.05)             | 0.8%<br>(0.04) |  |

Table J2. Race/Ethnicity Distribution by Instructions and Terminology for TQA

| Alone or In Combination<br>Groups | Race/Ori <sub>2</sub> | gin Terms    | Race/Ethni   | icity Terms  | No Terms<br>("Categories") |              |  |
|-----------------------------------|-----------------------|--------------|--------------|--------------|----------------------------|--------------|--|
|                                   | Old                   | New          | Old          | New          | Old                        | New          |  |
|                                   | Instructions          | Instructions | Instructions | Instructions | Instructions               | Instructions |  |
| White                             | 75.7%                 | 75.2%        | 74.9%        | 77.1%        | 75.3%                      | 75.8%        |  |
|                                   | (0.97)                | (1.11)       | (0.96)       | (0.97)       | (0.96)                     | (0.96)       |  |
| Hispanic                          | 11.8%                 | 10.9%        | 11.4%        | 10.4%        | 11.7%                      | 11.6%        |  |
|                                   | (0.45)                | (0.48)       | (0.51)       | (0.43)       | (0.48)                     | (0.47)       |  |
| Black                             | 14.0%                 | 14.4%        | 14.1%        | 13.2%        | 13.8%                      | 13.4%        |  |
|                                   | (0.90)                | (0.84)       | (0.81)       | (0.81)       | (0.86)                     | (0.82)       |  |
| Asian                             | 2.3%                  | 2.6%         | 2.5%         | 2.3%         | 2.6%                       | 2.4%         |  |
|                                   | (0.20)                | (0.23)       | (0.23)       | (0.21)       | (0.27)                     | (0.21)       |  |
| AIAN                              | 5.2%                  | 5.3%         | 5.4%         | 5.7%         | 5.7%                       | 5.6%         |  |
|                                   | (0.29)                | (0.28)       | (0.30)       | (0.30)       | (0.32)                     | (0.30)       |  |
| MENA                              | 0.5%                  | 0.5%         | 0.6%         | 0.5%         | 0.6%                       | 0.5%         |  |
|                                   | (0.10)                | (0.07)       | (0.12)       | (0.09)       | (0.12)                     | (0.11)       |  |
| NHPI                              | 0.3%                  | 0.3%         | 0.2%         | 0.2%         | 0.2%                       | 0.3%         |  |
|                                   | (0.06)                | (0.06)       | (0.04)       | (0.05)       | (0.06)                     | (0.06)       |  |
| SOR                               | 4.3%                  | 4.9%         | 4.0%         | 4.5%         | 4.5%                       | 4.6%         |  |
|                                   | (0.29)                | (0.32)       | (0.25)       | (0.29)       | (0.29)                     | (0.28)       |  |
| Invalid                           | 0.3%                  | 0.3%         | 0.3%         | 0.3%         | 0.2%                       | 0.2%         |  |
|                                   | (0.07)                | (0.06)       | (0.08)       | (0.10)       | (0.05)                     | (0.06)       |  |
| Missing                           | 0.5%                  | 1.0%         | 0.7%         | 0.5%         | 0.5%                       | 0.7%         |  |
|                                   | (0.10)                | (0.33)       | (0.14)       | (0.10)       | (0.11)                     | (0.12)       |  |

Table J3. Race/Ethnicity Distribution by Instructions and Terminology for Paper

| Alone or In Combination<br>Groups          | Race/Origin Terms |                 | Race/Ethni          | icity Terms         | No Terms<br>("Categories") |                     |  |
|--------------------------------------------|-------------------|-----------------|---------------------|---------------------|----------------------------|---------------------|--|
|                                            |                   |                 | Old<br>Instructions | New<br>Instructions | Old<br>Instructions        | New<br>Instructions |  |
| White                                      | 64.9%<br>(0.82)   | 64.2%<br>(0.90) | N/A                 | 66.1%<br>(0.88)     | N/A                        | 65.6%<br>(0.65)     |  |
| Hispanic                                   | 17.6%<br>(0.36)   | 17.2%<br>(0.48) | N/A                 | 17.5%<br>(0.31)     | N/A                        | 19.3%<br>(0.31)     |  |
| Black                                      | 16.2%<br>(0.65)   | 15.8%<br>(0.73) | N/A                 | 16.0%<br>(0.72)     | N/A                        | 15.3%<br>(0.73)     |  |
| Asian                                      | 4.9%<br>(0.20)    | 4.6%<br>(0.27)  | N/A                 | 5.0%<br>(0.24)      | N/A                        | 4.9%<br>(0.24)      |  |
| AIAN                                       | 2.1%<br>(0.08)    | 2.5%<br>(0.16)  | N/A                 | 2.8%<br>(0.12)      | N/A                        | 2.8%<br>(0.13)      |  |
| MENA                                       | 0.5%<br>(0.05)    | 0.8%<br>(0.11)  | N/A                 | 0.7%<br>(0.08)      | N/A                        | 0.8%<br>(0.08)      |  |
| NHPI                                       | 0.4%<br>(0.03)    | 0.4%<br>(0.07)  | N/A                 | 0.4%<br>(0.06)      | N/A                        | 0.4%<br>(0.04)      |  |
| SOR                                        | 3.5%<br>(0.11)    | 0.9%<br>(0.09)  | N/A                 | 5.0%<br>(0.16)      | N/A                        | 0.8%<br>(0.07)      |  |
| Invalid                                    | 0.4%<br>(0.04)    | 0.4%<br>(0.07)  | N/A                 | 0.3%<br>(0.03)      | N/A                        | 0.4%<br>(0.04)      |  |
| Missing Source: 2015 National Content Test | 1.1%<br>(0.06)    | 0.9%<br>(0.09)  | N/A                 | 1.4%<br>(0.07)      | N/A                        | 0.9%<br>(0.07)      |  |

Source: 2015 National Content Test data. Note: Estimates are weighted with standard errors in parentheses.

Table J4. Detailed Reporting for Major Race/Ethnicity Groups by Instructions and Terminology for All Modes

(Percentage providing detailed responses)

| Detailed Reporting | Race/Origin Terms                   |                 | Race/Ethni          | icity Terms  | No Terms<br>("Categories") |                     |  |
|--------------------|-------------------------------------|-----------------|---------------------|--------------|----------------------------|---------------------|--|
|                    | Old New Instructions Instructions I |                 | Old<br>Instructions | - 10 11      |                            | New<br>Instructions |  |
| White              | 72.3%                               | 79.7%           | 84.3%               | 74.7%        | 84.0%                      | 77.0%               |  |
|                    | (0.63)                              | (0.49)          | (0.36)              | (0.53)       | (0.29)                     | (0.42)              |  |
| Hispanic           | 87.2%<br>(0.30)                     | 89.6%<br>(0.36) | 93.7%<br>(0.33)     | 90.9% (0.30) | 93.3%<br>(0.33)            | 91.0%<br>(0.30)     |  |
| Black              | 66.8%                               | 76.0%           | 85.2%               | 72.5%        | 83.3%                      | 80.0%               |  |
|                    | (0.70)                              | (0.82)          | (0.58)              | (0.66)       | (0.64)                     | (0.50)              |  |
| Asian              | 95.7%                               | 96.9%           | 97.9%               | 96.8%        | 97.8%                      | 97.3%               |  |
|                    | (0.32)                              | (0.26)          | (0.27)              | (0.26)       | (0.25)                     | (0.23)              |  |
| AIAN               | 68.4%                               | 70.1%           | 66.5%               | 67.6%        | 69.1%                      | 67.9%               |  |
|                    | (1.02)                              | (0.98)          | (1.09)              | (0.98)       | (1.02)                     | (0.94)              |  |
| MENA               | 93.6%                               | 92.0%           | 92.8%               | 91.9%        | 91.6%                      | 88.4%               |  |
|                    | (1.10)                              | (1.03)          | (1.49)              | (1.06)       | (1.29)                     | (1.40)              |  |
| NHPI               | 84.6%                               | 80.7%           | 83.7%               | 86.6%        | 86.9%                      | 81.2%               |  |
|                    | (1.87)                              | (2.59)          | (2.44)              | (1.92)       | (2.23)                     | (2.51)              |  |
| SOR                | 72.9%                               | 74.2%           | 72.7%               | 70.9%        | 73.8%                      | 73.8%               |  |
|                    | (0.80)                              | (1.14)          | (1.16)              | (0.93)       | (1.01)                     | (1.03)              |  |

Table J5. Detailed Reporting for Major Race/Ethnicity Groups by Instructions and Terminology for TQA

(Percentage providing detailed responses)

| Detailed Reporting | Race/Origin Terms                   |        | Race/Ethni          | icity Terms         | No Terms<br>("Categories") |                     |  |
|--------------------|-------------------------------------|--------|---------------------|---------------------|----------------------------|---------------------|--|
|                    | Old New Instructions Instructions 1 |        | Old<br>Instructions | New<br>Instructions | Old<br>Instructions        | New<br>Instructions |  |
| White              | 80.5%                               | 80.6%  | 80.0%               | 80.9%               | 79.8%                      | 80.5%               |  |
|                    | (0.73)                              | (0.64) | (0.74)              | (0.74)              | (0.68)                     | (0.71)              |  |
| Hispanic           | 92.3%                               | 91.5%  | 91.5%               | 91.6%               | 92.0%                      | 93.9%               |  |
|                    | (0.83)                              | (0.95) | (0.99)              | (0.96)              | (1.00)                     | (0.85)              |  |
| Black              | 85.4%                               | 84.3%  | 85.4%               | 85.9%               | 84.0%                      | 85.2%               |  |
|                    | (1.13)                              | (1.18) | (1.33)              | (1.27)              | (1.37)                     | (1.34)              |  |
| Asian              | 96.1%                               | 97.8%  | 94.2%               | 96.2%               | 94.0%                      | 97.5%               |  |
|                    | (1.60)                              | (1.00) | (2.38)              | (1.47)              | (1.98)                     | (0.94)              |  |
| AIAN               | 53.2%                               | 59.2%  | 55.6%               | 58.2%               | 56.5%                      | 59.1%               |  |
|                    | (2.77)                              | (2.54) | (2.68)              | (2.46)              | (2.75)                     | (2.72)              |  |
| MENA               | 91.2% 93.0%                         |        | 94.0%               | 89.0%               | 85.6%                      | 89.1%               |  |
|                    | (3.62) (3.00)                       |        | (2.64)              | (4.78)              | (6.13)                     | (5.16)              |  |
| NHPI               | 86.5%                               | 79.5%  | 71.2%               | 63.4%               | 69.9%                      | 84.8%               |  |
|                    | (6.11)                              | (8.84) | (8.90)              | (10.08)             | (11.60)                    | (6.79)              |  |
| SOR                | 85.5%                               | 86.7%  | 80.7%               | 85.2%               | 82.9%                      | 82.5%               |  |
|                    | (1.91)                              | (2.01) | (2.60)              | (1.89)              | (2.17)                     | (2.01)              |  |

Source: 2015 National Content Test data. Note: Estimates are weighted with standard errors in parentheses.

Table J6. Detailed Reporting for Major Race/Ethnicity Groups by Instructions and Terminology for Paper

(Percentage providing detailed responses)

| Detailed Reporting | Race/Origin Terms   |                     | Race/Ethni          | icity Terms         | No Terms<br>("Categories") |                     |  |
|--------------------|---------------------|---------------------|---------------------|---------------------|----------------------------|---------------------|--|
|                    | Old<br>Instructions | New<br>Instructions | Old<br>Instructions | New<br>Instructions | Old<br>Instructions        | New<br>Instructions |  |
| White              | 47.6%<br>(0.48)     | 50.0%<br>(0.76)     | N/A                 | 49.8%<br>(0.53)     | N/A                        | 56.0%<br>(0.62)     |  |
| Hispanic           | 80.6%<br>(0.49)     | 75.9%<br>(1.04)     | N/A                 | 86.5%<br>(0.63)     | N/A                        | 87.0%<br>(0.61)     |  |
| Black              | 51.6%<br>(0.74)     | 54.8%<br>(1.38)     | N/A                 | 56.0%<br>(0.88)     | N/A                        | 73.2%<br>(0.92)     |  |
| Asian              | 89.5%<br>(0.86)     | 87.6%<br>(1.39)     | N/A                 | 92.7%<br>(0.85)     | N/A                        | 93.4%<br>(0.82)     |  |
| AIAN               | 67.7%<br>(1.82)     | 71.1%<br>(2.88)     | N/A                 | 66.8%<br>(2.06)     | N/A                        | 59.4%<br>(2.20)     |  |
| MENA               | 97.9%<br>(1.40)     | 82.2%<br>(4.44)     | N/A                 | 83.0%<br>(3.39)     | N/A                        | 87.5%<br>(3.06)     |  |
| NHPI               | 77.3%<br>(3.81)     | 72.4%<br>(7.03)     | N/A                 | 88.0%<br>(3.28)     | N/A                        | 78.9%<br>(4.53)     |  |
| SOR                | 71.7%<br>(1.38)     | 86.0%<br>(3.23)     | N/A                 | 68.6%<br>(1.70)     | N/A                        | 84.0%<br>(3.08)     |  |

Table J7. Reporting of Two or More Race/Ethnicity Groups by Instruction Type for All Modes

|                                      | Old<br>Instructions | New<br>Instructions |
|--------------------------------------|---------------------|---------------------|
| Two or More<br>Race/Ethnicity Groups | 11.8% (0.07)        | 12.3% (0.08)        |

Source: 2015 National Content Test data.

Note: Estimates are weighted with standard errors in parentheses.

Table J8. Reporting of Two or More Race/Ethnicity Groups by Instruction Type for TQA

|                                      | Old<br>Instructions | New<br>Instructions |
|--------------------------------------|---------------------|---------------------|
| Two or More<br>Race/Ethnicity Groups | 12.3% (0.25)        | 12.5% (0.24)        |

Source: 2015 National Content Test data.

Note: Estimates are weighted with standard errors in parentheses.

Table J9. Reporting of Two or More Race/Ethnicity Groups by Instruction Type for Paper

|                                      | Old<br>Instructions | New<br>Instructions |
|--------------------------------------|---------------------|---------------------|
| Two or More<br>Race/Ethnicity Groups | 9.3% (0.16)         | 10.3% (0.18)        |

Source: 2015 National Content Test data.

Note: Estimates are weighted with standard errors in parentheses.

Table J10. Consistency Between Self-Response and Reinterview for Major Race/Ethnicity Groups by Instructions for All Modes

|                       | White  | Hispanic | Black  | Asian  | AIAN   | MENA    | NHPI    | SOR     | Multiple |
|-----------------------|--------|----------|--------|--------|--------|---------|---------|---------|----------|
| OLD: "Mark [X] one or | 95.2%  | 71.4%    | 97.3%  | 97.2%  | 86.4%  | 47.7%   | 47.7%   | 22.4%   | 57.6%    |
| more boxes"           | (0.26) | (1.52)   | (0.47) | (0.75) | (7.06) | (11.19) | (13.97) | (15.16) | (1.34)   |
| NEW: "Mark all boxes  | 95.0%  | 72.7%    | 95.5%  | 96.4%  | 78.8%  | 55.1%   | 47.1%   | 20.3%   | 60.2%    |
| that apply"           | (0.27) | (1.84)   | (0.55) | (0.58) | (6.74) | (13.85) | (15.27) | (9.83)  | (1.19)   |

Source: 2015 National Content Test data. Note: Estimates are weighted with standard errors in parentheses. Estimates in red have a cell count of 10 or fewer

Table J11. Consistency Between Self-Response and Reinterview for Major Race/Ethnicity Groups by Instructions for TQA

|                                         | White  | Hispanic | Black  | Asian  | AIAN    | MENA    | NHPI   | SOR     | Multiple |
|-----------------------------------------|--------|----------|--------|--------|---------|---------|--------|---------|----------|
| OLD: "Mark [X] one or more boxes"       | 94.2%  | 69.0%    | 98.3%  | 98.2%  | 86.5%   | 47.7%   | 100.0% | 0.0%    | 59.9%    |
|                                         | (0.86) | (5.21)   | (0.88) | (1.76) | (11.75) | (26.80) | (0.00) | (N/A)   | (3.80)   |
| <b>NEW:</b> "Mark all boxes that apply" | 94.6%  | 63.3%    | 96.5%  | 92.8%  | 79.5%   | 18.9%   | 100.0% | 35.6%   | 60.8%    |
|                                         | (0.68) | (7.47)   | (0.98) | (3.65) | (12.13) | (39.80) | (0.00) | (41.53) | (3.24)   |

Table J12. Consistency Between Self-Response and Reinterview for Major Race/Ethnicity Groups by Instructions for Paper

|                                   | White  | Hispanic | Black  | Asian  | AIAN    | MENA    | NHPI    | SOR     | Multiple |
|-----------------------------------|--------|----------|--------|--------|---------|---------|---------|---------|----------|
| OLD: "Mark [X] one or more boxes" | 96.6%  | 78.8%    | 96.6%  | 94.6%  | 91.3%   | 2.9%    | 35.9%   | 1.7%    | 46.6%    |
|                                   | (0.67) | (2.83)   | (0.94) | (3.74) | (6.38)  | (2.88)  | (49.49) | (2.83)  | (3.46)   |
| NEW: "Mark all boxes              | 95.8%  | 81.2%    | 93.3%  | 98.1%  | 65.0%   | 35.8%   | 54.3%   | 54.8%   | 42.9%    |
| that apply"                       | (0.69) | (2.54)   | (1.37) | (0.79) | (13.27) | (33.76) | (47.51) | (30.45) | (2.79)   |

Table J13. Consistency Between Self-Response and Reinterview for Major Race/Ethnicity Groups by Terminology for All Modes

|                                | White  | Hispanic | Black  | Asian  | AIAN    | MENA    | NHPI    | SOR     | Multiple |
|--------------------------------|--------|----------|--------|--------|---------|---------|---------|---------|----------|
| Race/Origin                    | 95.4%  | 73.7%    | 96.9%  | 97.0%  | 90.7%   | 51.9%   | 60.3%   | 15.8%   | 57.1%    |
|                                | (0.33) | (1.77)   | (0.51) | (0.93) | (3.93)  | (12.69) | (14.15) | (16.63) | (1.69)   |
| Race/Ethnicity                 | 94.8%  | 68.4%    | 96.7%  | 95.8%  | 85.0%   | 56.9%   | 63.0%   | 35.5%   | 60.3%    |
|                                | (0.36) | (2.42)   | (0.70) | (0.83) | (6.99)  | (19.74) | (16.96) | (17.46) | (1.73)   |
| No terms at all ("categories") | 95.2%  | 73.9%    | 95.3%  | 97.8%  | 71.1%   | 45.5%   | 15.0%   | 5.2%    | 59.9%    |
|                                | (0.27) | (2.02)   | (0.98) | (0.46) | (11.73) | (16.27) | (10.38) | (5.70)  | (1.47)   |

Source: 2015 National Content Test data. Note: Estimates are weighted with standard errors in parentheses. Estimates in red have a cell count of 10 or fewer.

Table J14. Consistency Between Self-Response and Reinterview for Major Race/Ethnicity Groups by Terminology for TQA

|                                | White  | Hispanic | Black  | Asian  | AIAN    | MENA    | NHPI   | SOR     | Multiple |
|--------------------------------|--------|----------|--------|--------|---------|---------|--------|---------|----------|
| Race/Origin                    | 94.7%  | 71.3%    | 96.5%  | 97.2%  | 85.4%   | 4.7%    | 100.0% | 0.0%    | 50.2%    |
|                                | (1.24) | (5.97)   | (1.21) | (2.79) | (13.69) | (60.21) | (0.00) | (N/A)   | (5.39)   |
| Race/Ethnicity                 | 94.3%  | 61.3%    | 97.9%  | 92.1%  | 86.0%   | 54.3%   | 0.0%   | 0.0%    | 62.5%    |
|                                | (0.92) | (11.31)  | (1.05) | (4.17) | (12.54) | (30.01) | (N/A)  | (N/A)   | (4.65)   |
| No terms at all ("categories") | 94.2%  | 66.8%    | 98.0%  | 96.5%  | 81.1%   | 63.0%   | 0.0%   | 26.3%   | 67.4%    |
|                                | (0.70) | (6.21)   | (1.31) | (3.27) | (18.19) | (59.58) | (N/A)  | (34.26) | (4.05)   |

Table J15. Consistency Between Self-Response and Reinterview for Major Race/Ethnicity Groups by Terminology for Paper

|                                | White  | Hispanic | Black  | Asian  | AIAN    | MENA    | NHPI    | SOR     | Multiple |
|--------------------------------|--------|----------|--------|--------|---------|---------|---------|---------|----------|
| Race/Origin                    | 96.9%  | 83.2%    | 97.0%  | 95.3%  | 86.8%   | 12.0%   | 65.3%   | 1.7%    | 44.7%    |
|                                | (0.53) | (2.09)   | (0.82) | (3.07) | (7.63)  | (11.20) | (31.66) | (2.80)  | (2.81)   |
| Race/Ethnicity                 | 94.8%  | 61.2%    | 95.5%  | 100.0% | 80.0%   | 25.8%   | 100.0%  | 76.0%   | 47.1%    |
|                                | (1.08) | (4.57)   | (1.77) | (0.00) | (21.63) | (47.78) | (0.00)  | (28.68) | (4.27)   |
| No terms at all ("categories") | 96.0%  | 96.3%    | 87.7%  | 95.8%  | 42.8%   | 58.3%   | 23.9%   | 0.0%    | 40.3%    |
|                                | (0.82) | (1.56)   | (3.35) | (1.88) | (14.08) | (44.60) | (76.81) | (N/A)   | (4.15)   |

Table J16. Consistency Between Self-Response and Reinterview for Selected Multiple-Response Groups by Instructions for All Modes

|                                   | White<br>and<br>Black | White<br>and<br>Hispanic | White<br>and<br>Asian | White<br>and<br>AIAN | Hispanic<br>and<br>Black | Black<br>and<br>AIAN | Hispanic<br>and<br>AIAN | White<br>and<br>MENA | White,<br>Black<br>and<br>AIAN | White,<br>Hispanic<br>and<br>AIAN |
|-----------------------------------|-----------------------|--------------------------|-----------------------|----------------------|--------------------------|----------------------|-------------------------|----------------------|--------------------------------|-----------------------------------|
| OLD: "Mark [X] one or more boxes" | 63.3%                 | 28.0%                    | 73.8%                 | 43.7%                | 38.5%                    | 16.4%                | 34.4%                   | 60.1%                | 47.2%                          | 27.5%                             |
|                                   | (7.69)                | (1.88)                   | (5.28)                | (2.80)               | (8.16)                   | (5.89)               | (12.74)                 | (7.14)               | (14.94)                        | (7.86)                            |
| NEW: "Mark all boxes that apply"  | 69.5%                 | 34.6%                    | 73.1%                 | 49.2%                | 42.6%                    | 26.2%                | 26.8%                   | 52.0%                | 63.1%                          | 27.8%                             |
|                                   | (5.32)                | (1.76)                   | (5.65)                | (2.74)               | (7.96)                   | (5.06)               | (8.62)                  | (7.84)               | (11.01)                        | (8.12)                            |

Source: 2015 National Content Test data. Note: Estimates are weighted with standard errors in parentheses.

Table J17. Consistency Between Self-Response and Reinterview for Selected Multiple-Response Groups by Instructions for TQA

|             | White<br>and<br>Black | White<br>and<br>Hispanic | White<br>and<br>Asian | White<br>and<br>AIAN | Hispanic<br>and<br>Black | Black<br>and<br>AIAN | Hispanic<br>and<br>AIAN | White<br>and<br>MENA | White,<br>Black<br>and<br>AIAN | White,<br>Hispanic<br>and<br>AIAN |
|-------------|-----------------------|--------------------------|-----------------------|----------------------|--------------------------|----------------------|-------------------------|----------------------|--------------------------------|-----------------------------------|
| OLD:        |                       |                          |                       |                      |                          |                      |                         |                      |                                |                                   |
| "Mark [X]   | 64.7%                 | 26.6%                    | 69.8%                 | 52.7%                | 38.7%                    | 15.1%                | 9.9%                    | 16.2%                | 97.1%                          | 10.7%                             |
| one or more | (38.01)               | (5.85)                   | (19.21)               | (7.23)               | (40.45)                  | (10.74)              | (17.09)                 | (16.74)              | (42.64)                        | (19.87)                           |
| boxes"      |                       |                          |                       |                      |                          |                      |                         |                      |                                |                                   |
| NEW:        |                       |                          |                       |                      |                          |                      |                         |                      |                                |                                   |
| "Mark all   | 83.6%                 | 34.0%                    | 7.9%                  | 56.7%                | 23.5%                    | 20.0%                | 27.5%                   | 91.7%                | 30.7%                          | 7.9%                              |
| boxes that  | (13.66)               | (4.88)                   | (11.58)               | (5.09)               | (26.41)                  | (10.32)              | (43.84)                 | (7.80)               | (20.48)                        | (6.71)                            |
| apply"      |                       |                          |                       |                      |                          |                      |                         |                      |                                |                                   |

Table J18. Consistency Between Self-Response and Reinterview for Selected Multiple-Response Groups by Instructions for Paper

|             | White<br>and<br>Black | White<br>and<br>Hispanic | White<br>and<br>Asian | White<br>and<br>AIAN | Hispanic<br>and<br>Black | Black<br>and<br>AIAN | Hispanic<br>and<br>AIAN | White<br>and<br>MENA | White,<br>Black<br>and<br>AIAN | White,<br>Hispanic<br>and<br>AIAN |
|-------------|-----------------------|--------------------------|-----------------------|----------------------|--------------------------|----------------------|-------------------------|----------------------|--------------------------------|-----------------------------------|
| OLD:        |                       |                          |                       |                      |                          |                      |                         |                      |                                |                                   |
| "Mark [X]   | 48.1%                 | 29.7%                    | 80.6%                 | 19.2%                | 39.7%                    | 17.6%                | 8.6%                    | 54.9%                | 8.8%                           | 31.2%                             |
| one or more | (23.72)               | (4.02)                   | (10.03)               | (5.00)               | (24.02)                  | (10.22)              | (6.98)                  | (19.40)              | (20.19)                        | (24.99)                           |
| boxes"      |                       |                          |                       |                      |                          |                      |                         |                      |                                |                                   |
| NEW:        |                       |                          |                       |                      |                          |                      |                         |                      |                                |                                   |
| "Mark all   | 55.4%                 | 32.5%                    | 56.3%                 | 31.4%                | 37.0%                    | 9.9%                 | 4.7%                    | 31.7%                | 48.0%                          | 34.2%                             |
| boxes that  | (12.77)               | (4.13)                   | (12.49)               | (4.78)               | (15.54)                  | (5.18)               | (3.01)                  | (14.94)              | (24.48)                        | (19.62)                           |
| apply"      |                       |                          |                       |                      |                          |                      |                         |                      |                                |                                   |

Table J19. Consistency Between Self-Response and Reinterview for Selected Multiple-Response Groups by Terminology for All Modes

|                                | White<br>and<br>Black | White<br>and<br>Hispanic | White<br>and<br>Asian | White<br>and<br>AIAN | Hispanic<br>and<br>Black | Black<br>and<br>AIAN | Hispanic<br>and<br>AIAN | White<br>and<br>MENA | White,<br>Black<br>and<br>AIAN | White,<br>Hispanic<br>and<br>AIAN |
|--------------------------------|-----------------------|--------------------------|-----------------------|----------------------|--------------------------|----------------------|-------------------------|----------------------|--------------------------------|-----------------------------------|
| Race/Origin                    | 62.3%                 | 31.0%                    | 71.9%                 | 42.2%                | 46.5%                    | 23.4%                | 25.6%                   | 62.3%                | 67.9%                          | 19.2%                             |
|                                | (6.96)                | (2.10)                   | (5.66)                | (3.28)               | (8.23)                   | (7.62)               | (9.09)                  | (7.05)               | (13.15)                        | (6.70)                            |
| Race/Ethnicity                 | 68.5%                 | 31.4%                    | 71.7%                 | 46.8%                | 36.7%                    | 20.6%                | 36.6%                   | 48.3%                | 43.2%                          | 28.2%                             |
|                                | (7.66)                | (2.40)                   | (7.35)                | (2.71)               | (9.23)                   | (9.48)               | (11.10)                 | (10.66)              | (13.24)                        | (8.44)                            |
| No Terms at all ("Categories") | 71.0%                 | 32.5%                    | 78.3%                 | 50.6%                | 37.3%                    | 21.6%                | 26.3%                   | 56.1%                | 55.7%                          | 37.5%                             |
|                                | (6.52)                | (2.54)                   | (6.49)                | (3.10)               | (10.80)                  | (6.97)               | (11.15)                 | (8.51)               | (15.60)                        | (10.18)                           |

Source: 2015 National Content Test data. Note: Estimates are weighted with standard errors in parentheses. Estimates in red have a cell count of 10 or fewer.

Table J20. Consistency Between Self-Response and Reinterview for Selected Multiple-Response Groups by Terminology for TQA

|                                | White<br>and<br>Black | White<br>and<br>Hispanic | White<br>and<br>Asian | White<br>and<br>AIAN | Hispanic<br>and<br>Black | Black<br>and<br>AIAN | Hispanic<br>and<br>AIAN | White<br>and<br>MENA | White,<br>Black<br>and<br>AIAN | White,<br>Hispanic<br>and<br>AIAN |
|--------------------------------|-----------------------|--------------------------|-----------------------|----------------------|--------------------------|----------------------|-------------------------|----------------------|--------------------------------|-----------------------------------|
| Race/Origin                    | 53.9%                 | 30.0%                    | 83.1%                 | 41.5%                | 0.0%                     | 13.8%                | 1.3%                    | 46.7%                | 12.9%                          | 20.9%                             |
|                                | (46.23)               | (5.29)                   | (81.20)               | (9.16)               | (N/A)                    | (14.20)              | (7.75)                  | (30.76)              | (30.79)                        | (17.57)                           |
| Race/Ethnicity                 | 93.3%                 | 30.9%                    | 61.0%                 | 57.3%                | 7.5%                     | 10.4%                | 28.9%                   | 73.4%                | 12.4%                          | 2.9%                              |
|                                | (10.19)               | (7.01)                   | (27.06)               | (8.61)               | (15.95)                  | (9.70)               | (16.39)                 | (30.27)              | (87.60)                        | (10.01)                           |
| No Terms at all ("Categories") | 79.7%                 | 30.2%                    | 9.8%                  | 64.2%                | 77.8%                    | 26.9%                | 27.6%                   | 66.2%                | 62.1%                          | 0.0%                              |
|                                | (36.73)               | (5.98)                   | (22.69)               | (6.31)               | (57.13)                  | (13.09)              | (63.46)                 | (28.76)              | (27.74)                        | (N/A)                             |

Table J21. Consistency Between Self-Response and Reinterview for Selected Multiple-Response Groups by Terminology for Paper

|                 | White<br>and<br>Black | White<br>and<br>Hispanic | White<br>and<br>Asian | White<br>and<br>AIAN | Hispanic<br>and<br>Black | Black<br>and<br>AIAN | Hispanic<br>and<br>AIAN | White<br>and<br>MENA | White,<br>Black<br>and<br>AIAN | White,<br>Hispanic<br>and<br>AIAN |
|-----------------|-----------------------|--------------------------|-----------------------|----------------------|--------------------------|----------------------|-------------------------|----------------------|--------------------------------|-----------------------------------|
| Race/Origin     | 46.9%                 | 32.0%                    | 76.7%                 | 17.1%                | 55.8%                    | 17.8%                | 8.0%                    | 61.6%                | 32.1%                          | 49.0%                             |
|                 | (22.02)               | (3.42)                   | (10.18)               | (4.12)               | (16.08)                  | (10.70)              | (6.21)                  | (15.56)              | (36.30)                        | (28.81)                           |
| Race/Ethnicity  | 55.5%                 | 29.8%                    | 40.8%                 | 32.7%                | 10.8%                    | 6.0%                 | 5.8%                    | 28.7%                | 14.9%                          | 18.1%                             |
|                 | (21.49)               | (5.52)                   | (19.41)               | (6.68)               | (11.62)                  | (6.22)               | (5.50)                  | (20.38)              | (16.12)                        | (20.14)                           |
| No Terms at all | 59.1%                 | 31.9%                    | 73.4%                 | 40.9%                | 14.6%                    | 10.0%                | 4.4%                    | 20.1%                | 19.5%                          | 23.2%                             |
| ("Categories")  | (24.03)               | (7.21)                   | (14.96)               | (8.60)               | (11.11)                  | (11.35)              | (4.29)                  | (21.43)              | (82.00)                        | (29.07)                           |

Table J22. Self-Response Compared to Reinterview for Selected Multiple-Response Groups by Instructions for All Modes

|                            |                       |                          |                       | Reinterview          |                          |                    |                    |
|----------------------------|-----------------------|--------------------------|-----------------------|----------------------|--------------------------|--------------------|--------------------|
| Self-Response              | White<br>and<br>Black | White<br>and<br>Hispanic | White<br>and<br>Asian | White<br>and<br>AIAN | Hispanic<br>and<br>Black | Other combinations | Single<br>response |
| White and Black            | 63.3% (7.69)          | 0.0% (N/A)               | 0.0% (N/A)            | 0.0% (N/A)           | 0.0% (N/A)               | 3.0% (1.33)        | 0.1% (0.02)        |
| White and Hispanic         | 0.0% (N/A)            | 28.0% (1.88)             | 0.0% (N/A)            | 0.0% (0.03)          | 0.0% (N/A)               | 2.1% (0.64)        | 0.5% (0.07)        |
| White and Asian            | 0.0% (N/A)            | 0.0% (N/A)               | 73.8% (5.28)          | 0.0% (N/A)           | 0.0% (N/A)               | 2.0% (0.69)        | 0.1% (0.03)        |
| White and AIAN             | 0.0% (N/A)            | 0.0% (0.04)              | 0.0% (N/A)            | 43.7% (2.80)         | 0.0% (N/A)               | 2.2% (0.77)        | 1.9% (0.15)        |
| Hispanic and Black         | 0.0% (N/A)            | 0.0% (N/A)               | 0.0% (N/A)            | 0.0% (N/A)           | 38.5% (8.16)             | 0.6% (0.43)        | 0.0% (0.02)        |
| Hispanic and SOR           | 0.0% (N/A)            | 5.6% (1.05)              | 0.0% (N/A)            | 0.0% (N/A)           | 0.8% (0.60)              | 1.5% (0.68)        | 1.1% (0.11)        |
| White and Hispanic and SOR | 0.0% (N/A)            | 13.7% (1.44)             | 0.0% (N/A)            | 0.0% (N/A)           | 1.4% (1.40)              | 0.9% (0.49)        | 0.4% (0.06)        |
| Other combinations         | 8.7% (4.88)           | 5.1% (1.12)              | 6.8% (2.91)           | 5.6% (1.44)          | 33.9% (9.37)             | 51.6% (3.13)       | 1.3% (0.11)        |
| Single response            | 28.0% (7.63)          | 47.4% (2.44)             | 19.0% (4.81)          | 49.6% (2.70)         | 25.4% (6.28)             | 35.3% (2.78)       | 94.0% (0.26)       |
| Missing                    | 0.0% (N/A)            | 0.1% (0.07)              | 0.3% (0.34)           | 0.0% (0.00)          | 0.0% (N/A)               | 0.0% (N/A)         | 0.4% (0.06)        |
| Invalid                    | 0.0% (N/A)            | 0.1% (0.06)              | 0.0% (0.02)           | 1.0% (0.67)          | 0.0% (N/A)               | 0.8% (0.47)        | 0.2% (0.04)        |

Source: 2015 National Content Test data. Note: Estimates are weighted with standard errors in parentheses. Estimates in red have a cell count of 10 or fewer.

NEW: "Mark all boxes that apply"

|                            |                       | INE W.                   | Mark an boxe          | s mui appiy          |                          |                    |                    |
|----------------------------|-----------------------|--------------------------|-----------------------|----------------------|--------------------------|--------------------|--------------------|
|                            |                       |                          |                       | Reinterview          |                          |                    |                    |
| Self-Response              | White<br>and<br>Black | White<br>and<br>Hispanic | White<br>and<br>Asian | White<br>and<br>AIAN | Hispanic<br>and<br>Black | Other combinations | Single<br>response |
| White and Black            | 69.5% (5.32)          | 0.0% (N/A)               | 0.0% (N/A)            | 0.1% (0.09)          | 0.0% (N/A)               | 1.9% (0.80)        | 0.2% (0.04)        |
| White and Hispanic         | 0.0% (N/A)            | 34.6% (1.76)             | 0.0% (0.01)           | 0.3% (0.21)          | 0.1% (0.10)              | 3.3% (0.92)        | 0.7% (0.07)        |
| White and Asian            | 0.0% (N/A)            | 0.0% (N/A)               | 73.1% (5.65)          | 0.0% (0.03)          | 0.0% (N/A)               | 3.4% (0.94)        | 0.1% (0.03)        |
| White and AIAN             | 0.0% (N/A)            | 0.6% (0.55)              | 0.0% (N/A)            | 49.2% (2.74)         | 0.0% (N/A)               | 1.0% (0.33)        | 1.8% (0.15)        |
| Hispanic and Black         | 0.0% (N/A)            | 0.0% (0.01)              | 0.0% (N/A)            | 0.0% (N/A)           | 42.6% (7.96)             | 0.7% (0.44)        | 0.1% (0.02)        |
| Hispanic and SOR           | 0.0% (0.03)           | 3.6% (0.62)              | 0.0% (N/A)            | 0.0% (N/A)           | 0.8% (0.79)              | 1.3% (0.63)        | 1.0% (0.10)        |
| White and Hispanic and SOR | 0.0% (N/A)            | 14.9% (1.64)             | 0.0% (N/A)            | 0.0% (N/A)           | 0.0% (N/A)               | 0.9% (0.31)        | 0.5% (0.06)        |
| Other combinations         | 10.5% (4.21)          | 3.2% (0.57)              | 5.4% (2.66)           | 3.9% (0.92)          | 19.9% (7.62)             | 49.2% (2.51)       | 1.4% (0.12)        |
| Single response            | 18.1% (4.75)          | 42.7% (1.87)             | 21.1% (4.12)          | 45.9% (2.65)         | 36.1% (7.51)             | 37.5% (2.57)       | 93.5% (0.22)       |
| Missing                    | 1.8% (1.33)           | 0.1% (0.06)              | 0.0% (N/A)            | 0.0% (N/A)           | 0.5% (0.46)              | 0.5% (0.29)        | 0.5% (0.08)        |
| Invalid                    | 0.0% (N/A)            | 0.3% (0.15)              | 0.4% (0.45)           | 0.6% (0.49)          | 0.0% (N/A)               | 0.3% (0.18)        | 0.2% (0.04)        |

Table J23. Self-Response Compared to Reinterview for Selected Multiple-Response Groups by Instructions for Internet

|                            |                       |                          |                       | Reinterview          |                          |                    |                    |
|----------------------------|-----------------------|--------------------------|-----------------------|----------------------|--------------------------|--------------------|--------------------|
| Self-Response              | White<br>and<br>Black | White<br>and<br>Hispanic | White<br>and<br>Asian | White<br>and<br>AIAN | Hispanic<br>and<br>Black | Other combinations | Single<br>response |
| White and Black            | 69.5% (7.99)          | 0.0% (N/A)               | 0.0% (N/A)            | 0.0% (N/A)           | 0.0% (N/A)               | 2.8% (1.36)        | 0.1% (0.02)        |
| White and Hispanic         | 0.0% (N/A)            | 27.6% (2.51)             | 0.0% (N/A)            | 0.0% (N/A)           | 0.0% (N/A)               | 2.2% (0.77)        | 0.5% (0.08)        |
| White and Asian            | 0.0% (N/A)            | 0.0% (N/A)               | 73.1% (6.27)          | 0.0% (N/A)           | 0.0% (N/A)               | 2.3% (0.89)        | 0.1% (0.04)        |
| White and AIAN             | 0.0% (N/A)            | 0.1% (0.05)              | 0.0% (N/A)            | 46.8% (3.26)         | 0.0% (N/A)               | 2.8% (1.03)        | 2.2% (0.20)        |
| Hispanic and Black         | 0.0% (N/A)            | 0.0% (N/A)               | 0.0% (N/A)            | 0.0% (N/A)           | 38.1% (9.19)             | 0.3% (0.20)        | 0.0% (0.01)        |
| Hispanic and SOR           | 0.0% (N/A)            | 6.4% (1.58)              | 0.0% (N/A)            | 0.0% (N/A)           | 1.1% (0.85)              | 1.6% (0.79)        | 1.2% (0.14)        |
| White and Hispanic and SOR | 0.0% (N/A)            | 15.4% (1.77)             | 0.0% (N/A)            | 0.0% (N/A)           | 0.0% (N/A)               | 0.6% (0.33)        | 0.3% (0.07)        |
| Other combinations         | 5.5% (1.94)           | 6.7% (1.62)              | 6.3% (3.45)           | 3.4% (1.02)          | 37.9% (11.49)            | 54.2% (3.36)       | 1.3% (0.13)        |
| Single response            | 24.9% (6.95)          | 43.7% (3.13)             | 20.1% (5.85)          | 48.7% (3.24)         | 22.9% (6.78)             | 32.9% (2.70)       | 93.9% (0.31)       |
| Missing                    | 0.0% (N/A)            | 0.0% (0.00)              | 0.4% (0.45)           | 0.0% (0.00)          | 0.0% (N/A)               | 0.0% (N/A)         | 0.3% (0.07)        |
| Invalid                    | 0.0% (N/A)            | 0.2% (0.10)              | 0.0% (0.02)           | 1.1% (0.93)          | 0.0% (N/A)               | 0.3% (0.26)        | 0.2% (0.04)        |

NEW: "Mark all boxes that apply"

|                            |                       |                          |                       | Reinterview          |                          |                    |                    |
|----------------------------|-----------------------|--------------------------|-----------------------|----------------------|--------------------------|--------------------|--------------------|
| Self-Response              | White<br>and<br>Black | White<br>and<br>Hispanic | White<br>and<br>Asian | White<br>and<br>AIAN | Hispanic<br>and<br>Black | Other combinations | Single<br>response |
| White and Black            | 70.7% (6.77)          | 0.0% (N/A)               | 0.0% (N/A)            | 0.0% (N/A)           | 0.0% (N/A)               | 1.9% (0.93)        | 0.1% (0.04)        |
| White and Hispanic         | 0.0% (N/A)            | 35.6% (2.44)             | 0.0% (N/A)            | 0.1% (0.14)          | 0.0% (N/A)               | 4.4% (1.37)        | 0.5% (0.07)        |
| White and Asian            | 0.0% (N/A)            | 0.0% (N/A)               | 77.3% (5.05)          | 0.0% (N/A)           | 0.0% (N/A)               | 4.1% (1.24)        | 0.1% (0.05)        |
| White and AIAN             | 0.0% (N/A)            | 0.9% (0.86)              | 0.0% (N/A)            | 54.1% (3.43)         | 0.0% (N/A)               | 0.6% (0.29)        | 2.2% (0.20)        |
| Hispanic <i>and</i> Black  | 0.0% (N/A)            | 0.0% (N/A)               | 0.0% (N/A)            | 0.0% (N/A)           | 45.1% (9.59)             | 1.0% (0.66)        | 0.0% (0.02)        |
| Hispanic and SOR           | 0.0% (N/A)            | 3.9% (0.86)              | 0.0% (N/A)            | 0.0% (N/A)           | 1.1% (1.11)              | 1.5% (0.93)        | 1.1% (0.11)        |
| White and Hispanic and SOR | 0.0% (N/A)            | 16.8% (2.18)             | 0.0% (N/A)            | 0.0% (N/A)           | 0.0% (N/A)               | 1.0% (0.44)        | 0.4% (0.06)        |
| Other combinations         | 10.8% (4.59)          | 4.4% (0.90)              | 6.0% (3.32)           | 3.8% (1.24)          | 25.8% (10.40)            | 56.7% (3.25)       | 1.5% (0.11)        |
| Single response            | 16.9% (6.01)          | 38.1% (2.66)             | 16.1% (3.61)          | 41.0% (2.93)         | 28.0% (8.59)             | 28.0% (2.78)       | 93.5% (0.27)       |
| Missing                    | 1.6% (1.59)           | 0.0% (0.04)              | 0.0% (N/A)            | 0.0% (N/A)           | 0.0% (N/A)               | 0.3% (0.35)        | 0.2% (0.09)        |
| Invalid                    | 0.0% (N/A)            | 0.3% (0.22)              | 0.5% (0.55)           | 1.0% (0.75)          | 0.0% (N/A)               | 0.4% (0.27)        | 0.2% (0.04)        |

Table J24. Self-Response Compared to Reinterview for Selected Multiple-Response Groups by Instructions for TQA

|                            |                       |                          |                       | Reinterview          |                          |                    |                    |
|----------------------------|-----------------------|--------------------------|-----------------------|----------------------|--------------------------|--------------------|--------------------|
| Self-Response              | White<br>and<br>Black | White<br>and<br>Hispanic | White<br>and<br>Asian | White<br>and<br>AIAN | Hispanic<br>and<br>Black | Other combinations | Single<br>response |
| White and Black            | 64.7%<br>(38.01)      | 0.0% (N/A)               | 0.0% (N/A)            | 0.0% (N/A)           | 0.0% (N/A)               | 0.0% (N/A)         | 0.0% (0.03)        |
| White and Hispanic         | 0.0% (N/A)            | 26.6% (5.85)             | 0.0% (N/A)            | 0.2% (0.23)          | 0.0% (N/A)               | 1.2% (0.92)        | 0.9% (0.25)        |
| White and Asian            | 0.0% (N/A)            | 0.0% (N/A)               | 69.8%<br>(19.21)      | 0.0% (N/A)           | 0.0% (N/A)               | 0.0% (N/A)         | 0.0% (0.03)        |
| White and AIAN             | 0.0% (N/A)            | 0.0% (N/A)               | 0.0% (N/A)            | 52.7% (7.23)         | 0.0% (N/A)               | 1.6% (1.14)        | 2.6% (0.60)        |
| Hispanic <i>and</i> Black  | 0.0% (N/A)            | 0.0% (N/A)               | 0.0% (N/A)            | 0.0% (N/A)           | 38.7%<br>(40.45)         | 1.0% (1.04)        | 0.1% (0.11)        |
| Hispanic and SOR           | 0.0% (N/A)            | 4.0% (1.69)              | 0.0% (N/A)            | 0.0% (N/A)           | 0.0% (N/A)               | 1.7% (1.20)        | 0.8% (0.20)        |
| White and Hispanic and SOR | 0.0% (N/A)            | 18.5% (4.62)             | 0.0% (N/A)            | 0.0% (N/A)           | 21.9% (26.42)            | 06.5% (6.56)       | 0.6% (0.16)        |
| Other combinations         | 0.0% (N/A)            | 3.5% (2.30)              | 14.9% (17.24)         | 16.5% (6.02)         | 1.0% (1.25)              | 31.2% (7.47)       | 1.5% (0.33)        |
| Single response            | 35.3% (38.01)         | 47.4% (6.96)             | 15.3% (10.40)         | 30.2% (7.23)         | 38.4% (32.90)            | 54.8% (7.44)       | 93.3% (0.82)       |
| Missing                    | 0.0% (N/A)            | 0.0% (N/A)               | 0.0% (N/A)            | 0.0% (N/A)           | 0.0% (N/A)               | 0.0% (N/A)         | 0.1% (0.03)        |
| Invalid                    | 0.0% (N/A)            | 0.0% (N/A)               | 0.0% (N/A)            | 0.3% (0.32)          | 0.0% (N/A)               | 2.1% (2.08)        | 0.1% (0.10)        |

NEW: "Mark all boxes that apply"

|                            |                       |                          | Mark dit boxe         | Reinterview          |                          |                    |                    |
|----------------------------|-----------------------|--------------------------|-----------------------|----------------------|--------------------------|--------------------|--------------------|
| Self-Response              | White<br>and<br>Black | White<br>and<br>Hispanic | White<br>and<br>Asian | White<br>and<br>AIAN | Hispanic<br>and<br>Black | Other combinations | Single<br>response |
| White and Black            | 83.6%<br>(13.66)      | 0.0% (N/A)               | 0.0% (N/A)            | 0.7% (0.71)          | 0.0% (N/A)               | 5.2% (3.74)        | 0.1% (0.07)        |
| White and Hispanic         | 0.0% (N/A)            | 34.0% (4.88)             | 0.0% (N/A)            | 0.0% (N/A)           | 7.5% (10.19)             | 0.4% (0.35)        | 0.4% (0.12)        |
| White and Asian            | 0.0% (N/A)            | 0.0% (N/A)               | 7.9% (11.58)          | 0.0% (N/A)           | 0.0% (N/A)               | 0.0% (N/A)         | 0.0% (0.02)        |
| White and AIAN             | 0.0% (N/A)            | 0.0% (N/A)               | 0.0% (N/A)            | 56.7% (5.09)         | 0.0% (N/A)               | 3.6% (2.11)        | 2.9% (0.48)        |
| Hispanic <i>and</i> Black  | 0.0% (N/A)            | 0.0% (N/A)               | 0.0% (N/A)            | 0.0% (N/A)           | 23.5%<br>(26.41)         | 0.0% (N/A)         | 0.0% (N/A)         |
| Hispanic and SOR           | 0.0% (N/A)            | 3.8% (1.67)              | 0.0% (N/A)            | 0.0% (N/A)           | 0.0% (N/A)               | 1.9% (1.50)        | 0.8% (0.24)        |
| White and Hispanic and SOR | 0.0% (N/A)            | 19.2% (4.08)             | 0.0% (N/A)            | 0.0% (N/A)           | 0.0% (N/A)               | 1.5% (1.08)        | 1.1% (0.46)        |
| Other combinations         | 0.0% (N/A)            | 2.6% (1.26)              | 0.0% (N/A)            | 8.0% (4.21)          | 0.0% (N/A)               | 39.0% (8.05)       | 1.6% (0.28)        |
| Single response            | 16.4% (13.66)         | 40.4% (4.70)             | 92.1% (11.58)         | 34.6% (5.09)         | 68.9% (31.79)            | 48.3% (8.07)       | 92.9% (0.75)       |
| Missing                    | 0.0% (N/A)            | 0.0% (N/A)               | 0.0% (N/A)            | 0.0% (N/A)           | 0.0% (N/A)               | 0.0% (N/A)         | 0.1% (0.06)        |
| Invalid                    | 0.0% (N/A)            | 0.0% (N/A)               | 0.0% (N/A)            | 0.0% (N/A)           | 0.0% (N/A)               | 0.0% (N/A)         | 0.1% (0.05)        |

Table J25. Self-Response Compared to Reinterview for Selected Multiple-Response Groups by Instructions for Paper

|                            |                       |                          |                       | Reinterview          |                          |                    |                    |
|----------------------------|-----------------------|--------------------------|-----------------------|----------------------|--------------------------|--------------------|--------------------|
| Self-Response              | White<br>and<br>Black | White<br>and<br>Hispanic | White<br>and<br>Asian | White<br>and<br>AIAN | Hispanic<br>and<br>Black | Other combinations | Single<br>response |
| White and Black            | 48.1% (23.72)         | 0.0% (N/A)               | 0.0% (N/A)            | 0.0% (N/A)           | 0.0% (N/A)               | 4.7% (4.75)        | 0.1% (0.05)        |
| White and Hispanic         | 0.0% (N/A)            | 29.7% (4.02)             | 0.0% (N/A)            | 0.0% (N/A)           | 0.0% (N/A)               | 2.3% (1.36)        | 0.7% (0.19)        |
| White and Asian            | 0.0% (N/A)            | 0.0% (N/A)               | 80.6%<br>(10.03)      | 0.0% (N/A)           | 0.0% (N/A)               | 1.3% (1.18)        | 0.2% (0.10)        |
| White and AIAN             | 0.0% (N/A)            | 0.0% (N/A)               | 0.0% (N/A)            | 19.2% (5.00)         | 0.0% (N/A)               | 0.3% (0.29)        | 0.5% (0.24)        |
| Hispanic <i>and</i> Black  | 0.0% (N/A)            | 0.0% (N/A)               | 0.0% (N/A)            | 0.0% (N/A)           | 39.7%<br>(24.02)         | 1.6% (1.61)        | 0.1% (0.07)        |
| Hispanic and SOR           | 0.0% (N/A)            | 3.7% (1.57)              | 0.0% (N/A)            | 0.0% (N/A)           | 0.0% (N/A)               | 0.9% (0.94)        | 0.8% (0.25)        |
| White and Hispanic and SOR | 0.0% (N/A)            | 6.5% (2.20)              | 0.0% (N/A)            | 0.0% (N/A)           | 0.0% (N/A)               | 0.1% (0.06)        | 0.5% (0.15)        |
| Other combinations         | 17.7% (19.35)         | 0.9% (0.61)              | 4.0% (4.24)           | 5.1% (3.74)          | 30.8% (32.63)            | 49.0% (6.96)       | 1.2% (0.24)        |
| Single response            | 34.2% (25.61)         | 58.8% (4.37)             | 15.4% (8.72)          | 74.5% (5.62)         | 29.4% (24.31)            | 37.6% (6.76)       | 94.9% (0.59)       |
| Missing                    | 0.0% (N/A)            | 0.4% (0.33)              | 0.0% (N/A)            | 0.0% (0.03)          | 0.0% (N/A)               | 0.0% (N/A)         | 0.9% (0.22)        |
| Invalid                    | 0.0% (N/A)            | 0.0% (N/A)               | 0.0% (N/A)            | 1.1% (1.10)          | 0.0% (N/A)               | 2.2% (2.23)        | 0.2% (0.11)        |

NEW: "Mark all boxes that apply"

|                            |                       |                          |                       | Reinterview          |                          |                    |                    |
|----------------------------|-----------------------|--------------------------|-----------------------|----------------------|--------------------------|--------------------|--------------------|
| Self-Response              | White<br>and<br>Black | White<br>and<br>Hispanic | White<br>and<br>Asian | White<br>and<br>AIAN | Hispanic<br>and<br>Black | Other combinations | Single<br>response |
| White and Black            | 55.4%<br>(12.77)      | 0.0% (N/A)               | 0.0% (N/A)            | 0.0% (N/A)           | 0.0% (N/A)               | 0.8% (0.76)        | 0.6% (0.16)        |
| White and Hispanic         | 0.0% (N/A)            | 32.5% (4.13)             | 0.1% (0.09)           | 0.9% (0.82)          | 0.0% (N/A)               | 1.5% (0.94)        | 1.4% (0.23)        |
| White and Asian            | 0.0% (N/A)            | 0.0% (N/A)               | 56.3%<br>(12.49)      | 0.1% (0.15)          | 0.0% (N/A)               | 2.7% (1.78)        | 0.1% (0.06)        |
| White and AIAN             | 0.0% (N/A)            | 0.0% (N/A)               | 0.0% (N/A)            | 31.4% (4.78)         | 0.0% (N/A)               | 1.3% (0.92)        | 0.3% (0.07)        |
| Hispanic <i>and</i> Black  | 0.0% (N/A)            | 0.0% (0.02)              | 0.0% (N/A)            | 0.0% (N/A)           | 37.0%<br>(15.54)         | 0.0% (N/A)         | 0.2% (0.06)        |
| Hispanic and SOR           | 0.2% (0.19)           | 3.0% (0.95)              | 0.0% (N/A)            | 0.0% (N/A)           | 0.0% (N/A)               | 0.2% (0.19)        | 1.0% (0.21)        |
| White and Hispanic and SOR | 0.0% (N/A)            | 8.8% (3.01)              | 0.0% (N/A)            | 0.0% (N/A)           | 0.0% (N/A)               | 0.3% (0.20)        | 0.2% (0.07)        |
| Other combinations         | 16.4% (12.55)         | 0.5% (0.31)              | 3.0% (2.24)           | 1.9% (1.03)          | 5.3% (3.17)              | 31.8% (4.96)       | 1.0% (0.23)        |
| Single response            | 24.0% (10.98)         | 54.6% (4.09)             | 40.6% (12.35)         | 65.7% (4.80)         | 56.1% (15.76)            | 60.3% (5.13)       | 93.7% (0.54)       |
| Missing                    | 4.0% (4.16)           | 0.3% (0.19)              | 0.0% (N/A)            | 0.0% (N/A)           | 1.7% (1.77)              | 1.0% (0.79)        | 1.3% (0.27)        |
| Invalid                    | 0.0% (N/A)            | 0.2% (0.19)              | 0.0% (N/A)            | 0.0% (N/A)           | 0.0% (N/A)               | 0.1% (0.05)        | 0.2% (0.09)        |

Table J26. Self-Response Compared to Reinterview for Selected Multiple-Response Groups by Terminology for All Modes

|                            |                       |                          |                       | Reinterview          |                          |                    |                    |
|----------------------------|-----------------------|--------------------------|-----------------------|----------------------|--------------------------|--------------------|--------------------|
| Self-Response              | White<br>and<br>Black | White<br>and<br>Hispanic | White<br>and<br>Asian | White<br>and<br>AIAN | Hispanic<br>and<br>Black | Other combinations | Single<br>response |
| White and Black            | 62.3% (6.96)          | 0.0% (N/A)               | 0.0% (N/A)            | 0.1% (0.13)          | 0.0% (N/A)               | 3.0% (1.53)        | 0.1% (0.03)        |
| White and Hispanic         | 0.0% (N/A)            | 31.0% (2.10)             | 0.0% (N/A)            | 0.1% (0.05)          | 0.0% (N/A)               | 2.2% (0.72)        | 0.6% (0.07)        |
| White and Asian            | 0.0% (N/A)            | 0.0% (N/A)               | 71.9% (5.66)          | 0.0% (N/A)           | 0.0% (N/A)               | 1.5% (0.62)        | 0.2% (0.05)        |
| White and AIAN             | 0.0% (N/A)            | 0.0% (N/A)               | 0.0% (N/A)            | 42.2% (3.28)         | 0.0% (N/A)               | 1.3% (0.73)        | 1.8% (0.18)        |
| Hispanic and Black         | 0.0% (N/A)            | 0.0% (N/A)               | 0.0% (N/A)            | 0.0% (N/A)           | 46.5% (8.23)             | 1.1% (0.72)        | 0.0% (0.03)        |
| Hispanic and SOR           | 0.0% (N/A)            | 4.3% (1.20)              | 0.0% (N/A)            | 0.0% (N/A)           | 0.6% (0.66)              | 0.7% (0.30)        | 1.0% (0.12)        |
| White and Hispanic and SOR | 0.0% (N/A)            | 13.2% (2.06)             | 0.0% (N/A)            | 0.0% (N/A)           | 1.6% (1.68)              | 1.1% (0.56)        | 0.5% (0.07)        |
| Other combinations         | 11.5% (5.54)          | 3.0% (0.71)              | 5.7% (2.80)           | 3.7% (1.27)          | 23.8% (8.91)             | 53.8% (3.50)       | 1.2% (0.10)        |
| Single response            | 23.5% (8.21)          | 48.2% (2.54)             | 22.4% (5.17)          | 53.6% (2.89)         | 27.5% (8.43)             | 34.8% (3.06)       | 94.1% (0.27)       |
| Missing                    | 2.7% (2.00)           | 0.1% (0.09)              | 0.0% (N/A)            | 0.0% (0.01)          | 0.0% (N/A)               | 0.0% (N/A)         | 0.4% (0.07)        |
| Invalid                    | 0.0% (N/A)            | 0.1% (0.08)              | 0.0% (0.02)           | 0.3% (0.24)          | 0.0% (N/A)               | 0.6% (0.49)        | 0.1% (0.04)        |

Source: 2015 National Content Test data. Note: Estimates are weighted with standard errors in parentheses. Estimates in red have a cell count of 10 or fewer.

## "Race/Ethnicity"

|                            |                       |                          | Nace/Emm              | city                 |                          |                    |                    |
|----------------------------|-----------------------|--------------------------|-----------------------|----------------------|--------------------------|--------------------|--------------------|
|                            |                       |                          |                       | Reinterview          |                          |                    |                    |
| Self-Response              | White<br>and<br>Black | White<br>and<br>Hispanic | White<br>and<br>Asian | White<br>and<br>AIAN | Hispanic<br>and<br>Black | Other combinations | Single<br>response |
| White and Black            | 68.5% (7.66)          | 0.0% (N/A)               | 0.0% (N/A)            | 0.0% (N/A)           | 0.0% (N/A)               | 3.1% (1.35)        | 0.1% (0.05)        |
| White and Hispanic         | 0.0% (N/A)            | 31.4% (2.40)             | 0.0% (N/A)            | 0.1% (0.14)          | 0.1% (0.15)              | 4.2% (1.62)        | 0.7% (0.10)        |
| White and Asian            | 0.0% (N/A)            | 0.0% (N/A)               | 71.7% (7.35)          | 0.0% (N/A)           | 0.0% (N/A)               | 4.6% (1.57)        | 0.1% (0.03)        |
| White and AIAN             | 0.0% (N/A)            | 0.0% (N/A)               | 0.0% (N/A)            | 46.8% (2.71)         | 0.0% (N/A)               | 1.0% (0.41)        | 2.0% (0.20)        |
| Hispanic and Black         | 0.0% (N/A)            | 0.0% (0.01)              | 0.0% (N/A)            | 0.0% (N/A)           | 36.7% (9.23)             | 0.3% (0.21)        | 0.0% (0.01)        |
| Hispanic and SOR           | 0.1% (0.07)           | 4.1% (0.71)              | 0.0% (N/A)            | 0.0% (N/A)           | 0.3% (0.30)              | 1.5% (1.17)        | 1.1% (0.14)        |
| White and Hispanic and SOR | 0.0% (N/A)            | 14.9% (2.08)             | 0.0% (N/A)            | 0.0% (N/A)           | 0.0% (N/A)               | 1.1% (0.64)        | 0.4% (0.10)        |
| Other combinations         | 8.9% (4.51)           | 5.4% (1.29)              | 9.6% (4.42)           | 6.9% (1.66)          | 41.2% (11.27)            | 46.6% (3.25)       | 1.5% (0.14)        |
| Single response            | 22.6% (6.98)          | 43.6% (2.72)             | 17.6% (5.01)          | 45.7% (3.12)         | 21.0% (7.59)             | 36.0% (3.58)       | 93.3% (0.35)       |
| Missing                    | 0.0% (N/A)            | 0.1% (0.08)              | 0.4% (0.45)           | 0.0% (N/A)           | 0.7% (0.73)              | 0.7% (0.50)        | 0.6% (0.12)        |
| Invalid                    | 0.0% (N/A)            | 0.3% (0.23)              | 0.7% (0.67)           | 0.5% (0.34)          | 0.0% (N/A)               | 0.9% (0.42)        | 0.2% (0.05)        |

|                            |                       |                          |                       | Reinterview          |                          |                    |                    |
|----------------------------|-----------------------|--------------------------|-----------------------|----------------------|--------------------------|--------------------|--------------------|
| Self-Response              | White<br>and<br>Black | White<br>and<br>Hispanic | White<br>and<br>Asian | White<br>and<br>AIAN | Hispanic<br>and<br>Black | Other combinations | Single<br>response |
| White and Black            | 71.0% (6.52)          | 0.0% (N/A)               | 0.0% (N/A)            | 0.0% (N/A)           | 0.0% (N/A)               | 0.8% (0.48)        | 0.3% (0.07)        |
| White and Hispanic         | 0.0% (N/A)            | 32.5% (2.54)             | 0.0% (0.03)           | 0.3% (0.30)          | 0.0% (N/A)               | 2.0% (0.79)        | 0.7% (0.12)        |
| White and Asian            | 0.0% (N/A)            | 0.0% (N/A)               | 78.3% (6.49)          | 0.1% (0.05)          | 0.0% (N/A)               | 2.4% (0.88)        | 0.0% (0.02)        |
| White and AIAN             | 0.0% (N/A)            | 1.1% (1.01)              | 0.0% (N/A)            | 50.6% (3.10)         | 0.0% (N/A)               | 2.5% (0.74)        | 1.9% (0.17)        |
| Hispanic and Black         | 0.0% (N/A)            | 0.0% (N/A)               | 0.0% (N/A)            | 0.0% (N/A)           | 37.3%<br>(10.80)         | 0.5% (0.26)        | 0.1% (0.03)        |
| Hispanic and SOR           | 0.0% (N/A)            | 5.2% (1.08)              | 0.0% (N/A)            | 0.0% (N/A)           | 1.6% (1.63)              | 2.1% (1.01)        | 1.0% (0.12)        |
| White and Hispanic and SOR | 0.0% (N/A)            | 15.2% (2.17)             | 0.0% (N/A)            | 0.0% (N/A)           | 0.0% (N/A)               | 0.4% (0.28)        | 0.4% (0.07)        |
| Other combinations         | 8.3% (5.04)           | 3.7% (0.98)              | 1.6% (1.03)           | 3.5% (1.02)          | 11.4 % (5.22)            | 49.8% (3.41)       | 1.4% (0.14)        |
| Single response            | 20.7% (5.78)          | 42.1% (2.40)             | 20.1% (6.46)          | 43.8% (3.13)         | 49.7% (10.65)            | 39.5% (3.51)       | 93.8% (0.30)       |
| Missing                    | 0.0% (N/A)            | 0.1% (0.05)              | 0.0% (N/A)            | 0.0% (N/A)           | 0.0% (N/A)               | 0.1% (0.09)        | 0.3% (0.08)        |
| Invalid                    | 0.0% (N/A)            | 0.1% (0.09)              | 0.0% (N/A)            | 1.7% (1.21)          | 0.0% (N/A)               | 0.0% (0.01)        | 0.2% (0.05)        |

Table J27. Self-Response Compared to Reinterview for Selected Multiple-Response Groups by Terminology for Internet

|                            |                       |                          | 8                     | Reinterview          |                          |                    |                    |
|----------------------------|-----------------------|--------------------------|-----------------------|----------------------|--------------------------|--------------------|--------------------|
| Self-Response              | White<br>and<br>Black | White<br>and<br>Hispanic | White<br>and<br>Asian | White<br>and<br>AIAN | Hispanic<br>and<br>Black | Other combinations | Single<br>response |
| White and Black            | 70.5% (8.10)          | 0.0% (N/A)               | 0.0% (N/A)            | 0.0% (N/A)           | 0.0% (N/A)               | 2.1% (1.62)        | 0.1% (0.04)        |
| White and Hispanic         | 0.0% (N/A)            | 30.5% (3.25)             | 0.0% (N/A)            | 0.0% (N/A)           | 0.0% (N/A)               | 2.5% (1.06)        | 0.5% (0.08)        |
| White and Asian            | 0.0% (N/A)            | 0.0% (N/A)               | 70.5% (6.39)          | 0.0% (N/A)           | 0.0% (N/A)               | 1.8% (0.88)        | 0.2% (0.08)        |
| White and AIAN             | 0.0% (N/A)            | 0.0% (N/A)               | 0.0% (N/A)            | 54.3% (4.63)         | 0.0% (N/A)               | 1.3% (1.05)        | 2.3% (0.24)        |
| Hispanic and Black         | 0.0% (N/A)            | 0.0% (N/A)               | 0.0% (N/A)            | 0.0% (N/A)           | 42.7%<br>(11.90)         | 1.0% (0.97)        | 0.0% (0.03)        |
| Hispanic and SOR           | 0.0% (N/A)            | 5.7% (2.07)              | 0.0% (N/A)            | 0.0% (N/A)           | 1.1% (1.10)              | 0.2% (0.13)        | 1.3% (0.16)        |
| White and Hispanic and SOR | 0.0% (N/A)            | 17.3% (3.05)             | 0.0% (N/A)            | 0.0% (N/A)           | 0.0% (N/A)               | 1.5% (0.84)        | 0.5% (0.10)        |
| Other combinations         | 9.6% (4.68)           | 4.8% (1.25)              | 6.2% (3.47)           | 3.2% (1.48)          | 25.4% (11.78)            | 58.8% (4.37)       | 1.2% (0.13)        |
| Single response            | 17.3% (6.94)          | 41.7% (3.80)             | 23.3% (6.07)          | 42.5% (4.10)         | 30.8% (8.72)             | 30.7% (3.36)       | 93.5% (0.32)       |
| Missing                    | 2.5% (2.56)           | 0.0% (N/A)               | 0.0% (N/A)            | 0.0% (N/A)           | 0.0% (N/A)               | 0.0% (N/A)         | 0.2% (0.09)        |
| Invalid                    | 0.0% (N/A)            | 0.1% (0.07)              | 0.0% (0.02)           | 0.0% (N/A)           | 0.0% (N/A)               | 0.1% (0.10)        | 0.1% (0.04)        |

Source: 2015 National Content Test data. Note: Estimates are weighted with standard errors in parentheses. Estimates in red have a cell count of 10 or fewer.

"Race/Ethnicity"

|                            |                       |                          | Race/ Linni           | Reinterview          |                          |                    |                    |
|----------------------------|-----------------------|--------------------------|-----------------------|----------------------|--------------------------|--------------------|--------------------|
| Self-Response              | White<br>and<br>Black | White<br>and<br>Hispanic | White<br>and<br>Asian | White<br>and<br>AIAN | Hispanic<br>and<br>Black | Other combinations | Single<br>response |
| White and Black            | 67.9% (8.60)          | 0.0% (N/A)               | 0.0% (N/A)            | 0.0% (N/A)           | 0.0% (N/A)               | 3.9% (1.57)        | 0.1% (0.04)        |
| White and Hispanic         | 0.0% (N/A)            | 32.0% (2.87)             | 0.0% (N/A)            | 0.2% (0.20)          | 0.0% (N/A)               | 5.4% (2.22)        | 0.5% (0.08)        |
| White and Asian            | 0.0% (N/A)            | 0.0% (N/A)               | 77.7% (7.33)          | 0.0% (N/A)           | 0.0% (N/A)               | 4.9% (2.00)        | 0.1% (0.04)        |
| White and AIAN             | 0.0% (N/A)            | 0.0% (N/A)               | 0.0% (N/A)            | 47.4% (3.60)         | 0.0% (N/A)               | 1.4% (0.58)        | 2.2% (0.24)        |
| Hispanic and Black         | 0.0% (N/A)            | 0.0% (N/A)               | 0.0% (N/A)            | 0.0% (N/A)           | 40.1%<br>(10.20)         | 0.4% (0.30)        | 0.0% (0.01)        |
| Hispanic and SOR           | 0.0% (N/A)            | 3.6% (0.94)              | 0.0% (N/A)            | 0.0% (N/A)           | 0.3% (0.34)              | 20.% (1.65)        | 0.9% (0.14)        |
| White and Hispanic and SOR | 0.0% (N/A)            | 14.1% (2.16)             | 0.0% (N/A)            | 0.0% (N/A)           | 0.0% (N/A)               | 0.4% (0.31)        | 0.3% (0.07)        |
| Other combinations         | 10.1% (5.76)          | 6.8% (1.81)              | 9.5% (5.60)           | 4.8% (1.41)          | 43.9% (12.76)            | 53.4% (3.37)       | 1.5% (0.17)        |
| Single response            | 21.9% (8.03)          | 43.0% (3.17)             | 11.5% (5.40)          | 47.0% (3.95)         | 15.6% (7.66)             | 26.7% (3.17)       | 93.9% (0.40)       |
| Missing                    | 0.0% (N/A)            | 0.0% (N/A)               | 0.6% (0.57)           | 0.0% (N/A)           | 0.0% (N/A)               | 0.6% (0.56)        | 0.3% (0.13)        |
| Invalid                    | 0.0% (N/A)            | 0.5% (0.34)              | 0.9% (0.86)           | 0.7% (0.48)          | 0.0% (N/A)               | 1.0% (0.53)        | 0.2% (0.05)        |

|                            |                       |                          | •                     | Reinterview          |                          |                    |                    |
|----------------------------|-----------------------|--------------------------|-----------------------|----------------------|--------------------------|--------------------|--------------------|
| Self-Response              | White<br>and<br>Black | White<br>and<br>Hispanic | White<br>and<br>Asian | White<br>and<br>AIAN | Hispanic<br>and<br>Black | Other combinations | Single<br>response |
| White and Black            | 72.1% (8.44)          | 0.0% (N/A)               | 0.0% (N/A)            | 0.0% (N/A)           | 0.0% (N/A)               | 0.8% (0.62)        | 0.1% (0.04)        |
| White and Hispanic         | 0.0% (N/A)            | 32.9% (3.05)             | 0.0% (N/A)            | 0.0% (N/A)           | 0.0% (N/A)               | 2.2% (1.04)        | 0.5% (0.11)        |
| White and Asian            | 0.0% (N/A)            | 0.0% (N/A)               | 79.9% (6.19)          | 0.0% (N/A)           | 0.0% (N/A)               | 3.2% (1.19)        | 0.1% (0.03)        |
| White and AIAN             | 0.0% (N/A)            | 1.4% (1.36)              | 0.0% (N/A)            | 50.1% (4.17)         | 0.0% (N/A)               | 2.2% (0.84)        | 2.0% (0.23)        |
| Hispanic and Black         | 0.0% (N/A)            | 0.0% (N/A)               | 0.0% (N/A)            | 0.0% (N/A)           | 43.8%<br>(14.90)         | 0.6% (0.35)        | 0.0% (0.00)        |
| Hispanic and SOR           | 0.0% (N/A)            | 6.1% (1.39)              | 0.0% (N/A)            | 0.0% (N/A)           | 2.4% (2.57)              | 2.7% (1.25)        | 1.1% (0.15)        |
| White and Hispanic and SOR | 0.0% (N/A)            | 17.2% (2.62)             | 0.0% (N/A)            | 0.0% (N/A)           | 0.0% (N/A)               | 0.6% (0.38)        | 0.4% (0.09)        |
| Other combinations         | 6.0% (3.58)           | 4.7% (1.25)              | 1.4% (1.16)           | 2.7% (1.27)          | 17.5% (7.82)             | 54.2% (4.13)       | 1.5% (0.18)        |
| Single response            | 21.9% (8.48)          | 37.4% (2.87)             | 18.8% (6.15)          | 44.9% (4.20)         | 36.3% (13.45)            | 33.5% (4.08)       | 93.8% (0.32)       |
| Missing                    | 0.0% (N/A)            | 0.1% (0.06)              | 0.0% (N/A)            | 0.0% (N/A)           | 0.0% (N/A)               | 0.0% (N/A)         | 0.2% (0.06)        |
| Invalid                    | 0.0% (N/A)            | 0.2% (0.12)              | 0.0% (N/A)            | 2.3% (1.64)          | 0.0% (N/A)               | 0.0% (0.01)        | 0.2% (0.06)        |

Table J28. Self-Response Compared to Reinterview for Selected Multiple-Response Groups by Terminology for TQA

|                            |                       |                          | 8                     | Reinterview          |                          |                    |                    |
|----------------------------|-----------------------|--------------------------|-----------------------|----------------------|--------------------------|--------------------|--------------------|
| Self-Response              | White<br>and<br>Black | White<br>and<br>Hispanic | White<br>and<br>Asian | White<br>and<br>AIAN | Hispanic<br>and<br>Black | Other combinations | Single<br>response |
| White and Black            | 53.9%<br>(46.23)      | 0.0% (N/A)               | 0.0% (N/A)            | 1.0% (1.06)          | 0.0% (N/A)               | 9.8% (8.10)        | 0.2% (0.11)        |
| White and Hispanic         | 0.0% (N/A)            | 30.0% (5.29)             | 0.0% (N/A)            | 0.4% (0.40)          | 0.0% (N/A)               | 0.7% (0.76)        | 0.6% (0.20)        |
| White and Asian            | 0.0% (N/A)            | 0.0% (N/A)               | 83.1%<br>(81.20)      | 0.0% (N/A)           | 0.0% (N/A)               | 0.0% (N/A)         | 0.0% (N/A)         |
| White and AIAN             | 0.0% (N/A)            | 0.0% (N/A)               | 0.0% (N/A)            | 41.5% (9.16)         | 0.0% (N/A)               | 1.9% (1.33)        | 2.2% (0.81)        |
| Hispanic and Black         | 0.0% (N/A)            | 0.0% (N/A)               | 0.0% (N/A)            | 0.0% (N/A)           | 0.0% (N/A)               | 1.4% (1.42)        | 0.0% (N/A)         |
| Hispanic and SOR           | 0.0% (N/A)            | 1.0% (0.64)              | 0.0% (N/A)            | 0.0% (N/A)           | 0.0% (N/A)               | 5.3% (3.58)        | 0.3% (0.15)        |
| White and Hispanic and SOR | 0.0% (N/A)            | 20.3% (5.35)             | 0.0% (N/A)            | 0.0% (N/A)           | 65.3% (66.13)            | 2.0% (2.00)        | 0.7% (0.26)        |
| Other combinations         | 0.0% (N/A)            | 1.3% (1.29)              | 0.0% (N/A)            | 5.8% (2.89)          | 0.0% (N/A)               | 20.6% (6.75)       | 1.8% (0.44)        |
| Single response            | 46.1% (46.23)         | 47.3% (6.40)             | 16.9% (81.20)         | 50.7% (10.42)        | 34.7% (66.13)            | 58.3% (9.06)       | 94.0% (0.97)       |
| Missing                    | 0.0% (N/A)            | 0.0% (N/A)               | 0.0% (N/A)            | 0.0% (N/A)           | 0.0% (N/A)               | 0.0% (N/A)         | 0.1% (0.08)        |
| Invalid                    | 0.0% (N/A)            | 0.0% (N/A)               | 0.0% (N/A)            | 0.6% (0.58)          | 0.0% (N/A)               | 0.0% (N/A)         | 0.1% (0.08)        |

Source: 2015 National Content Test data. Note: Estimates are weighted with standard errors in parentheses. Estimates in red have a cell count of 10 or fewer.

"Race/Ethnicity"

|                            |                       |                          | Race/ Limit           | Reinterview          |                          |                    |                    |
|----------------------------|-----------------------|--------------------------|-----------------------|----------------------|--------------------------|--------------------|--------------------|
| Self-Response              | White<br>and<br>Black | White<br>and<br>Hispanic | White<br>and<br>Asian | White<br>and<br>AIAN | Hispanic<br>and<br>Black | Other combinations | Single<br>response |
| White and Black            | 93.3%<br>(10.19)      | 0.0% (N/A)               | 0.0% (N/A)            | 0.0% (N/A)           | 0.0% (N/A)               | 0.0% (N/A)         | 0.0% (0.01)        |
| White and Hispanic         | 0.0% (N/A)            | 30.9% (7.01)             | 0.0% (N/A)            | 0.0% (N/A)           | 4.7% (10.65)             | 1.0% (0.89)        | 0.5% (0.18)        |
| White and Asian            | 0.0% (N/A)            | 0.0% (N/A)               | 61.0%<br>(27.06)      | 0.0% (N/A)           | 0.0% (N/A)               | 0.0% (N/A)         | 0.1% (0.05)        |
| White and AIAN             | 0.0% (N/A)            | 0.0% (N/A)               | 0.0% (N/A)            | 57.3% (8.61)         | 0.0% (N/A)               | 0.0% (N/A)         | 2.9% (0.67)        |
| Hispanic and Black         | 0.0% (N/A)            | 0.0% (N/A)               | 0.0% (N/A)            | 0.0% (N/A)           | 7.5% (15.95)             | 0.0% (N/A)         | 0.0% (N/A)         |
| Hispanic and SOR           | 0.0% (N/A)            | 3.9% (2.26)              | 0.0% (N/A)            | 0.0% (N/A)           | 0.0% (N/A)               | 0.1% (0.15)        | 0.9% (0.34)        |
| White and Hispanic and SOR | 0.0% (N/A)            | 15.1% (5.91)             | 0.0% (N/A)            | 0.0% (N/A)           | 0.0% (N/A)               | 8.4% (7.30)        | 1.1% (0.61)        |
| Other combinations         | 0.0% (N/A)            | 5.5% (3.28)              | 17.4% (20.61)         | 19.4% (8.52)         | 0.0% (N/A)               | 26.7% (7.51)       | 1.7% (0.41)        |
| Single response            | 6.7% (10.19)          | 44.6% (8.03)             | 21.6% (16.57)         | 23.3% (6.08)         | 87.8% (25.48)            | 61.5% (9.39)       | 92.5% (1.06)       |
| Missing                    | 0.0% (N/A)            | 0.0% (N/A)               | 0.0% (N/A)            | 0.0% (N/A)           | 0.0% (N/A)               | 0.0% (N/A)         | 0.1% (0.07)        |
| Invalid                    | 0.0% (N/A)            | 0.0% (N/A)               | 0.0% (N/A)            | 0.0% (N/A)           | 0.0% (N/A)               | 2.3% (2.32)        | 0.2% (0.14)        |

|                            |                       |                          | ,                     | Reinterview          |                          |                    |                    |
|----------------------------|-----------------------|--------------------------|-----------------------|----------------------|--------------------------|--------------------|--------------------|
| Self-Response              | White<br>and<br>Black | White<br>and<br>Hispanic | White<br>and<br>Asian | White<br>and<br>AIAN | Hispanic<br>and<br>Black | Other combinations | Single<br>response |
| White and Black            | 79.7%<br>(36.73)      | 0.0% (N/A)               | 0.0% (N/A)            | 0.0% (N/A)           | 0.0% (N/A)               | 1.4% (1.44)        | 0.1% (0.04)        |
| White and Hispanic         | 0.0% (N/A)            | 30.2% (5.98)             | 0.0% (N/A)            | 0.0% (N/A)           | 0.0% (N/A)               | 0.4% (0.46)        | 0.8% (0.34)        |
| White and Asian            | 0.0% (N/A)            | 0.0% (N/A)               | 9.8% (22.69)          | 0.0% (N/A)           | 0.0% (N/A)               | 0.0% (N/A)         | 0.0% (0.02)        |
| White and AIAN             | 0.0% (N/A)            | 0.0% (N/A)               | 0.0% (N/A)            | 64.2% (6.31)         | 0.0% (N/A)               | 6.0% (3.60)        | 3.0% (0.47)        |
| Hispanic and Black         | 0.0% (N/A)            | 0.0% (N/A)               | 0.0% (N/A)            | 0.0% (N/A)           | 77.8% (57.13)            | 0.0% (N/A)         | 0.2% (0.17)        |
| Hispanic and SOR           | 0.0% (N/A)            | 6.9% (3.05)              | 0.0% (N/A)            | 0.0% (N/A)           | 0.0% (N/A)               | 0.8% (0.88)        | 1.2% (0.34)        |
| White and Hispanic and SOR | 0.0% (N/A)            | 21.6% (5.17)             | 0.0% (N/A)            | 0.0% (N/A)           | 0.0% (N/A)               | 0.0% (N/A)         | 0.7% (0.23)        |
| Other combinations         | 0.0% (N/A)            | 2.1% (1.24)              | 0.0% (N/A)            | 10.9% (3.86)         | 1.9% (4.99)              | 55.2%<br>(11.43)   | 1.2% (0.33)        |
| Single response            | 20.3% (36.73)         | 39.2% (5.42)             | 90.2% (22.69)         | 24.9% (5.87)         | 20.3% (52.99)            | 36.1% (11.48)      | 92.8% (0.71)       |
| Missing                    | 0.0% (N/A)            | 0.0% (N/A)               | 0.0% (N/A)            | 0.0% (N/A)           | 0.0% (N/A)               | 0.0% (N/A)         | 0.0% (0.03)        |
| Invalid                    | 0.0% (N/A)            | 0.0% (N/A)               | 0.0% (N/A)            | 0.0% (N/A)           | 0.0% (N/A)               | 0.0% (N/A)         | 0.0% (0.00)        |

Table J29. Self-Response Compared to Reinterview for Selected Multiple-Response Groups by Terminology for Paper

|                            |                       |                          |                       | Reinterview          |                          |                    |                    |
|----------------------------|-----------------------|--------------------------|-----------------------|----------------------|--------------------------|--------------------|--------------------|
| Self-Response              | White<br>and<br>Black | White<br>and<br>Hispanic | White<br>and<br>Asian | White<br>and<br>AIAN | Hispanic<br>and<br>Black | Other combinations | Single<br>response |
| White and Black            | 46.9%<br>(22.02)      | 0.0% (N/A)               | 0.0% (N/A)            | 0.0% (N/A)           | 0.0% (N/A)               | 3.7% (3.69)        | 0.1% (0.05)        |
| White and Hispanic         | 0.0% (N/A)            | 32.0% (3.42)             | 0.0% (N/A)            | 0.1% (0.09)          | 0.0% (N/A)               | 1.9% (1.07)        | 0.7% (0.17)        |
| White and Asian            | 0.0% (N/A)            | 0.0% (N/A)               | 76.7%<br>(10.18)      | 0.0% (N/A)           | 0.0% (N/A)               | 1.0% (0.91)        | 0.2% (0.09)        |
| White and AIAN             | 0.0% (N/A)            | 0.0% (N/A)               | 0.0% (N/A)            | 17.1% (4.12)         | 0.0% (N/A)               | 1.2% (0.94)        | 0.4% (0.19)        |
| Hispanic and Black         | 0.0% (N/A)            | 0.0% (N/A)               | 0.0% (N/A)            | 0.0% (N/A)           | 55.8%<br>(16.08)         | 1.3% (1.25)        | 0.1% (0.05)        |
| Hispanic and SOR           | 0.0% (N/A)            | 2.9% (1.21)              | 0.0% (N/A)            | 0.0% (N/A)           | 0.0% (N/A)               | 0.7% (0.73)        | 0.6% (0.19)        |
| White and Hispanic and SOR | 0.0% (N/A)            | 5.0% (1.67)              | 0.0% (N/A)            | 0.0% (N/A)           | 0.0% (N/A)               | 0.1% (0.04)        | 0.4% (0.11)        |
| Other combinations         | 16.9% (18.29)         | 0.7% (0.46)              | 3.8% (4.03)           | 3.8% (2.81)          | 22.6% (23.37)            | 49.0% (5.86)       | 0.9% (0.17)        |
| Single response            | 32.9% (24.46)         | 58.8% (3.56)             | 19.5% (9.09)          | 78.1% (4.64)         | 21.6% (17.84)            | 39.3% (5.87)       | 95.5% (0.46)       |
| Missing                    | 3.4% (3.70)           | 0.3% (0.26)              | 0.0% (N/A)            | 0.0% (0.02)          | 0.0% (N/A)               | 0.0% (N/A)         | 0.9% (0.19)        |
| Invalid                    | 0.0% (N/A)            | 0.2% (0.21)              | 0.0% (N/A)            | 0.8% (0.82)          | 0.0% (N/A)               | 1.8% (1.73)        | 0.2% (0.10)        |

Source: 2015 National Content Test data. Note: Estimates are weighted with standard errors in parentheses. Estimates in red have a cell count of 10 or fewer.

## "Race/Ethnicity"

|                            |                       |                          |                       | Reinterview          |                          |                    |                    |
|----------------------------|-----------------------|--------------------------|-----------------------|----------------------|--------------------------|--------------------|--------------------|
| Self-Response              | White<br>and<br>Black | White<br>and<br>Hispanic | White<br>and<br>Asian | White<br>and<br>AIAN | Hispanic<br>and<br>Black | Other combinations | Single<br>response |
| White and Black            | 55.5%<br>(21.49)      | 0.0% (N/A)               | 0.0% (N/A)            | 0.0% (N/A)           | 0.0% (N/A)               | 1.5% (1.57)        | 0.4% (0.24)        |
| White and Hispanic         | 0.0% (N/A)            | 29.8% (5.52)             | 0.0% (N/A)            | 0.0% (N/A)           | 0.0% (N/A)               | 1.5% (1.48)        | 1.6% (0.45)        |
| White and Asian            | 0.0% (N/A)            | 0.0% (N/A)               | 40.8%<br>(19.41)      | 0.0% (N/A)           | 0.0% (N/A)               | 5.2% (3.72)        | 0.1% (0.08)        |
| White and AIAN             | 0.0% (N/A)            | 0.0% (N/A)               | 0.0% (N/A)            | 32.7% (6.68)         | 0.0% (N/A)               | 0.0% (0.05)        | 0.3% (0.10)        |
| Hispanic and Black         | 0.0% (N/A)            | 0.0% (0.05)              | 0.0% (N/A)            | 0.0% (N/A)           | 10.8%<br>(11.62)         | 0.0% (N/A)         | 0.0% (0.02)        |
| Hispanic and SOR           | 0.4% (0.44)           | 6.2% (1.94)              | 0.0% (N/A)            | 0.0% (N/A)           | 0.0% (N/A)               | 0.5% (0.40)        | 2.2% (0.49)        |
| White and Hispanic and SOR | 0.0% (N/A)            | 17.4% (5.89)             | 0.0% (N/A)            | 0.0% (N/A)           | 0.0% (N/A)               | 0.5% (0.41)        | 0.5% (0.18)        |
| Other combinations         | 8.5% (8.92)           | 0.9% (0.64)              | 3.9% (4.29)           | 3.9% (2.52)          | 27.2% (28.69)            | 30.6% (9.97)       | 1.3% (0.44)        |
| Single response            | 35.6% (21.81)         | 45.1% (5.85)             | 55.3% (20.48)         | 63.4% (6.83)         | 53.3% (45.89)            | 58.5% (9.32)       | 91.3% (0.98)       |
| Missing                    | 0.0% (N/A)            | 0.6% (0.40)              | 0.0% (N/A)            | 0.0% (N/A)           | 8.7% (12.10)             | 1.6% (1.58)        | 2.0% (0.54)        |
| Invalid                    | 0.0% (N/A)            | 0.0% (N/A)               | 0.0% (N/A)            | 0.0% (N/A)           | 0.0% (N/A)               | 0.0% (N/A)         | 0.3% (0.18)        |

|                            |                       |                          |                       | Reinterview          |                          |                    |                    |
|----------------------------|-----------------------|--------------------------|-----------------------|----------------------|--------------------------|--------------------|--------------------|
| Self-Response              | White<br>and<br>Black | White<br>and<br>Hispanic | White<br>and<br>Asian | White<br>and<br>AIAN | Hispanic<br>and<br>Black | Other combinations | Single<br>response |
| White and Black            | 59.0%<br>(24.03)      | 0.0% (N/A)               | 0.0% (N/A)            | 0.0% (N/A)           | 0.0% (N/A)               | 0.1% (0.08)        | 1.0% (0.36)        |
| White and Hispanic         | 0.0% (N/A)            | 31.9% (7.21)             | 0.2% (0.17)           | 2.2% (2.21)          | 0.0% (N/A)               | 2.0% (1.82)        | 1.6% (0.34)        |
| White and Asian            | 0.0% (N/A)            | 0.0% (N/A)               | 73.4%<br>(14.96)      | 0.4% (0.40)          | 0.0% (N/A)               | 0.5% (0.52)        | 0.0% (0.03)        |
| White and AIAN             | 0.0% (N/A)            | 0.0% (N/A)               | 0.0% (N/A)            | 40.9% (8.60)         | 0.0% (N/A)               | 1.8% (1.80)        | 0.2% (0.12)        |
| Hispanic and Black         | 0.0% (N/A)            | 0.0% (N/A)               | 0.0% (N/A)            | 0.0% (N/A)           | 14.6%<br>(11.11)         | 0.0% (N/A)         | 0.4% (0.16)        |
| Hispanic and SOR           | 0.0% (N/A)            | 0.0% (N/A)               | 0.0% (N/A)            | 0.0% (N/A)           | 0.0% (N/A)               | 0.0% (N/A)         | 0.0% (N/A)         |
| White and Hispanic and SOR | 0.0% (N/A)            | 1.3% (1.30)              | 0.0% (N/A)            | 0.0% (N/A)           | 0.0% (N/A)               | 0.0% (0.05)        | 0.0% (N/A)         |
| Other combinations         | 25.6% (25.90)         | 0.1% (0.06)              | 2.4% (2.57)           | 0.7% (0.53)          | 0.0% (N/A)               | 24.3% (5.82)       | 1.2% (0.36)        |
| Single response            | 15.3% (12.02)         | 66.6% (7.29)             | 24.0% (13.79)         | 55.7% (8.70)         | 85.4% (11.11)            | 70.7% (6.28)       | 94.5% (0.82)       |
| Missing                    | 0.0% (N/A)            | 0.2% (0.16)              | 0.0% (N/A)            | 0.0% (N/A)           | 0.0% (N/A)               | 0.6% (0.63)        | 1.0% (0.46)        |
| Invalid                    | 0.0% (N/A)            | 0.0% (N/A)               | 0.0% (N/A)            | 0.0% (N/A)           | 0.0% (N/A)               | 0.0% (N/A)         | 0.1% (0.09)        |

## Appendix K. Acronyms and Abbreviations

| Acronym or Abbreviation | Description                                  |
|-------------------------|----------------------------------------------|
| ACS                     | American Community Survey                    |
| AIAN                    | American Indian or Alaska Native             |
| AQE                     | 2010 Census Race and Hispanic Origin         |
| AQE                     | Alternative Questionnaire Experiment         |
| CPS                     | Current Population Survey                    |
| CSM                     | Center for Survey Measurement                |
| IWG                     | U.S. Office of Management and Budget Federal |
| IWG                     | Interagency Working Group                    |
| MENA                    | Middle Eastern or North African              |
| NAC                     | Census Bureau National Advisory Committee on |
| NAC                     | Racial, Ethnic, and Other Populations        |
| NCT                     | 2015 National Content Test                   |
| NHPI                    | Native Hawaiian or Other Pacific Islander    |
| OMB                     | U.S. Office of Management and Budget         |
| OSR                     | Optimizing Self-Response                     |
| RAETT                   | Race & Ethnic Targeted Test                  |
| RTI                     | RTI International                            |
| SOR                     | Some Other Race                              |
| SPS                     | Special Population Statistics                |
| TQA                     | Telephone Questionnaire Assistance           |
| U.S.                    | United States                                |